

LIGHTING PROGRAM

2016/2017

Product licensee of trademark OSRAM in general lighting





LIGHTING PROGRAM 2016/2017

Product licensee of trademark OSRAM in general lighting





Any manipulation of our products or packaging, including but not limited to modification, reworking or restamping, is prohibited and infringes our registered trademark rights. Such modifications may impair the technical properties of our products, destroy them or cause consequential damage or injury, for which LEDVANCE cannot under any circumstances be held responsible.

For more information on our products, go to: www.ledvance.de www.ledvance.com



Subject to change without notice. Errors and omissions excepted. The pictures in the catalog are for illustration purposes only.

Smart Home	1.00–1.11
LEDVANCE® LED luminaires	2.00–2.19
Vintage Edition 1906 lamps and luminaires	3.00–3.05
LED lamps	4.00–4.55
LED tubes	5.00–5.09
Light engines and LED modules	6.00–6.113
LED drivers	7.00–7.57
Light management systems	8.00–8.103
Fluorescent lamps	9.00–9.51
Discharge lamps	10.00–10.55
Compact fluorescent lamps with integrated control gear	11.00–11.13
Compact fluorescent lamps without integrated control gear	12.00–12.27
Halogen lamps	13.00–13.39
Display and signal lamps	14.00–14.13
General lighting service lamps	15.00–15.05
Electronic control gears	16.00–16.113
Index and general information	17.00–17.52

LED **I**:

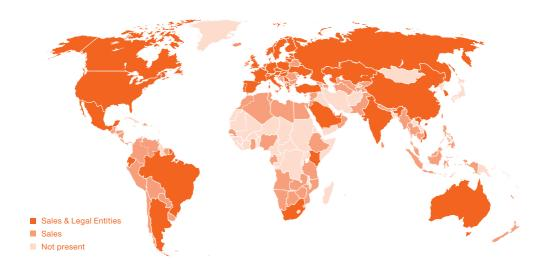
YOU& LEDVANCE LET US LET US ILLUMINATE YOUR BUSINESS!



THIS SUMMER, MORE THAN LIGHT WILL ADVANCE

PRESENCE IN OVER 120 COUNTRIES AROUND THE GLOBE

Europe, United States and Canada, Asia and the Pacific Region, Latin America, Middle East, and Africa



LEDVANCE IN A NUTSHELL

LEDVANCE is a worldwide leader in innovative lighting products as well as intelligent and connected lighting solutions (Smart Home).

LEDVANCE emerged from the classical lighting business of OSRAM and combines traditional general illumination with modern, forward-looking lighting technology.

LEDVANCE has very stable, longstanding customer relationships and a powerful distribution network with excellent market access around the globe. LEDVANCE knows all the requirements of the general illumination market and caters for the individual demands of its direct and indirect customers.

LEDVANCE employs about 8,900 people, is active in more than 120 countries, and generates revenues of around 2 billion Euro in annual sales.

LEDVANCE acts responsibly towards its customers, employees, business partners, society and the environment – at all its locations around the world.

WE'RE LEDVANCE

Our name combines the company's origins with a self-confident statement for the future:

LED refers to our core business in lighting and the growing importance of LED-based products.

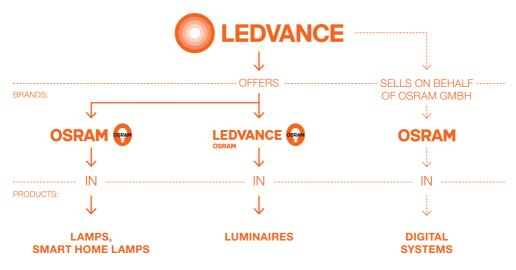
ADVANCE stands for the company's ambition to become a driving force in the industry – in lighting and beyond.

WHAT DRIVES US: ADVANCING LIGHT

For us, advancing light is more than a promise. It's an attitude that encompasses breaking new ground, striving for excellence and winning together. We invite you to experience the familiar, yet totally new way of sourcing your OSRAM product portfolio and our upcoming innovations.

INTRODUCING LEDVANCE

COMPANY:



OUR PRODUCTS AT A GLANCE

- · Smart Home products
- Brand new LEDVANCE LED trade luminaires
- Vintage Edition 1906: vintage lamps and luminaires
- Extensive LED lamps and tubes portfolio with innovative new products
- Traditional lamps for general lighting

OSRAM DIGITAL SYSTEMS PRODUCTS AT A GLANCE

In close collaboration with **OSRAM** GmbH, **LEDVANCE** is the distributor for digital systems for electrical wholesale business under the **OSRAM** brand.

- · Light engines
- · LED modules
- · LED drivers
- · Electronic control gears

WHAT'S IN IT FOR YOU?

Let's start advancing light. In a dynamic market environment, we are your strong and agile partner to master new challenges and provide you with our excellent and acclaimed quality. And although **LEDVANCE** is a new company, our team is the same as before – we know the market and we know you.

We unite the expertise and over 100 years' experience of **OSRAM** general lighting products and, thanks to our worldwide presence, we will also continue to be able to offer global customer programs, dedicated customer services and product warranties, as well as effective consumer marketing and data management support.

So much is familiar. Yet so much is new and exciting. At **LEDVANCE**, we are constantly developing our portfolio. The result? Products that are not only up to date but also driving industry trends and, most of all, perfectly matched to our customers' needs. Just like our intelligently connected Smart Home solutions, modern LED lamps and standardized over-the-counter luminaires.

Our local teams of experts around the globe look forward to explaining everything about our improved efficiency and upcoming portfolio additions in person, but until then, explore the news right here!

For further information, visit our website: **LEDVANCE.COM**

We offer high-quality lamps incorporating both traditional and new technologies. For example, the Vintage Edition 1906 lamps, our professional LED lamps or Smart Home lamps – all under the illustrious OSRAM brand:

OSRAM OFFAM

Additionally, we introduce **LEDVANCE** LED luminaires and Vintage Edition 1906 PenduLum – a totally new trade portfolio which combines the strong OSRAM brand with our new company name:



As part of our new all-encompassing approach to offer you lamps and luminaires, the **LEDVANCE** LED luminaires are: efficient, easy to install and with an excellent price/performance ratio, along with a quality promise rooted in more than 100 years of experience – as is the case with all our products.

Within this comprehensive luminaire portfolio, we will offer prospectively around 90 products in the first wave, of which 60 will be available from July onwards. They come in eight product families – Downlight, Spot, Damp Proof, Linear, High Bay, Panel, Surface Circular and Floodlight – and are to be distributed via the trade channel.

INNOVATIVE AND COMPLIANT

As part of the Kyoto Protocol on climate change (1997), the European Union devised a series of measures governing the efficient and sustainable use of resources. These measures include Directive 2009/125/EC covering the environmentally conscious design of energy-related products (ErP).

The implementation rules for non-directional household lamps (Regulation (EC) 244/2009) and for professional lighting with fluorescent lamps and high-pressure discharge lamps reflect the climate goals that the EU set at the beginning of 2007 for achievement by 2020. The implementation rules (Regulation (EU) 1194/2012) that are being implemented in three phases from 2013 to 2016 also address minimum requirements for directional lamps and LED lamps (including LED modules) for the first time as part of the EU's effort to accomplish its climate objectives. The primary focus of these ambitious targets is cutting CO_2 emissions in the EU by 20 percent through the year of 2020.



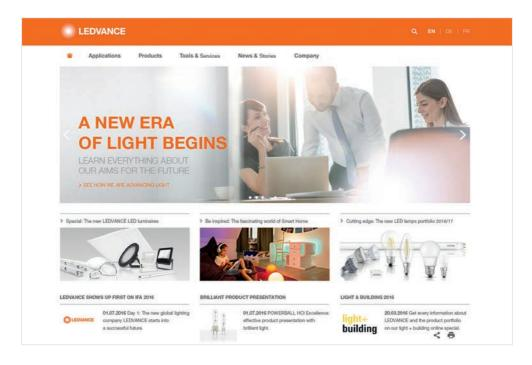
A WORLD FIT TO LIVE IN – TODAY AND TOMORROW

As an international company, we assume global responsibility for people and the environment as well as for our own actions. The concept of sustainability guides these actions – just as it does with all other activities of the company. We base our strategic



decisions on the integrated, three-pillar concept of sustainability: economy, environment and society. These three elements serve as the broad basis for our thoughts and actions. Because artificial light is responsible for about 15 percent of global electricity usage, we combat the greenhouse gas effect by developing energy-saving lighting and, at the same time, we help our customers lower their electricity costs. At the same time, we use resources efficiently and avoid the production of waste wherever possible. We act in an environmentally conscious, innovative and responsible manner - from product development to recycling. The steps we take in this effort include researching and selecting the most environmentally safe raw materials possible. reducing production waste to the greatest extent possible, employing environmentally friendly packaging and efficiently using energy in all production processes. As a result, sustainability affects the entire value chain, including our suppliers.

INFORMATION FROM PROFESSIONALS FOR PROFESSIONALS: LEDVANCE.COM – THE PROFESSIONAL PORTAL



Our website provides you with clearly arranged, in-depth information. Keep up to date and receive interesting information for your daily projects.

www.ledvance.com

LEDVANCE Tools

With our mobile apps and online tools, you can calculate the potential savings of your next LED project in no time at all, find the right lamp or luminaire and browse through the latest catalogs.

www.ledvance.com/tools

LEDVANCE Newsletter for Professionals

Major news stories from the world of lighting for your daily projects. Up-to-date, informative and specially designed for lighting professionals.

www.ledvance.com/tools

LEDVANCE Projects

We present to you a selection of special lighting projects involving LEDVANCE products.

www.ledvance.com/case-studies

LEDVANCE story telling

Describing the fascination of light in exciting online stories. Venture into the world of lighting and gain inspiration from articles, interviews, videos and informational graphics – produced from passionate perspectives.

www.ledvance.com/story-telling

LEDVANCE Online Training and Live Webinars

Let us take you on a tour of the world of light and quickly gain useful knowledge and new information about all areas of lighting. www.ledvance.com/training

LEDVANCE Lighting Planning with DIALux and RELUX

The latest lamp and luminaire data plus plug-ins for DIALux and RELUX planning software can be downloaded here.

www.ledvance.com/dialux-plugin



Smart Home

LIGHTIFY® CLASSIC A Tunable White	1.03
LIGHTIFY® CLASSIC A RGBW	1.04
LIGHTIFY® CLASSIC A White	1.05
LIGHTIFY® CLASSIC B Tunable White	1.06
LIGHTIFY® PAR16 Tunable White	1.07
LIGHTIFY® PAR16 RGBW	1.08
LIGHTIFY® Gateway Home	1.09
LIGHTIFY® Switch	1.10
LIGHTIFY® Plug	1.11





LIGHTIFY® – smart and individual light at home

The future has arrived with smart connected light and LIGHTIFY®. Mobile light control via app ensures helpful, individual and personalized experiences at home, work or even outdoors. This new system for wirelessly networking lamps and luminaires makes individual light control easy and offers many more supportive functions such as remote

access, timer features, scene configuration and default settings. Up to 50 products can be paired and controlled in one system: Dimming the brightness, selection of cool or warm white tones as well as decorating a home in any colored light that one prefers.



Lighting just got a bit more exciting and smarter and offers a first and simple step towards the smart home future.

$\mbox{LIGHTIFY}^{\mbox{\tiny \ensuremath{\text{0}}}}$ is beneficial by enhancing life as well as work quality:

- Simple installation with plug and play
- Grouping of lamps and luminaires for collective control
- Individualization with personal settings
- Expansion with additional products at any time
- Flexible placement as well as control options via switch, smartphone or tablet
- Compatible with other products using ZigBee technology



LIGHTIFY® CLASSIC A Tunable White LED retrofit lamps with LIGHTIFY® technology, classic bulb shape







Product



name	•	•
LIGHTIFY CLASSIC A 60 TW E27 1)	40528999	26165
Product name	Q ₁	Q°
LIGHTIFY CLASSIC A 60 TW E27 1)	100000	A60



A60













GTIN (EAN)











¹⁾ All technical parameters apply to the entire lamp / Due to the complex production process for light-emitting diodes, the typical values shown for the technical LED parameters are purely statistical values that do not necessarily match the actual technical parameters of each individual product, which can vary from the typical value / In development, data preliminary

Product features

- LED CLASSIC A lamp with integrated smart, wireless control technology
- Color temperature adjustable using tunable white: White tones from warm to daylight white (2,700...6,500 K)
- Dimmable via LIGHTIFY®
- Lifetime: up to 20,000 h
- Color rendering index R_a: 80...89
- Frosted outer bulb
- Base: E27

Product benefits

- Controllable via smart devices (via LIGHTIFY® Switch, Android and iOS)
- LIGHTIFY®-capable LED lamps in classic shape
- Individually configurable
- Easy to install and use
- Up to 80 % less energy consumption compared with ordinary light bulbs
- Contains no mercury

Areas of application

- General illumination
- Hospitality

Equipment / Accessories

- LIGHTIFY® App required
- LIGHTIFY® Gateway required

DISCLAIMER: LIGHTIFY® product and cloud service availability may vary depending on country and region. Please consult LEDVANCE for further product details and availability information.





LIGHTIFY® CLASSIC A RGBW LED retrofit lamps with LIGHTIFY® technology, classic bulb shape









Product name

GTIN (EAN)

4052899926097















Product name

LIGHTIFY CLASSIC A 60 RGBW E27 1) 100000











1) All technical parameters apply to the entire lamp / Due to the complex production process for light-emitting diodes, the typical values shown for the technical LED parameters are purely statistical values that do not necessarily match the actual technical parameters of each individual product, which can vary from the typical value / In development, data preliminary



Product features

LIGHTIFY CLASSIC A 60 RGBW E27 1)

- LED CLASSIC A lamp with integrated smart, wireless control technology
- RGB color control with approx. 16 million color
- Color temperature adjustable using tunable white: White tones from warm to daylight white (2,000...6,500 K)
- Dimmable via LIGHTIFY®
- Lifetime: up to 20.000 h
- Color rendering index Ra: 80...89
- Frosted outer bulb

Product benefits

- Controllable via smart devices (via LIGHTIFY® Switch, Android and iOS)
- LIGHTIFY®-capable LED lamps in classic shape
- Flexible, individual color design
- Up to 80 % less energy consumption compared with ordinary light bulbs
- Contains no mercury

Areas of application

- General illumination
- Hospitality

Equipment / Accessories

- LIGHTIFY® App required
- LIGHTIFY® Gateway required

DISCLAIMER: LIGHTIFY® product and cloud service availability may vary depending on country and region. Please consult LEDVANCE for further product details and availability information.

Also available as a starter kit that includes LIGHTIFY® Gateway Home:

Product name	GTIN (EAN)	Content
LIGHTIFY STARTER KIT	4052899929715	1x LIGHTIFY GATEWAY HOME (EAN 4052899926172)
		1x LIGHTIFY CLASSIC A 60 RGBW E27 (EAN 4052899926097)



LIGHTIFY® CLASSIC A White LED retrofit lamps with LIGHTIFY® technology, classic bulb shape







Product

Product



name	
LICHTIEV CLASSIC A SO W CL	E27

GTIN (EAN) 4052899947238













name

LIGHTIFY CLASSIC A 60 W CL E27 1)

w≘W 100000 A60 60 4 1 1) All technical parameters apply to the entire lamp / Due to the complex production process for light-emitting diodes, the typical values shown for the technical LED parameters are purely statistical values that do not necessarily match the actual technical parameters of each individual product, which can vary from the typical value

Product features

- LED CLASSIC A lamp with integrated smart, wireless control technology
- Color temperature warm white (2,700 K)
- Dimmable via LIGHTIFY[®]
- Lifetime: up to 20,000 h
- Color rendering index R_a: 80...89
- Clear outer bulb
- Base: E27

Product benefits

- Controllable via smart devices (via LIGHTIFY® Switch, Android and iOS)
- Low-priced entry into smart lighting
- LIGHTIFY®-capable LED lamps in classic shape
- Easy to install and use
- Up to 80 % less energy consumption compared with ordinary light bulbs
- Contains no mercury

Areas of application

- General illumination
- Hospitality

Equipment / Accessories

- LIGHTIFY® App required
- LIGHTIFY® Gateway required

DISCLAIMER: LIGHTIFY® product and cloud service availability may vary depending on country and region. Please consult LEDVANCE for further product details and availability information.



LIGHTIFY CLASSIC A 60 W CL E27 1)



LIGHTIFY® CLASSIC B Tunable White LED retrofit lamps with LIGHTIFY® technology, classic mini-candle shape









Product name

GTIN (EAN)















Product name

LIGHTIFY CLASSIC B 40 TW FR 1) 100000

4052899947214











1) All technical parameters apply to the entire lamp / Due to the complex production process for light-emitting diodes, the typical values shown for the technical LED parameters are purely statistical values that do not necessarily match the actual technical parameters of each individual product, which can vary from the typical value



Product features

- LED CLASSIC B lamp with integrated smart, wireless control technology
- Color temperature adjustable using tunable white: White tones from warm to daylight white (2,700...6,500 K)
- Dimmable via LIGHTIFY®

LIGHTIFY CLASSIC B 40 TW FR 1)

- Lifetime: up to 20,000 h
- Color rendering index R_a: 80...89
- Frosted outer bulb
- Base: E14

Product benefits

- Controllable via smart devices (via LIGHTIFY® Switch, Android and iOS)
- LIGHTIFY®-capable LED lamps in a candle shape
- Individually configurable - Easy to install and use
- Up to 80 % less energy consumption compared with ordinary light bulbs
- Contains no mercury

Areas of application

- General illumination
- Hospitality

Equipment / Accessories

- LIGHTIFY® App required
- LIGHTIFY® Gateway required

DISCLAIMER: LIGHTIFY® product and cloud service availability may vary depending on country and region. Please consult LEDVANCE for further product details and availability information.



LIGHTIFY® PAR16 Tunable White LED retrofit reflector lamps with LIGHTIFY® technology, PAR16









name
LIGHTIFY PAR16 50 TW 1)
Product

LIGHTIFY PAR16 50 TW 1)

















Product name

Product
















Product features

- LED PAR16 lamp with integrated smart, wireless control technology
- Color temperature adjustable using tunable white: White tones from warm to daylight white (2,700...6,500 K)
- Dimmable via LIGHTIFY®
- Lifetime: up to 20,000 h
- Color rendering index Ra: 80...89
- Base: GU10

Product benefits

- Controllable via smart devices (via LIGHTIFY® Switch, Android and iOS)
- LIGHTIFY®-capable LED reflector lamp
- Individually configurable
- Easy to install and use
- Contains no mercury

Areas of application

- General illumination
- Hospitality

Equipment / Accessories

- LIGHTIFY® App required
- LIGHTIFY® Gateway required

DISCLAIMER: LIGHTIFY® product and cloud service availability may vary depending on country and region. Please consult LEDVANCE for further product details and availability information.





LIGHTIFY® PAR16 RGBW LED retrofit reflector lamps with LIGHTIFY® technology, PAR16









Product name

LIGHTIFY PAR16 50 RGBW 1)

GTIN (EAN) 4052899947252











Product name

LIGHTIFY PAR16 50 RGBW 1)
















Product features

- LED PAR16 lamp with integrated smart, wireless control technology
- Color temperature adjustable using tunable white: White tones from warm to daylight white (2,000...6,500 K)
- RGB color control, approx. 16 million color options adjustable
- Dimmable via LIGHTIFY®
- Lifetime: up to 20,000 h
- Color rendering index R_a: 80...89

Product benefits

- Controllable via smart devices (via LIGHTIFY® Switch, Android and iOS)
- LIGHTIFY®-capable LED reflector lamp
- Easy to install and use
- Up to 80 % less energy consumption compared with ordinary light bulbs
- Contains no mercury

Areas of application

- General illumination
- Hospitality

Equipment / Accessories

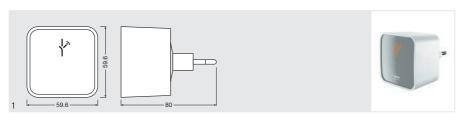
- LIGHTIFY® App required
- LIGHTIFY® Gateway required

DISCLAIMER: LIGHTIFY® product and cloud service availability may vary depending on country and region. Please consult LEDVANCE for further product details and availability information.



LIGHTIFY® Gateway Home





Product name	GTIN (EAN)	3	No.
LIGHTIFY GATEWAY HOME	4052899926172	4	1
LIGHTIFY GATEWAY HOME UK	4052899233706	4	1

Product features

- The heart of the system, links smart devices (LIGHTIFY® Switch, Android and iOS) to LIGHTIFY® lamps, luminaires and components via a Wi-Fi/ Internet connection (cloud-based)
- Connects up to 50 LIGHTIFY® products
- For integrated smart, wireless light management

Product benefits

- Easy to install and use

Equipment / Accessories

LIGHTIFY[®] App required

DISCLAIMER: LIGHTIFY® product and cloud service availability may vary depending on country and region. Please consult LEDVANCE for further product details and availability information.

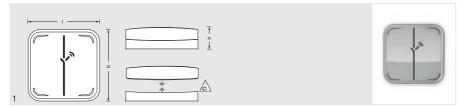
Also available as a starter kit that includes LIGHTIFY® CLASSIC A RGBW:

Product name	GTIN (EAN)	Content
LIGHTIFY STARTER KIT	4052899929715	1x LIGHTIFY GATEWAY HOME (EAN 4052899926172)
		1x LIGHTIFY CLASSIC A 60 RGBW E27 (EAN 4052899926097)





LIGHTIFY® Switch Indoor wall switch and remote control with LIGHTIFY® technology, 4 buttons





Product name	GTIN (EAN)	[mm]	b [mm]	h [mm]	9	7		[]t[h]	₩ Ø	Ry.	No.
LIGHTIFY Switch	4052899948204	64.1	64.1	17.9	75	4	CR2450	> 3	30	60000	1

Product features

- Individually configurable wall switch and remote control for LIGHTIFY® lamps, luminaires and components
- Configuration of up to eight button functions
- Wireless through battery operation

Product benefits

- Facilitates control of LIGHTIFY® products even without the LIGHTIFY® app and the Internet
- A wall switch and remote control in one
- Individually configurable with the LIGHTIFY® App
- Simple, flexible installation via a magnetic, wireless wall plate

Areas of application

- General illumination
- Hospitality

Equipment / Accessories

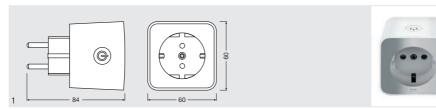
- LIGHTIFY® App required (only for configuration)
- LIGHTIFY® Gateway required (only for configuration)

DISCLAIMER: LIGHTIFY® product and cloud service availability may vary depending on country and region. Please consult LEDVANCE for further product details and availability information.









Product name	GTIN (EAN)	Load	Ф	I _{max}	pro- tection class	IP	_C\	
LIGHTIFY Plug	4052899290877	3680	Yes	16A	1	IP20	Yes	
Product name	[mm] b	† h	V	4	No.			
LIGHTIFY Plug	84 60	60	22024	0 4	1			_

Product features

- Switchable power socket to connect non-ZigBee devices to the LIGHTIFY® system
- Control via LIGHTIFY® App (for Android and iOS) and LIGHTIFY® Switch
- High switching power: up to 3,680 W / 16 A

Product benefits

- Expansion of the LIGHTIFY® system
- Enables switching of conventional light sources and other electronic devices
- Just put LIGHIFY[®] Plug into a socket and connect luminaires or other devices

Equipment / Accessories

- LIGHTIFY® App required
- LIGHTIFY® Gateway required

Safety advice

Disconnect devices which generate heat from the mains, i.e. from the LIGHTIFY® Plug, after use in order to avoid them being accidentally switched on.

Very high capacitive and inductive loads may in some cases lead to destruction of the device or reduction in the number of switching cycles.

Do not use the LIGHTIFY® Plug in conjunction with medical equipment.

To be connected to a B16A automatic circuit breaker.

DISCLAIMER: LIGHTIFY® product and cloud service availability may vary depending on country and region. Please consult LEDVANCE for further product details and availability information.





LEDVANCE® LED luminaires

LEDVANCE® Downlight for 150 mm cut-outs	2.03
LEDVANCE® Downlight for 200 mm cut-outs	2.04
LEDVANCE® Spot for 68 mm cut-outs	2.05
LEDVANCE® Spot for 83 mm cut-outs	2.06
LEDVANCE® Spot Fire-Proof for 68 mm cut-outs	2.07
LEDVANCE® Spot Dark-Light for 63 mm cut-outs	2.08
LEDVANCE® Linear	2.09
LEDVANCE® Linear Power	2.10
LEDVANCE® Panel 600	2.11
LEDVANCE® Panel 625	2.12
LEDVANCE® Surface Circular	2.13
LEDVANCE® Damp Proof	2.14
LEDVANCE® Damp Proof Housing	2.15
LEDVANCE® High Bay	2.16
LEDVANCE® Floodlight Small	2.17
LEDVANCE® Floodlight Large	2.18





The standard. Redefined. The new LEDVANCE® LED luminaires



Success made easy

Professional customers, such as building firms and installers, first and foremost need the right light for all standard applications. Nothing more, nothing less. This demands straightforward and efficient products that offer proven quality and unparalleled value for money. And most importantly – solutions that are easy to install.

The new LEDVANCE® LED luminaires are the first choice for uncomplicated lighting projects. They offer all of the features required to fulfill their intended purpose perfectly nothing more, nothing less. Simply the right products for professional everyday life.

Redefining standards

It goes without saying that our new LEDVANCE® LED luminaires are among the best in class in their sector. But it's the concept of the portfolio mix above all that redefines the standard. Because we know your needs and wishes as professional customers, we have developed a comprehensive portfolio that covers virtually every standard application. Every LEDVANCE® luminaire is perfectly adapted to the individual requirement. This means you no longer have to search through various portfolios for

different luminaires. When you opt for the LEDVANCE® LED luminaire portfolio, you can be sure of always finding the right products to successfully manage your everyday tasks.

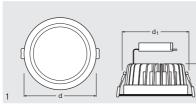
The portfolio

Thanks to its uniform and clearly defined packaging and naming concept, our luminaire portfolio is both uncomplicated and comprehensive. That's because it covers all key applications of professional lighting. The LEDVANCE® LED luminaire portfolio is being launched with 61 products and is split into eight clearly demarcated product families: Downlight, Spot, Linear, Panel, Surface Circular, Damp Proof, High Bay and Floodlight. All LEDVANCE® LED luminaires have the relevant certifications (CE, CB, TÜV SÜD).

New members will be added to the product families later in 2016 and initial intelligent products will also come on stream. The LEDVANCE® LED luminaires will then once more redefine the standard. Make sure to visit our website regularly for further updates: www.ledvance.com/luminaires

LEDVANCE® Downlight LED downlights for 150 mm cut-outs. Redefined.







Product name	GTIN (EAN)		W	V	λ	lm	lm/W	K	Ra
Downlight LED 14W/3000K 230V IP20	4058075000001		14	230	> 0.9	1310	90	3000	>80
Downlight LED 14W/4000K 230V IP20	4058075000025		14	230	> 0.9	1360	95	4000	>80
Downlight LED 14W/6500K 230V IP20	4058075000049		14	230	> 0.9	1360	95	6500	>80
Product name		t[h]	IP	pro- tection class	d [mm]	† h [mm]	COLOR	4	No.
Downlight LED 14W/3000K 230V IP20	95	30000	20	II	160	60	white	18	1
Downlight LED 14W/4000K 230V IP20	95	30000	20	II	160	60	white	18	1
Downlight LED 14W/6500K 230V IP20	95	30000	20	II	160	60	white	18	1

Product features

- Luminaire efficacy: up to 95 lm/W
- Luminous flux: up to 1,360 lm
- Diameter of required ceiling cut-out: 150 mm
- Available with color temperature:
- 3,000 K, 4,000 K, 6,500 K
- Beam angle: 95°
- Type of protection: IP20
- White aluminum housing, PMMA diffuser
- Ambient temperature in operation: -20...+45 °C
- Lifetime (L70/B50): up to 30,000 h
- 3-year guarantee

Product benefits

- Direct replacement for downlights with conventional 2 x 18 W CFL
- Design matches the LEDVANCE® Spot luminaire family
- Energy savings of up to 60 % compared to 2 x 18 W CFL luminaires
- Very homogeneous light
- Functional design
- Easy installation with fast connection
- External driver for extended flexibility (compatible with selected DALI drivers)
- Available certificates: CE, CB, TÜV SÜD

Areas of application

- General illumination
- Public areas
- Stairways
- CorridorsFoyers
- Shops
- References / Links

www.ledvance.com/luminaires

For more information on the guarantee, visit www.ledvance.com/guarantee

Recommended DALI driver to make product dimmable

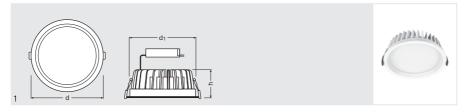
OTi DALI 15/220...240/1A0 LT2 (4052899324879)



LEDVANCE® Downlight LED downlights for 200 mm cut-outs. Redefined.







Product name	GTIN (E	AN)	W	٧	λ	lm	lm/W	K	Ra
Downlight LED 25W/3000K 230V IP20	405807	5000063	25	230	> 0.9	2220	90	3000	>80
Downlight LED 25W/4000K 230V IP20	405807	5000087	25	230	> 0.9	2340	95	4000	>80
Downlight LED 25W/6500K 230V IP20	405807	5000100	25	230	> 0.9	2440	100	6500	>80
Product name	\triangle	t[h]	IP	pro- tection class	d [mm]	† h [mm]	COLOR	4	No.
Downlight LED 25W/3000K 230V IP20	100	30000	20	II	220	67	white	8	1
Downlight LED 25W/4000K 230V IP20	100	30000	20	II	220	67	white	8	1
Downlight LED 25W/6500K 230V IP20	100	30000	20	II	220	67	white	8	1

Product features

- Luminaire efficacy: up to 100 lm/W
- Luminous flux: up to 2,440 lm
- Diameter of required ceiling cut-out: 200 mm
- Available with color temperature:
- 3,000 K, 4,000 K, 6,500 K
- Beam angle: 100°
- Type of protection: IP20
- Ambient temperature in operation: -20...+45 °C
- Lifetime (L70/B50): up to 30,000 h
- 3-year guarantee

Product benefits

- Direct replacement for downlights with conventional 2 x 26 W CFL
- Design matches the LEDVANCE® Spot luminaire family.
- Energy savings of up to 60 % compared to 2 x 26 W CFL luminaires
- Very homogeneous light
- Functional design
- Easy installation with fast connection
- External driver for extended flexibility (compatible with selected DALI drivers)
- Available certificates: CE, CB, TÜV SÜD

Areas of application

- General illumination
- Public areas
- Stairways
- CorridorsFoyers
- Shops

References / Links

www.ledvance.com/luminaires

For more information on the guarantee, visit www.ledvance.com/guarantee

Recommended DALI driver to make product dimmable

- OTi DALI 25/220...240/700 LT2 (4052899919457)













Product name	GTIN (EAN)	W	V	λ	lm	lm/W	K	Ra
Spot LED adjust 4.5W/3000K 230V IP20	4058075000124	4.5	230	> 0.9	360	80	3000	>80
Spot LED adjust 6.5W/3000K 230V IP20	4058075000148	6.5	230	> 0.9	550	85	3000	>80
Product name		IP	pro- tection class	d [mm]	h [mm]	COLOR	4	No.
Spot LED adjust 4.5W/3000K 230V IP20	36 3000	20	II	80	36	white	30	1
Spot LED adjust 6.5W/3000K 230V IP20	36 3000	20	II	80	36	white	30	1

Product features

- Luminaire efficacy: up to 85 lm/W
- Luminous flux: up to 550 lm
- Compatible with standard ceiling cut-outs of 68 mm
- Color temperature: 3,000 K
- Initial color consistency: ≤ 4 SDCM
- Beam angle: 36°
- Type of protection: IP20
- White aluminum housing, PMMA lens
- Ambient temperature in operation: -20...+45 °C
- Lifetime (L70/B50): up to 30,000 h
- 3-year guarantee

Product benefits

- Direct replacement for conventional 35 W and 50 W halogen spotlights
- Design matches the LEDVANCE® Downlight luminaire family
- Energy savings of up to 90 % compared to halogen spotlights
- Functional and minimalistic design
- Easy installation with fast connection
- External driver for extended flexibility (compatible with selected dimmable drivers)
- Available certificates: CE, CB, TÜV SÜD

Areas of application

- Hotel rooms
- Bars, restaurants
- Accent lighting
- Galleries, museums
- General illumination
- Residential interiors

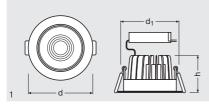
References / Links

www.ledvance.com/luminaires











Product name	GTIN (EAN)	W	٧	λ	lm	lm/W	K	Ra
Spot LED adjust 8W/3000K 230V IP20	4058075000162	8	230	> 0.9	660	85	3000	>80
Spot LED adjust 8W/4000K 230V IP20	4058075000186	8	230	> 0.9	720	90	4000	>80
Product name		IP	pro- tection class	d [mm]	h [mm]	COLOR	4	No.
Spot LED adjust 8W/3000K 230V IP20	36 30000	20	II	90	47	white	20	1
Spot LED adjust 8W/4000K 230V IP20	36 30000	20	II	90	47	white	20	1

Product features

- Luminaire efficacy: up to 90 lm/W
- Luminous flux: up to 720 lm
- Compatible with standard ceiling cut-outs of 83 mm
- Available with color temperature: 3,000 K, 4,000 K
- Initial color consistency: ≤ 4 SDCM
- Beam angle: 36°
- Type of protection: IP20
- White aluminum housing, PMMA lens
- Ambient temperature in operation: -20...+45 °C
- Lifetime (L70/B50): up to 30,000 h
- 3-year guarantee

Product benefits

- Direct replacement for conventional 75 W halogen spotlights
- Design matches the LEDVANCE® Downlight luminaire family
- Energy savings of up to 90 % compared to halogen spotlights
- Functional and minimalistic design
- Easy installation with fast connection
- External driver for extended flexibility (compatible with selected dimmable drivers)
- Available certificates: CE, CB, TÜV SÜD

Areas of application

- Hotel rooms
- Bars, restaurants
- Accent lighting
- Galleries, museums
- General illumination
- Residential interiors

References / Links

www.ledvance.com/luminaires

For more information on the guarantee, visit www.ledvance.com/guarantee

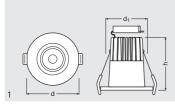
Recommended DALI driver to make product dimmable

- OTi DALI 15/220...240/1A0 LT2 (4052899324879)



LEDVANCE® Spot Fire-Proof Fire-proof LED spot for 68 mm cut-outs. Redefined.









Product name	GTIN (EAN)		W	V	λ	lm	Im/W	K	Ra
Spot-FP LED fix 7W/3000K 230V IP65	4058075000	0209	7	230	> 0.9	530	75	3000	>80
Product name		t [h]	IP	pro- tection class	d [mm]	h [mm]	COLOR	3	No.
Spot-FP LED fix 7W/3000K 230V IP65	38 3	0000	65	II	90	72	white	20	1

Product features

- Luminaire efficacy: 75 lm/W
- Luminous flux: 530 lm
- Compatible with standard ceiling cut-outs of 68 mm
- Color temperature: 3,000 K
- Initial color consistency: ≤ 4 SDCM
- Beam angle: 38°
- Type of protection, front side: IP65
- White aluminum housing, PMMA lens
- Ambient temperature in operation: -20...+45 °C
- Lifetime (L70/B50): up to 30,000 h
- 3-year guarantee

Product benefits

- Direct replacement for conventional 50 W halogen spotlights
- Design matches the LEDVANCE® Downlight luminaire family
- Energy savings of up to 90 % compared to halogen spotlights
- Functional and minimalistic design
- Easy installation with fast connection
- External driver for extended flexibility (compatible with selected dimmable drivers)
- Designed for extra IP protection
- Fire-resistant (up to 90 minutes fire rating, BS476-20:1976 and BS476-21:1976)
- Available certificates: CE, CB, TÜV SÜD

Areas of application

- Hotel rooms
- Bars, restaurants
- Bathrooms
- Accent lighting
- Galleries, museums
- Outdoor use
- General illumination
- Residential interiors

References / Links

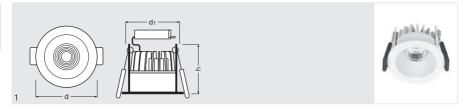
www.ledvance.com/luminaires



LEDVANCE® Spot Dark-Light The dark-light LED spot for 63 mm cut-outs. Redefined.







Product name	GTIN (EAN)	W	V	λ	lm	Im/W	K	Ra	
Spot-DK LED fix 7W/3000K 230V IP44	4058075000223	7	230	> 0.9	580	85	3000	>80	
Product name		IP	pro- tection class	d [mm]	h [mm]	COLOR	4	No.	
Spot-DK LED fix 7W/3000K 230V IP44	36 30000	44	II	70	58	white	20	1	

Product features

- Luminaire efficacy: 85 lm/W
- Luminous flux: 580 lm
- Diameter of required ceiling cut-out: 63 mm
- Color temperature: 3,000 K
- Initial color consistency: ≤ 4 SDCM
- Beam angle: 36°
- Type of protection, front side: IP44
- White aluminum housing, PMMA lens
- Ambient temperature in operation: -20...+45 °C
- Lifetime (L70/B50): up to 30,000 h
- 3-year guarantee

Product benefits

- Direct replacement for conventional 50 W halogen spotlights
- Design matches the LEDVANCE® Downlight luminaire family
- Energy savings of up to 90 % compared to halogen spotlights
- Functional and minimalistic design
- Easy installation with fast connection
- External driver for extended flexibility (compatible with selected dimmable drivers)
- Designed for extra performance
- 70° cut-off angle deep recessed light source for reduced glare
- Available certificates: CE, CB, TÜV SÜD

Areas of application

- Hotel rooms
- Bars, restaurants
- Bathrooms
- Shelf and undercabinet lighting
- Galleries, museums
- General illumination
- Residential interiors

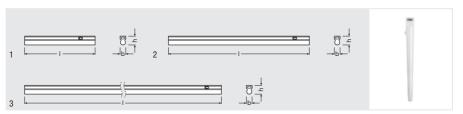
References / Links

www.ledvance.com/luminaires



LEDVANCE® Linear Linear LED system with switch. Redefined.







Product name	GTIN (EAN)	W	٧	λ	lm	Im/W	K	Ra	ß
Linear LED 300 4W/3000K 230V IP20	4058075000247	4	230	> 0.5	400	100	3000	>80	140
Linear LED 300 4W/4000K 230V IP20	4058075000261	4	230	> 0.5	450	110	4000	>80	140
Linear LED 600 8W/3000K 230V IP20	4058075000285	8	230	> 0.5	800	100	3000	>80	140
Linear LED 600 8W/4000K 230V IP20	4058075000308	8	230	> 0.5	800	100	4000	>80	140
Linear LED 1200 14W/3000K 230V IP20	4058075000322	14	230	> 0.5	1400	100	3000	>80	140
Linear LED 1200 14W/4000K 230V IP20	4058075000346	14	230	> 0.5	1500	100	4000	>80	140
Product name	t [h]	IP	pro- tection	[mm]	b [mm]	h [mm]	COLOR	7	₩ No.
			class	finni	[IIIIII]	# 1			NO.
Linear LED 300 4W/3000K 230V IP20	30000	20	Class	313	28	36	white	25	1
Linear LED 300 4W/3000K 230V IP20 Linear LED 300 4W/4000K 230V IP20		20				7	white white	25 25	1
	30000			313	28	36			1
Linear LED 300 4W/4000K 230V IP20	30000 30000	20	II II	313 313	28	36 36	white	25	1
Linear LED 300 4W/4000K 230V IP20 Linear LED 600 8W/3000K 230V IP20	30000 30000 30000	20		313 313 573	28 28 28	36 36 36	white white	25 25	1 1 2

Product features

- Luminaire efficacy: up to 110 lm/W
- Luminous flux: up to 1,500 lm
- Available with color temperature: 3,000 K, 4,000 K
- Beam angle: 140°
- Type of protection: IP20
- White polycarbonate housing and diffuser
- Ambient temperature in operation: -20...+40 °C
- Lifetime (L70/B50): up to 30,000 h
- 3-year guarantee

Product benefits

- Compact dimensions
- Easy to install in two different mounting angles
- Energy savings of up to 45 % compared to conventional luminaires with fluorescent lamps
- Complete mounting and connecting accessories included
- Rows of up to 10 luminaires possible
- On/off switch on luminaire
- Different lengths available
- For seamless lines of light without dark spots
- Available certificates: CE, CB, TÜV SÜD

Areas of application

- General indoor illumination
- Corridors
- Entrance lighting
- Accent lighting
- Public areas
- Cove lighting
- Shelves, furniture integration or undercabinet lighting
- Seamless linear lighting

References / Links

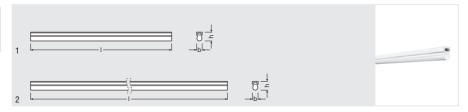
www.ledvance.com/luminaires



LEDVANCE® Linear Power Linear LED system with high power. Redefined.







Product name	GTIN (EAN)	W	٧	λ	lm	lm/W	K	Ra	
Linear LED 600 Power 10W/3000K IP20	4058075000360	10	230	> 0.5	1000	100	3000	>80	140
Linear LED 600 Power 10W/4000K IP20	4058075000384	10	230	> 0.5	1000	100	4000	>80	140
Linear LED 1200 Power 20W/3000K IP20	4058075000407	20	230	> 0.5	2000	100	3000	>80	140
Linear LED 1200 Power 20W/4000K IP20	4058075000421	20	230	> 0.5	2000	100	4000	>80	140
Linear LED 1500 Power 25W/3000K IP20	4058075000445	25	230	> 0.9	2500	100	3000	>80	140
Linear LED 1500 Power 25W/4000K IP20	4058075000469	25	230	> 0.9	2500	100	4000	>80	140
Product name	t [h]	IP	pro- tection class	[mm]	b [mm]	h [mm]	COLOR	a	No.
Linear LED 600 Power 10W/3000K IP20	30000	20	II	573	28	36	white	25	1
Linear LED 600 Power 10W/4000K IP20	30000	20	II	573	28	36	white	25	1
Linear LED 1200 Power 20W/3000K IP20	30000	20	II	1173	28	36	white	25	2
Linear LED 1200 Power 20W/4000K IP20	30000	20	II	1173	28	36	white	25	2
Linear LED 1500 Power 25W/3000K IP20	30000	20	П	1473	28	36	white	25	2
	00000								

Product features

- Luminaire efficacy: up to 100 lm/W
- Luminous flux: up to 2,500 lm
- Available with color temperature: 3,000 K, 4,000 K
- Beam angle: 140°
- Type of protection: IP20
- White polycarbonate housing and diffuser
- Ambient temperature in operation: -20...+40 °C
- Lifetime (L70/B50): up to 30,000 h
- 3-year guarantee

Product benefits

- Compact dimensions
- Easy to install in two different mounting angles
- Energy savings of up to 45 % compared to conventional luminaires with fluorescent lamps
- Complete mounting and connecting accessories included
- Rows of up to 10 luminaires possible
- System with high light output
- For seamless lines of light without dark spots
- Available certificates: CE, CB, TÜV SÜD

Areas of application

- General indoor illumination
- Corridors
- Entrance lighting
- Accent lighting
- Public areas
- Cove lighting
- Shelves, furniture integration or undercabinet lighting

References / Links

www.ledvance.com/luminaires



Recessed LED luminaires for 600x600 ceilings. Redefined.











Product name	GTIN (EAN)	W	V	λ	lm	lm/w	K	Ra	ß
Panel LED 600 30W/3000K 230V	4058075000483	30	230	> 0.9	3000	100	3000	>80	120
Panel LED 600 30W/4000K 230V	4058075000506	30	230	> 0.9	3000	100	4000	>80	120
Panel LED 600 30W/6500K 230V	4058075000520	30	230	> 0.9	3000	100	6500	>80	120
Panel LED 600 40W/3000K 230V	4058075000544	40	230	> 0.9	4000	100	3000	>80	120
Panel LED 600 40W/4000K 230V	4058075000568	40	230	> 0.9	4000	100	4000	>80	120
Panel LED 600 40W/6500K 230V	4058075000582	40	230	> 0.9	4000	100	6500	>80	120
Panel LED 600 33W/3000K 230V UGR<19	4058075000605	33	230	> 0.9	3100	95	3000	>80	90
Panel LED 600 33W/4000K 230V UGR<19	4058075000629	33	230	> 0.9	3600	110	4000	>80	90
Panel LED Suspension Kit	4058075800106	-	-	-	-	-	-	-	-
Product name	t[h]	IP	pro- tection class	[mm]	b [mm]	h [mm]	COLOR	4	No.
Panel LED 600 30W/3000K 230V	50000	20	II	595	595	10.5	white	4	1
Panel LED 600 30W/4000K 230V	50000	20	II	595	595	10.5	white	4	1
Panel LED 600 30W/6500K 230V	50000	20	II	595	595	10.5	white	4	1
Panel LED 600 40W/3000K 230V	50000	20	II	595	595	10.5	white	4	1
Panel LED 600 40W/4000K 230V	50000	20	II	595	595	10.5	white	4	1
Panel LED 600 40W/6500K 230V	50000	20	II	595	595	10.5	white	4	1
Panel LED 600 33W/3000K 230V UGR<19	50000	20	II	595	595	10.5	white	4	1
Panel LED 600 33W/4000K 230V UGR<19	50000	20	II	595	595	10.5	white	4	1

Product features

- Luminaire efficacy: up to 110 lm/W
- Luminous flux: up to 4,000 lm
- Available with color temperature: 3,000 K, 4,000 K, 6,500 K
- Available with beam angle: 120°, 90° for UGR < 19 according to EN 12464-1
- Type of protection: IP20
- Aluminum housing, polystyrene diffuser
- Ambient temperature in operation: -10...+45 °C
- Lifetime (L70/B50): 50,000 h
- 5-year guarantee

Product benefits

- Direct replacement for luminaires with 4 x 18 W or 4 x 14 W fluorescent lamps
- Energy savings of up to 50 % compared to conventional luminaires with fluorescent lamps
- Easy and quick installation
- Very homogeneous light
- Suitable for recessed ceiling systems 600x600 (M600)
- LEDVANCE OSRAM

- External driver for extended flexibility (compatible with selected DALI drivers)
- Very slim aluminum housing (only 10.5 mm) and matt white frame
- Accessories for suspension available
- Available certificates: CE, CB, TÜV SÜD

Areas of application

- Corridors
- Offices and conference rooms
- Reception areas and fovers
- Elevators

References / Links

www.ledvance.com/luminaires

For more information on the guarantee, visit www.ledvance.com/guarantee

Recommended DALI driver to make product dimmable

- Panel LED 600 30W:
 - OTi DALI 35/220...240/1A0 LT2 (4052899919440)
- Panel LED 600 40W:
 - OTi DALI 50/220-240/1A4 LT2 L (4052899028098)
- Panel LED 600 33W UGR<19:
 OTi DALI 35/220...240/1A0 LT2 (4052899919440)

Recessed LED luminaires for 625x625 ceilings. Redefined.







Product name	GTIN (EAN)	W	٧	λ	lm	lm/W	K	Ra	\triangle
Panel LED 625 30W/3000K 230V	4058075000643	30	230	> 0.9	3000	100	3000	>80	120
Panel LED 625 30W/4000K 230V	4058075000667	30	230	> 0.9	3000	100	4000	>80	120
Panel LED 625 40W/3000K 230V	4058075000681	40	230	> 0.9	4000	100	3000	>80	120
Panel LED 625 40W/4000K 230V	4058075000704	40	230	> 0.9	4000	100	4000	>80	120
Panel LED 625 33W/4000K 230V UGR<19	4058075000728	33	230	> 0.9	3600	110	4000	>80	90
Panel LED Suspension Kit	4058075800106	-	-	-	-	-	-	-	-
Product name	t[h]	IP	pro- tection class	[mm]	b [mm]	h [mm]	COLOR	4	No.
Panel LED 625 30W/3000K 230V	50000	20	II	620	620	10.5	white	4	1
Panel LED 625 30W/4000K 230V	50000	20	II	620	620	10.5	white	4	1
Panel LED 625 40W/3000K 230V	50000	20	II	620	620	10.5	white	4	1
Panel LED 625 40W/4000K 230V	50000	20	II	620	620	10.5	white	4	1
Panel LED 625 33W/4000K 230V UGR<19	50000	20	II	620	620	10.5	white	4	1
Panel LED Suspension Kit	_	_	_	_	_	_	_	60	2

Product features

- Luminaire efficacy: up to 110 lm/W
- Luminous flux: up to 4,000 lm
- Available with color temperature: 3,000 K, 4,000 K
- Available with beam angle: 120°, 90° for UGR < 19 according to EN 12464-1
- Type of protection: IP20
- Aluminum housing, polystyrene diffuser
- Ambient temperature in operation: -10...+45 °C
- Lifetime (L70/B50): 50,000 h
- 5-year guarantee

Product benefits

- Direct replacement for luminaires with 4 x 18 W or 4 x 14 W fluorescent lamps
- Energy savings of up to 50 % compared to conventional luminaires with fluorescent lamps
- Easy and quick installation
- Very homogeneous light
- Suitable for recessed ceiling systems 625x625 (M625)
- External driver for extended flexibility (compatible with selected DALI drivers)
- Very slim aluminum housing (only 10.5 mm) and matt white frame
- Accessories for suspension available
- Available certificates: CE, CB, TÜV SÜD

Areas of application

- Corridors
- Offices
- Conference rooms
- Reception areas
- Fovers
- Elevators

References / Links

www.ledvance.com/luminaires

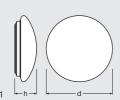
For more information on the guarantee, visit www.ledvance.com/guarantee

Recommended DALI driver to make product dimmable

- Panel LED 625 30W:
- OTi DALI 35/220...240/1A0 LT2 (4052899919440)
- Panel LED 625 40W:
- OTi DALI 50/220-240/1A4 LT2 L (4052899028098)
- Panel LED 625 33W UGR<19:
- OTi DALI 35/220...240/1A0 LT2 (4052899919440)









Product name	GTIN (E	AN)	W	V	λ	lm	Im/W	K	Ra
Surface-C LED 350 18W/3000K IP44	4058075	5000742	18	230	> 0.5	1440	80	3000	>80
Surface-C LED 350 18W/4000K IP44	4058075	5000766	18	230	> 0.5	1440	80	4000	>80
Surface-C LED 400 24W/3000K IP44	4058075	5000780	24	230	> 0.5	1920	80	3000	>80
Surface-C LED 400 24W/4000K IP44	4058075	5000803	24	230	> 0.5	1920	80	4000	>80
Surface-C LED 400 24W/3000K Sensor IP44	4058075	5000827	24	230	> 0.5	1920	80	3000	>80
Surface-C LED 400 24W/4000K Sensor IP44	4058075	5000841	24	230	> 0.5	1920	80	4000	>80
Product name	ß	t[h]	IP	pro- tection class	d [mm]	h [mm]	COLOR	7	No.
Surface-C LED 350 18W/3000K IP44	120	30000	44	1	350	115	white	5	1
Surface-C LED 350 18W/4000K IP44	120	30000	44	1	350	115	white	5	1
Surface-C LED 400 24W/3000K IP44	120	30000	44	I	400	120	white	5	1
Surface-C LED 400 24W/4000K IP44	120	30000	44	I	400	120	white	5	1
Surface-C LED 400 24W/3000K Sensor IP44	120	30000	44	1	400	120	white	5	1
Surface-C LED 400 24W/4000K Sensor IP44	120	30000	44	1	400	120	white	5	1

- Luminaire efficacy: 80 lm/W
- Luminous flux: up to 1,920 lm
- Available with color temperature: 3,000 K, 4,000 K
- Beam angle: 120°
- Type of protection: IP44
- Impact resistance: IK03
- Aluminum housing, PMMA cover
- Ambient temperature in operation: -20...+40 °C
- Lifetime (L70/B50): up to 30,000 h
- 3-year guarantee

Product benefits

- Direct replacement for luminaires with 2 x 18 W or 2 x 26 W fluorescent lamps
- Energy savings of up to 55 % compared to conventional luminaires with fluorescent lamps
- Easy and quick installation
- Versions with movement and daylight sensor available (microwave sensor)
- Very homogeneous light
- LEDs protected for safe installation
- Available certificates: CE, CB, TÜV SÜD

Areas of application

- Corridors
- Stairways
- Bathrooms
- Foyers

References / Links

www.ledvance.com/luminaires

For more information on the guarantee, visit www.ledvance.com/guarantee









Product name	GTIN (EAN)	W	٧	λ	lm	Im/w	K	Ra	ß
Damp Proof LED 1200 21W/4000K IP65	4058075000902	21	230	> 0.9	2400	115	4000	>80	180
Damp Proof LED 1200 39W/4000K IP65	4058075000926	39	230	> 0.9	4400	115	4000	>80	180
Damp Proof LED 1200 39W/6500K IP65	4058075000865	39	230	> 0.9	4400	115	6500	>80	180
Damp Proof LED 1500 30W/4000K IP65	4058075000940	30	230	> 0.9	3500	115	4000	>80	180
Damp Proof LED 1500 55W/4000K IP65	4058075000964	55	230	> 0.9	6400	115	4000	>80	180
Damp Proof LED 1500 55W/6500K IP65	4058075000889	55	230	> 0.9	6400	115	6500	>80	180
Product name	t [h]	IP	pro- tection class	[mm]	b [mm]	h [mm]	COLOR	4	No.
Damp Proof LED 1200 21W/4000K IP65	50000	65	1	1200	95	78	gray	6	1
Damp Proof LED 1200 39W/4000K IP65	50000	65	1	1200	95	78	gray	6	1
Damp Proof LED 1200 39W/6500K IP65	50000	65	1	1200	95	78	gray	6	1
Damp Proof LED 1500 30W/4000K IP65	50000	65	T	1500	95	78	gray	6	1
Damp Proof LED 1500 55W/4000K IP65	50000	65	T	1500	95	78	gray	6	1
Damp Proof LED 1500 55W/6500K IP65	50000	65	1	1500	95	78	grav	6	1

- Luminaire efficacy: 115 lm/W
- Luminous flux: up to 6,400 lm
- Available with color temperature: 4,000 K, 6,500 K
- Beam angle: 180°
- Type of protection: IP65
- Polycarbonate gray housing, polycarbonate transparent diffuser
- Ambient temperature in operation: -30...+40 °C
- Lifetime (L70/B50): up to 50,000 h
- 5-year guarantee

Product benefits

- Uniform light with wide angle
- Energy savings of up to 50 % compared to conventional luminaires with fluorescent lamps
- Through-wiring possible
- No ESD risk thanks to LED module integration into luminaire cover
- Easy installation, no tools required for connection
- Stainless steel clamps with safety screws included
- All mounting accessories included (suspension kit, theft protection kit)
- Available certificates: CE, CB, TÜV SÜD

Areas of application

- Ideal for industrial and storage facilities
- Car parks and underpasses
- Garages
- Workshops, assembly lines

References / Links


www.ledvance.com/luminaires

For more information on the guarantee, visit www.ledvance.com/guarantee



LEDVANCE® Damp Proof Housing Damp proof housing for installations with LED tubes. Redefined.







Product name	GTIN (EAN)	IP	pro- tection class	[mm]	b [mm]	h [mm]	COLOR	4	No.
Damp Proof 1500 1xLamp Housing IP65	4058075000988	65	1	1565	72	86	gray	12	1
Damp Proof 1500 2xLamp Housing IP65	4058075001008	65	1	1565	115	86	gray	8	2

Product features

- Luminaire housing, available for 1 and 2 T8 LED lamps
- Type of protection: IP65
- Polycarbonate gray housing, polycarbonate transparent diffuser
- Ambient temperature in operation: -30...+40 °C
- 5-year guarantee

Product benefits

- Prewired for easy installation of tubular AC LED lamps
- Luminous flux and light color adjustable via lamp selection
- Future-proof solution as compatible with future LED tube generations
- All required accessories included
- Easy installation, no tools required for connection
- Stainless steel clamps with safety screws included
- Available certificates: CE, CB, TÜV SÜD

Areas of application

- Ideal for industrial and storage facilities
- Car parks and underpasses
- Garages
- Workshops, assembly lines

References / Links

www.ledvance.com/luminaires

For more information on the guarantee, visit www.ledvance.com/guarantee

Recommended T8 LED lamps

SubstiTUBE® T8 Advanced UO EM

- ST8AU-1.5m-24W-840-EM (4052899956476)
- ST8AU-1.5m-24W-865-EM (4052899956483)

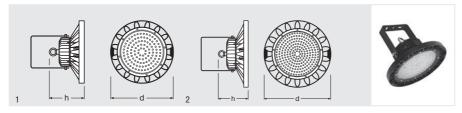
SubstiTUBE® T8 Advanced EM

- ST8A-1.5m-20W-830-EM (4052899956193)
- ST8A-1.5m-20W-840-EM (4052899956209)
- ST8A-1.5m-20W-865-EM (4052899956216)









Product name	GTIN (EA	N)	W	V	λ	lm	lm/W	K	Ra
High Bay LED 120W/4000K 100-240V IP65	4058075	001039	120	100-240	> 0.95	13000	110	4000	>80
High Bay LED 200W/4000K 100-240V IP65	4058075	001053	200	100-240	> 0.95	22000	110	4000	>80
Product name	\triangle	t[h]	IP	pro- tection class	d [mm]	h [mm]	COLOR	3	No.
High Bay LED 120W/4000K 100-240V IP65	90	50000	65	1	295	141	black	1	1
High Bay LED 200W/4000K 100-240V IP65	70	50000	65	I	380	159	black	1	2

- Luminaire efficacy: 110 lm/W
- Luminous flux: up to 22,000 lm
- Color temperature: 4,000 K
- Available with beam angle: 70°, 90°
- Type of protection: IP65
- Black aluminum housing, polycarbonate lens
- Ambient temperature in operation: -30...+50 °C
- Lifetime (L70/B50): up to 50,000 h
- 5-year guarantee

Product benefits

- Direct replacement for high bay luminaires with 250 W or 400 W HQL lamps
- Exclusive LEDVANCE® design
- Energy savings of up to 50 % compared to conventional high bay luminaires
- Optimized weight and size due to compact design
- Versions with different luminous flux and beam angle for mounting heights of 6 to 14 m
- Mounting hook and brackets included
- Available certificates: CE, CB, TÜV SÜD

Areas of application

- Warehouses
- Logistics halls
- Industry
- Indoor and outdoor
- High ceilings (e.g. in shopping malls, airports, commercial buildings, lobbies)

References / Links

www.ledvance.com/luminaires

For more information on the guarantee, visit www.ledvance.com/guarantee



LEDVANCE® Floodlight Small Small LED outdoor luminaires. Redefined.









30000





Product name	GTIN (EAN)	W	٧	λ	lm	Im/W	K	Ra	ß
Floodlight LED 20W/3000K Black IP65	4058075001060	20	230	> 0.9	2000	100	3000	>80	100
Floodlight LED 20W/3000K White IP65	4058075001084	20	230	> 0.9	2000	100	3000	>80	100
Floodlight LED 50W/3000K Black IP65	4058075001107	50	230	> 0.9	5000	100	3000	>80	100
Floodlight LED 50W/3000K White IP65	4058075001145	50	230	> 0.9	5000	100	3000	>80	100
Product name	t[h]	IP	pro- tection class	[mm]	b [mm]	h [mm]	COLOR	4	No.
Floodlight LED 20W/3000K Black IP65	30000	65	II	155	44	167	black	28	1
Floodlight LED 20W/3000K White IP65	30000	65	II	155	44	167	white	28	1
Floodlight LED 50W/3000K Black IP65	30000	65	П	187	62	216	black	24	2

65

Product features

- Luminaire efficacy: 100 lm/W

Floodlight LED 50W/3000K White IP65

- Luminous flux: up to 5,000 lm
- Color temperature: 3,000 K
- Beam angle: 100°
- Type of protection: IP65
- Impact resistance: IK07
- Black or white polycarbonate housing, tempered glass cover, carbon steel bracket, aluminum heat sink
- Ambient temperature in operation: -20...+50 °C
- Lifetime (L70/B50): up to 30,000 h
- 3-year guarantee

Product benefits

- Replacement for floodlights with 400 W halogen lamps
- Energy savings of up to 90 % compared to halogen lamp floodlights
- Optimized weight and size due to compact design
- Very homogeneous light
- Available certificates: CE, CB, TÜV SÜD

Areas of application

187

- Car parks and underpasses

62

- Garages
- Public areas
- Building facades
- Construction areas

References / Links

www.ledvance.com/luminaires

For more information on the guarantee, visit www.ledvance.com/guarantee

216

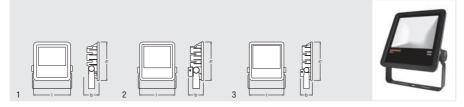
white 24

2









Product name	GTIN (EAN)	W	V	λ	lm	lm/w	K	Ra	
Floodlight LED 100W/4000K Black IP65	4058075001138	100	230	> 0.9	10000	100	4000	>80	100
Floodlight LED 150W/4000K Black IP65	4058075001176	150	230	> 0.9	15000	100	4000	>80	100
Floodlight LED 200W/4000K Black IP65	4058075001190	200	230	> 0.9	20000	100	4000	>80	100
Product name	t [h]	IP	pro- tection class	[mm]	b [mm]	† h [mm]	COLOR	4	No.
Floodlight LED 100W/4000K Black IP65	30000	65	II	243	93	253	black	1	1
Floodlight LED 150W/4000K Black IP65	50000	65	II	269	128	289	black	1	2
Floodlight LED 200W/4000K Black IP65	50000	65	II	328	125	362	black	1	3

- Luminaire efficacy: 100 lm/W
- Luminous flux: up to 20,000 lm
- Color temperature: 4,000 K
- Beam angle: 100°
- Type of protection: IP65
- Impact resistance: IK08
- Black aluminum housing, tempered glass cover, carbon steel bracket, aluminum heat sink
- Ambient temperature in operation: -20...+50 °C
- Lifetime (L70/B50): up to 50,000 h
- Guarantee of up to 5 years

Product benefits

- Replacement for floodlights with halogen lamps with up to 1,500 W
- Energy savings of up to 90 % compared to halogen lamp floodlights
- Optimized weight and size due to compact design
- Very homogeneous light
- Available certificates: CE, CB, TÜV SÜD

Areas of application

- Car parks and underpasses
- Garages
- Public areas
- Building facades
- Construction areas

References / Links

www.ledvance.com/luminaires

For more information on the guarantee, visit www.ledvance.com/guarantee







Vintage Edition 1906 lamps and luminaires

Vintage 1906 Halogen	3.03
Vintage 1906 LED	3.04
Vintage 1906 PenduLum PRO	3.05





Vintage Edition 1906: Inspired by the past, perfect for the present



Vintage Edition 1906 breathes new life into historical lamp shapes – thanks to modern lighting technology. Each lamp can be combined with the PenduLum PRO luminaires to create a perfect pairing that enriches rooms with a stylish vintage accent.

Vintage Edition 1906 lamps: Decorative shapes with modern inner life

Named after the year of the OSRAM trademark registration, Vintage Edition 1906 recalls the aesthetics from around the turn of the century and revives the traditional lamp shapes of the time: Globe, Edison, Oval and Tubular – four "originals" that ensure discreet lighting. Yet the technology inside is from the modern era. Two types of light sources are available for selection: halogen lamps, which shine with maximum color rendering, or LED lamps, which radiate an especially warm light thanks to their amber coating and additionally create a special visual highlight internally with their filament design.

Vintage Edition 1906 PenduLum PRO: Minimalist pendulum luminaire in vintage industrial design


The PenduLum PRO luminaire is the ideal counterpart to the Vintage Edition 1906 lamps. Its purist styling pays homage to the industrial design at the turn of the century. The suspended luminaire consists of a high-quality aluminum base with matt finish in gold or black and a black textile cable. Equipped with a highly functional pull-cord, it can be very flexibly positioned in the room, thereby emitting light to precisely where it is needed. A further advantage – PenduLum PRO can either be used as a single light source or combined with other luminaires according to design wishes or preferred levels of brightness.

Vintage Edition 1906 combinations: Impressive mix for new lighting solutions

The combination of Vintage Edition 1906 lamp and PenduLum PRO luminaire creates the perfect vintage lighting for every room. It refines the décor of a design hotel in the same way as it lends a traditional bakery the necessary touch of genuine craftsmanship.















Product name	GTIN (EA	N)	V	W	w≘W	6	lm	t[h]	K
Vintage 1906 Halogen Globe	4052899	971332	230	20	20	D	235	2000	2700
Vintage 1906 Halogen Tubular	4052899	971356	230	20	20	D	235	2000	2700
Vintage 1906 Halogen Oval	4052899	971370	230	20	20	D	235	2000	2700
Product name	Ra		Q.	[mm]	d [mm]		4	No.	
Vintage 1906 Halogen Globe	100	Yes	50000	137	95	E27	4	1	
Vintage 1906 Halogen Tubular	100	Yes	50000	155	36	E27	4	2	
Vintage 1906 Halogen Oval	100	Yes	50000	138	55	E27	4	3	

- Classic lamp design
- Low wattage for subdued lighting
- Decorative forms with modern interiors
- Fits perfectly to the Vintage 1906 PenduLum PRO

Areas of application

Residential:

- Living room
- Dining room
- Bedroom etc.

Professional:

- Hotels
- Bars
- Boutiques etc.

References / Links

www.edition-1906.com



Vintage 1906 LED LED lamps in vintage style with amber coating











Product name	GTIN (EAN)	V	W	w≙W		lm	t[h]	K
Vintage 1906 LED Globe 35 FIL Gold	4052899962071	220-240	4	35	A++	410	15000	2400
Vintage 1906 LED DIM Globe 54 FIL Gold	4052899972698	220-240	7	54	A++	710	15000	2400
Vintage 1906 LED Edison 35 FIL Gold	4052899962095	220-240	4	35	A++	410	15000	2400
Vintage 1906 LED DIM Edison 54 FIL Gold	4052899972360	220-240	7	54	A++	710	15000	2400
Product name	R _a		[mm]	d [mm]		4	No.	
Vintage 1906 LED Globe 35 FIL Gold	80 No	100000	168	124	E27	4	1	
Vintage 1906 LED DIM Globe 54 FIL Gold	80 Yes	100000	168	124	E27	4	1	
Vintage 1906 LED Edison 35 FIL Gold	80 No	100000	143	64	E27	4	2	
Vintage 1906 LED DIM Edison 54 FIL Gold	80 Yes	100000	143	64	E27	4	2	

Product features

- Classic lamp design
- Low wattage for subdued lighting
- Decorative forms with modern interiors
- Amber coating for high-quality look
- Fits perfectly to the Vintage 1906 PenduLum PRO

Areas of application

Residential:

- Living room
- Dining room
- Bedroom etc.

Professional:

- Hotels
- Bars
- Boutiques etc.

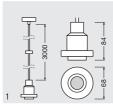
References / Links

www.edition-1906.com



E27-based vintage pendant luminaire for flexible installations







Product name	GTIN (EAN)		V	W	1)	[mm]	d [mm]	
Vintage 1906 PenduLum PRO Black	40580758006	649	220-240	Max. 60	A++ to E	84±3	68±3	E27
Vintage 1906 PenduLum PRO Gold	40580758006	663	220-240	Max. 60	A++ to E	84±3	68±3	E27
Product name	Jo	COLOR			Cable length	4	No.	
Vintage 1906 PenduLum PRO Black	Pendant	Black	Aluminum, a	nodized	3000	1	1	
Vintage 1906 PenduLum PRO Gold	Pendant	Gold	Aluminum, a	nodized	3000	1	1	

¹⁾ Suitable for light sources of the specified energy efficiency classes

Product features

- Reduced industrial design
- Authentic materials
- Premium finish
- Various color choices
- Flexible mounting options, leash principle for professional applications
- To be combined with Vintage 1906 LED and Halogen lamps to create a great vintage feeling

Product benefits

- Full aluminum with high-value appearance
- Satin finish with great look and feel
- All accessories included to allow flexible mounting options

Areas of application

Residential:

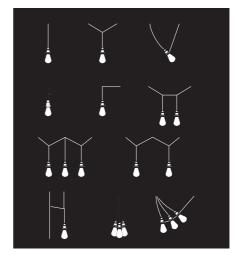
- Living room
- Dining room
- Bedroom etc.

Professional:

- Hotels
- Bars
- Boutiques etc.

References / Links

www.edition-1906.com









LED lamps

PARATHOM® PAR16	4.02
PARATHOM® Advanced PAR16	4.03
PARATHOM® PRO PAR16	4.04
PARATHOM® MR16	4.05
PARATHOM® Advanced MR16	4.06
PARATHOM® PRO MR16	4.07
PARATHOM® LEDspot111	4.08
PARATHOM® PRO LEDspot111	4.09
PARATHOM® MR11 12 V	4.10
PARATHOM® Advanced MR11 12 V	4.11
PARATHOM® Advanced PAR20	4.12
PARATHOM® Advanced PAR30	4.13
PARATHOM® PAR38	4.14
PARATHOM® Advanced PAR38	4.15
PARATHOM® R50 63 80	4.16
PARATHOM® Advanced R50 63 80	4.17
PARATHOM® CLASSIC A	4.18
PARATHOM® Advanced CLASSIC A	4.19
PARATHOM® CLASSIC B	4.20
PARATHOM® Advanced CLASSIC B	4.21
PARATHOM® CLASSIC P	4.22
PARATHOM® Advanced CLASSIC P	4.23
PARATHOM® CLASSIC Globe	4.24
PARATHOM® Advanced CLASSIC Globe	4.25

PARATHOM® Retrofit CLASSIC A FILAMENT	4.26
PARATHOM® Advanced Retrofit CLASSIC A FILAMENT	4.27
PARATHOM® Retrofit CLASSIC B FILAMENT	4.28
PARATHOM® Advanced Retrofit CLASSIC B FILAMENT	4.29
PARATHOM® Retrofit CLASSIC BA FILAMENT	4.30
PARATHOM® Retrofit CLASSIC BW FILAMENT	4.31
PARATHOM® Retrofit CLASSIC P FILAMENT	4.32
PARATHOM® Advanced Retrofit CLASSIC P FILAMENT	4.33
PARATHOM® Retrofit Classic ST FILAMENT	4.34
PARATHOM® Retrofit Globe FILAMENT	4.35
PARATHOM® Retrofit CLASSIC A Full Glass	4.36
PARATHOM® Advanced Retrofit CLASSIC A Full Glass	4.37
PARATHOM® Retrofit CLASSIC B Full Glass	4.38
PARATHOM® Advanced Retrofit CLASSIC B Full Glass	4.39
PARATHOM® Retrofit CLASSIC P Full Glass	4.40
PARATHOM® Advanced Retrofit CLASSIC P Full Glass	4.41
PARATHOM® Advanced GLOWdim CLASSIC A	4.42
PARATHOM® Advanced GLOWdim CLASSIC B	4.43
PARATHOM® Advanced GLOWdim CLASSIC P	4.44
PARATHOM® Advanced GLOWdim PAR16	4.45
PARATHOM® Advanced GLOWdim MR16	4.46
PARATHOM® Daylight Sensor	4.47
PARATHOM® SPECIAL T26	4.48
PARATHOM® PIN G4	4.49
PARATHOM® PIN G9	4.50
PARATHOM® LINE R7s	4.51
LEDinestra®	4.52
LEDinestra® Advanced	4.53
PARATHOM® HOLLED	4.54



PARATHOM® PAR16 LED reflector lamps with retrofit plug base











GTIN (EAN)		W	cd	Im	K	Ra
4052899958050	GU10	2.6	565	230	2700	80
4052899958067	GU10	2.6	565	230	4000	80
4052899958111	GU10	4.3	130	310	2700	80
4052899958142	GU10	4.3	130	330	4000	80
4052899958104	GU10	4.3	850	350	2700	80
4052899958128	GU10	4.3	850	350	4000	80
4052899958173	GU10	6.9	1164	575	2700	80
4052899958180	GU10	6.9	1439	575	4000	80
	[mm]	d [mm]			4	No.
	55	51	No	A+	10	1
	55 55	51 51	No No	A+	10	1
						1 1 1
	55	51	No	A+	10	1 1 1 1
	55 55	51 51	No No	A+ A+	10	1 1 1 1
	55 55 55	51 51 51	No No	A+ A+ A+	10 10 10	1 1 1 1 1 1
	55 55 55 55	51 51 51 51	No No No	A+ A+ A+ A+	10 10 10 10	1 1 1 1 1 1 1
	405289958050 4052899958067 4052899958111 4052899958142 4052899958104 4052899958128 4052899958173	405289958050 GU10 405289958067 GU10 405289958111 GU10 4052899958142 GU10 4052899958104 GU10 4052899958128 GU10 4052899958173 GU10 4052899958180 GU10	4052899958050 GU10 2.6 4052899958067 GU10 2.6 4052899958111 GU10 4.3 4052899958142 GU10 4.3 4052899958104 GU10 4.3 4052899958128 GU10 4.3 4052899958173 GU10 6.9 4052899958180 GU10 6.9	4052899958150 GU10 2.6 565 4052899958167 GU10 2.6 565 4052899958111 GU10 4.3 130 4052899958142 GU10 4.3 130 4052899958104 GU10 4.3 850 4052899958128 GU10 4.3 850 4052899958173 GU10 6.9 1164 4052899958180 GU10 6.9 1439	4052899958050 GU10 2.6 565 230 4052899958067 GU10 2.6 565 230 4052899958111 GU10 4.3 130 310 4052899958142 GU10 4.3 130 330 4052899958104 GU10 4.3 850 350 4052899958128 GU10 4.3 850 350 4052899958173 GU10 6.9 1164 575 4052899958180 GU10 6.9 1439 575	4052899958050 GU10 2.6 565 230 2700 4052899958067 GU10 2.6 565 230 4000 4052899958111 GU10 4.3 130 310 2700 4052899958142 GU10 4.3 130 330 4000 4052899958104 GU10 4.3 850 350 2700 4052899958128 GU10 4.3 850 350 4000 4052899958173 GU10 6.9 1164 575 2700 4052899958180 GU10 6.9 1439 575 4000

Product features

- LED alternative to conventional high-voltage lamps
- Mercury-free lamps

Product benefits

- Long lifespan of up to 15,000 h
- Low energy consumption
- Simple replacement for halogen lamps thanks to compact full-glass design and single-element lens
- Instant 100 % light, no warm-up time
- Ideal for economical spotlighting
- Made in Germany

Areas of application

- Shops
- Hospitality
- Museums, galleries and exhibition rooms
- Residential and luxury homes
- As a downlight for marking walkways, doors, stairs, etc.
- Spotlighting for accents
- Display cabinets and shop windows
- Spotlighting heat-sensitive objects such as food, plants, etc.
- Outdoor applications only in suitable luminaires

References / Links

For further products and the latest information concerning LED lamps, see www.ledvance.com/ledlamps











name	GIIN (EAN)		W	cd	Im	K	Ra
PARATHOM ADV PAR16 35 36° 3.1W/827 GU10	4052899957909	GU10	3.1	565	230	2700	80
PARATHOM ADV PAR16 35 36° 3.1W/830 GU10	4052899957916	GU10	3.1	565	230	3000	80
PARATHOM ADV PAR16 35 36° 3.1W/840 GU10	4052899957923	GU10	3.1	565	230	4000	80
PARATHOM ADV PAR16 50 36° 4.6W/827 GU10	4052899957954	GU10	4.6	850	350	2700	80
PARATHOM ADV PAR16 50 36° 4.6W/830 GU10	4052899957961	GU10	4.6	850	350	3000	80
PARATHOM ADV PAR16 50 36° 4.6W/840 GU10	4052899957978	GU10	4.6	850	350	4000	80
PARATHOM ADV PAR16 80 36° 7.2W/827 GU10	4052899958005	GU10	7.2	1439	575	2700	80
PARATHOM ADV PAR16 80 36° 7.2W/830 GU10	4052899958012	GU10	7.2	1439	575	3000	80
PARATHOM ADV PAR16 80 36° 7.2W/840 GU10	4052899958029	GU10	7.2	1439	575	4000	80
Dundund							

CTINI (EAN)

PARATHUM ADV PARTO 80 30° 7.2W/830 GUTU 4052	399938012 GUT) 1.2	1439	0/0	3000	80
PARATHOM ADV PAR16 80 36° 7.2W/840 GU10 4052	399958029 GU10	7.2	1439	575	4000	80
Product name	[mm]	d [mm]			3	No.
PARATHOM ADV PAR16 35 36° 3.1W/827 GU10	55	51	Yes 1)	A+	10	1
PARATHOM ADV PAR16 35 36° 3.1W/830 GU10	55	51	Yes 1)	A+	10	1
PARATHOM ADV PAR16 35 36° 3.1W/840 GU10	55	51	Yes 1)	A+	10	1
PARATHOM ADV PAR16 50 36° 4.6W/827 GU10	55	51	Yes 1)	A+	10	1
PARATHOM ADV PAR16 50 36° 4.6W/830 GU10	55	51	Yes 1)	A+	10	1
PARATHOM ADV PAR16 50 36° 4.6W/840 GU10	55	51	Yes 1)	A+	10	1
PARATHOM ADV PAR16 80 36° 7.2W/827 GU10	55	51	Yes 1)	A+	10	1
PARATHOM ADV PAR16 80 36° 7.2W/830 GU10	55	51	Yes 1)	A+	10	1
PARATHOM ADV PAR16 80 36° 7.2W/840 GU10	55	51	Yes 1)	A+	10	1

¹⁾ Dimmable with many commercially available dimmers, see also www.ledvance.com/dim

Product features

- LED alternative to conventional high-voltage lamps
- Good light quality; color rendering index R_a: ≥ 80
- High color stability (SDCM ≤ 5)
- Mercury-free lamps

Product benefits

- Very long lifespan of up to 25,000 h
- Low energy consumption
- Excellent dimmer compatibility (dimmable with many commercially available dimmers, see also www.ledvance.com/dim)
- High color stability thanks to narrow binning
- Simple replacement for halogen lamps thanks to compact full-glass design and single-element lens
- Ideal for economical spotlighting
- Made in Germany (up to and including 50 W)

Areas of application

- Shops
- Hospitality
- Museums, galleries and exhibition rooms
- Residential and luxury homes
- As a downlight for marking walkways, doors, stairs, etc
- Spotlighting for accents
- Display cabinets and shop windows
- Spotlighting heat-sensitive objects such as food, plants, etc.
- Outdoor applications only in suitable luminaires

References / Links

For further products and the latest information concerning LED lamps, see www.ledvance.com/ledlamps



PARATHOM® PRO PAR16 Dimmable LED reflector lamps with retrofit plug base











	Product name	GTIN (EAN)		W	cd	lm	K	Ra
	PARATHOM PRO PAR16 35 36° 4.6W/927 GU10	4052899957831	GU10	4.6	565	230	2700	90
	PARATHOM PRO PAR16 35 36° 4.6W/930 GU10	4052899957848	GU10	4.6	565	230	3000	90
	PARATHOM PRO PAR16 50 36° 6.1W/927 GU10	4052899957855	GU10	6.1	850	350	2700	90
J	PARATHOM PRO PAR16 50 36° 6.1W/930 GU10	4052899957862	GU10	6.1	850	350	3000	90
	PARATHOM PRO PAR16 50 36° 6.1W/940 GU10	4052899957879	GU10	6.1	850	350	4000	90

Product name	[mm]	d [mm]			4	No.
PARATHOM PRO PAR16 35 36° 4.6W/927 GU10	55	51	Yes 1)	Α	10	1
PARATHOM PRO PAR16 35 36° 4.6W/930 GU10	55	51	Yes 1)	Α	10	1
PARATHOM PRO PAR16 50 36° 6.1W/927 GU10	55	51	Yes 1)	A+	10	1
PARATHOM PRO PAR16 50 36° 6.1W/930 GU10	55	51	Yes 1)	A+	10	1
PARATHOM PRO PAR16 50 36° 6.1W/940 GU10	55	51	Yes 1)	A+	10	1
·						

¹⁾ Dimmable with many commercially available dimmers, see also www.ledvance.com/dim

Product features

- Professional LED alternative to conventional high-voltage lamps
- Excellent color rendering (R_a ≥ 90)
- Very high color stability (SDCM ≤ 4)
- Mercury-free lamps

Product benefits

- Extremely long lifespan of up to 40,000 h
- Short pay-off time thanks to low energy consumption and low maintenance costs
- Excellent dimmer compatibility (dimmable with many commercially available dimmers, see also www.ledvance.com/dim)
- Premium light quality thanks to high color rendering index and narrow binning
- Simple replacement for halogen lamps thanks to compact full-glass design and single-element lens
- Made in Germany (up to 35 W)

Areas of application

- Shops
- Hospitality
- Museums, galleries and exhibition rooms
- Residential and luxury homes
- As a downlight for marking walkways, doors, stairs, etc.
- Spotlighting for accents
- Display cabinets and shop windows
- Spotlighting heat-sensitive objects such as food, plants, etc.
- Outdoor applications only in suitable luminaires

References / Links

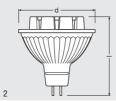
For further products and the latest information concerning LED lamps, see www.ledvance.com/ledlamps



Low-voltage LED reflector lamps with retrofit plug base











Product name	GTIN (EAN)		W	cd	lm	K	Ra
PARATHOM MR16 20 36° 2.9W/827 GU5.3	4052899957749	GU5.3	2.9	600	230	2700	80
PARATHOM MR16 20 36° 2.9W/840 GU5.3	4052899957732	GU5.3	2.9	600	230	4000	80
PARATHOM MR16 35 36° 4.6W/827 GU5.3	4052899957770	GU5.3	4.6	950	350	2700	80
PARATHOM MR16 35 36° 4.6W/840 GU5.3	4052899957787	GU5.3	4.6	950	350	4000	80
PARATHOM MR16 50 36° 7.2W/827 GU5.3	4052899957817	GU5.3	7.2	1430	621	2700	80
PARATHOM MR16 50 36° 7.2W/840 GU5.3	4052899957824	GU5.3	7.2	1430	621	4000	80

PARATHUM MR 16 50 36° 7.2W/840 GU5.3	4052899957824	605.3	1.2	1430	021	4000	80
Product name	V	[mm]	d [mm]			7	No.
PARATHOM MR16 20 36° 2.9W/827 GU5.3	12	46	51	No	A+	10	1
PARATHOM MR16 20 36° 2.9W/840 GU5.3	12	46	51	No	A+	10	1
PARATHOM MR16 35 36° 4.6W/827 GU5.3	12	46	51	No	A+	10	1
PARATHOM MR16 35 36° 4.6W/840 GU5.3	12	46	51	No	A+	10	1
PARATHOM MR16 50 36° 7.2W/827 GU5.3	12	53	51	No	A+	10	2
PARATHOM MR16 50 36° 7.2W/840 GU5.3	12	53	51	No	A+	10	2

Product features

- LED alternative to conventional low-voltage lamps
- Compatible with many commercially available electronic control gears (see also compatibility list: www.ledvance.com/low-voltage-ledlamps)
- Mercury-free lamps

Product benefits

- Long lifespan of up to 15,000 h
- Low energy consumption
- Simple replacement for halogen lamps thanks to compact full-glass design and single-element lens
- Instant 100 % light, no warm-up time
- Ideal for economical spotlighting
- Made in Germany (up to and including 35 W)

Areas of application

- Shops
- Hospitality
- Museums, galleries and exhibition rooms
- Residential and luxury homes
- As a downlight for marking walkways, doors, stairs, etc.
- Spotlighting for accents
- Display cabinets and shop windows
- Spotlighting heat-sensitive objects such as food, plants, etc.
- Outdoor applications only in suitable luminaires

References / Links

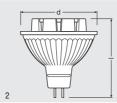
For further products and the latest information concerning LED lamps, see www.ledvance.com/ledlamps



PARATHOM® Advanced MR16 Dimmable low-voltage LED reflector lamps with retrofit plug base













Product name	GTIN (EAN)		W	cd	lm	K	Ra
PARATHOM ADV MR16 20 36° 3W/827 GU5.3	4052899957589	GU5.3	3	600	230	2700	80
PARATHOM ADV MR16 20 36° 3W/830 GU5.3	4052899957596	GU5.3	3	600	230	3000	80
PARATHOM ADV MR16 20 36° 3W/840 GU5.3	4052899957602	GU5.3	3	600	230	4000	80
PARATHOM ADV MR16 35 36° 5W/827 GU5.3	4052899957633	GU5.3	5	950	350	2700	80
PARATHOM ADV MR16 35 36° 5W/830 GU5.3	4052899957640	GU5.3	5	950	350	3000	80
PARATHOM ADV MR16 35 36° 5W/840 GU5.3	4052899957657	GU5.3	5	950	350	4000	80
PARATHOM ADV MR16 50 36° 7.8W/827 GU5.3	4052899957688	GU5.3	7.8	1430	621	2700	80
PARATHOM ADV MR16 50 36° 7.8W/830 GU5.3	4052899957695	GU5.3	7.8	1430	621	3000	80
PARATHOM ADV MR16 50 36° 7.8W/840 GU5.3	4052899957701	GU5.3	7.8	1430	621	4000	80

Product name	V	[mm]	d [mm]	\bigcirc		4	No.
PARATHOM ADV MR16 20 36° 3W/827 GU5.3	12	46	51	Yes 1)	A+	10	1
PARATHOM ADV MR16 20 36° 3W/830 GU5.3	12	46	51	Yes 1)	A+	10	1
PARATHOM ADV MR16 20 36° 3W/840 GU5.3	12	46	51	Yes 1)	A+	10	1
PARATHOM ADV MR16 35 36° 5W/827 GU5.3	12	46	51	Yes 1)	A+	10	1
PARATHOM ADV MR16 35 36° 5W/830 GU5.3	12	46	51	Yes 1)	A+	10	1
PARATHOM ADV MR16 35 36° 5W/840 GU5.3	12	46	51	Yes 1)	A+	10	1
PARATHOM ADV MR16 50 36° 7.8W/827 GU5.3	12	53	51	Yes 1)	A+	10	2
PARATHOM ADV MR16 50 36° 7.8W/830 GU5.3	12	53	51	Yes 1)	A+	10	2
PARATHOM ADV MR16 50 36° 7.8W/840 GU5.3	12	53	51	Yes 1)	A+	10	2

¹⁾ Dimmable with many commercially available dimmers, see also www.ledvance.com/dim

Product features

- LED alternative to conventional low-voltage lamps
- Compatible with many commercially available electronic control gears
 (see also compatibility list: www.ledvance.com/low-voltage-ledlamps)
- Good light quality; color rendering index R_a: ≥ 80
- High color stability (SDCM ≤ 5)
- Mercury-free lamps

Product benefits

- Very long lifespan of up to 25,000 h
- Low energy consumption
- Excellent dimmer compatibility (dimmable with many commercially available dimmers, see also www.ledvance.com/dim)
- High color stability thanks to narrow binning
- Simple replacement for halogen lamps thanks to compact full-glass design and single-element lens
- Ideal for economical spotlighting
- Made in Germany (up to and including 35 W)

Areas of application

- Shops
- Hospitality
- Museums, galleries and exhibition rooms
- Residential and luxury homes
- As a downlight for marking walkways, doors, stairs, etc.
- Spotlighting for accents
- Display cabinets and shop windows
- Spotlighting heat-sensitive objects such as food, plants, etc.
- Outdoor applications only in suitable luminaires

References / Links

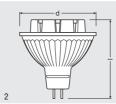
For further products and the latest information concerning LED lamps, see www.ledvance.com/ledlamps



PARATHOM® PRO MR16 Dimmable low-voltage LED reflector lamps with retrofit plug base









10

2



Product name	GTIN (EAN)		W	cd	lm	K	Ra
PARATHOM PRO MR16 20 36° 5W/927 GU5.3	4052899957497	GU5.3	5	600	230	2700	90
PARATHOM PRO MR16 20 36° 5W/930 GU5.3	4052899957503	GU5.3	5	600	230	3000	90
PARATHOM PRO MR16 35 36° 6.1W/927 GU5.3	4052899957510	GU5.3	6.1	900	350	2700	90
PARATHOM PRO MR16 35 36° 6.1W/930 GU5.3	4052899957527	GU5.3	6.1	900	350	3000	90
PARATHOM PRO MR16 43 36° 7.8W/927 GU5.3	4052899957534	GU5.3	7.8	1150	500	2700	90
PARATHOM PRO MR16 43 36° 7.8W/930 GU5.3	4052899957541	GU5.3	7.8	1150	500	3000	90
PARATHOM PRO MR16 43 36° 7 8W/940 GU5 3	4052899957558	GU5 3	7.8	1150	500	4000	90

17484110M1110 M1110 10 00 7.0W/000 000.0	100200001011	400.0	7.0	1100	000	0000	00
PARATHOM PRO MR16 43 36° 7.8W/940 GU5.3	4052899957558	GU5.3	7.8	1150	500	4000	90
Product name	V	[mm]	d [mm]			4	No.
PARATHOM PRO MR16 20 36° 5W/927 GU5.3	12	46	51	Yes 1)	Α	10	1
PARATHOM PRO MR16 20 36° 5W/930 GU5.3	12	46	51	Yes 1)	Α	10	1
PARATHOM PRO MR16 35 36° 6.1W/927 GU5.3	12	53	51	Yes 1)	Α	10	2
PARATHOM PRO MR16 35 36° 6.1W/930 GU5.3	12	53	51	Yes 1)	Α	10	2
PARATHOM PRO MR16 43 36° 7.8W/927 GU5.3	12	53	51	Yes 1)	Α	10	2
PARATHOM PRO MR16 43 36° 7.8W/930 GU5.3	12	53	51	Yes 1)	Α	10	2

1) Dimmable with many commercially available dimmers, see also www.ledvance.com/dim

Product features

 Professional LED alternative to conventional low-voltage lamps

PARATHOM PRO MR16 43 36° 7.8W/940 GU5.3

- Compatible with many commercially available electronic control gears (see also compatibility list: www.ledvance.com/low-voltage-ledlamps)
- Excellent color rendering (R_a ≥ 90)
- Very high color stability (SDCM ≤ 4)

Excellent dimmer compatibility

Mercury-free lamps

Product benefits

- Extremely long lifespan of up to 40,000 h
- Short pay-off time thanks to low energy consumption and low maintenance costs
- (dimmable with many commercially available dimmers, see also www.ledvance.com/dim)
- Premium light quality thanks to high color rendering index and narrow binning
- Simple replacement for halogen lamps thanks to compact full-glass design and single-element lens
- Made in Germany (up to 20 W)

Areas of application

51

- Shops
- Hospitality
- Museums, galleries and exhibition rooms

Yes 1

Α

- Residential and luxury homes
- As a downlight for marking walkways, doors, stairs, etc.
- Spotlighting for accents
- Display cabinets and shop windows
- Spotlighting heat-sensitive objects such as food, plants, etc.
- Outdoor applications only in suitable luminaires

References / Links

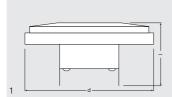
For further products and the latest information concerning LED lamps, see www.ledvance.com/ledlamps



PARATHOM® LEDspot111 Low-voltage LED reflector lamps with retrofit plug base

CTINI (EANI)











adurat

	name	GIIN (EAN)		W	cd	Im	K	Ra	
	PARATHOM AR111 50 24° 7.2W/830 G53	4052899938465	G53	7.2	2400	550	3000	80	
	PARATHOM AR111 50 40° 7.2W/830 G53	4052899938472	G53	7.2	1300	550	3000	80	Т
	PARATHOM AR111 75 24° 10.5W/830 G53	4052899938489	G53	10.5	3500	800	3000	80	
J	PARATHOM AR111 75 40° 10.5W/830 G53	4052899938496	G53	10.5	1800	800	3000	80	

Product name	V	[mm]	d [mm]		B a	4	Q No.
PARATHOM AR111 50 24° 7.2W/830 G53	12	57	111	No	A+	6	1
PARATHOM AR111 50 40° 7.2W/830 G53	12	57	111	No	A+	6	1
PARATHOM AR111 75 24° 10.5W/830 G53	12	57	111	No	A+	6	1
PARATHOM AR111 75 40° 10.5W/830 G53	12	57	111	No	A+	6	1

Product features

- Professional LED alternative to AR111 halogen lamps
- Compatible with many commercially available electronic control gears (see also compatibility list: www.ledvance.com/low-voltage-ledlamps)
- High color stability (SDCM ≤ 6)
- Mercury-free lamps

Product benefits

- Very long lifespan of up to 30,000 h
- Low energy consumption
- High color stability thanks to narrow binning
- Simple replacement for halogen lamps thanks to G5.3 base and dimensions similar to halogen lamps
- Instant 100 % light, no warm-up time

Areas of application

- Shops and shop windows
- Hotels and hospitality
- Museums
- Spotlighting for accents
- Outdoor applications only in suitable luminaires

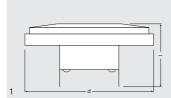
References / Links

For further products and the latest information concerning LED lamps, see www.ledvance.com/ledlamps



PARATHOM® PRO LEDspot111 Dimmable low-voltage LED reflector lamps with retrofit plug base







Product name	GTIN (EAN)		W	cd	lm	K	Ra
PARATHOM PRO AR111 50 24° 12.5W/927 G53	4052899960862	G53	12.5	3200	650	2700	90
PARATHOM PRO AR111 50 40° 12.5W/927 G53	4052899960893	G53	12.5	1600	650	2700	90
PARATHOM PRO AR111 50 24° 12.5W/930 G53	4052899960879	G53	12.5	3200	650	3000	90
PARATHOM PRO AR111 50 40° 12.5W/930 G53	4052899960886	G53	12.5	1600	650	3000	90
PARATHOM PRO AR111 75 24° 16.5W/927 G53	4052899960923	G53	16.5	4000	800	2700	90
PARATHOM PRO AR111 75 40° 16.5W/927 G53	4052899960930	G53	16.5	2000	800	2700	90
PARATHOM PRO AR111 75 24° 16.5W/930 G53	4052899970656	G53	16.5	4000	800	3000	90
PARATHOM PRO AR111 75 40° 16.5W/930 G53	4052899960916	G53	16.5	2000	800	3000	90



PARATHOM PRO AR111 75 24° 16.5W/840 G53	4052899960947	G53	16.5	4000	800	4000	80
Product name	V	[mm]	d [mm]	\bigcirc		4	Q No.
PARATHOM PRO AR111 50 24° 12.5W/927 G53	12	60	111	Yes 1)	Α	6	1
PARATHOM PRO AR111 50 40° 12.5W/927 G53	12	60	111	Yes 1)	Α	6	1
PARATHOM PRO AR111 50 24° 12.5W/930 G53	12	60	111	Yes 1)	Α	6	1
PARATHOM PRO AR111 50 40° 12.5W/930 G53	12	60	111	Yes 1)	Α	6	1
PARATHOM PRO AR111 75 24° 16.5W/927 G53	12	60	111	Yes 1)	Α	6	1
PARATHOM PRO AR111 75 40° 16.5W/927 G53	12	60	111	Yes 1)	Α	6	1
PARATHOM PRO AR111 75 24° 16.5W/930 G53	12	60	111	Yes 1)	Α	6	1
PARATHOM PRO AR111 75 40° 16.5W/930 G53	12	60	111	Yes 1)	Α	6	1
PARATHOM PRO AR111 75 24° 16.5W/840 G53	12	60	111	Yes 1)	Α	6	1

¹⁾ Dimmable with many commercially available dimmers, see also www.ledvance.com/dim

Product features

- Professional LED alternative to
 - AR111 halogen lamps
- Compatible with many commercially available electronic control gears (see also compatibility list: www.ledvance.com/low-voltage-ledlamps)
- Excellent color rendering (R_a ≥ 90)
- Very high color stability (SDCM ≤ 4)
- Single-element lens
- Mercury-free lamps

Product benefits

- Extremely long lifespan of up to 40,000 h
- Short pay-off time thanks to low energy consumption and low maintenance costs
- Excellent dimmer compatibility (dimmable with many commercially available dimmers, see also www.ledvance.com/dim)
- Premium light quality thanks to high color rendering index and narrow binning

- Simple replacement for halogen lamps thanks to compact design and improved single-element lens

Areas of application

- Shops and shop windows
- Hotels and hospitality
- Museums, galleries and exhibition rooms
- Residential and luxury homes
- Directional light sources
- Outdoor applications only in suitable luminaires

References / Links

For further products and the latest information concerning LED lamps, see www.ledvance.com/ ledlamps



PARATHOM® MR11 12 V

Low-voltage LED reflector lamps with retrofit plug base









Product name	GTIN (EAN)		W	cd	lm	K	Ra
PARATHOM MR11 20 36° 2.6W/827 GU4	4052899954977	GU4	2.6	400	184	2700	80
Product name	V	[mm]	d [mm]			4	No.
PARATHOM MR11 20 36° 2 6W/827 GH4	12	38	35	No	Δ+	10	1

Product features

- LED alternative to MR11 halogen lamps
- Compatible with many commercially available electronic control gears (see also compatibility list: www.ledvance.com/low-voltage-ledlamps)
- Mercury-free lamps

Product benefits

- Long lifespan of up to 15,000 h
- Low energy consumption
- Simple replacement for halogen lamps thanks to compact design and GU4 base

Areas of application

- Shops and display cabinets
- Museums, galleries and exhibition rooms
- Residential
- As a downlight for marking walkways, doors, stairs, etc.
- Outdoor applications only in suitable luminaires

References / Links

For further products and the latest information concerning LED lamps, see www.ledvance.com/ledlamps



PARATHOM® Advanced MR11 12 V Dimmable low-voltage LED reflector lamps with retrofit plug base



(LED





Product name	GTIN (EAN)		W	cd	lm	K	Ra	V
PARATHOM ADV MR11 20 36° 3.1W/827 GU4	4052899938687	GU4	3.1	500	184	2700	80	LEDVANCE
Product name	V	[mm]	d [mm]			4	No.	5 year guarantee
PARATHOM ADV MR11 20 36° 3.1W/827 GU4	12	39	35	Yes 1)	A+	10	1	

¹⁾ Dimmable with many commercially available dimmers, see also www.ledvance.com/dim

Product features

- Professional LED alternative to MR11 halogen lamps
- Compatible with many commercially available electronic control gears (see also compatibility list: www.ledvance.com/low-voltage-ledlamps)
- Good color rendering (R_a ≥ 80)
- Mercury-free lamps

Product benefits

- Very long lifespan of up to 25,000 h
- Low energy consumption
- Excellent dimmer compatibility (dimmable with many commercially available dimmers, see also www.ledvance.com/dim)
- Simple replacement for halogen lamps thanks to compact design and GU4 base
- Instant 100 % light, no warm-up time

Areas of application

- Shops and display cabinets
- Museums, galleries and exhibition rooms
- Hospitality
- Residential
- As a downlight for marking walkways, doors, stairs, etc.
- Outdoor applications only in suitable luminaires

References / Links

For further products and the latest information concerning LED lamps, see www.ledvance.com/ledlamps

For guarantee, see www.ledvance.com/guarantee



4.11

PARATHOM® Advanced PAR20 Dimmable LED reflector lamps with retrofit screw base





Product







name	(,		W	cd	lm	K	Ra
PARATHOM ADV PAR20 50 36° 5W/827 E27	4052899954939	E27	5	1000	350	2700	80
PARATHOM ADV PAR20 50 15° 5W/827 E27	4052899955004	E27	5	3300	350	2700	80
Product name	V	[mm]	d [mm]			4	No.
PARATHOM ADV PAR20 50 36° 5W/827 E27	220-240	86	63	Yes 1)	A+	10	1
PARATHOM ADV PAR20 50 15° 5W/827 E27	220-240	86	63	Yes 1)	A+	10	1

GTIN (EAN)

Product features

- Professional LED alternative to PAR20 halogen lamps
- Good color rendering (R_a ≥ 80)
- Mercury-free lamps

Product benefits

- Very long lifespan of up to 25,000 h
- Low energy consumption
- Excellent dimmer compatibility
 (dimmable with many commercially available dimmers, see also www.ledvance.com/dim)
- Simple replacement for halogen lamps thanks to compact design
- Instant 100 % light, no warm-up time

Areas of application

- Shops and display cabinets
- Museums, galleries and exhibition rooms

- Hospitality
- Residential
- As a downlight for marking walkways, doors, stairs, etc.
- Outdoor applications only in suitable luminaires

References / Links

For further products and the latest information concerning LED lamps, see www.ledvance.com/ledlamps



¹⁾ Dimmable with many commercially available dimmers, see also www.ledvance.com/dim

PARATHOM® Advanced PAR30 Dimmable LED reflector lamps with retrofit screw base



LED





Product name	GTIN (EAN)		W	cd	lm	K	Ra	_
PARATHOM ADV PAR30 75 36° 10W/827 E27	4052899954892	E27	10	2000	650	2700	80	LEDVANCE
Product name	V	[mm]	d [mm]			4	No.	5 year guarantee
PARATHOM ADV PAR30 75 36° 10W/827 E27	220-240	115	95	Yes 1)	A+	15	1	
1) Dimmoble with many commercially evallable dimmera, one also year	su laduanaa aam/dim							

Product features

- Professional LED alternative to PAR30 halogen lamps
- Good color rendering (R_a ≥ 80)
- Mercury-free lamps

Product benefits

- Very long lifespan of up to 25,000 h
- Low energy consumption
- Excellent dimmer compatibility (dimmable with many commercially available dimmers, see also www.ledvance.com/dim)
- Simple replacement for halogen lamps thanks to compact design
- Instant 100 % light, no warm-up time

Areas of application

- Shops and display cabinets
- Museums, galleries and exhibition rooms
- Hospitality
- Residential
- As a downlight for marking walkways, doors, stairs,
- Outdoor applications only in suitable luminaires

References / Links

For further products and the latest information concerning LED lamps, see www.ledvance.com/ ledlamps

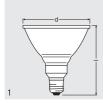
For guarantee, see www.ledvance.com/guarantee



4.13

LED reflector lamps with retrofit screw base






Product







GTIN (EAN)

Product features

- Professional LED alternative to PAR38 halogen lamps
- Mercury-free lamps

Product benefits

- Very long lifespan of up to 25,000 h
- Low energy consumption
- Simple replacement for halogen lamps thanks to compact design
- Instant 100 % light, no warm-up time

Areas of application

- Shops and display cabinets
- Museums, galleries and exhibition rooms
- Hospitality
- Residential
- As a downlight for marking walkways, doors, stairs,
- Decorative public outdoor lighting
- Outdoor applications only in suitable luminaires

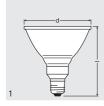
References / Links

For further products and the latest information concerning LED lamps, see www.ledvance.com/ ledlamps



PARATHOM® Advanced PAR38 Dimmable LED reflector lamps with retrofit screw base







Product name	GTIN (EAN)		W	cd	lm	K	Ra	•
PARATHOM ADV PAR38 100 30° 14W/827 E27	4052899954908	E27	14	3300	1000	2700	80	LEDVANCE
Product name	V	[mm]	d [mm]			3	No.	5 year guarantee
PARATHOM ADV PAR38 100 30° 14W/827 E27	220-240	134	122	Yes 1)	Α	12	1	

¹⁾ Dimmable with many commercially available dimmers, see also www.ledvance.com/dim

Product features

- Professional LED alternative to PAR38 halogen lamps
- Type of protection: IP65
- Mercury-free lamps

Product benefits

- Very long lifespan of up to 25,000 h
- Low energy consumption
- Excellent dimmer compatibility
 (dimmable with many commercially available dimmers, see also www.ledvance.com/dim)
- Easy relamping thanks to compact design
- Instant 100 % light, no warm-up time

Areas of application

- Decorative public outdoor lighting
- Shops and display cabinets
- Museums, galleries and exhibition rooms
- Hospitality
- Residential
- As a downlight for marking walkways, doors, stairs, etc.

References / Links

For further products and the latest information concerning LED lamps, see www.ledvance.com/ledlamps

For guarantee, see www.ledvance.com/guarantee

Safety advice

Use in outdoor applications is only possible with a functioning/new sealing ring (as per data sheet) in the lampholder.



4.15











Product name	GTIN (EAN)		W	cd	Im	K	Ra
PARATHOM R50 40 36° 3.5W/827 E14	4052899963214	E14	3.5	460	230	2700	80
PARATHOM R50 40 36° 3.5W/827 E27	4052899954991	E27	3.5	460	230	2700	80
PARATHOM R63 60 36° 5.5W/827 E27	4052899963597	E27	5.5	960	350	2700	80
PARATHOM R80 60 36° 5.5W/827 E27	4052899963610	E27	5.5	960	360	2700	80

Product name	V	[mm]	Ø [mm]			4	No.
PARATHOM R50 40 36° 3.5W/827 E14	220-240	84	49	No	A++	10	
PARATHOM R50 40 36° 3.5W/827 E27	220-240	84	49	No	A++	10	1
PARATHOM R63 60 36° 5.5W/827 E27	220-240	95	64	No	A+	10	1
PARATHOM R80 60 36° 5.5W/827 E27	220-240	110	80	No	A+	10	1

- Professional LED alternative to halogen lamps
- Mercury-free lamps

Product benefits

- Long lifespan of up to 15,000 h
- Low energy consumption
- Simple replacement for halogen lamps thanks to compact design
- Instant 100 % light, no warm-up time

Areas of application

- Shops and display cabinets
- Museums, galleries and exhibition rooms
- Hospitality
- Residential
- As a downlight for marking walkways, doors, stairs, etc.
- Outdoor applications only in suitable luminaires

References / Links

For further products and the latest information concerning LED lamps, see www.ledvance.com/ledlamps









Product name	GTIN (EAN)		W	cd	lm	K	Ra
PARATHOM ADV R50 40 36° 3.5W/827 E14	4052899954953	E14	3.5	460	230	2700	80
PARATHOM ADV R63 60 36° 5.5W/827 E27	4052899956902	E27	5.5	960	350	2700	80
PARATHOM ADV R80 60 36° 5.5W/827 E27	4052899955042	E27	5.5	960	360	2700	80



Product name	V	[mm]	d [mm]			4	No.
PARATHOM ADV R50 40 36° 3.5W/827 E14	220-240	84	49	Yes 1)	A+	10	
PARATHOM ADV R63 60 36° 5.5W/827 E27	220-240	95	64	Yes 1)	A+	10	1
PARATHOM ADV R80 60 36° 5.5W/827 E27	220-240	110	80	Yes 1)	A+	10	1

¹⁾ Dimmable with many commercially available dimmers, see also www.ledvance.com/dim

- Professional LED alternative to halogen lamps
- Good color rendering (R_a ≥ 80)
- Mercury-free lamps

Product benefits

- Very long lifespan of up to 25,000 h
- Excellent dimmer compatibility (dimmable with many commercially available dimmers, see also www.ledvance.com/dim)
- Low energy consumption
- Simple replacement for halogen lamps thanks to compact design
- Instant 100 % light, no warm-up time

Areas of application

- -Shops and display cabinets
- Museums, galleries and exhibition rooms
- Hospitality
- Residential
- As a downlight for marking walkways, doors, stairs, etc.
- Outdoor applications only in suitable luminaires

References / Links

For further products and the latest information concerning LED lamps, see www.ledvance.com/ledlamps



PARATHOM® CLASSIC A LED lamps, classic bulb shape











Product name	GTIN (EAN)		W	Im	K	Ra
PARATHOM CL A 40 5W/827 E27 FR	4052899924574	E27	5	470	2700	80
PARATHOM CL A 40 5W/827 E27 CL	4052899368965	E27	5	470	2700	80
PARATHOM CL A 40 5W/840 E27 FR	4052899369009	E27	5	470	4000	80
PARATHOM CL A 60 8W/827 E27 FR	4052899369757	E27	8	806	2700	80
PARATHOM CL A 60 8W/840 E27 FR	4052899369818	E27	8	806	4000	80
PARATHOM CL A 60 8W/827 E27 CL	4052899369856	E27	8	806	2700	80
PARATHOM CL A 75 9W/827 E27 FR	4052899369597	E27	9	1055	2700	80
PARATHOM CL A 75 9W/840 E27 FR	4052899369634	E27	9	1055	4000	80
PARATHOM CL A 150 20W/827 E27 FR	4052899959125	E27	20	2452	2700	80
Product name	[mm]	d [mm]			4	No.
PARATHOM CL A 40 5W/827 E27 FR	110	60	No	A+	10	1
PARATHOM CL A 40 5W/827 E27 CL	110	60	No	A+	10	1
PARATHOM CL A 40 5W/840 E27 FR	110	60	No	A+	10	1
PARATHOM CL A 60 8W/827 E27 FR	110	60	No	A+	10	1
PARATHOM CL A 60 8W/840 E27 FR	110	60	No	A+	10	1
PARATHOM CL A 60 8W/827 E27 CL	110	60	No	A+	10	1
PARATHOM CL A 75 9W/827 E27 FR	110	60	No	A+	10	1
PARATHOM CL A 75 9W/840 E27 FR	110	60	No	A+	10	1
PARATHOM CL A 150 20W/827 E27 FR	143	67	No	A+	10	1

Product features

- LED alternative to conventional lamps
- Mercury-free lamps

Product benefits

- Long lifespan of up to 15,000 h
- Low energy consumption
- Simple replacement for classic lamps thanks to compact design
- Instant 100 % light, no warm-up time
- Made in Germany (up to and including 75 W)

Areas of application

- Domestic applications
- General illumination
- Outdoor applications only in suitable luminaires

References / Links

For further products and the latest information concerning LED lamps, see www.ledvance.com/ledlamps



PARATHOM® Advanced CLASSIC A Dimmable LED lamps, classic bulb shape







Product name	GTIN (EAN)		W	lm	K	Ra
PARATHOM ADV CL A 40 6W/827 E27 FR	4052899369047	E27	6	470	2700	80
PARATHOM ADV CL A 40 6W/827 E27 CL	4052899369085	E27	6	470	2700	80
PARATHOM ADV CL A 60 9W/827 E27 FR	4052899369870	E27	9	806	2700	80
PARATHOM ADV CL A 60 9W/827 E27 CL	4052899369900	E27	9	806	2700	80
PARATHOM ADV CL A 60 9W/840 E27 FR	4052899369931	E27	9	806	4000	80
PARATHOM ADV CL A 75 10W/827 E27 FR	4052899369535	E27	10	1055	2700	80
PARATHOM ADV CL A 100 14.5W/827 E27 FR	4052899960909	E27	14.5	1521	2700	80
PARATHOM ADV CL A 150 21W/827 F27 FR	4052899959217	F27	21	2452	2700	80







TARRAMONIAND OF A 100 FINANCE FEET TH	100200000217			2102	2700	00	
Product name	I [mm]	d [mm]			4	No.	
PARATHOM ADV CL A 40 6W/827 E27 FR	110	60	Yes 1)	A+	10	1	
PARATHOM ADV CL A 40 6W/827 E27 CL	110	60	Yes 1)	A+	10	1	_
PARATHOM ADV CL A 60 9W/827 E27 FR	110	60	Yes 1)	A+	10	1	_
PARATHOM ADV CL A 60 9W/827 E27 CL	110	60	Yes 1)	A+	10	1	_
PARATHOM ADV CL A 60 9W/840 E27 FR	110	60	Yes 1)	A+	10	1	_
PARATHOM ADV CL A 75 10W/827 E27 FR	110	60	Yes 1)	A+	10	1	
PARATHOM ADV CL A 100 14.5W/827 E27 FR	120	60	Yes 1)	A+	10	1	
PARATHOM ADV CL A 150 21W/827 E27 FR	143	67	Yes 1)	A+	10	1	

¹⁾ Dimmable with many commercially available dimmers, see also www.ledvance.com/dim

Product features

- LED alternative to conventional lamps
- Good light quality; color rendering index R_a: ≥ 80; constant color locus
- High color stability (SDCM ≤ 6)
- Mercury-free lamps

Product benefits

- Very long lifespan of up to 25,000 h
- Low energy consumption
- Excellent dimmer compatibility (dimmable with many commercially available dimmers, see also www.ledvance.com/dim)
- High color stability thanks to narrow binning
- Simple replacement for classic lamps thanks to compact design
- Instant 100 % light, no warm-up time

Areas of application

- Domestic applications
- General illumination
- Outdoor applications only in suitable luminaires

References / Links

For further products and the latest information concerning LED lamps, see www.ledvance.com/ledlamps













Product name	GTIN (EAN)		W	Im	K	Ra
PARATHOM CL B 25 3.3W/827 E14 CL	4052899962002	E14	3.3	250	2700	80
PARATHOM CL B 40 5.7W/827 E14 FR	4052899961951	E14	5.7	470	2700	80
PARATHOM CL B 40 5.7W/827 E14 CL	4052899961975	E14	5.7	470	2700	80
Product				8.41		



Product	
PARATHOM CL B 25 3.3W/827 E14 CL 106 35 No A+ 10 1	
PARATHOM CL B 40 5.7W/827 E14 FR 106 35 No A+ 10 1	
PARATHOM CL B 40 5.7W/827 E14 CL 106 35 No A+ 10 1	

- LED alternative to conventional lamps
- Mercury-free lamps

Product benefits

- Long lifespan of up to 15,000 h
- Low energy consumption
- Simple replacement for classic lamps thanks to compact design
- Instant 100 % light, no warm-up time

Areas of application

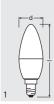
- Domestic applications
- General illumination
- Chandeliers
- Outdoor applications only in suitable luminaires

References / Links

For further products and the latest information concerning LED lamps, see www.ledvance.com/ledlamps









Product name	GTIN (EAN)		W	lm	K	Ra
PARATHOM ADV CL B 40 6W/827 E14 FR	4052899961784	E14	6	470	2700	80
PARATHOM ADV CL B 40 6W/827 E14 CL	4052899961982	E14	6	470	2700	80
Product name	[mm]	d [mm]			4	No.
PARATHOM ADV CL B 40 6W/827 E14 FR	106	35	Yes 1)	A+	10	1
PARATHOM ADV CL B 40 6W/827 F14 CL	106	35	Yes 1)	A+	10	1



- LED alternative to conventional lamps
- Good light quality; color rendering index R_a: ≥ 80; constant color locus
- High color stability (SDCM ≤ 6)
- Mercury-free lamps

Product benefits

- Very long lifespan of up to 25,000 h
- Low energy consumption
- Excellent dimmer compatibility (dimmable with many commercially available dimmers, see also www.ledvance.com/dim)
- High color stability thanks to narrow binning
- Simple replacement for classic lamps thanks to compact design

Areas of application

- Domestic applications
- General illumination
- Chandeliers
- Outdoor applications only in suitable luminaires

References / Links

For further products and the latest information concerning LED lamps, see www.ledvance.com/ledlamps

For guarantee, see www.ledvance.com/guarantee



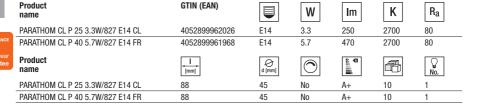
4.21











Product features

- LED alternative to conventional lamps
- Mercury-free lamps

Product benefits

- Long lifespan of up to 15,000 h
- Low energy consumption
- Simple replacement for classic lamps thanks to compact design
- Instant 100 % light, no warm-up time

Areas of application

- Domestic applications
- General illumination
- Atmospheric accent lighting in living rooms and party basements
- Outdoor applications only in suitable luminaires

References / Links

For further products and the latest information concerning LED lamps, see www.ledvance.com/ledlamps



PARATHOM® Advanced CLASSIC P Dimmable LED lamps, classic mini-ball shape







Product name	GTIN (EAN)		W	Im	K	Ra
PARATHOM ADV CL P 25 3.2W/827 E14 FR	4052899961753	E14	3.2	250	2700	80
PARATHOM ADV CL P 25 3.2W/827 E27 FR	4052899961760	E27	3.2	250	2700	80
PARATHOM ADV CL P 40 6W/827 E14 FR	4052899961999	E14	6	470	2700	80
PARATHOM ADV CL P 40 6W/827 E27 FR	4052899962019	E27	6	470	2700	80
PARATHOM ADV CL P 40 6W/827 E14 CL	4052899962040	E14	6	470	2700	80
Product name	[mm]	d [mm]			4	No.
PARATHOM ADV CL P 25 3.2W/827 E14 FR	90	45	Yes 1)	A+	10	1
PARATHOM ADV CL P 25 3.2W/827 E27 FR	90	45	Yes 1)	A+	10	1
PARATHOM ADV CL P 40 6W/827 E14 FR	90	45	Yes 1)	A+	10	1
PARATHOM ADV CL P 40 6W/827 E14 FR PARATHOM ADV CL P 40 6W/827 E27 FR	90 90	45 45	Yes 1) Yes 1)	A+ A+	10 10	1



Product features

- LED alternative to conventional lamps
- Good light quality; color rendering index R_a: ≥ 80; constant color locus
- High color stability (SDCM ≤ 6)
- Mercury-free lamps

Product benefits

- Very long lifespan of up to 25,000 h
- Low energy consumption
- Excellent dimmer compatibility
 (dimmable with many commercially available dimmers, see also www.ledvance.com/dim)
- High color stability thanks to narrow binning
- Simple replacement for classic lamps thanks to compact design

Areas of application

- Domestic applications
- General illumination
- Outdoor applications only in suitable luminaires

References / Links

For further products and the latest information concerning LED lamps, see www.ledvance.com/ledlamps

For guarantee, see www.ledvance.com/guarantee



4.23

PARATHOM® CLASSIC Globe LED lamps, classic globe shape











Product name	GTIN (EAN)		W	lm	K	Ra	
PARATHOM GLOBE 60 9W/827 E27 FR	4052899415126	E27	9	806	2700	80	
PARATHOM GLOBE 75 12W/827 E27 FR	4052899961227	E27	12	1055	2700	80	
PARATHOM GLOBE 100 15.5W/827 E27 FR	4052899961142	E27	15.5	1521	2700	80	
Product name	[mm]	d [mm]		B @	4	No.	
PARATHOM GLOBE 60 9W/827 E27 FR	128	95	No	A+	6	1	

128

128

Product features

- LED alternative to conventional lamps
- Mercury-free lamps

Product benefits

- Long lifespan of up to 15,000 h

PARATHOM GLOBE 75 12W/827 E27 FR

PARATHOM GLOBE 100 15.5W/827 E27 FR

- Low energy consumption
- Attractive lamp appearance
- Nice all-around light distribution

Areas of application

No

No

- Ideal for decorative and free-burning applications

Α+

Α+

6

6

Hospitality

95

- Outdoor applications only in suitable luminaires

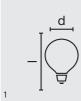
References / Links

For further products and the latest information concerning LED lamps, see www.ledvance.com/



PARATHOM® Advanced CLASSIC Globe Dimmable LED lamps, classic globe shape







Product name	GTIN (EAN)		W	lm	K	Ra
PARATHOM ADV GLOBE 75 12W/827 E27 FR	4052899961166	E27	12	1055	2700	80
Product name	I [mm]	d [mm]		B 4	4	No.
PARATHOM ADV GLOBE 75 12W/827 E27 FR	128	95	Yes 1)	A+	6	1
1) Dimmelle with many commercially quallable dimmers, one also years led-	onee com/dim					



Product features

- LED alternative to conventional lamps
- Good light quality; color rendering index R_a: ≥ 80; constant color locus
- Mercury-free lamps

Product benefits

- Very long lifespan of up to 25,000 h
- Very low energy consumption
- Excellent dimmer compatibility
 (dimmable with many commercially available dimmers, see also www.ledvance.com/dim)
- Attractive lamp appearance
- Nice all-around light distribution

Areas of application

- Ideal for decorative and free-burning applications
- Hospitality
- Outdoor applications only in suitable luminaires

References / Links

For further products and the latest information concerning LED lamps, see www.ledvance.com/ledlamps



PARATHOM® Retrofit CLASSIC A FILAMENT LED lamps with LED technology in spiral-wound filament design









	Product name	GTIN (EAN)		W	lm	K	Ra
	PARATHOM RETROFIT CL A 40 4W/827 E27 FIL	4052899961722	E27	4	470	2700	80
	PARATHOM RETROFIT CL A 60 6W/827 E27 FIL	4052899961654	E27	6	806	2700	80
	PARATHOM RETROFIT CL A 75 8W/827 E27 FIL	4052899961708	E27	8	1055	2700	80
	PARATHOM RETROFIT CL A 100 12W/827 E27 FIL	4052899961685	E27	12	1420	2700	80
	Product		0		B 43	4	
	name	[mm]	d [mm]		B G		No.
	name PARATHOM RETROFIT CL A 40 4W/827 E27 FIL	105		No	A++	10	No.
-			d [mm]				1 1
	PARATHOM RETROFIT CL A 40 4W/827 E27 FIL	105	d [mm]	No	A++	10	1 1 1
-	PARATHOM RETROFIT CL A 40 4W/827 E27 FIL PARATHOM RETROFIT CL A 60 6W/827 E27 FIL	105 105	60 60	No No	A++ A++	10	1 1 1 1 1

Product features

- Clear lamps with innovative LED "filament" technology
- LED alternative to conventional lamps
- Beam angle up to 360°
- Replacement for incandescent lamps up to 95 W
- Mercury-free lamps

Product benefits

- Long lifespan of up to 15,000 h
- Low energy consumption
- Simple replacement for classic lamps thanks to compact full-glass design
- Instant 100 % light, no warm-up time
- Good all-around light distribution

Areas of application

- Ideal for decorative fixtures
- Domestic applications
- General illumination
- Outdoor applications only in suitable luminaires

References / Links

For further products and the latest information concerning LED lamps, see www.ledvance.com/ledlamps



PARATHOM® Advanced Retrofit CLASSIC A FILAMENT LED lamps with LED technology in spiral-wound filament design





Droduct



name	GTIN (EAN)		W	Im	K	Ra
PARATHOM RETROFIT ADV CL A 40 4.5W/827 E27 FIL	4052899961937	E27	4.5	470	2700	80
PARATHOM RETROFIT ADV CL A 60 7W/827 E27 FIL	4052899961876	E27	7	806	2700	80
Product name	[mm]	d [mm]			3	No.
	1 [mm]	60	Yes 1)	A++	10	No.

CTINI (EAN)

Product features

- Clear lamps with innovative LED "filament" technology
- LED alternative to conventional lamps
- Beam angle up to 360°
- Good light quality; color rendering index R_a: ≥ 80; constant color locus
- High color stability (SDCM ≤ 6)
- Mercury-free lamps

Product benefits

- Long lifespan of up to 15,000 h
- Low energy consumption
- Excellent dimmer compatibility (dimmable with many commercially available dimmers, see also www.ledvance.com/dim)
- Simple replacement for classic lamps thanks to compact full-glass design
- Instant 100 % light, no warm-up time
- Good all-around light distribution

Areas of application

- Ideal for decorative fixtures
- Domestic applications
- General illumination
- Outdoor applications only in suitable luminaires

References / Links

For further products and the latest information concerning LED lamps, see www.ledvance.com/ledlamps



¹⁾ Dimmable with many commercially available dimmers, see also www.ledvance.com/dim

PARATHOM® Retrofit CLASSIC B FILAMENT LED lamps with LED technology in spiral-wound filament design









Product name	GTIN (EAN)		W	lm	K	Ra
PARATHOM RETROFIT CL B 25 2.1W/827 E14 FIL	4052899961746	E14	2.1	250	2700	80
PARATHOM RETROFIT CL B 40 4W/827 E14 FIL	4052899961661	E14	4	470	2700	80
Product name	[mm]	d [mm]			7	Q No.
PARATHOM RETROFIT CL B 25 2.1W/827 E14 FIL	97	35	No	A++	10	1
TABLETON TETROTTO DE DES ESTANOET ETTE	91	33	IVU	ATT	10	

Product features

- Clear lamps with innovative LED "filament" technology
- LED alternative to conventional lamps
- Beam angle up to 360°
- Mercury-free lamps

Product benefits

- Long lifespan of up to 15,000 h
- Low energy consumption
- Simple replacement for classic lamps thanks to compact full-glass design
- Instant 100 % light, no warm-up time
- Good all-around light distribution

Areas of application

- Ideal for decorative fixtures
- Domestic applications
- General illumination
- Outdoor applications only in suitable luminaires

References / Links

For further products and the latest information concerning LED lamps, see www.ledvance.com/ledlamps



PARATHOM® Advanced Retrofit CLASSIC B FILAMENT LED lamps with LED technology in spiral-wound filament design





Product



	name
1	PARATHOM RETROFIT ADV CL B 40 4.5W/827 E14 FIL



118

4052899961821 E14



36



Yes 1)



A++



10



1





¹⁾ Dimmable with many commercially available dimmers, see also www.ledvance.com/dim

Product features

- Clear lamps with innovative LED "filament" technology
- LED alternative to conventional lamps
- Beam angle up to 300°
- Good light quality; color rendering index R_a: ≥ 80; constant color locus
- High color stability (SDCM ≤ 6)
- Mercury-free lamps

Product benefits

- Long lifespan of up to 15,000 h
- Low energy consumption
- High dimmer compatibility (dimmable with many commercially available dimmers, see also www.ledvance.com/dim)
- Simple replacement for classic lamps thanks to compact full-glass design
- Good all-around light distribution

Areas of application

- Ideal for decorative fixtures
- Domestic applications
- General illumination
- Outdoor applications only in suitable luminaires

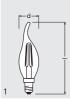
References / Links

For further products and the latest information concerning LED lamps, see www.ledvance.com/ ledlamps



PARATHOM® Retrofit CLASSIC BA FILAMENT LED lamps with LED technology in spiral-wound filament design









Product name	GTIN (EAN)		W	lm	K	Ra
PARATHOM RETROFIT CL BA 40 4W/827 E14 FIL	4052899961890	E14	4	470	2700	80
Product name	[mm]	d [mm]			7	Q No.
PARATHOM RETROFIT CL BA 40 4W/827 E14 FIL	119	35	No	A++	10	1

Product features

- Clear lamps with innovative LED "filament" technology
- LED alternative to conventional lamps
- Beam angle up to 360°
- Mercury-free lamps

Product benefits

- Long lifespan of up to 15,000 h
- Low energy consumption
- Simple replacement for classic lamps thanks to compact full-glass design
- Instant 100 % light, no warm-up time
- Good all-around light distribution

Areas of application

- Ideal for decorative fixtures
- Domestic applications
- General illumination
- Outdoor applications only in suitable luminaires

References / Links

For further products and the latest information concerning LED lamps, see www.ledvance.com/ledlamps



PARATHOM® Retrofit CLASSIC BW FILAMENT LED lamps with LED technology in spiral-wound filament design





Product



name
PARATHOM RETROFIT CL BW 40 4W/827 E14 FIL

GTIN (EAN) 4052899961913











IL

[mm]

97



E14

35









Produ

PARATHOM RETROFIT CL BW 40 4W/827 E14 FIL

Product features

- Clear lamps with innovative LED "filament" technology
- LED alternative to conventional lamps
- Beam angle up to 360°
- Mercury-free lamps

Product benefits

- Long lifespan of up to 15,000 h
- Low energy consumption
- Simple replacement for classic lamps thanks to compact full-glass design
- Instant 100 % light, no warm-up time
- Good all-around light distribution

Areas of application

- Ideal for decorative fixtures
- Domestic applications
- General illumination
- Outdoor applications only in suitable luminaires

References / Links

For further products and the latest information concerning LED lamps, see www.ledvance.com/ledlamps



PARATHOM® Retrofit CLASSIC P FILAMENT LED lamps with LED technology in spiral-wound filament design









Product name	GTIN (EAN)		W	lm	K	Ra
PARATHOM RETROFIT CL P 25 2.1W/827 E14 FIL	4052899961791	E14	2.1	250	2700	80
PARATHOM RETROFIT CL P 25 2W/827 E27 FIL	4052899961838	E27	2	250	2700	80
PARATHOM RETROFIT CL P 40 4W/827 E14 FIL	4052899961777	E14	4	470	2700	80
Product name	[mm]	Ø [mm]		•	4	No.
PARATHOM RETROFIT CL P 25 2.1W/827 E14 FIL	78	45	No	A++	10	1
PARATHOM RETROFIT CL P 25 2W/827 E27 FIL	84	45	No	A++	10	1

Product features

- Clear lamps with innovative LED "filament" technology
- LED alternative to conventional lamps
- Beam angle up to 360°
- Mercury-free lamps

Product benefits

- Long lifespan of up to 15,000 h
- Low energy consumption
- Simple replacement for classic lamps thanks to compact full-glass design
- Instant 100 % light, no warm-up time
- Good all-around light distribution

Areas of application

- Ideal for decorative fixtures
- Domestic applications
- General illumination
- Outdoor applications only in suitable luminaires

References / Links

For further products and the latest information concerning LED lamps, see www.ledvance.com/ledlamps



PARATHOM® Advanced Retrofit CLASSIC P FILAMENT LED lamps with LED technology in spiral-wound filament design







NEW	PARATHOM RETROFIT ADV CL P 40 4.5W/827 E14 FIL

GTIN (EAN)

4052899961852



d [mm]

45







10



470 2700



Product name

Product

name















Product features

- Clear lamps with innovative LED "filament" technology
- LED alternative to conventional lamps
- Beam angle up to 300°
- Good light quality; color rendering index R_a: ≥ 80; constant color locus
- High color stability (SDCM ≤ 6)
- Mercury-free lamps

Product benefits

- Long lifespan of up to 15,000 h
- Low energy consumption
- Excellent dimmer compatibility (dimmable with many commercially available dimmers, see also www.ledvance.com/dim)
- High color stability thanks to narrow binning
- Simple replacement for classic lamps thanks to compact full-glass design
- Good all-around light distribution

Areas of application

- Ideal for decorative fixtures
- Domestic applications
- General illumination
- Outdoor applications only in suitable luminaires

References / Links

For further products and the latest information concerning LED lamps, see www.ledvance.com/ ledlamps



PARATHOM RETROFIT ADV CL P 40 4.5W/827 E14 FIL 110 1) Dimmable with many commercially available dimmers, see also www.ledvance.com/dim

PARATHOM® Retrofit Classic ST FILAMENT LED lamps with LED technology in spiral-wound filament design









	(/// /
	\\\\\\\\\\\\\\\\\\\\\\\\\\\\\\\\\\\\\\
1	

Product name	GTIN (EAN)		W	lm	K	Ra	
PARATHOM RETROFIT ST64 25 2W/827 E27 FIL	4052899962125	E27	2	250	2700	80	NEV
Product name	[mm]	d [mm]			4	No.	
PARATHOM RETROFIT ST64 25 2W/827 E27 FIL	143	64	No	A++	10	1	_

Product features

- Clear lamps with innovative LED "filament" technology
- LED alternative to conventional lamps
- Beam angle up to 360°
- Mercury-free lamps

Product benefits

- Long lifespan of up to 15,000 h
- Low energy consumption
- Simple replacement for classic lamps thanks to compact full-glass design
- Instant 100 % light, no warm-up time
- Good all-around light distribution

Areas of application

- Ideal for decorative fixtures
- Domestic applications
- General illumination
- Outdoor applications only in suitable luminaires

References / Links

For further products and the latest information concerning LED lamps, see www.ledvance.com/ ledlamps



PARATHOM® Retrofit Globe FILAMENT LED lamps with LED technology in spiral-wound filament design







name	GIIN (EAN)		W	Im	K	Ra
PARATHOM RETROFIT Globe125 25 2W/827 E27 FIL	4052899962101	E27	2	250	2700	80
Product name	[mm]	d [mm]		B 40	a	No.
PARATHOM RETROFIT Globe125 25 2W/827 E27 FIL	168	124	No	A++	10	1

Product features

- Clear lamps with innovative LED "filament" technology
- LED alternative to conventional lamps
- Beam angle up to 360°
- Mercury-free lamps

Product benefits

- Long lifespan of up to 15,000 h
- Low energy consumption
- Simple replacement for classic lamps thanks to compact full-glass design
- Instant 100 % light, no warm-up time
- Good all-around light distribution

Areas of application

- Ideal for decorative fixtures
- Domestic applications
- General illumination
- Outdoor applications only in suitable luminaires

References / Links

For further products and the latest information concerning LED lamps, see www.ledvance.com/ledlamps



PARATHOM® Retrofit CLASSIC A Full Glass LED lamps with glass bulbs in classic incandescent lamp design









Product name	GTIN (EAN)		W	lm	K	Ra
PARATHOM Retrofit CL A 40 5W/827 E27 GL FR	4052899941724	E27	5	470	2700	80
PARATHOM Retrofit CL A 60 6.5W/827 E27 GL FR	4052899941748	E27	6.5	806	2700	80
Product name	[mm]	d [mm]			4	₩ No.
PARATHOM Retrofit CL A 40 5W/827 E27 GL FR	105	60	No	A+	10	1
PARATHOM Retrofit CL A 60 6.5W/827 E27 GL FR	105	60	No	A+	10	1

Product features

- LED alternative to conventional lamps in frosted full-glass design
- Beam angle up to 360°
- Mercury-free lamps

Product benefits

- Long lifespan of up to 15,000 h
- Low energy consumption
- Simple replacement for classic lamps thanks to compact design
- Instant 100 % light, no warm-up time
- Good all-around light distribution

Areas of application

- Ideal for decorative fixtures
- Domestic applications
- General illumination
- Outdoor applications only in suitable luminaires

References / Links

For further products and the latest information concerning LED lamps, see www.ledvance.com/ledlamps



PARATHOM® Advanced Retrofit CLASSIC A Full Glass Dimmable LED lamps with glass bulbs in classic incandescent lamp design







	Product name	GTIN (EAN)		W	Im	K	Ra
1	PARATHOM Retrofit ADV CL A 40 5W/827 E27 GL FR	4052899959149	E27	5	470	2700	80
1	PARATHOM Retrofit ADV CL A 60 7W/827 E27 GL FR	4052899959088	E27	7	806	2700	80
	Product name	[mm]	d [mm]			4	No.
	PARATHOM Retrofit ADV CL A 40 5W/827 E27 GL FR	105	60	Yes 1)	A+	10	1
	PARATHOM Retrofit ADV CL A 60 7W/827 E27 GL FR	105	60	Yes 1)	A+	10	1

¹⁾ Dimmable with many commercially available dimmers, see also www.ledvance.com/dim

Product features

- LED alternative to conventional lamps in frosted full-glass design
- Good light quality; color rendering index R_a: ≥ 80
- High color stability (SDCM ≤ 6)
- Mercury-free lamps

Product benefits

- Long lifespan of up to 15,000 h
- Low energy consumption
- Excellent dimmer compatibility (dimmable with many commercially available dimmers, see also www.ledvance.com/dim)
- High color stability thanks to narrow binning
- Simple replacement for classic lamps thanks to compact full-glass design

Areas of application

- Ideal for decorative fixtures
- Domestic applications
- General illumination
- Outdoor applications only in suitable luminaires

References / Links

For further products and the latest information concerning LED lamps, see www.ledvance.com/ledlamps



PARATHOM® Retrofit CLASSIC B Full Glass LED lamps with glass bulbs in classic incandescent lamp design









Product name	GTIN (EAN)		W	lm	K	Ra
PARATHOM Retrofit CL B 25 2.1W/827 E14 GL FR	4052899941762	E14	2.1	250	2700	80
PARATHOM Retrofit CL B 40 4W/827 E14 GL FR	4052899959194	E14	4	470	2700	80
Product name	[mm]	d [mm]			4	No.
PARATHOM Retrofit CL B 25 2.1W/827 E14 GL FR	97	35	No	A+	10	1
PARATHOM Retrofit CL B 40 4W/827 E14 GL FR	97	35	No	A+	10	1

Product features

- LED alternative to conventional lamps in frosted full-glass design
- Beam angle up to 360°
- Mercury-free lamps

Product benefits

- Long lifespan of up to 15,000 h
- Low energy consumption
- Simple replacement for classic lamps thanks to compact full-glass design
- Instant 100 % light, no warm-up time
- Good all-around light distribution

Areas of application

- Ideal for decorative fixtures
- Domestic applications
- General illumination
- Outdoor applications only in suitable luminaires

References / Links

For further products and the latest information concerning LED lamps, see www.ledvance.com/ledlamps



PARATHOM® Advanced Retrofit CLASSIC B Full Glass Dimmable LED lamps with glass bulbs in classic incandescent lamp design







	-		
6.1			

name
PARATHOM Retrofit ADV CL B 40 5W/827 E14 GL FR

Produc name

Product

PARATHOM Retrofit ADV CL B 40 5W/827 E14 GL FR

GTIN (EAN)

[mm]

97

4052899959170





Yes 1)



Α+



10





Product features

- LED alternative to conventional lamps in frosted full-glass design
- Good light quality; color rendering index R_a: ≥ 80
- High color stability (SDCM ≤ 6)
- Mercury-free lamps

Product benefits

- Long lifespan of up to 15,000 h
- Low energy consumption
- Excellent dimmer compatibility
 (dimmable with many commercially available dimmers, see also www.ledvance.com/dim)
- High color stability thanks to narrow binning
- Simple replacement for classic lamps thanks to compact full-glass design

Areas of application

35

- Ideal for decorative fixtures
- Domestic applications
- General illumination
- Outdoor applications only in suitable luminaires

References / Links

For further products and the latest information concerning LED lamps, see www.ledvance.com/ledlamps



¹⁾ Dimmable with many commercially available dimmers, see also www.ledvance.com/dim

PARATHOM® Retrofit CLASSIC P Full Glass LED lamps with glass bulbs in classic incandescent lamp design









Product name	GTIN (EAN)		W	lm	K	Ra
PARATHOM Retrofit CL P 25 2.1W/827 E14 GL FR	4052899959330	E14	2.1	250	2700	80
PARATHOM Retrofit CL P 40 4W/827 E14 GL FR	4052899959323	E14	4	470	2700	80
PARATHOM Retrofit CL P 40 4W/827 E27 GL FR	4052899959361	E27	4	470	2700	80
Product name	[mm]	d [mm]			3	Q No.
PARATHOM Retrofit CL P 25 2.1W/827 E14 GL FR	78	45	No	A+	10	1
PARATHOM Retrofit CL P 40 4W/827 E14 GL FR	78	45	No	A+	10	1

Product features

- LED alternative to conventional lamps in frosted full-glass design
- Beam angle up to 360°
- Mercury-free lamps

Product benefits

- Long lifespan of up to 15,000 h
- Low energy consumption
- Simple replacement for classic lamps thanks to compact full-glass design
- Instant 100 % light, no warm-up time
- Good all-around light distribution

Areas of application

- Ideal for decorative fixtures
- Domestic applications
- General illumination
- Outdoor applications only in suitable luminaires

References / Links

For further products and the latest information concerning LED lamps, see www.ledvance.com/ledlamps



PARATHOM® Advanced Retrofit CLASSIC P Full Glass Dimmable LED lamps with glass bulbs in classic incandescent lamp design









Product name

GTIN (EAN) 4052899959309













name PARATHOM Retrofit ADV CL P 40 5W/827 E14 GL FR

[mm] 78









1) Dimmable with many commercially available dimmers, see also www.ledvance.com/dim

Product features

- LED alternative to conventional lamps in frosted full-glass design
- Good light quality; color rendering index R_a: ≥ 80
- High color stability (SDCM ≤ 6)
- Mercury-free lamps

Product benefits

- Long lifespan of up to 15,000 h
- Low energy consumption
- Excellent dimmer compatibility (dimmable with many commercially available dimmers, see also www.ledvance.com/dim)
- High color stability thanks to narrow binning
- Simple replacement for classic lamps thanks to compact full-glass design

Areas of application

- Ideal for decorative fixtures
- Domestic applications
- General illumination
- Outdoor applications only in suitable luminaires

References / Links

For further products and the latest information concerning LED lamps, see www.ledvance.com/ ledlamps



PARATHOM® Advanced GLOWdim CLASSIC A Extra warm light color for dimming











Product name

4052899960244

GTIN (EAN)

[mm]

109

E27

d [mm]

60



GLOWdim 1)



A+



10







name

PARATHOM ADV GLOWdim CL A 60 10W/827 E27

1) Dimmable with many commercially available dimmers, see also www.ledvance.com/dim

Product features

- LED alternative to conventional lamps
- Dimming changes the light color from warm white (2,700 K) to extra warm white (2,000 K)
- Good light quality; color rendering index R_a: ≥ 80
- Mercury-free lamps

Product benefits

- Ensures especially warm light for dimming
- Can be controlled directly using standard dimmers, no remote control needed
- Simple combination with other GLOWdim products in one application
- Very long lifespan of up to 25,000 h
- Excellent dimmer compatibility (dimmable with many commercially available dimmers, see also www.ledvance.com/dim)
- Simple replacement for classic lamps thanks to compact design

Areas of application

- Hospitality
- Historical buildings
- Residential and luxury homes
- Ship lighting
- Outdoor applications only in suitable luminaires

References / Links

For further products and the latest information concerning LED lamps, see www.ledvance.com/ ledlamps



PARATHOM® Advanced GLOWdim CLASSIC B Extra warm light color for dimming









PARATHOM ADV GLOWdim CL B 40 6.5W/827 E14

4052899960268











Product name

name

[mm]



E14









PARATHOM ADV GLOWdim CL B 40 6.5W/827 E14 105 1) Dimmable with many commercially available dimmers, see also www.ledvance.com/dim

Product features

- LED alternative to conventional lamps
- Dimming changes the light color from warm white (2,700 K) to extra warm white (2,000 K)
- Good light quality; color rendering index R_a: ≥ 80
- Mercury-free lamps

Product benefits

- Ensures especially warm light for dimming
- Can be controlled directly using standard dimmers, no remote control needed
- Simple combination with other GLOWdim products in one application
- Long lifespan of up to 15,000 h
- Excellent dimmer compatibility (dimmable with many commercially available dimmers, see also www.ledvance.com/dim)
- Simple replacement for classic lamps thanks to compact design

Areas of application

- Hospitality
- Historical buildings
- Residential and luxury homes
- Ship lighting
- Outdoor applications only in suitable luminaires

References / Links

For further products and the latest information concerning LED lamps, see www.ledvance.com/ ledlamps



PARATHOM® Advanced GLOWdim CLASSIC P Extra warm light color for dimming











GTIN (EAN) 4052899960275















PARATHOM ADV GLOWdim CL P 40 6.5W/827 E14

I [mm]

82











PARATHOM ADV GLOWdim CL P 40 6.5W/827 E14

1) Dimmable with many commercially available dimmers, see also www.ledvance.com/dim

Product features

- LED alternative to conventional lamps
- Dimming changes the light color from warm white (2,700 K) to extra warm white (2,000 K)
- Good light quality; color rendering index R_a: ≥ 80
- Mercury-free lamps

Product benefits

- Ensures especially warm light for dimming
- Can be controlled directly using standard dimmers, no remote control needed
- Simple combination with other GLOWdim products in one application
- Very long lifespan of up to 25,000 h
- Excellent dimmer compatibility (dimmable with many commercially available dimmers, see also www.ledvance.com/dim)
- Simple replacement for classic lamps thanks to compact design

Areas of application

- Hospitality
- Historical buildings
- Residential and luxury homes
- Ship lighting
- Outdoor applications only in suitable luminaires

References / Links

For further products and the latest information concerning LED lamps, see www.ledvance.com/ledlamps



PARATHOM® Advanced GLOWdim PAR16 Extra warm light color for dimming







	name
NEW	PARAT

Product

GTIN (EAN)

4052899960299



58





GLOWdim 1)





10



1



PARATHOM ADV GLOWdim PAR16 50 36° 5.5W/827 GU10

PAR16 50 36° 5.5W/827 GU10

Product name PARATHOM ADV GLOWdim

1) Dimmable with many commercially available dimmers, see also www.ledvance.com/dim

Product features

- LED alternative to conventional lamps
- Dimming changes the light color from warm white (2,700 K) to extra warm white (2,000 K)
- Good light quality; color rendering index R_a: ≥ 80
- Mercury-free lamps

Product benefits

- Ensures especially warm light for dimming
- Can be controlled directly using standard dimmers, no remote control needed
- Simple combination with other GLOWdim products in one application
- Very long lifespan of up to 25,000 h
- Excellent dimmer compatibility (dimmable with many commercially available dimmers, see also www.ledvance.com/dim)
- Simple replacement for classic lamps thanks to compact design

Areas of application

Hospitality

50

- Historical buildings
- Residential and luxury homes
- Ship lighting
- Outdoor applications only in suitable luminaires

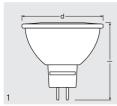
References / Links

For further products and the latest information concerning LED lamps, see www.ledvance.com/ledlamps



PARATHOM® Advanced GLOWdim MR16 Extra warm light color for dimming









Product name	GTIN (EAN)		W	cd	lm	K	Ra
PARATHOM ADV GLOWdim MR16 35 36° 5.5W/827 GU5.3	4052899960251	GU5.3	5.5	990	350	2700-2000	80
Product name	V	[mm]	d [mm]			7	No.
PARATHOM ADV GLOWdim	12	50	50	GLOWdim 1)	A+	10	1

1) Dimmable with many commercially available dimmers, see also www.ledvance.com/dim

Product features

MR16 35 36° 5.5W/827 GU5.3

- LED alternative to conventional lamps
- Compatible with many commercially available electronic control gears
- Dimming changes the light color from warm white (2,700 K) to extra warm white (2,000 K)
- Good light quality; color rendering index R_a: ≥ 80
- Mercury-free lamps

Product benefits

- Ensures especially warm light for dimming
- Can be controlled directly using standard dimmers, no remote control needed
- Simple combination with other GLOWdim products in one application
- Very long lifespan of up to 25,000 h
- Excellent dimmer compatibility (dimmable with many commercially available dimmers, see also www.ledvance.com/dim)
- Simple replacement for classic lamps thanks to compact design

Areas of application

- Hospitality
- Historical buildings
- Residential and luxury homes
- Ship lighting
- Outdoor applications only in suitable luminaires

References / Links

For further products and the latest information concerning LED lamps, see www.ledvance.com/ledlamps



PARATHOM® Daylight Sensor Turns night into day







Product name	GTIN (EAN)		W	lm	K	Ra
PARATHOM ADV Daylight Sensor CL A 40 5W/827 E27	4052899959392	E27	5	470	2700	80
PARATHOM ADV Daylight Sensor CL A 60 9.5W/827 E27	4052899959415	E27	9.5	806	2700	80
Product name	[mm]	d [mm]			a	No.

109

120



Product features

- LED alternative to conventional lamps

PARATHOM ADV Daylight Sensor CL A 40 5W/827 E27

PARATHOM ADV Daylight Sensor CL A 60 9.5W/827 E27

- Mercury-free lamps

Product benefits

- Short pay-off time thanks to low energy consumption and low maintenance costs
- Energy-saving lighting solution thanks to automatic switch-off by means of sensors during daylight
- Long lifespan of up to 15,000 h
- Low energy consumption
- High color stability (SDCM ≤ 6)
- Simple replacement for classic lamps thanks to compact design
- Instant 100 % light, no warm-up time

Areas of application

60

60

 Areas that have to be constantly illuminated during darkness

A+

A+

10

10

1

Outdoor applications only in suitable luminaires

No

No

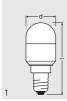
References / Links

For further products and the latest information concerning LED lamps, see www.ledvance.com/ ledlamps



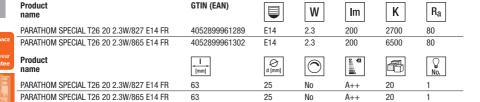
PARATHOM® SPECIAL T26 LED special lamps for refrigerators













- Extremely small dimensions
- Mercury-free lamps

Product benefits

- Long lifespan of up to 15,000 h
- Low energy consumption
- Nice all-around light distribution

Areas of application

- Small designer luminaires
- Domestic refrigerators
- Sewing machines
- Outdoor applications only in suitable luminaires

References / Links

For further products and the latest information concerning LED lamps, see www.ledvance.com/ledlamps









Product name	GTIN (EAN)		W	Im	K	Ra	
PARATHOM PIN 20 1.7W/827 G4 FR	4052899964358	G4	1.7	200	2700	80	
PARATHOM PIN 30 2.5W/827 G4 FR	4052899964372	G4	2.5	300	2700	80	
Product name	[mm]	d [mm]			4	Q No.	9
PARATHOM PIN 20 1.7W/827 G4 FR	36	14	No	A++	20	1	
PARATHOM PIN 30 2.5W/827 G4 FR	44	14	No	A++	20	1	





Product features

- LED lamp alternative to conventional low-voltage lamps
- Mercury-free lamps

Product benefits

- Long lifespan of up to 15,000 h
- Low energy consumption
- Ideal for decorative and free-burning applications

Areas of application

- Atmospheric lighting throughout the home
- Shops, hotels and restaurants
- Foyers, offices
- Outdoor applications only in suitable luminaires

References / Links

For further products and the latest information concerning LED lamps, see www.ledvance.com/ledlamps



PARATHOM® PIN G9 LED special lamps











Product name	GTIN (EAN)		W	Im	K	Ra	
PARATHOM PIN 20 1.9W/827 G9 FR	4052899964402	G9	1.9	200	2700	80	NE
PARATHOM PIN 30 2.6W/827 G9 FR	4052899964426	G9	2.6	300	2700	80	NE
Product name	[mm]	d [mm]			4	No.	
PARATHOM PIN 20 1.9W/827 G9 FR	47	16	No	A++	20	1	
PARATHOM PIN 30 2.6W/827 G9 FR	52	16	No	A++	20	1	

Product features

- LED lamp alternative to conventional high-voltage lamps
- Mercury-free lamps

Product benefits

- Long lifespan of up to 15,000 h
- Very low energy consumption
- Ideal for decorative and free-burning applications

Areas of application

- Atmospheric lighting throughout the home
- Shops, hotels and restaurants
- Foyers, offices
- Outdoor applications only in suitable luminaires

References / Links

For further products and the latest information concerning LED lamps, see www.ledvance.com/ ledlamps








Product









name	urni (Erni)		W	Im	K	Ra	
PARATHOM LINE 60 6.5W/827 R7S CL	4052899961265	R7S	6.5	806	2700	80	
PARATHOM LINE 75 9W/827 R7S CL	4052899961241	R7S	9	1055	2700	80	
Product name	[mm]	d [mm]			4	No.	
PARATHOM LINE 60 6.5W/827 R7S CL	118	24	No	A++	20	1	_
PARATHOM LINE 75 9W/827 R7S CL	118	24	No	A+	20	1	

GTIN (EAN)

Product features

- LED lamp alternative to conventional R7s lamps

Product benefits

- Long lifespan of up to 15,000 h
- Very low energy consumption
- Easy relamping thanks to compact design
- Nice all-around light distribution

Areas of application

Hospitality

- Domestic applications

W

- Outdoor applications only in suitable luminaires

References / Links

For further products and the latest information concerning LED lamps, see www.ledvance.com/ ledlamps











Product name	GTIN (EAN)		W	Im	K	Ra
LEDinestra 25 5W/827 S14d FR	4052899961173	S14d	5	250	2700	80
LEDinestra 25 5W/827 S14s FR	4052899961180	S14s	5	250	2700	80
LEDinestra 40 8.5W/827 S14d FR	4052899961197	S14d	8.5	470	2700	80
LEDinestra 40 8.5W/827 S14s FR	4052899961203	S14s	8.5	470	2700	80

Product name	 	d [mm]		B 4	a	Q No.
LEDinestra 25 5W/827 S14d FR	300	29	No	Α	10	1
LEDinestra 25 5W/827 S14s FR	300	29	No	Α	10	2
LEDinestra 40 8.5W/827 S14d FR	500	29	No	Α	10	1
LEDinestra 40 8.5W/827 S14s FR	500	29	No	Α	10	2

Product features

- LED replacement for tubular incandescent lamps
- Made in Germany
- Mercury-free lamps

Product benefits

- Long lifespan of up to 15,000 h
- Low energy consumption
- Good color rendering
- Uniform illumination

Areas of application

- Ideal for mirror lighting
- Hotels, restaurants
- Domestic applications
- Outdoor applications only in suitable luminaires

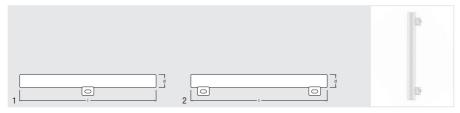
References / Links

For further products and the latest information concerning LED lamps, see www.ledvance.com/ledlamps



LEDinestra® Advanced Dimmable LED line lamps







Product name	GTIN (EAN)		W	Im	K	Ra
LEDinestra ADV 25 6W/827 S14d FR	4052899110335	S14d	6	250	2700	80
LEDinestra ADV 25 6W/827 S14s FR	4052899110311	S14s	6	250	2700	80
LEDinestra ADV 38 9W/827 S14d FR	4008321979216	S14d	9	450	2700	80
LEDinestra ADV 38 9W/827 S14s FR	4008321979193	S14s	9	450	2700	80
LEDinestra ADV 75 16.5W/827 S14s FR	4052899961319	S14s	16.5	1055	2700	80
Product name	[mm]	d [mm]			4	No.
LEDinestra ADV 25 6W/827 S14d FR	300	29	Yes 1)	Α	5	1
LEDinestra ADV 25 6W/827 S14s FR	300	29	Yes 1)	Α	5	2
LEDinestra ADV 38 9W/827 S14d FR	500	29	Yes 1)	Α	5	1
LEDinestra ADV 38 9W/827 S14s FR	500	29	Yes 1)	Α	5	2
LEDinestra ADV 75 16.5W/827 S14s FR	1000	29	Yes 1)	Α	5	2

¹⁾ Dimmable with many commercially available dimmers, see also www.ledvance.com/dim

Product features

- LED replacement for tubular incandescent lamps
- Made in Germany
- Mercury-free lamps

Product benefits

- Long lifespan of up to 20,000 h
- Low energy consumption
- Excellent dimmer compatibility (dimmable with many commercially available dimmers, see also www.ledvance.com/dim)
- Good color rendering
- Especially uniform illumination

Areas of application

- Ideal for mirror lighting
- Hotels and restaurants
- Domestic applications
- Outdoor applications only in suitable luminaires

References / Links

For dimming conformity, see www.ledvance.com/dim

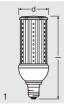
For further products and the latest information concerning LED lamps, see www.ledvance.com/ledlamps



PARATHOM® HQL LED

LED lamps for the replacement of mercury vapor lamps











Product name	GTIN (EAN)		W	Im	K	Ra
PARATHOM HQL LED 2000LM 18W/840 E27	4052899961555	E27	18	2000	4000	80
PARATHOM HQL LED 2500LM 24W/840 E27	4052899961562	E27	24	2500	4000	80
PARATHOM HQL LED 3000LM 27W/840 E27	4052899961579	E27	27	3000	4000	80
PARATHOM HQL LED 4000LM 36W/840 E27	4052899961586	E27	36	4000	4000	80
PARATHOM HQL LED 6000LM 54W/840 E27	4052899961593	E27	54	6000	4000	80
Product name	[mm]	d [mm]		B 4	4	No.
	[mm] 166		No	A+	6	No.
name		d [mm]				No. 1
name PARATHOM HQL LED 2000LM 18W/840 E27	166	d [mm]	No	A+	6	1 1 1
name PARATHOM HQL LED 2000LM 18W/840 E27 PARATHOM HQL LED 2500LM 24W/840 E27	166 186	70 70	No No	A+ A+	6	1 1 1 1

Product features

- LED alternative for applications that require
- a high luminous flux
- Input voltage: 220-240 V
- IP60-protected lamps

Product benefits

- Energy savings of up to 70 % when replacing mercury vapor lamps (HQL)
- Effective thermal management for wide operating temperature range
- Extremely long lifespan of up to 32,000 h
- High overvoltage protection of up to 4 kV (L-N)
- Instant 100 % light, no warm-up time

Areas of application

- Streets
- Car parks
- Pedestrian zones
- Parks
- Industrial installations
- Outdoor applications only in suitable luminaires

References / Links

For further products and the latest information concerning LED lamps, see www.ledvance.com/ ledlamps







LED tubes

SubstiTUBE® T8 Value EM	5.02
SubstiTUBE® T8 VALUE HF	5.03
SubstiTUBE® T8 Advanced EM	5.04
SubstiTUBE® T8 Advanced HF	5.05
SubstiTUBE® T8 Advanced U0 EM	5.06
SubstiTUBE® T8 Advanced Universal	5.07
SubstiTUBE® T5 Advanced HF/Advanced U0 HF	5.08
Substituine® T8 Advanced Connected	5.00



GTIN (EAN)

4052899955677

4052899955691

4052899955714

4052899955738

4052899955752

4052899955776

4052899955790

4052899955806

4052899955813

[mm]

590

590

1200

1200

1200

1500

1500

1500



3

25

25

25

25

25

25

25

₽ No.

1

1

1

1

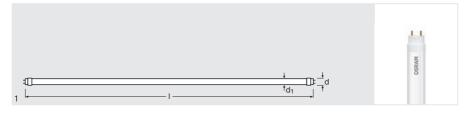
1

1

1

1

1



Warm White

Cool Daylight

Warm White

Cool Daylight

Warm White

Cool White

Cool Daylight

Cool White

Cool White









Product features

ST8V-0.6m-8W-830-EM

ST8V-0.6m-8W-840-EM

ST8V-0.6m-8W-865-EM

Product

name

- LED alternative made of glass for classic T8 fluorescent lamps in CCG luminaires
- Suitable for cost-oriented lighting tasks
- Especially uniform illumination
- Lifespan of up to 30,000 h
- Mercury-free and RoHS-compliant
- Type of protection: IP20
- $-R_a > 80$

Product benefits

- Quick, simple and safe replacement without rewiring
- Energy savings of up to 69 % (compared to T8 fluorescent lamp on CCG)
- Instant-on light, therefore ideally suitable in combination with sensor technology
- Very high resistance to switching loads
- Also suitable for operation at low temperatures
- No sagging thanks to glass technology

Areas of application

K

3000

4000

6500

3000

4000

6500

3000

4000

6500

W

8

8

8

17

17

17

20

20

20

lm

A+

Α+

A+

A+

A+

A+

Α+

A+

A+

720

800

800

1530

1700

1700

1800

2000

2000

- Corridors, stairways, parking garages
- Cooling and storage rooms

Equipment / Accessories

- Suitable for operation with low-loss and conventional control gears

References / Links

For current information, see www.ledvance.com/substitube

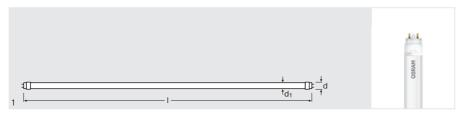
Safety advice

Not suitable for operation with electronic control gears. Operation in outdoor applications in suitable dampproof luminaires possible according to data sheet and installation instructions.

Legal advice







	Product name	GTIN (EAN)	[mm]		K	W	lm		4	No.
	ST8V-0.6m-8W-830-HF	4052899955899	590	Warm White	3000	8	720	A+	25	1
	ST8V-0.6m-8W-840-HF	4052899955905	590	Cool White	4000	8	800	A+	25	1
	ST8V-0.6m-8W-865-HF	4052899955912	590	Cool Daylight	6500	8	800	A+	25	1
	ST8V-1.2m-17W-830-HF	4052899955950	1200	Warm White	3000	17	1530	A+	25	1
	ST8V-1.2m-17W-840-HF	4052899955967	1200	Cool White	4000	17	1700	A+	25	1
١	ST8V-1.2m-17W-865-HF	4052899955974	1200	Cool Daylight	6500	17	1700	A+	25	1
ĺ	ST8V-1.5m-20W-830-HF	4052899956018	1500	Warm White	3000	20	1800	A+	25	1
ĺ	ST8V-1.5m-20W-840-HF	4052899956025	1500	Cool White	4000	20	2000	A+	25	1
ĺ	ST8V-1.5m-20W-865-HF	4052899956032	1500	Cool Daylight	6500	20	2000	A+	25	1







- LED alternative to classic T8 fluorescent lamps in ECG luminaires
- Suitable for cost-oriented lighting tasks
- Lifespan of up to 30,000 h
- Mercury-free and RoHS compliant
- Type of protection: IP20

Product benefits

- Quick, simple and safe replacement without rewiring
- Instant-on light, therefore ideally suitable in combination with sensor technology
- Very high resistance to switching loads
- Also suitable for operation at low temperatures

Areas of application

- Corridors, stairways, parking garages
- Cooling and storage rooms
- Ideal for lighting tasks

Equipment / Accessories

 Suitable for operation with electronic control gears Further details: compatibility list

References / Links

For current information, see www.ledvance.com/substitube

Safety advice

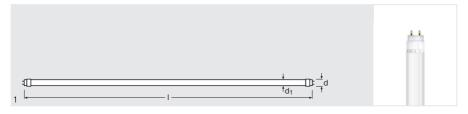
Not suitable for operation with low-loss and conventional control gears.

Operation in outdoor applications in suitable dampproof luminaires possible according to data sheet and installation instructions.

Legal advice



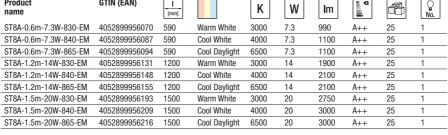












Product

- LED alternative to classic T8 fluorescent lamps in CCG luminaires

GTIN (EAN)

- Ideal for standard lighting tasks
- Especially uniform illumination
- Lifespan of up to 50,000 h
- Mercury-free and RoHS compliant
- Type of protection: IP20
- Rotatable end caps
- Tandem operation and single operation (0.6 m version)

Product benefits

- Quick, simple and safe replacement without rewiring
- Energy savings of up to 69 %
 - (compared to T8 fluorescent lamp on CCG)
- Instant-on light, therefore ideally suitable in combination with sensor technology
- Very high resistance to switching loads
- Also suitable for operation at low temperatures
- Extremely break-resistant thanks to aluminum heat sink and polycarbonate cover

Areas of application

- General illumination within ambient temperatures from -20...+50 °C
- Illumination of production areas
- Traffic zones and corridors
- Supermarkets and department stores

Equipment / Accessories

 Suitable for operation with low-loss and conventional control gears

References / Links

For current information, see www.ledvance.com/substitube

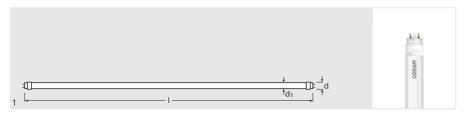
Safety advice

Not suitable for operation with electronic control gears. Operation in outdoor applications in suitable dampproof luminaires possible according to data sheet and installation instructions.

Legal advice







Product name	GTIN (EAN)	[mm]		K	W	lm		4	Q No.
ST8A-0.6m-8.7W-830-HF	4052899956254	590	Warm White	3000	8.7	990	A++	25	1
ST8A-0.6m-8.7W-840-HF	4052899956261	590	Cool White	4000	8.7	1100	A++	25	1
ST8A-0.6m-8.7W-865-HF	4052899956278	590	Cool Daylight	6500	8.7	1100	A++	25	1
ST8A-1.2m-14.5W-830-HF	4052899956315	1200	Warm White	3000	14.5	1900	A++	25	1
ST8A-1.2m-14.5W-840-HF	4052899956322	1200	Cool White	4000	14.5	2100	A++	25	1
ST8A-1.2m-14.5W-865-HF	4052899956339	1200	Cool Daylight	6500	14.5	2100	A++	25	1
ST8A-1.5m-20W-830-HF	4052899956377	1500	Warm White	3000	20	2700	A++	25	1
ST8A-1.5m-20W-840-HF	4052899956384	1500	Cool White	4000	20	3000	A++	25	1
ST8A-1.5m-20W-865-HF	4052899956391	1500	Cool Daylight	6500	20	3000	A++	25	1







- Ideal for standard lighting tasks
- Especially uniform illumination
- Lifespan of up to 50,000 h
- Mercury-free and RoHS compliant
- Type of protection: IP20

Product benefits

- Quick, simple and safe replacement without rewiring
- Instant-on light, therefore ideally suitable in combination with sensor technology
- Very high resistance to switching loads
- Also suitable for operation at low temperatures
- Extremely break-resistant thanks to aluminum heat sink and polycarbonate cover

Areas of application

- Illumination of production areas
- Traffic zones and corridors
- Supermarkets and department stores
- Industry

Equipment / Accessories

Suitable for operation with electronic control gears
 Further details: compatibility list

References / Links

For current information, see www.ledvance.com/substitube

Safety advice

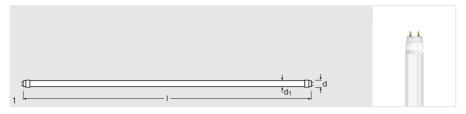
Not suitable for operation with low-loss and conventional control gears.

Operation in outdoor applications in suitable dampproof luminaires possible according to data sheet and installation instructions.

Legal advice









Product name	GTIN (EAN)	[mm]		K	W	lm		4	No.
ST8AU-1.2m-16W-840-EM	4052899956438	1200	Cool White	4000	16	2400	A++	25	1
ST8AU-1.2m-16W-865-EM	4052899956445	1200	Cool Daylight	6500	16	2400	A++	25	1
ST8AU-1.5m-24W-840-EM	4052899956476	1500	Cool White	4000	24	3600	A++	25	1
ST8AU-1.5m-24W-865-EM	4052899956483	1500	Cool Daylight	6500	24	3600	A++	25	1





- LED alternative to classic T8 fluorescent lamps in CCG luminaires
- High luminous intensity for sophisticated lighting tasks
- Especially uniform illumination
- Lifespan of up to 50,000 h
- Mercury-free and RoHS compliant
- Type of protection: IP20
- Rotatable end caps

Product benefits

- Quick, simple and safe replacement without rewiring
- Energy savings of up to 63 %
- (compared to T8 fluorescent lamp on CCG)
- Instant-on light, therefore ideally suitable in combination with sensor technology
- Very high resistance to switching loads
- Also suitable for operation at low temperatures
- Extremely break-resistant thanks to aluminum heat sink and polycarbonate cover

Areas of application

- General illumination within ambient temperatures from -20...+50 °C
- Illumination of production areas
- Traffic zones and corridors
- Supermarkets and department stores

Equipment / Accessories

Suitable for operation with low-loss and conventional control gears

References / Links

For current information, see www.ledvance.com/substitube

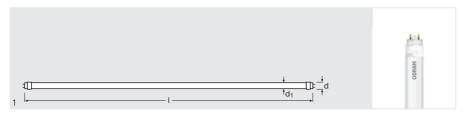
Safety advice


Not suitable for operation with electronic control gears. Operation in outdoor applications in suitable dampproof luminaires possible according to data sheet and installation instructions.

Legal advice











- LED alternative to classic T8 fluorescent lamps in CCG luminaires
- High luminous intensity for sophisticated lighting tasks
- Especially uniform illumination
- Lifespan of up to 50,000 h
- Mercury-free and RoHS compliant
- Type of protection: IP20

Product benefits

- Retrofit for ECG and CCG luminaires
- Quick, simple and safe replacement without rewiring
- Instant-on light, therefore ideally suitable in combination with sensor technology
- Very high resistance to switching loads
- Also suitable for operation at low temperatures
- Extremely break-resistant thanks to aluminum heat sink and polycarbonate cover

Areas of application

- General illumination within ambient temperatures from -20...+50 °C
- Illumination of production areas
- Traffic zones and corridors
- Supermarkets and department stores
- Industry

Equipment / Accessories

 Suitable for operation with low-loss and conventional control gears as well as with electronic control gears

F00

References / Links

For current information, see www.ledvance.com/substitube

Safety advice

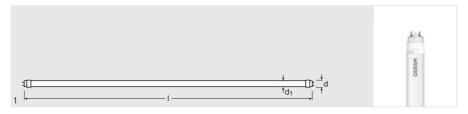
Operation in outdoor applications in suitable dampproof luminaires possible according to data sheet and installation instructions.

Legal advice



SubstiTUBE® T5 Advanced HF/Advanced UO HF LED tubes, 16 mm with G5 base







Product name	GTIN (EAN)	[mm]		K	W	lm		4	No.
ST5AU-1.5m-37W-840-HF	4052899956636	1463	Cool White	4000	37	5600	A++	25	1
ST5AU-1.5m-37W-865-HF	4052899956643	1463	Cool Daylight	6500	37	5600	A++	25	1
ST5A-1.5m-25W-840-HF	4052899956674	1463	Cool White	4000	25	3920	A++	25	1
ST5A-1.5m-25W-865-HF	4052899956681	1463	Cool Daylight	6500	25	3920	A++	25	1



Product features

- Bright, robust and durable
- Especially uniform illumination
- Lifespan of up to 50,000 h
- Mercury-free and RoHS compliant
- Type of protection: IP20

Product benefits

- Quick, simple and safe replacement without rewiring
- Instant-on light, therefore ideally suitable in combination with sensor technology
- Very high resistance to switching loads
- Also suitable for operation at low temperatures
- No sagging thanks to glass technology

Areas of application

- Illumination of production areas
- Traffic zones and corridors
- Supermarkets and department stores
- Industry

Equipment / Accessories

- Suitable for operation with electronic control gears
- Not suitable for operation with low-loss and conventional control gears

References / Links

For current information, see www.ledvance.com/substitube

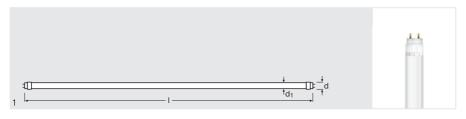
Safety advice


Operation in outdoor applications in suitable dampproof luminaires possible according to data sheet and installation instructions.

Legal advice











- LED alternative to classic T8 fluorescent lamps in CCG luminaires
- High luminous intensity for sophisticated lighting tasks
- Especially uniform illumination
- Lifespan of up to 50,000 h
- Mercury-free and RoHS compliant
- Type of protection: IP20

Product benefits

- Radio-controlled, continuously dimmable with ZigBee standard
- Quick, simple and safe replacement without rewiring
- In conjunction with suitable sensor technology, energy savings of up to 90 % (compared to T8 fluorescent lamps on CCG without sensors)
- Instant-on light, therefore ideally suitable in combination with sensor technology
- Very high resistance to switching loads
- Also suitable for operation at low temperatures
- Extremely break-resistant thanks to aluminum heat sink and polycarbonate cover

Areas of application

- General illumination within ambient temperatures from -20...+50 °C
- Illumination of production areas
- Traffic zones and corridors
- Supermarkets and department stores
- Industry

Equipment / Accessories

Suitable for operation with low-loss and conventional control gears

References / Links

For current information, see www.ledvance.com/substitube

Safety advice

Not suitable for operation with electronic control gears. Operation in outdoor applications in suitable dampproof luminaires possible according to data sheet and installation instructions.

Legal advice



Light engines and LED modules

Light engines and LED modules for spotlights, downlights and wall-mounted luminaires – Summary of portfolio	6.03
PrevaLED® Core AC PRO	6.06
PrevaLED® Core AC G2	6.07
PrevaLED® Core AC – VDE	6.08
PrevaLED® Core Z5	6.09
PrevaLED® Cube AC DALI	6.11
PrevaLED® Cube AC G3	6.12
PrevaLED® Cube G3	6.13
PrevaLED® COIN 50 AC G1	6.14
PrevaLED® COIN 111 AC G1	6.15
PrevaLED® COIN 50 G2	6.16
PrevaLED® COIN 111 G2	6.18
PrevaLED® Flat AC	6.20
PrevaLED® Flat AC C-EM	6.21
PrevaLED® Flat AC L-EM	6.22
DRAGONpuck®	6.23
COINlight® Pro	6.24
DRAGONeye® G2	6.25
PrevaLED® Core – Accessories	6.26
PrevaLED® Cube + Cube AC – Accessories	6.26
PrevaLED® Flat AC – Accessories	6.27
Flexible LED modules – Summary of portfolio	6.28
LED drivers 24 V – Summary of portfolio	6.29
LINEARlight FLEX® POWER 3000 G3	6.30
LINEARlight FLEX® POWER 2000 G3	6.31
LINEARlight FLEX® POWER 1200 G3	6.32
LINEARlight FLEX® ADVANCED 800 ShortPitch G3	6.33
LINEARlight FLEX® ADVANCED 400 G3	6.34
LINEARlight FLEX® ADVANCED 400 Monochrome G3	6.35
LINEARlight FLEX® ECO 200 G3	6.36
LINEARlight FLEX® ECO 200 Monochrome G3	6.37
LINEARlight FLEX® 200/400 Colormix G3	6.38
LINEARlight FLEX® POWER Tunable White G3	6.39
LINEARlight FLEX® Protect POWER 1400 G3	6.40
LINEARlight FLEX® Protect ADVANCED 400/800 X G3	6.41
LINEARlight FLEX® Protect ADVANCED 800 ShortPitch G3	6.42
LINEARlight FLEX® Protect ADVANCED 400 G3	6.43
LINEARlight FLEX® Protect ADVANCED 400 Monochrome G3	6.44
LINEARlight FLEX® Protect ECO 200 G3	6.45
LINEARlight FLEX® Protect ECO 200 Monochrome G3	6.46
LINEARlight FLEX® Protect 200/400 Colormix G3	6.47
LINEARlight FLEX® Diffused ADVANCED 400 TOP G3	6.48
LINEARlight FLEX® Diffused ADVANCED 400 Monochrome TOP G3	6.49
LINEARlight FLEX® Diffused ADVANCED 400 SIDE G3	6.50
LINEARlight FLEX® Diffused ADVANCED 400 Monochrome SIDE G3	6.51
VALUE Flex 1500	6.52
VALUE Flex 900	6.53
VALUE Flex 600	6.54
VALUE Flex Eco	6.55

VALUE Flex Protect 1300	6.56
VALUE Flex Protect 900	6.57
VALUE Flex Protect 600	6.58
VALUE FIEX Protect 600	6.59
Accessories for flexible LED modules – Summary of portfolio	6.60
Accessories for flexible LED modules – Summary of portions Accessories for flexible LED modules	6.62
Linear 24 V LED modules – Summary of portfolio	6.66
LED driver matrix and accessories	6.67
LINEARlight POWER	
•	6.68
LINEARlight ADVANCED	6.69
LINEARlight Colormix	6.70
LINEARlight POWER Overall Module	6.71
LINEARlight ADVANCED Overall Module	6.72
LINEARlight Colormix Overall Module	6.73
Accessories for LINEARlight – Constant Voltage 24 V	6.74
Linear Light Engines – Summary of portfolio	6.76
PrevaLED® Linear Value 3	6.78
PrevaLED® Linear Value 2	6.80
PrevaLED® Linear Slim 3	6.82
PrevaLED® Linear Slim 2 CRI90	6.84
PrevaLED® Linear FIT D	6.85
PrevaLED® Flex Linear	6.86
PrevaLED® Linear AC	6.87
PrevaLED® Linear Value – Accessories for Linear Light Engines	6.88
Area and Bar Light Engines – Summary of portfolio	6.89
PrevaLED® Area Gen2	6.90
PrevaLED® Bar Gen2	6.91
LED modules for light advertising and backlighting – Summary of portfolio	6.92
BoxLED® XS Plus G15	6.93
BoxLED® M Plus G15	6.94
BoxLED® L Plus G15	6.95
BackLED S Plus G15	6.96
BackLED M Plus G15	6.97
BackLED L Plus G15	6.98
BackLED XL Plus G15	6.99
BackLED DS Plus G15	6.100
BackLED RGBW Plus G15	6.101
BackLED TW Plus G15	6.102
BackLED XS Basic G15	6.103
BackLED M Basic G15	6.104
BackLED L Basic G15	6.105
BackLED – Accessories for LED modules for light advertising and backlighting	6.106
BoxLED® – Accessories for LED modules for light advertising and backlighting	6.107
BackLED DS Plus G15 – Mounting profile	6.108
BackLED DS Plus G15 – Mounting brackets	6.109
LED modules for outdoor applications and street lighting – Summary of portfolio	6.110
PrevaLED® Compact Z3	6.111
PrevaLED® SKY	6.112



Light engines and LED modules

OSRAM provides light engines and LED modules for a wide variety of applications. Linear for damp-proof, industrial and office lighting, round for spot and downlight applications as well as area for office and general lighting. OSRAM also provides a comprehensive portfolio of flexible linear modules for decorative lighting solutions in coves and organic structures as well as LED modules for street lighting and industrial hall lighting. The spectrum is concluded with an intelligent range of specialized modules for illuminated signage and backlighting with suitable accessories.



PrevaLED®

A complete future-proof concept

PrevaLED® light engines and LED modules from OSRAM are powerful, highly efficient and offer great flexibility in the design of LED luminaires. The reliable construction of OSRAM's light engines, which complies with proven industry standards (i.e. Zhaga), enables luminaire designers to successfully and simply implement OSRAM light engines and LED modules over many years and still remain competitive in the fast-paced LED market. In the spirit of providing future-proof solutions to customers, the critical mechanical and photometric interfaces of our light engines remain constant across product generations. These are among the crucial differences to other LED modules.

This consistent approach does not only ensure futureproof luminaire designs but also makes it easy to scale according to different lumen packages. It will make it possible to always easily implement the latest LED technology available from OSRAM.

PrevaLED® LED modules are available in two versions: Either with integrated drivers, to be operated directly on the mains voltage (AC), which allows for the most compact and simplified luminaire design. OSRAM LED modules can also be combined with a wide variety of dedicated OPTOTRONIC® LED drivers and light management systems. These systems then present an optimum performance and flexibility.

The PrevaLED® family offers a solution for a multitude of professional applications. Whether they are used indoors or outdoors, in round or rectangular luminaires, for general illumination or accent lighting, there is always a suitable OSRAM Preval ED®.

Zhaga

OSRAM is a member of the cross-industry consortium Zhaga, which is concerned with the unification of all LED solutions offered in the market. Framework conditions for development are defined to enable the compatibility of solutions from various manufacturers. Geometric, optical



and thermal characteristics are defined for light engines and LED modules, enabling the use of uniform reflectors or heat sinks. Geometry designs are to be unified for LED drivers, and definitions are to be specified for the electrical interface between LED modules and LED drivers in order to simplify operating the modules with the drivers of other manufacturers.



Light engines and LED modules for spotlights, downlights and wall-mounted luminaires – Summary of portfolio

PrevaLED® Core, Cube, COIN and Flat LED modules and light engines for spotlights, downlights and wall-mounted luminaires

For general and accent lighting, OSRAM offers a wide variety of round light sources: From DC solutions that can be operated with dedicated OPTOTRONIC® LED drivers, to compact AC light engines that are directly run on line voltage (220-240V-), reaching to complete solutions with integrated optics and heat sink.

Since all modules and light engines are developed according to common market and strict quality standards, OSRAM offers a low-effort and future-proof solution for virtually all applications.

The full PrevaLED® Core range is compatible with Zhaga Book 3 accessories such as heat sinks and reflectors. The Core series is available as versions operated with external drivers and as an unique AC solution that can be directly connected to 230 V, allowing for more design freedom and more compact luminaire designs.

The PrevaLED® Cube family is especially developed for applications focused on general illumination such as downlights and wall-mounted luminaires. The small form factor of both the PrevaLED® Cube and Cube AC version allows easy design-in and compact luminaires.

PrevaLED® COIN modules are equipped with integrated optics and heat sinks, which, among other things, makes for a straightforward replacement of halogen and AR111/HCI reflector lamps.

AC light engines offer more design freedom

The PrevaLED® AC portfolio has been specially designed for user-friendly plug & play. The low complexity of the luminaire design leads to additional cost savings. The modern light engine PrevaLED® Flat AC has been specially developed for wall and ceiling luminaires. It allows flat luminaire designs with a homogeneous diffuser surface.

A top team

All DC-operated PrevaLED® LED modules form a perfect system with OPTOTRONIC® LED drivers.

In case of PrevaLED®, the ideal system match can be achieved with the new generations of OPTOTRONIC® Intelligent DALI Compact and OPTOTRONIC® FIT Compact, allowing for the design of luminaires with a high quality of light.

The system combination ensures a perfect stability of light, providing ideal conditions for mobile cameras and slow-motion smartphone recording.

The new generation of OPTOTRONIC® Intelligent DALI Compact has a very wide operating window and includes the LEDset interface as well as the complete variety of DALI 2 functionalities. As innovative LED drivers in the European market, these OPTOTRONIC® Intelligent DALI Compact offer the features "Dimming up to 0.1 %" and "Soft switch-off".

Thanks to their small dimensions, the new OPTOTRONIC® FIT LT2 S (small) LED drivers are the best value proposition for track lights. The OPTOTRONIC® FIT CS range of constant current drivers with three selectable currents offers additional features that enable hot plugging as well as emergency lighting. OPTOTRONIC® ECO are the standard solution for fixed output applications.





PrevaLED® AC light engines for easy plug & play



PrevaLED® DC light engines for high performance and flexibility

											n		
Driver compatibility -													
PrevaLED® Core													
		83	8	83	84	93(83	94(93(-83	-840	-93(
		9	8	ġ	ġ	8	ė	ė	8	9	9	000	
	s	÷.	盂	E-2(E-2(E-2(E-3	E-3	E-3	E-5(E-5(E-5(
	Modules	PL-CORE-1100-830	PL-CORE-1100-840	PL-CORE-2000-830	PL-CORE-2000-840	PL-CORE-2000-930	PL-CORE-3000-830	PL-CORE-3000-840	PL-CORE-3000-930	PL-CORE-5000-830	PL-CORE-5000-840	PL-CORE-5000-930	
Drivers	ĕ	<u>F</u>	님	님	<u>F</u>	님	F.	P-(P-(P-(F.	PL-(
OTe 25/420 CS						١.							
OTe 35/700 CS													
OTe 50/1A0 CS													
OTe 50/1A0 CS FAN													
OT FIT 15/350 CS													
OT FIT 25/500 CS													
OT FIT 35/700 CS													
OTi DALI 25/700 LT2													
OTi DALI 35/1A0 LT2									-				
OTI DALI 50/1A4 LT2 FAN													
OT FIT 15/500 LT2 S													
OT FIT 25/700 LT2 S													
OT FIT 40/1A0 LT2 S													
OT FIT 50/1A0 CS													





Driver compatibility – PrevaLED® Cube							
Drivers	Modules	PL-CUBE-1100-830	PL-CUBE-1100-840	PL-CUBE-2000-830	PL-CUBE-2000-840	PL-CUBE-3000-830	PL-CUBE-3000-840
OTe 25/420 CS							
OTe 35/700 CS							
OT FIT 25/500 CS							
OT FIT 35/700 CS							
OTi DALI 15 LT2							
OTi DALI 25/700 LT2							
OTi DALI 35/1A0 LT2							
OT FIT 15/500 LT2							
OT FIT 25/700 LT2							
OT FIT 40/1A0 LT2							



- Tested compatibility
 Preliminary compatibility

Driver compatibility – PrevaLED® COIN	Modules	PL COIN 50 900 lm	PL COIN 50 1200 lm	PL COIN 50 1400 lm	PL COIN 111 1500 lm	PL COIN 111 2400 lm	PL COIN 111 3600 lm
Drivers	2			┛			
OTe 25/420 CS		•		•			
OTe 25/700 CS							
OTe 35/700 CS						•	
OTe 50/1A0 CS							
OTe 50/1A0 CS FAN							
OT FIT 15/350 CS							
OT FIT 35/700 CS							
OTi DALI 15 LT2				-			
OTi DALI 25/700 LT2							
OTi DALI 35/1A0 LT2							
OTi DALI 50/1A4 LT2 FAN							
OTe 15 PC		•					
OTe 15 CS							
OTe 20/700 PC/TE							
OTe 35/1A							







PrevaLED® Core AC PRO

Light engines and modules for spotlights, downlights and wall-mounted luminaires







Product name	GTIN (EAN)	W	V	λ	lm	lm/w	K
PL-CORE AC PRO-2000-8301)	4052899928480	20	230	0.98	2000	100	3000
PL-CORE AC PRO-2000-840 ¹⁾	4052899928503	20	230	0.98	2000	103	4000
PL-CORE AC PRO-3000-8301)	4052899928527	33.3	230	0.98	3000	90	3000
PL-CORE AC PRO-3000-840 ¹⁾	4052899928541	33.3	230	0.98	3000	93	4000



Product name	Ra	Initial SDCM	LES Ø	T _c	B 43	a	Q No.
PL-CORE AC PRO-2000-8301)	≥80	≤4	19	85	A+	20	1
PL-CORE AC PRO-2000-840 ¹⁾	≥80	≤4	19	85	A+	20	1
PL-CORE AC PRO-3000-8301)	≥80	≤4	19	85	A+	20	1
PL-CORE AC PRO-3000-8401)	≥80	≤4	19	85	A+	20	1

¹⁾ For current photometric data and important safety, installation and application information, go to www.osram.com/led-systems / All the technical parameters apply to the entire module. In view of the compiles in munifacturing process for light-emitting indices, the specified typical values for the technical Lep parameters are merely statistical values that do not necessarily correspond to the actual technical parameters of an individual product in may vary from the typical values.

Product features

- Spotlight LED engine with integrated driver
- Focus portfolio with varying luminous flux, color temperature, color rendering
- Competitive system efficacy for AC operation: up to 103 lm/W
- Color temperature: 3.000 K or 4.000 K
- Color rendering index R_a: > 80
- Modulation depth: < 40 %
- Power factor: ≥ 0.9
- Poke-in wire connection (no special connector required)
- Common mechanic and photometric interfaces
- Lifetime (L70/B50): 50,000 hours (temperature at T_c point = 65 °C)

Product benefits

- Connect directly to 220...240 V AC mains voltage for class 1 luminaires
- Enables low-cost and compact luminaire designs
- Cost reduction by omitting gearbox, cable, cover glass, and simplified assembly
- Enhanced safety thanks to protective cover glass and reversible thermal shutdown
- Simplified logistics as no external driver or special cables are required
- Simpler cooling thanks to reduced thermal load and high maximum temperature

Areas of application

- Ideal for cost-attractive compact spotlights, replacing 20 or 35 W HID solutions
- Spotlighting in shops and retail
- Down- and wall lighting in offices, public and commercial buildings
- Decorative and functional lighting in hospitality, hotels, restaurants

References / Links



Light engines and modules for spotlights, downlights and wall-mounted luminaires









Product name	GTIN (EAN)	W	V	λ	lm	Im/W	K	Ra
PL-CORE-AC-G2-800-8271)	4052899952751	11.3	230	> 0.95	800	71 ²⁾	2700	≥80
PL-CORE-AC-G2-800-8301)	4052899952768	10.5	230	> 0.95	800	76 ²⁾	3000	≥80
PL-CORE-AC-G2-2000-8301)	4052899952775	22.2	230	> 0.95	2000	902)	3000	≥80
PL-CORE-AC-G2-2000-840 ¹⁾	4052899952782	21.2	230	> 0.95	2000	942)	4000	≥80

Product name	Initial SDCM	LES Ø	T _c	t [h]	B 6	a	₩ No.
PL-CORE-AC-G2-800-8271)	≤3	14	80	50000	Α	50	1
PL-CORE-AC-G2-800-8301)	≤3	14	80	50000	Α	50	1
PL-CORE-AC-G2-2000-830 ¹⁾	≤3	19	80	50000	Α	50	2
PL-CORE-AC-G2-2000-840 ¹⁾	≤3	19	80	50000	Α	50	2

¹⁾ For current photometric data and important safety, installation and application information, go to wave seam conviled-systems / All the technical parameters apply to the entire module. In view of the complex manufacturing process for light-emitting diodes, the specified typical values for the technical LED parameters are merely statistical values that do not necessarily convergend to the schall behalved parameters of an individual products may vary from the typical values.

Product features

- LED light engine with integrated driver
- Light-emitting surface, diameter, mounting holes positioning according to Zhaga Book 3
- Poke-in wire connection (no special connector required)
- Available with luminous flux: 800 lm, 2,000 lm
- System efficacy: up to 94 lm/W
- Color temperature: 2,700 K, 3,000 K or 4,000 K
- Color rendering index Ra: typ. 83
- Maximum housing temperature: 80 °C at T_c point
- Initial color consistency: < 3 SDCM
- Power factor: > 0.95

Product benefits

- Connect directly to 220...240 V AC mains voltage for class 1 luminaires
- No external driver required
- Easy efficiency upgrade from generation 1 modules due to unchanged form factor
- Enables very high degree of freedom in luminaire design
- Allows very compact luminaire designs
- Less complexity in logistics as no external driver or special cables are required
- Enhanced safety thanks to protective cover glass and reversible thermal shutdown
- Easy to integrate due to compatibility with Zhaga Book 3 heat sinks and reflectors
- Chip-on-board technology with great homogeneity, no diffuser required

Areas of application

- Spotlighting in shops
- Down- and wall lighting in offices, corridors, meeting rooms, workplaces
- Decorative and functional lighting in the hospitality industry
- Accent lighting

References / Links

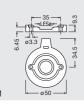




PrevaLED® Core AC - VDE

Light engines and modules for spotlights, downlights and wall-mounted luminaires











Product name	GTIN (EAN)	W	V	λ	lm	Im/W	K	Ra
PL-CORE AC-800-8271)	4052899050648	14	230	> 0.95	800	59	2700	≥80
PL-CORE AC-800-8301)	4052899050662	13.1	230	> 0.95	800	60	3000	≥80
PL-CORE AC-800-8401)	4052899050686	12.6	230	> 0.95	800	62	4000	≥80
PL-CORE AC-2000-8271)	4052899050709	26.2	230	> 0.95	2000	76	2700	≥80
PL-CORE AC-2000-8301)	4052899050723	25.7	230	> 0.95	2000	78	3000	≥80
PL-CORE AC-2000-840 ¹⁾	4052899050747	24.4	230	> 0.95	2000	82	4000	≥80



PL-00NE AU-2000-040	400209900	00/4/ 2	4.4	230	> 0.95	2000	02	4000	≥00	
Product name	Initial SDCM	LES Ø	T _c	t [h]		3	No.			
PL-CORE AC-800-8271)	≤3	13.5	80	50000	Α	50	1			
PL-CORE AC-800-8301)	≤3	13.5	80	50000	Α	50	1			
PL-CORE AC-800-840 ¹⁾	≤3	13.5	80	50000	Α	50	1			
PL-CORE AC-2000-8271)	≤3	19	80	50000	Α	50	2			
PL-CORE AC-2000-8301)	≤3	19	80	50000	Α	50	2			
PL-CORE AC-2000-840 ¹⁾	≤3	19	80	50000	Α	50	2			

For current photometric data and important safety, installation and application information, go to www.osram.com/led-systems / All the technical parameters apply to the entire module.
 In view of the complex manufacturing process for light-entiting idodes, the specified typical values for the technical LED parameters are merely statistical values that do not necessarily correspond to the actual technical parameters of an individual product individual product may vary from the typical values.

Product features

- LED light engine with integrated driver
- Light-emitting surface, diameter, mounting holes positioning according to Zhaga Book 3
- Poke-in wire connection (no special connector required)
- Available with luminous flux: 800 lm, 2,000 lm
- System efficacy: up to 82 lm/W
- Color temperature: 2,700 K, 3,000 K or 4,000 K
- Color rendering index R_a: typ. 83
- Maximum housing temperature: 80 °C at T_c point
- Initial color consistency: < 3 SDCM
- Power factor: > 0.95

Product benefits

- Connect directly to 220...240 V AC mains voltage for class 1 luminaires
- No external driver required
- Allows very compact luminaire designs
- Simplified logistics as no external driver or special cables are required
- Enhanced safety thanks to protective cover glass and reversible thermal shutdown
- Easy to integrate due to compatibility with Zhaga Book 3 heat sinks and reflectors
- Reduced luminaire cost thanks to cheaper light engine and less housing material
- Uniform chip-on-board technology with great homogeneity, no diffuser required

Areas of application

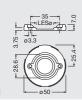
- Spotlighting in shops
- Down- and wall lighting in offices, corridors, meeting rooms, workplaces
- Decorative and functional lighting in the hospitality industry

References / Links



Light engines and modules for spotlights, downlights and wall-mounted luminaires







Product name	GTIN (EA	N)	W	Α	lm	lm/W	K	Ra
PL-CORE-Z5-1100-8351)	4052899	393042	11.50	0.30	1100	130	3500	≥80
PL-CORE-Z5-1100-840 ¹⁾	4052899	393066	11.50	0.30	1100	130	4000	≥80
PL-CORE-Z5-1100-927 ¹⁾	4052899	393028	11.50	0.30	1100	115	2700	≥90
PL-CORE-Z5-1100-930 ¹⁾	4052899	393004	11.50	0.30	1100	115	3000	≥90
PL-CORE-Z5-2000-827 ¹⁾	4052899	322431	16.30	0.36	2000	124	2700	≥80
PL-CORE-Z5-2000-8301)	4052899	322509	15.20	0.34	2000	131	3000	≥80
PL-CORE-Z5-2000-8351)	4052899	322547	14.20	0.32	2000	140	3500	≥80
PL-CORE-Z5-2000-8401)	4052899	322585	13.70	0.31	2000	146	4000	≥80
PL-CORE-Z5-2000-9301)	4052899	322622	21.20	0.45	2080	98	3000	≥90
PL-CORE-Z5-3000-8271)	4052899	322660	24.60	0.55	3000	123	2700	≥80
PL-CORE-Z5-3000-8301)	4052899	322684	23.10	0.52	3000	130	3000	≥80
PL-CORE-Z5-3000-835 ¹⁾	4052899	322707	21.60	0.49	3000	139	3500	≥80
PL-CORE-Z5-3000-840 ¹⁾	4052899	322745	20.60	0.47	3000	146	4000	≥80
PL-CORE-Z5-3000-9301)	4052899	322783	31.10	0.67	3000	101	3000	≥90
PL-CORE-Z5-4500-930 ¹⁾	4052899	322806	50.90	1.14	4500	92	3000	≥90
PL-CORE-Z5-5000-827 ¹⁾	4052899	322844	45.20	1.04	5000	111	2700	≥80
PL-CORE-Z5-5000-830 ¹⁾	4052899	322868	42.70	0.99	5000	117	3000	≥80
PL-CORE-Z5-5000-835 ¹⁾	4052899	322882	39.80	0.93	5000	126	3500	≥80
PL-CORE-Z5-5000-840 ¹⁾	4052899	322905	37.80	0.89	5000	132	4000	≥80
Product name	Initial SDCM	LES Ø	T _c	t [h]		4	Q No.	
PL-CORE-Z5-1100-835 ¹⁾	≤3	9	100	50000	A+	20	1	
PL-CORE-Z5-1100-840 ¹⁾	≤3	9	100	50000	A+	20	1	
PL-CORE-Z5-1100-927 ¹⁾	≤3	9	100	50000	A+	20	1	
PL-CORE-Z5-1100-930 ¹⁾	≤3	9	100	50000	A+	20	1	
PL-CORE-Z5-2000-827 ¹⁾	≤3	19	90	60000	A+	20	1	
PL-CORE-Z5-2000-830 ¹⁾	≤3	19	90	60000	A+	20	1	
PL-CORE-Z5-2000-835 ¹⁾	≤3	19	90	60000	A+	20	1	
PL-CORE-Z5-2000-840 ¹⁾	≤3	19	90	60000	A+	20	1	
PL-CORE-Z5-2000-930 ¹⁾	≤3	19	90	60000	A+	20	1	
PL-CORE-Z5-3000-827 ¹⁾	≤3	19	90	60000	A+	20	1	
PL-CORE-Z5-3000-830 ¹⁾	≤3	19	90	60000	A+	20	1	
PL-CORE-Z5-3000-835 ¹⁾	≤3	19	90	60000	A+	20	1	
PL-CORE-Z5-3000-840 ¹⁾	≤3	19	90	60000	A+	20	1	
PL-CORE-Z5-3000-930 ¹⁾	≤3	19	90	60000	A+	20	1	





60000

60000

60000

60000

60000

Α+

A+

Α+

Α+

A+

20

20

20

20

20

1

1

1

1

1

90

90

90

90

90



PL-CORE-Z5-4500-9301)

PL-CORE-Z5-5000-8271)

PL-CORE-Z5-5000-8301)

PL-CORE-Z5-5000-8351)

PL-CORE-Z5-5000-8401)

≤3

≤3

≤3

≤3

≤3

19

19

19

19

19

¹⁾ Modules perfectly matched to OSRAM OPTOTRONIC® LED drivers (see relevant table) / For current photometric data and important safety, installation and application information, go to www.osram.com/led-systems / All the technical parameters apply to the entire module. In view of the complex manufacturing process for light-emitting diodes, the specified typical values for the technical LED parameters are merely statistical values that do not necessarily correspond to the actual technical parameters of an individual product; individual products may vary from the typical values.

- Spot module with standardized interfaces
- Complete portfolio with varying luminous flux, color temperature, color rendering
 Available with color temperature: 2.700 K, 2.000 K
- Available with color temperature: 2,700 K, 3,000 K, 3,500 K or 4,000 K
- High module efficacy: up to 146 lm/W at T_o = 65 °C
- Connection via spring-type terminal with stranded and solid wires
- Chip technology from OSRAM Opto Semiconductors
- CE-marked and UL-listed
- Reversible shutdown on module or thermal derating with OTi DALI
- Lifetime (L80/B50): 60,000 hours (temperature at T_c point = 65 °C), except 1100 lumens: 50,000 hours

Product benefits

- Easy integration (one reflector for three different luminous fluxes, Zhaga-conform)
- Protection against overheating via reversible thermally triggered shutdown
- Easy cooling due to optimized efficiency and high maximum operation temperature
- Easy upgrade from PrevaLED® Core Z4 thanks to identical housing
- Optimized luminous efficacy compared to Z4 version
- High driver flexibility allows cost-effective and intelligent systems
- LEDset2 reduces luminaire design effort when combined with OTi DALI drivers
- 5-year guarantee

Areas of application

- Spotlighting in shops and retail
- Down- and wall lighting in offices, corridors, meeting rooms, workplaces
- Decorative and functional lighting in hospitality, hotels, restaurants
- Functional lighting in public and commercial buildings

Equipment / Accessories

 System matches to OPTOTRONIC® OTe, OT FIT, OTi DALI control gears

References / Links

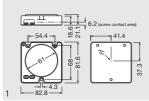




PrevaLED® Cube AC DALI

Light engines and modules for spotlights, downlights and wall-mounted luminaires







Product name	Initial SDCM	\triangle	T _c	t [h]			4	No.
PL-CUBE-AC-1100-830-G3 DALI1)	≤3	110	90	50000	Yes	A+	20	1
PL-CUBE-AC-1100-840-G3 DALI ¹⁾	≤3	110	90	50000	Yes	A+	20	1
PL-CUBE-AC-2000-830-G3 DALI ¹⁾	≤3	110	90	50000	Yes	A+	20	1
PL-CUBE-AC-2000-840-G3 DALI ¹⁾	≤3	110	90	50000	Yes	A+	20	1
PL-CUBE-AC-3000-830-G3 DALI ¹⁾	≤3	110	90	50000	Yes	Α	20	1
PL-CUBE-AC-3000-840-G3 DALI ¹⁾	≤3	110	90	50000	Yes	Α	20	1

For current photometric data and important safety, installation and application information, go to www.osram.com/led-systems / All the technical parameters apply to the entire module.
 In view of the complex manufacturing process for light-emitting idodes, the specified typical values for the technical LED parameters are merely statistical values that do not necessarily correspond to the actual technical parameters of an individual product individual product may vary from the typical values.

Product features

- Dimming range (DALI): 1...100 %
- Dimensions of DALI version identical to on/off version
- Mains-voltage-driven LED engine
- Integrated control gear
- Diameter of light-emitting surface: 61 mm
- Common mechanic and photometric interfaces
- Initial color consistency: < 3 SDCM
- Lifetime (L70/B50): 50,000 h (temperature at T_c point = 70 °C)

Product benefits

- Easy dimming installations due to Touch DIM® and corridor function
- Easy connection to AC mains power and DALI interface
- Enables low-cost and compact luminaire designs
- Low profile
- Future-proof dimensions for reliable designs
- Near Lambertian light distribution at 110° beam angle for high quality of light
- Protection against overheating due to thermal derating

Areas of application

- Hospitality, hotels, restaurants
- Public and commercial buildings
- Offices
- Corridors
- Shops
- Secondary rooms, garages, storerooms, cellars

References / Links





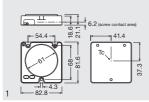




PrevaLED® Cube AC G3

Light engines and modules for spotlights, downlights and wall-mounted luminaires









Product name	GTIN (EAN)	W	V	λ	lm	lm/W	K	Ra
PL-CUBE-AC-G3-1100-830 ¹⁾	4052899952690	11.30	230	>90	1100	97	3000	>80
PL-CUBE-AC-G3-1100-840 ¹⁾	4052899952706	11.30	230	>90	1100	97	4000	>80
PL-CUBE-AC-G3-2000-8301)	4052899952713	18.80	230	>90	2000	106	3000	>80
PL-CUBE-AC-G3-2000-840 ¹⁾	4052899952720	18.80	230	>90	2000	106	4000	>80
PL-CUBE-AC-G3-3000-8301)	4052899952737	30.40	230	>90	3000	99	3000	>80
PL-CUBE-AC-G3-3000-840 ¹⁾	4052899952744	30.40	230	>90	3000	99	4000	>80
Product		Initial		Т	† [6]	₽ 4	A	



1 E 00DE A0 00 0000 040	4002000002144	50.40	200	/50	3000	55	4000	/00
Product name		Initial SDCM		T _c	t[h]		4	No.
PL-CUBE-AC-G3-1100-8301)		≤3	110	90	50000	A+	20	1
PL-CUBE-AC-G3-1100-840 ¹⁾		≤3	110	90	50000	A+	20	1
PL-CUBE-AC-G3-2000-8301)		≤3	110	90	50000	A+	20	1
PL-CUBE-AC-G3-2000-8401)		≤3	110	90	50000	A+	20	1
PL-CUBE-AC-G3-3000-8301)		≤3	110	90	50000	Α	20	1
PL-CUBE-AC-G3-3000-840 ¹⁾		≤3	110	90	50000	Α	20	1

For current photometric data and important safety, installation and application information, go to www.osram.com/led-systems / All the technical parameters apply to the entire module.
 In view of the complex manufacturing process for light-emitting idodes, the specified typical values for the technical LED parameters are merely statistical values that do not necessarily correspond to the actual technical parameters of an individual product individual product may vary from the typical values.

Product features

- Mains-voltage-driven LED engine
- Integrated control gear
- Diameter of light-emitting surface: 61 mm
- Common mechanic and photometric interfaces
- Initial color consistency: < 3 SDCM
- Lifetime (L70/B50): 50,000 h (temperature at T_c point = 70 °C)

Product benefits

- Enables low-cost and compact luminaire designs
- Low profile
- Future-proof dimensions for reliable designs
- Near Lambertian light distribution at 110° beam angle for high quality of light
- Protection against overheating due to thermal derating

Areas of application

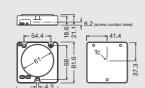
- Suitable for diffuser and reflector luminaires
- Hospitality, hotels, restaurants
- Public and commercial buildings
- Offices
- Secondary rooms, garages, storerooms, cellars

References / Links



PrevaLED® Cube G3

Light engines and modules for spotlights, downlights and wall-mounted luminaires





Product name	GTIN (EAN)	W	Α	lm	lm/W	K	Ra
PL-CUBE-1100-830-G31)	4052899338562	8.30	0.375	1100	135	3000	>80
PL-CUBE-1100-840-G3 ¹⁾	4052899338586	8.30	0.375	1100	135	4000	>80
PL-CUBE-2000-830-G31)	4052899338609	14.90	0.453	2000	135	3000	>80
PL-CUBE-2000-840-G3 ¹⁾	4052899338623	14.90	0.453	2000	135	4000	>80
PL-CUBE-3000-830-G31)	4052899338647	23.30	0.698	3000	130	3000	>80
PL-CUBE-3000-840-G3 ¹⁾	4052899338661	23.30	0.698	3000	130	4000	>80



Product name	Initial SDCM		T _c	t [h]		4	Q No.
PL-CUBE-1100-830-G31)	≤3	110	90	50000	A++	20	1
PL-CUBE-1100-840-G3 ¹⁾	≤3	110	90	50000	A++	20	1
PL-CUBE-2000-830-G31)	≤3	110	90	50000	A++	20	1
PL-CUBE-2000-840-G31)	≤3	110	90	50000	A++	20	1
PL-CUBE-3000-830-G31)	≤3	110	90	50000	A+	20	1
PL-CUBE-3000-840-G3 ¹⁾	≤3	110	90	50000	A+	20	1

¹⁾ Modules perfectly matched to QSRAM @PTOTRONIC" LED drivers (see relevant table) / For current photometric data and important safety, installation and application information, go to www.osram.com/de-systems / All the technical parameters apply to the entire module. In view of the complex manufacturing process for follow-entiting dodes, the specified typical values for the technical LED parameters are merely statistical values that do not necessarily correspond to the actual technical parameters of an individual product; individual products may vary from the typical values.

Product features

- Consistent white light: < 3 SDCM</p>
- Temperature at T_p point (according to IEC/PAS 62717): 75 °C
- Diameter of light-emitting surface: 61 mm
- Lifetime (L70/B50): 50,000 h (temperature at T_c point = 75 °C)
- Common mechanic and optical connection for standard heat sinks and reflectors
- LEDset2 interface for operation with OTi DALI drivers
 Current setting and thermal shutdown via LEDset2
- Current setting and thermal shutdown via LEDset2 interface

Product benefits

- Low height for compact luminaire designs
- Near Lambertian light distribution at 110° beam angle for high quality of light
- Robust design for easy thermal management and long lifetime

Areas of application

- Suitable for diffuser and reflector luminaires
- Hospitality, hotels, restaurants
- Public and commercial buildings
- Offices
- Secondary rooms, garages, storerooms, cellars

References / Links

For more information on the guarantee and the terms and conditions of the guarantee, visit www.ledvance.com/guarantee



6.13

PrevaLED® COIN 50 AC G1

Light engines and modules for spotlights, downlights and wall-mounted luminaires











Product name	GTIN (EAN)	W	V	λ	lm	lm/W	K	Ra
PL-CN 50AC-650-830-24-G1 1)	4052899276727	8.2	230	>0.90	650	79	3000	≥80
PL-CN 50AC-650-830-40-G1 1)	4052899276765	8.2	230	>0.90	650	79	3000	≥80
PL-CN 50AC-650-840-24-G1 1)	4052899276741	8.2	230	>0.90	720	88	4000	≥80
PL-CN 50AC-650-840-40-G1 1)	4052899276789	8.2	230	>0.90	720	88	4000	≥80
PL-CN 50AC-800-830-24-G1 1)	4052899276604	9.2	230	>0.90	800	87	3000	≥80
PL-CN 50AC-800-830-40-G1 1)	4052899276642	9.2	230	>0.90	800	87	3000	≥80
PL-CN 50AC-800-830-60-G1 1)	4052899276680	9.2	230	>0.90	800	87	3000	≥80
PL-CN 50AC-800-840-24-G1 1)	4052899276628	9.2	230	>0.90	835	90	4000	≥80
PL-CN 50AC-800-840-40-G1 1)	4052899276666	9.2	230	>0.90	835	90	4000	≥80
PL-CN 50AC-800-840-60-G1 1)	4052899276703	9.2	230	>0.90	835	90	4000	≥80
Product name			Initial SDCM	ß	cd		7	No.
PL-CN 50AC-650-830-24-G1 1)			≤4	24	2535	A+	12	1
PL-CN 50AC-650-830-40-G1 1)			≤4	40	1300	A+	12	1
PL-CN 50AC-650-840-24-G1 1)			≤4	24	2810	A+	12	1
PL-CN 50AC-650-840-40-G1 1)			≤4	40	1440	A+	12	1
PL-CN 50AC-800-830-24-G1 1)			≤4	24	3120	A+	12	1
PL-CN 50AC-800-830-40-G1 1)			≤4	40	1600	A+	12	1
PL-CN 50AC-800-830-60-G1 1)			≤4	60	720	A+	12	1
PL-CN 50AC-800-840-24-G1 1)	•		≤4	24	3255	A+	12	1
PL-CN 50AC-800-840-40-G1 1)			≤4	40	1670	A+	12	1
PL-CN 50AC-800-840-60-G1 1)			≤4	60	750	A+	12	1

For current photometric data and important safety, installation and application information, go to www.osram.com/fed-systems / All the technical parameters apply to the entire module.
 In view of the complex manufacturing process for light-entiting diodes, the specified typical values for the technical LED parameters are merely statistical values that do not necessarily correspond to the actual technical parameters of an individual product individual product may vary from the typical values.

Product features

- Integrated driver, heat sink and lens optics
- Fits into most existing traditional MR16 luminaires
- Available with 24°, 40° or 60° beam angle
- Versions with different luminous fluxes and different color temperatures available
- Dimmable (with suitable phase-cut dimmers)
- IP44-protected module
- Lifetime (L70/B50): 35,000 hours (temperature at T_c point = 73 °C)

Product benefits

- Easy and guick design-in for luminaire manufacturers
- Turn-key solution for projects

Areas of application

- Shop lighting
- Shopping centers
- Exhibition halls
- Museums

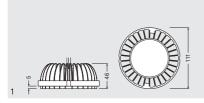
References / Links



PrevaLED® COIN 111 AC G1

Light engines and modules for spotlights, downlights and wall-mounted luminaires







Product name	GTIN (EAN)	W	V	λ	lm	lm/W	K
PL-CN 111AC-1200-830 24 G11)	4052899165533	14.0	230	>0.90	1250	81	3000
PL-CN 111AC-1200-830 40 G1 1)	4052899165618	14.0	230	>0.90	1250	81	3000
PL-CN 111AC-1200-840 24 G1 1)	4052899165557	14.0	230	>0.90	1350	87	4000
PL-CN 111AC-1200-840 40 G1 1)	4052899165632	14.0	230	>0.90	1350	87	4000
PL-CN 111AC-1800-830 24 G1 1)	4052899165571	22.0	230	>0.90	1850	82	3000
PL-CN 111AC-1800-830 40 G1 1)	4052899165656	22.0	230	>0.90	1850	82	3000
PL-CN 111AC-1800-840 24 G1 1)	4052899165595	22.0	230	>0.90	1950	87	4000
PL-CN 111AC-1800-840 40 G1 1)	4052899165670	22.0	230	>0.90	1950	87	4000
Product name		Ra	Initial SDCM		cd		4
PL-CN 111AC-1200-830 24 G11)		≥80	≤4	24	4350	Α	12
PL-CN 111AC-1200-830 40 G11)		>80	<4	40	2250	Δ	12



name	Ra	Initial SDCM		cd		4
PL-CN 111AC-1200-830 24 G1 1)	≥80	≤4	24	4350	Α	12
PL-CN 111AC-1200-830 40 G1 1)	≥80	≤4	40	2250	Α	12
PL-CN 111AC-1200-840 24 G1 1)	≥80	≤4	24	4700	Α	12
PL-CN 111AC-1200-840 40 G1 1)	≥80	≤4	40	2400	Α	12
PL-CN 111AC-1800-830 24 G1 1)	≥80	≤4	24	6450	Α	12
PL-CN 111AC-1800-830 40 G1 1)	≥80	≤4	40	3300	Α	12
PL-CN 111AC-1800-840 24 G1 1)	≥80	≤4	24	6800	Α	12
PL-CN 111AC-1800-840 40 G1 1)	≥80	≤4	40	3500	Α	12
1) For current photometric data and important safety, installation and application information	n, go to www.osram	.com/led-system	s / All the technic	al parameters ap	ply to the entire r	nodule.

¹⁾ For current photometric data and important safety, installation and application information, go to wavw.osram.com/led-systems / All the technical parameters apply to the entire module. In view of the complex manufacturing process for light-emitting diodes, the specified typical values for the technical LED parameters are merely statistical values that do not necessarily correspond to the actual technical parameters of an individual product; individual products may vary from the typical values.

Product features

- Integrated driver, heat sink and lens optics
- Fits into most existing traditional R111 luminaires
- Available with 24° or 40° beam angle
- Versions with different luminous fluxes and different color temperatures available
- Lifetime (L70/B50): 35,000 h (temperature at T_c point = 68 °C)

Product benefits

- Easy and quick design-in for luminaire manufacturers
- Turn-key solution for projects

Areas of application

- LED replacement for high-intensity discharge lamps up to 35 W
- Shop lighting
- Shopping centers
- Exhibition halls
- Museums

References / Links

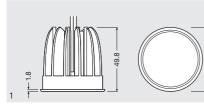


PrevaLED® COIN 50 G2

Light engines and modules for spotlights, downlights and wall-mounted luminaires

49.6









Product name	GTIN (EAN)	W	Α	lm	lm/w	K	Ra
PL-CN50-900-927-24D-G21)	4052899324145	10.70	0.35	830	78	2700	≥90
PL-CN50-900-930-24D-G21)	4052899324169	10.70	0.35	830	78	3000	≥90
PL-CN50-900-940-24D-G21)	4052899324183	10.70	0.35	900	84	4000	≥90
PL-CN50-900-927-40D-G21)	4052899324206	10.70	0.35	830	78	2700	≥90
PL-CN50-900-930-40D-G21)	4052899324220	10.70	0.35	830	78	3000	≥90
PL-CN50-900-940-40D-G21)	4052899324275	10.70	0.35	900	84	4000	≥90
PL-CN50-1200-827-24D-G2 ¹⁾	4052899324299	10.70	0.35	1010	94	2700	≥80
PL-CN50-1200-830-24D-G2 ¹⁾	4052899324343	10.70	0.35	1100	103	3000	≥80
PL-CN50-1200-840-24D-G2 ¹⁾	4052899324367	10.70	0.35	1200	112	4000	≥80
PL-CN50-1200-827-40D-G2 ¹⁾	4052899324381	10.70	0.35	1010	94	2700	≥80
PL-CN50-1200-830-40D-G21)	4052899324404	10.70	0.35	1010	103	3000	≥80
PL-CN50-1200-840-40D-G2 ¹⁾	4052899324428	10.70	0.35	1200	112	4000	≥80
PL-CN50-1400-827-24D-G2 ¹⁾	4052899324442	12.80	0.35	1230	96	2700	≥80
PL-CN50-1400-830-24D-G21)	4052899324466	12.80	0.35	1340	105	3000	≥80
PL-CN50-1400-840-24D-G21)	4052899324480	12.80	0.35	1460	114	4000	≥80
PL-CN50-1400-827-40D-G2 ¹⁾	4052899324503	12.80	0.35	1230	96	2700	≥80
PL-CN50-1400-830-40D-G2 ¹⁾	4052899324527	12.80	0.35	1340	105	3000	≥80
PL-CN50-1400-840-40D-G2 ¹⁾	4052899324541	12.80	0.35	1460	114	4000	≥80

Product name	Initial SDCM		cd	B	4	No.	
PL-CN50-900-927-24D-G21)	≤3	24	3320	Α	20	1	
PL-CN50-900-930-24D-G21)	≤3	24	3320	Α	20	1	
PL-CN50-900-940-24D-G21)	≤3	24	3600	Α	20	1	_
PL-CN50-900-927-40D-G21)	≤3	40	1660	Α	20	1	_
PL-CN50-900-930-40D-G21)	≤3	40	1660	Α	20	1	
PL-CN50-900-940-40D-G21)	≤3	40	1800	A+	20	1	_
PL-CN50-1200-827-24D-G2 ¹⁾	≤3	24	4040	A+	20	1	_
PL-CN50-1200-830-24D-G2 ¹⁾	≤3	24	4400	A+	20	1	
PL-CN50-1200-840-24D-G21)	≤3	24	4800	A+	20	1	
PL-CN50-1200-827-40D-G21)	≤3	40	2020	A+	20	1	_
PL-CN50-1200-830-40D-G2 ¹⁾	≤3	40	2200	A+	20	1	_
PL-CN50-1200-840-40D-G2 ¹⁾	≤3	40	2400	A+	20	1	
PL-CN50-1400-827-24D-G21)	≤3	24	4920	A+	20	1	
PL-CN50-1400-830-24D-G2 ¹⁾	≤3	24	5360	A+	20	1	_
PL-CN50-1400-840-24D-G2 ¹⁾	≤3	24	5840	A+	20	1	_
PL-CN50-1400-827-40D-G21)	≤3	40	2460	A+	20	1	
PL-CN50-1400-830-40D-G21)	≤3	40	2680	A+	20	1	
PL-CN50-1400-840-40D-G2 ¹⁾	≤3	40	2920	A+	20	1	_
1) Madulas perfectly matched to OCDAM ODTO	TRONICS LED 4	rivere (eee relevent to	ble) / For ourront ph	stomotrio data and i	mnortant aafabi inate	llation and application information, so to	

¹⁾ Modules perfectly matched to OSRAM OPTOTRONIC® LED drivers (see relevant table) / For current photometric data and important safety, installation and application information, go to www.osram.com/led-systems/ All the technical parameters apply to the entire module. In view of the complex manufacturing process for light-emitting diodes, the specified typical values for the technical LED parameters are merely stalistical values that do not necessarily correspond to the actual technical parameters of an individual product, individual products may vary from the typical values.



- Fits into most existing traditional MR16 luminaires
- Available with 24° or 40° beam angle
- Versions with different luminous fluxes and different color temperatures available
- Cable length: 500 mm, suitable for 1.6 mm²/AWG 22 wires
- Color rendering index R_a: typ. 92 or typ. 83 (depending on version)
- Module efficacy: up to 112 lm/W
- High color consistency: 4 SDCM
- Temperature at T_p point (according to IEC 62717): 75 °C
- Maximum temperature at T_o: 95 °C (according to IEC 62717)
- Lifetime (L70/B50): 50,000 h (temperature at T_c = 75 °C)

Product benefits

- Best luminous efficacy in combination with OPTOTRONIC® constant current LED drivers
- Easy and quick design-in for luminaire manufacturers
- High luminous flux
- Easy installation thanks to wiring with only two cables

Areas of application

- Shops
- Display cabinet lighting
- Shelf lighting
- Elevators
- Hospitality, hotels, restaurants
- Corridors

References / Links

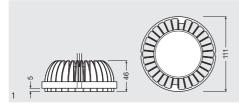




PrevaLED® COIN 111 G2

Light engines and modules for spotlights, downlights and wall-mounted luminaires









Product name	GTIN (EAN)	W	Α	lm	lm/w	K
PL-CN111-1500-927-24D-G21)	4052899323735	17.3	0.70	1430	83	2700
PL-CN111-1500-930-24D-G21)	4052899323797	17.3	0.70	1430	83	3000
PL-CN111-1500-940-24D-G21)	4052899323810	17.3	0.70	1560	90	4000
PL-CN111-1500-927-40D-G21)	4052899323834	17.3	0.70	1430	83	2700
PL-CN111-1500-930-40D-G21)	4052899323858	17.3	0.70	1430	83	3000
PL-CN111-1500-940-40D-G2 ¹⁾	4052899323872	17.3	0.70	1560	90	4000
PL-CN111-2400-827-24D-G21)	4052899323896	21.6	0.70	2100	97	2700
PL-CN111-2400-830-24D-G21)	4052899323919	21.6	0.70	2300	106	3000
PL-CN111-2400-840-24D-G21)	4052899323933	21.6	0.70	2500	116	4000
PL-CN111-2400-827-40D-G21)	4052899323957	21.6	0.70	2100	97	2700
PL-CN111-2400-830-40D-G21)	4052899323971	21.6	0.70	2300	106	3000
PL-CN111-2400-840-40D-G21)	4052899323995	21.6	0.70	2500	116	4000
PL-CN111-3600-827-24D-G21)	4052899324015	32.1	1.05	3180	99	2700
PL-CN111-3600-830-24D-G21)	4052899324039	32.1	1.05	3470	108	3000
PL-CN111-3600-840-24D-G21)	4052899324053	32.1	1.05	3780	118	4000
PL-CN111-3600-827-40D-G21)	4052899324077	32.1	1.05	3180	99	2700
PL-CN111-3600-830-40D-G21)	4052899324091	32.1	1.05	3470	108	3000
PL-CN111-3600-840-40D-G21)	4052899324121	32.1	1.05	3780	118	4000

Product name	Ra	Initial SDCM	\triangle	cd		7	No.
PL-CN111-1500-927-24D-G21)	≥90	≤4	24	5150	Α	12	1
PL-CN111-1500-930-24D-G21)	≥90	≤4	24	5150	Α	12	1
PL-CN111-1500-940-24D-G2 ¹⁾	≥90	≤4	24	5620	Α	12	1
PL-CN111-1500-927-40D-G21)	≥90	≤4	40	2570	Α	12	1
PL-CN111-1500-930-40D-G21)	≥90	≤4	40	2570	Α	12	1
PL-CN111-1500-940-40D-G21)	≥90	≤4	40	2810	Α	12	1
PL-CN111-2400-827-24D-G2 ¹⁾	≥80	≤4	24	7560	A+	12	1
PL-CN111-2400-830-24D-G2 ¹⁾	≥80	≤4	24	8280	A+	12	1
PL-CN111-2400-840-24D-G21)	≥80	≤4	24	5000	A+	12	1
PL-CN111-2400-827-40D-G21)	≥80	≤4	40	3780	A+	12	1
PL-CN111-2400-830-40D-G2 ¹⁾	≥80	≤4	40	4140	A+	12	1
PL-CN111-2400-840-40D-G2 ¹⁾	≥80	≤4	40	4500	A+	12	1
PL-CN111-3600-827-24D-G21)	≥80	≤4	24	10800	A+	12	1
PL-CN111-3600-830-24D-G21)	≥80	≤4	24	11880	A+	12	1
PL-CN111-3600-840-24D-G2 ¹⁾	≥80	≤4	24	12960	A+	12	1
PL-CN111-3600-827-40D-G21)	≥80	≤4	40	5400	A+	12	1
PL-CN111-3600-830-40D-G21)	≥80	≤4	40	5940	A+	12	1
PL-CN111-3600-840-40D-G2 ¹⁾	≥80	≤4	40	6480	A+	12	1
1) Madulas perfectly metabod to OCDAM ODTOT	DONIC® LED debugge (or	o rolovont tobl	a) / For ourrent	nhotomotric data and	important asfatu instal	lation and application	information so to

¹⁾ Modules perfectly matched to OSRAM OPTOTRONIC® LED drivers (see relevant table) / For current potneric data and important safety, installation and application information, go to www.osram.com/led-systems/ All the technical parameters apply to the entire module. In view of the complex manufacturing process for light-emitting diodes, the specified typical values for the technical LED parameters are merely statistical values that do not necessarily correspond to the actual technical parameters of an individual product; individual products may vary from the typical values.



- Fits into most existing traditional R111 luminaires
- Available with 24° or 40° beam angle
- Versions with different luminous fluxes and different color temperatures available
- Cable length: 500 mm, suitable for 1.6 mm²/AWG 22 wires
- Color rendering index R_a: typ. 92 or typ. 83 (depending on version)
- Module efficacy: up to 115 lm/W
- High color consistency: 4 SDCM
- Maximum temperature at T_c: 85 °C (according to IEC 62717)
- Lifetime (L70/B50): 50,000 h (temperature at T_c = 75 °C)

Product benefits

- High luminous flux
- Easy installation thanks to wiring with only two cables
- Best luminous efficacy in combination with OPTOTRONIC® constant current LED drivers
- Easy and quick design-in for luminaire manufacturers

Areas of application

- Spot and track light luminaires
- Chain stores, retail shops
- Shopping centers
- Exhibition halls
- Museums

References / Links

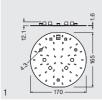




PrevaLED® Flat AC

Light engines and modules for spotlights, downlights and wall-mounted luminaires











Product name	GTIN (EAN)	W	V	λ	lm	lm/W	K	Ra
PL-FLAT-AC-G1 1500-8301)	4052899157811	13.60	230	> 0.90	1500	110	3000	>80
PL-FLAT-AC-G1 1500-840 ¹⁾	4052899157804	12.50	230	> 0.90	1500	120	4000	>80
PL-FLAT-AC-G1 2300-8301)	4052899157828	20.80	230	> 0.90	2300	113	3000	>80
PL-FLAT-AC-G1 2500-8401)	4052899157835	20.50	230	> 0.90	2500	123	4000	>80



Product name	Initial SDCM		T _c	t [h]	B 4	a	Sg No.
PL-FLAT-AC-G1 1500-8301)	≤3	112	85	50000	A+	20	1
PL-FLAT-AC-G1 1500-8401)	≤3	112	85	50000	A+	20	1
PL-FLAT-AC-G1 2300-8301)	≤3	112	85	50000	A+	20	2
PL-FLAT-AC-G1 2500-8401)	≤3	112	85	50000	A+	20	2

¹⁾ For current photometric data and important safety, installation and application information, go to www.osram.com/led-systems / All the technical parameters apply to the entire module. In view of the compile is munifacturing process for light-emitting individes from the technical Leb parameters are merely statistical values that do not necessarily correspond to the actual technical parameters of an individual product, individual products may vary from the typical values.

Product features

- Designed for wall and ceiling luminaires with diffuse light distribution
- Low-cost LED replacement of CFL wall and ceiling luminaires
- Driver integrated on LED board
- Available diameter: 170 mm, 240 mm
- Available with color temperature: 3,000 K or 4,000 K
- Available with luminous flux: 1,500 lm, 2,300 lm, 2,500 lm
- Lifetime (L70/B50): 50,000 hours (temperature at T_c point = 75 °C)

Product benefits

- Touch protection accessory for simple and safe use in existing luminaires
- High reliability
- Easy to use
- Optimized design for simple thermal management
- Enables thin and efficient luminaire designs
- High quality of light thanks to low modulation

Areas of application

- Corridors
- Stairways
- Landings
- Hallways

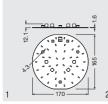
References / Links



PrevaLED® Flat AC C-EM

Light engines and modules for spotlights, downlights and wall-mounted luminaires









Product name	GTIN (EAN)	W	٧	λ	lm	lm/W	K	Ra
PL-FLAT-AC-G1 1500-830 C-EM 1)	4052899938250	13.60	230	> 0.90	1500	110	3000	>80
PL-FLAT-AC-G1 1500-840 C-EM 1)	4052899938267	12.50	230	> 0.90	1500	120	4000	>80
PL-FLAT-AC-G1 2300-830 C-EM 1)	4052899938274	20.50	230	> 0.90	2300	112	3000	>80
PL-FLAT-AC-G1 2500-840 C-EM 1)	4052899938281	20.50	230	> 0.90	2500	122	4000	>80



Product name	Initial SDCM	\triangle	T _c	t [h]	B 4	4	Q No.
PL-FLAT-AC-G1 1500-830 C-EM	≤3	112	85	50000	A+	20	1
PL-FLAT-AC-G1 1500-840 C-EM	≤3	112	85	50000	A+	20	1
PL-FLAT-AC-G1 2300-830 C-EM	≤3	112	85	50000	A++	20	2
PL-FLAT-AC-G1 2500-840 C-EM	≤3	112	85	50000	A++	20	2

¹⁾ For current photometric data and important safety, installation and application information, go to www.osram.com/led-systems / All the technical parameters apply to the entire module. In view of the compiles in munifacturing process for light-emitting indices, the specified typical values for the technical Leparameters are merely statistical values that do not necessarily correspond to the actual technical parameters of an individual product may vary from the typical values.

Product features

- Designed for wall and ceiling luminaires with diffuse light distribution
- Low-cost LED replacement of CFL wall and ceiling luminaires
- Driver integrated on LED board
- Available diameter: 170 mm, 240 mm
- Available with color temperature: 3,000 K or 4,000 K
- Available with luminous flux: 1,500 lm, 2,300 lm, 2,500 lm
- Lifetime (L70/B50): 50,000 h (temperature at T_c point = 75 °C)

Product benefits

- Touch protection accessory for simple and safe use in existing luminaires
- High reliability
- Easy to use
- Optimized design for simple thermal management
- Enables thin and efficient luminaire designs
- High quality of light thanks to low modulation

Areas of application

- Corridors
- Stairways
- Landings
- Hallways
- Luminaires for emergency lighting with central battery according to IEC 60598-2-22

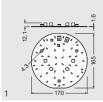
References / Links



PrevaLED® Flat AC L-EM

Light engines and modules for spotlights, downlights and wall-mounted luminaires











Product name	GTIN (EAN)	W	V	λ	lm	lm/W	K	Ra
PL-FLAT-AC-G1 1500-830 L-EM 1)	4052899167117	15	230	> 0.90	1500	110	3000	>80
PL-FLAT-AC-G1 1500-840 L-EM 1)	4052899167322	15	230	> 0.90	1500	120	4000	>80
PL-FLAT-AC-G1 2300-830 L-EM 1) 2)	4052899167346	25	230	> 0.90	2300	113	3000	>80
PL-FLAT-AC-G1 2500-840 L-EM 1) 2)	4052899167360	25	230	> 0.90	2500	123	4000	>80



PL-FLAT-AC-G1 2500-840 L-EM 1/2)	4052899167360	25	230	> 0.90	2500	123	4000	>80
Product name		Initial SDCM	\triangle	T _c	t [h]		4	No.
PL-FLAT-AC-G1 1500-830 L-EM 1)		≤3	112	85	50000	A+	20	1
PL-FLAT-AC-G1 1500-840 L-EM 1)		≤3	112	85	50000	A+	20	1
PL-FLAT-AC-G1 2300-830 L-EM 1) 2)		≤3	112	85	50000	A+	20	2
PL-FLAT-AC-G1 2500-840 L-EM 1) 2)		≤3	112	85	50000	A+	20	2

¹⁾ For current photometric data and important safety, installation and application information, go to wave occurs convide-systems / All the technical parameters apply to the entire module. In view of the complex manufacturing process for ignite-menting diodes, the specified typical values for the technical LPD parameters are merely statistical values that do not necessarily 2) in development, data preliminary.

Product features

- Separate LED circuit for operation on local emergency lighting driver
- Designed for wall and ceiling luminaires with diffuse light distribution
- Low-cost LED replacement of CFL wall and ceiling luminaires
- Driver integrated on LED board
- Available diameter: 170 mm, 240 mm
- Available with color temperature: 3,000 K or 4,000 K
- Available with luminous flux: 1,500 lm, 2,300 lm, 2,500 lm
- Lifetime (L70/B50): 50,000 hours (temperature at T_c point = 75 °C)

Product benefits

- Touch protection accessory for simple and safe use in existing luminaires
- High reliability
- Easy to use
- Optimized design for simple thermal management
- Enables thin and efficient luminaire designs
- High quality of light thanks to low modulation

Areas of application

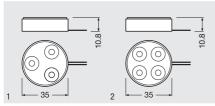
- Corridors
- Stairways
- LandingsHallways
- Emergency lighting for single battery systems

References / Links



Light engines and modules for spotlights, downlights and wall-mounted luminaires







Product name	GTIN (EAN)	W	Α	lm	lm/W	K	Ra
DP35-W4F-7-827 1)	4008321976161	6.90	0.7	440	72	2700	≥80
DP35-W4F-7-857 1)	4008321976185	6.90	0.7	530	87	5700	≥80
DP35-W4F-9-827 1)	4008321976208	9.20	0.7	660	73	2700	≥80
DP35-W4F-9-857 1)	4008321976222	9.20	0.7	800	87	5700	≥80

Product name	\triangle	cd	B 43	4	No.
DP35-W4F-7-827 1)	36	1000	A+	16	1
DP35-W4F-7-857 1)	36	1200	A+	16	1
DP35-W4F-9-827 1)	36	1330	Α	16	2
DP35-W4F-9-857 1)	36	1600	A+	16	2

¹⁾ Modules perfectly matched to OSRAM OPTOTRONIC" LED drivers (see relevant table) i For current photometric data and important safety, includiation and application information, go to wave orsam.com/det-systems / 10 the technical parameters apply to the entire module. In view of the compiler, manufacturing process for light-entiring diodes, the specified typical values for the technical LED parameters are merely statistical values that do not necessarily correspond to the actual technical parameters of an individual product; individual products may vary from the typical values.

Product features

- Integrated 36° optics
- For series connection
- Two-core connecting cable (200 mm) with open cable ends
- M3 screw fixing

Product benefits

- Low maintenance costs thanks to a lifetime of up to 50,000 h
- Dimmable by pulse width modulation (PWM)
- 5-year guarantee

Areas of application

- Shops
- Light source for furniture luminaires
- Hotels
- Restaurants

Equipment / Accessories

- Heat sink CPDPHS

References / Links

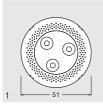




COINlight® Pro

Light engines and modules for spotlights, downlights and wall-mounted luminaires









Product
name
CP51-W4F-8-827 1)

GTIN (EAN)

4008321975881











Product name












CP51-W4F-8-827 1)



Product features

- Fits into standard MR16 luminaires
- Luminous intensity comparable to that of halogen lamps MR16 (20 W, 35 W, 50 W)
- Integrated optics and heat sink
- High-quality aluminum housing
- For parallel connection
- Three-core connecting cable with a length of 500 mm
- Module efficacy: up to 71 lm/W

Product benefits

 Low maintenance costs thanks to a lifetime of up to 50,000 h

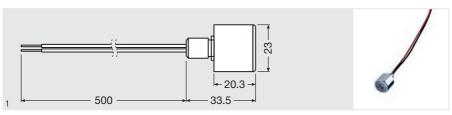
Areas of application

- Shop lighting
- Hotels
- Restaurants
- Furniture luminaires

References / Links



Light engines and modules for spotlights, downlights and wall-mounted luminaires



Product name	GTIN (EAN)	W	Α	lm	lm/W	K	Ra
DE1-W4F-830 1)	4052899043053	1.10	0.35	88	80	3000	80
DE1-W4F-850 1)	4052899042872	1.10	0.35	106	96	5000	80
Product name		cd		4	Q No.		
DE1-W4F-830 1)	15	1080	A++	264	1		
DE1-W4F-850 1)	15	1300	A++	264	1		
1) Modules perfectly matched to OSRAM OPTOTRONIC® LED drivers (see relevant table) / For current photometric data and important setaty, installation and application information, go to							

¹⁾ Modules perfectly matched to USRAM OPTOTRONIC* LED drivers (see relevant table) / For current photometric data and unprotant safety, installation and application information, go to www.osram.com/det-systems / All the technical parameters apply to the entire module, in view of the complex manufacturing of the direct parameters are merely statistical values that do not necessarily correspond to the actual technical parameters of an individual product; individual products may vary from the typical values.

Product features

- Type of protection IP65 according to DIN EN 60529
- The modules can only be connected in series
- Two-core connecting cable (500 mm)

Product benefits

- Metal package for optimum heat removal
- Integrated M10x1.5 thread for simple installation
- No additional heat sink required
- Dimmable by pulse width modulation (PWM)
- Narrow beam angle for use as a spot source
- Perfect centering thanks to flange on the floor of the casing (diameter 12 mm)
- Low maintenance costs thanks to a lifetime of up to 70,000 h
- 5-year guarantee

Areas of application


- For accent, orientation or route lighting
- Shelf and furniture lighting
- Suitable for outdoor use

References / Links





PrevaLED® Core – Accessories




Product name	GTIN (EAN)	[mm]	Inm]	d [mm]	h [mm]	4	No.
PL CORE TOUCH P	4052899933637	41	35	27.6	1.2	2400	1



Product features

- Protective cover glass for Core modules with LES 19
- Double-coated glass for very high efficacy

PrevaLED® Cube + Cube AC - Accessories

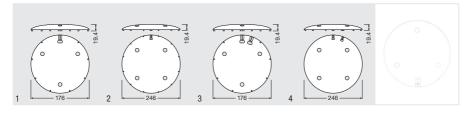


Product name	GTIN (EAN)	[mm]	b [mm]	h [mm]	4	Q No.
PL-CUBE-ADP	4052899055599	82.8	81.6	21.5	20	1

Product features

 Mechanical adapter for raising PrevaLED® Cube and Cube AC to standard height

PrevaLED® Flat AC – Accessories



Product name	GTIN (EAN)	h [mm]	d [mm]	4	No.
PL-FLTP 170	4052899157842	19.4	176	20	1
PL-FLTP 240	4052899157859	19.4	246	20	2
PL-FLTP 170 L-EM	4052899167384	19.4	176	20	3
PL-FLTP 240 L-EM	4052899167407	19.4	246	20	4
PL-FLTP 170 SL ¹⁾	4052899194038	19.4	176	20	1
PL-FLTP 240 SL ¹⁾	4052899194052	19.4	246	20	2

¹⁾ Compatible with PrevaLED® Flat AC C-EM



Areas of application

 Touch protection accessory for PrevaLED® Flat AC G1 for all versions available

Flexible LED modules - Summary of portfolio





br

Flexible LED modules – adaptable designs and brilliant light scenarios

LINEARlight FLEX® modules are ideal for the accentuation of building areas or for highlighting products. The pliable and splittable LED continuous lighting strips can for example provide accent lighting for bar counters or restaurants, can illuminate handrails in stairways or display goods especially well in retail shelving.

Further ideal applications are cove lighting and the accentuation of facades.

The LED modules are extremely flat and can therefore be simply installed in tight spaces.

If they are combined with seamless lighting strips, then longer lengths can be continuously illuminated without shadows.

Product benefits LINEARlight FLEX® LED modules overall

- Flexible and splittable LED strip
- Seamless light without shadowing
- Dimmable (PWM)
- Self-adhesive backing for simple mounting on many surfaces

LINEARlight FLEX® specific benefits

- Luminous flux up to 4,000 lm/m
- Luminous efficacy up to 140 lm/W
- Fine white binning
- (3-step MacAdam ellipse)
- Lifespan up to 60,000 h
- 5-year guarantee *

LINEARlight FLEX® Protect specific benefits

Attractive design

- Sealed electronics
- IP67 type of protection
- High-performance silicone for
- extremely long life and pliability
- Highly UV-resistant
- Salt-mist-resistant
- Simple connection with preassembled plug
- Luminous flux up to 1,400 lm/m

VALUE Flex specific benefits

- Simple connection with preassembled cable
- Modules available with IP66 type of protection
- Dimmable
- Fine white binning
- (4-step MacAdam ellipse)
- 3-year guarantee *



OPTOTRONIC®

		Interface for		
Product reference	GTIN (EAN)	dimming	IP	Interface
OPTOTRONIC® OT 6/200-240/24 CE	4008321113269		IP65	
OPTOTRONIC® OT 8/200-240/24	4008321040169		IP20	
OPTOTRONIC® OT 20/220-240/24	4050300618111		IP20	
OPTOTRONIC® OT 30/220-240/24 P	4052899043497		IP66	
OPTOTRONIC® OT 50/220-240/24	4052899905566		IP20	
OPTOTRONIC® OT 50/220240/24 P	4052899043510		IP66	
OPTOTRONIC® OT 75/220-240/24	4050300817477		IP20	
OPTOTRONIC® OT 80/220-240/24 P	4008321981684		IP67	
OPTOTRONIC® OT 120/220-240/24 P	4008321981707		IP67	
OPTOTRONIC® OT 240/220-240/24 P	4008321981721		IP67	
OPTOTRONIC® OT EASY 60 II	4008321187796		IP20	EASY
OPTOTRONIC® OT EASY 80	4008321808363	•	IP20	EASY
OPTOTRONIC® OTi DALI 75/220-240/24 1-4 CH	4008321371560		IP20	DALI
OPTOTRONIC® OT 80/220-240/24 DIM P	4008321981677	•	IP67	110 V
OPTOTRONIC® OT 120/220-240/24 DIM P	4008321981691		IP67	110 V
OPTOTRONIC® OT 240/220-240/24 DIM P	4008321981714	•	IP67	110 V

GTIN (EAN)

Flexible LED modules for professional and industrial applications

V





name		V	METER	K		METER	
LF3000-G3-820-03 1) 2)	4052899952911	24	28.9	2000	white	2500	120
LF3000-G3-824-03 1) 2)	4052899952928	24	28.9	2400	white	3000	120
LF3000-G3-827-03 1) 2)	4052899952935	24	23.7	2700	white	3000	120
LF3000-G3-830-03 1) 2)	4052899952942	24	23.7	3000	white	3000	120
LF3000-G3-840-03 1) 2)	4052899952959	24	21.8	4000	white	3000	120
LF3000-G3-850-03 1) 2)	4052899952966	24	21.8	5000	white	3000	120
LF3000-G3-865-03 1) 2)	4052899952973	24	21.8	6500	white	3000	120
LF3000-G3-927-03 1) 2)	4052899963948	24	28.9	2700	white	2700	120
LF3000-G3-930-03 1) 2)	4052899963955	24	28.9	3000	white	3000	120
LF3000-G3-940-03 1) 2)	4052899963962	24	26.5	4000	white	3000	120
LF3000-G3-SW30-03 1) 2)	4052899963979	24	tbd	3000	white	3000	120
LF3000-G3-SW40-03 1) 2)	4052899963986	24	tbd	4000	white	3000	120
Product name				METER		3	
				METER 70	A	8	
name							
name LF3000-G3-820-03 1) 2)				70	A	8	
name LF3000-G3-820-03 ^{1) 2)} LF3000-G3-824-03 ^{1) 2)}				70 70	A A+	8	
name LF3000-G3-820-03 ^{1) 2)} LF3000-G3-824-03 ^{1) 2)} LF3000-G3-827-03 ^{1) 2)}				70 70 70	A A+ A+	8 8 8	
Name LF3000-G3-820-03 ^{1) 2)} LF3000-G3-824-03 ^{1) 2)} LF3000-G3-827-03 ^{1) 2)} LF3000-G3-827-03 ^{1) 2)}				70 70 70 70	A A+ A+ A+	8 8 8 8	
LF3000-G3-820-03 ^{1) 2)} LF3000-G3-824-03 ^{1) 2)} LF3000-G3-824-03 ^{1) 2)} LF3000-G3-827-03 ^{1) 2)} LF3000-G3-830-03 ^{1) 2)} LF3000-G3-840-03 ^{1) 2)}				70 70 70 70 70	A A+ A+ A+ A+	8 8 8 8 8	
name LF3000-G3-820-03 ^{1) 2)} LF3000-G3-824-03 ^{1) 2)} LF3000-G3-827-03 ^{1) 2)} LF3000-G3-830-03 ^{1) 2)} LF3000-G3-840-03 ^{1) 2)} LF3000-G3-840-03 ^{1) 2)}				70 70 70 70 70 70 70	A+ A+ A+ A+ A++ A++	8 8 8 8 8 8	
LF3000-G3-820-03 ^{1) 2)} LF3000-G3-824-03 ^{1) 2)} LF3000-G3-827-03 ^{1) 2)} LF3000-G3-830-03 ^{1) 2)} LF3000-G3-840-03 ^{1) 2)} LF3000-G3-840-03 ^{1) 2)} LF3000-G3-850-03 ^{1) 2)} LF3000-G3-865-03 ^{1) 2)}				70 70 70 70 70 70 70 70	A A+ A+ A+ A++ A++	8 8 8 8 8 8 8	
LF3000-G3-820-03 ^{1) 2)} LF3000-G3-824-03 ^{1) 2)} LF3000-G3-827-03 ^{1) 2)} LF3000-G3-827-03 ^{1) 2)} LF3000-G3-840-03 ^{1) 2)} LF3000-G3-840-03 ^{1) 2)} LF3000-G3-850-03 ^{1) 2)} LF3000-G3-865-03 ^{1) 2)} LF3000-G3-865-03 ^{1) 2)}				70 70 70 70 70 70 70 70 70	A A+ A+ A+ A++ A++ A++	8 8 8 8 8 8 8	

١٨/

V

Product features

LF3000-G3-SW40-03 1) 2)

- Flexible and cuttable LED strip
- Luminous flux: up to 3,000 lm/m
- Module efficacy: up to 138 lm/W
- Dimmable

Product

- Fine White (3 steps MacAdam)

Product benefits

- Large selection of light colors
- Great design freedom thanks to flexibility and cuttability of module
- Simple mounting and connection
- Toolless connection with the optional CONNECTsystem
- Easy mounting on many smooth surfaces thanks to self-adhesive tape at the back
- High luminous flux
- Extraordinary design and high-quality materials

Areas of application

70

- Architectural lighting
- Cove lighting
- Ceiling integration

Equipment / Accessories

- Simplified connection with optional matching CONNECTsystem

tbd

8

- Quick installation with optional SLIM TRACK System
- Perfectly matched to OPTOTRONIC® 24 V LED drivers



¹⁾ Modules perfectly matched to OSRAM OPTOTRONIC® LED drivers (see relevant table) / For current photometric data and important safety, installation and application information, go to www.osram.com/led-systems / All the technical parameters apply to the entire module. In view of the complex manufacturing process for injini-entiting dodes the specified typical values for the technical LED parameters are merely statistical values that on the cessarily correspond to the actual technical parameters of an individual product; individual products, may vary from the

²⁾ In development, data preliminary / Available from summer 2016 (planned)





LF2000-G3-820-04 1/2 4052899952980 24 80.5 17.9 2000 white 16 LF2000-G3-827-04 1/2 4052899952997 24 80.5 17.9 2400 white 20 LF2000-G3-827-04 1/2 4052899953000 24 67.3 15.0 2700 white 20 LF2000-G3-830-04 1/2 4052899953017 24 67.3 15.0 3000 white 20 LF2000-G3-840-04 1/2 4052899953017 24 61.3 13.6 4000 white 20 LF2000-G3-850-04 1/2 4052899953024 24 61.3 13.6 5000 white 20 LF2000-G3-850-04 1/2 4052899953031 24 61.3 13.6 6500 white 20 LF2000-G3-865-04 1/2 4052899953048 24 61.3 13.6 6500 white 20 LF2000-G3-927-04 1/2 405289996399 24 80.5 17.9 2700 white 18 LF2000-G3-930-04 1/2 4052899964006 24 80.5 17.9 3000 white 20 LF2000-G3-940-04 1/2 4052899964013 24 73.4 16.3 4000 white 20 LF2000-G3-8W30-04 1/2 4052899964020 24 tbd tbd 3000 white 20 LF2000-G3-SW30-04 1/2 4052899964020 24 tbd tbd 3000 white 20 LF2000-G3-SW30-04 1/2 4052899964037 24 tbd tbd 4000 white 20 LF2000-G3-SW30-04 1/2 4052899964037 24 tbd tbd 4000 white 20 LF2000-G3-SW30-04 1/2 4052899964037 24 tbd tbd 4000 white 20 LF2000-G3-SW30-04 1/2 4052899964037 24 tbd tbd 4000 white 20 LF2000-G3-SW30-04 1/2 9000 120 70 A++ 8 LF2000-G3-SR0-04 1/2 9000 120 70 A++ 8 L								
LF2000-G3-824-04 1/2 4052899952997 24 80.5 17.9 2400 white 20		GTIN (EAN)	V	W		K		Im METER
LF2000-G3-827-04 1/2 4052899953000 24 67.3 15.0 2700 white 20 20 20 20 20 20 20 2	LF2000-G3-820-04 1) 2)	4052899952980	24	80.5	17.9	2000	white	1650
LF2000-G3-830-04 1/2 4052899953017 24 67.3 15.0 3000 white 20 20 20 20 20 20 20 2	LF2000-G3-824-04 1) 2)	4052899952997	24	80.5	17.9	2400	white	2000
LF2000-G3-840-04 1/2 4052899953024 24 61.3 13.6 4000 white 20	LF2000-G3-827-04 1) 2)	4052899953000	24	67.3	15.0	2700	white	2000
LF2000-G3-850-04 1/2 4052899953031 24 61.3 13.6 5000 white 20	LF2000-G3-830-04 1) 2)	4052899953017	24	67.3	15.0	3000	white	2000
LF2000-G3-865-04 1/2 4052899953048 24 61.3 13.6 6500 white 20	LF2000-G3-840-04 1) 2)	4052899953024	24	61.3	13.6	4000	white	2000
LF2000-G3-927-04 ¹⁾²	LF2000-G3-850-04 1) 2)	4052899953031	24	61.3	13.6	5000	white	2000
LF2000-G3-930-04 1/2 4052899964006 24 80.5 17.9 3000 white 20	LF2000-G3-865-04 1) 2)	4052899953048	24	61.3	13.6	6500	white	2000
LF2000-G3-840-04 1/2 4052899964020 24 tbd tbd 3000 white 20	LF2000-G3-927-04 1) 2)	4052899963993	24	80.5	17.9	2700	white	1800
LF2000-G3-8W30-04 1/2 4052899964020 24 tbd tbd 3000 white 20	LF2000-G3-930-04 1) 2)	4052899964006	24	80.5	17.9	3000	white	2000
Product	LF2000-G3-940-04 1) 2)	4052899964013	24	73.4	16.3	4000	white	2000
Product name Image: Imag	LF2000-G3-SW30-04 1) 2)	4052899964020	24	tbd	tbd	3000	white	2000
name Image: LF2000-G3-820-04 ^{1) 2)} 7425 120 70 A+ 8 LF2000-G3-824-04 ^{1) 2)} 9000 120 70 A+ 8 LF2000-G3-827-04 ^{1) 2)} 9000 120 70 A++ 8 LF2000-G3-830-04 ^{1) 2)} 9000 120 70 A++ 8 LF2000-G3-840-04 ^{1) 2)} 9000 120 70 A++ 8 LF2000-G3-850-04 ^{1) 2)} 9000 120 70 A++ 8 LF2000-G3-850-04 ^{1) 2)} 9000 120 70 A++ 8 LF2000-G3-927-04 ^{1) 2)} 8100 120 70 A+ 8 LF2000-G3-930-04 ^{1) 2)} 9000 120 70 A+ 8 LF2000-G3-930-04 ^{1) 2)} 9000 120 70 A+ 8 LF2000-G3-940-04 ^{1) 2)} 9000 120 70 A+ 8 LF2000-G3-SW30-04 ^{1) 2)} 9000 120 70 A+ 8 LF2000-G3-SW30-04 ^{1) 2)}	LF2000-G3-SW40-04 1) 2)	4052899964037	24	tbd	tbd	4000	white	2000
LF2000-G3-824-04 ¹⁾² 9000 120 70 A+ 8 LF2000-G3-827-04 ¹⁾² 9000 120 70 A++ 8 LF2000-G3-830-04 ¹⁾² 9000 120 70 A++ 8 LF2000-G3-840-04 ¹⁾² 9000 120 70 A++ 8 LF2000-G3-850-04 ¹⁾² 9000 120 70 A++ 8 LF2000-G3-865-04 ¹⁾² 9000 120 70 A++ 8 LF2000-G3-927-04 ¹⁾² 8100 120 70 A+ 8 LF2000-G3-930-04 ¹⁾² 9000 120 70 A+ 8 LF2000-G3-940-04 ¹⁾² 9000 120 70 A+ 8 LF2000-G3-940-04 ¹⁾² 9000 120 70 A+ 8 LF2000-G3-SW30-04 ¹⁾² 9000 120 70 A+ 8 LF2000-G3-SW30-04 ¹⁾² 9000 120 70 A+ 8			Im		METER	B 40	4	
LF2000-G3-827-04 ¹⁾² 9000 120 70 A++ 8 LF2000-G3-830-04 ¹⁾² 9000 120 70 A++ 8 LF2000-G3-840-04 ¹⁾² 9000 120 70 A++ 8 LF2000-G3-850-04 ¹⁾² 9000 120 70 A++ 8 LF2000-G3-865-04 ¹⁾² 9000 120 70 A++ 8 LF2000-G3-927-04 ¹⁾² 8100 120 70 A+ 8 LF2000-G3-930-04 ¹⁾² 9000 120 70 A+ 8 LF2000-G3-940-04 ¹⁾² 9000 120 70 A+ 8 LF2000-G3-980-04 ¹⁾² 9000 120 70 A+ 8 LF2000-G3-980-04 ¹⁾² 9000 120 70 A+ 8 LF2000-G3-SW30-04 ¹⁾² 9000 120 70 A+ 8 LF2000-G3-SW30-04 ¹⁾² 9000 120 70 A+ 8	LF2000-G3-820-04 1) 2)		7425	120	70	A+	8	
LF2000-G3-830-04 112 9000 120 70 A++ 8 LF2000-G3-840-04 112 9000 120 70 A++ 8 LF2000-G3-850-04 112 9000 120 70 A++ 8 LF2000-G3-865-04 112 9000 120 70 A++ 8 LF2000-G3-927-04 112 8100 120 70 A+ 8 LF2000-G3-930-04 112 9000 120 70 A+ 8 LF2000-G3-940-04 112 9000 120 70 A+ 8 LF2000-G3-SW30-04 112 9000 120 70 th 8	LF2000-G3-824-04 1) 2)		9000	120	70	A+	8	
LF2000-G3-840-04 ¹⁾² 9000 120 70 A++ 8 LF2000-G3-850-04 ¹⁾² 9000 120 70 A++ 8 LF2000-G3-865-04 ¹⁾² 9000 120 70 A++ 8 LF2000-G3-927-04 ¹⁾² 8100 120 70 A+ 8 LF2000-G3-930-04 ¹⁾² 9000 120 70 A+ 8 LF2000-G3-940-04 ¹⁾² 9000 120 70 A+ 8 LF2000-G3-SW30-04 ¹⁾² 9000 120 70 tbd 8	LF2000-G3-827-04 1) 2)		9000	120	70	A++	8	
LF2000-G3-850-04 ¹⁾² 9000 120 70 A++ 8 LF2000-G3-865-04 ¹⁾² 9000 120 70 A++ 8 LF2000-G3-927-04 ¹⁾² 8100 120 70 A+ 8 LF2000-G3-930-04 ¹⁾² 9000 120 70 A+ 8 LF2000-G3-940-04 ¹⁾² 9000 120 70 A+ 8 LF2000-G3-SW30-04 ¹⁾² 9000 120 70 tbd 8	LF2000-G3-830-04 1) 2)		9000	120	70	A++	8	
LF2000-G3-865-04 ¹⁾² 9000 120 70 A++ 8 LF2000-G3-927-04 ¹⁾² 8100 120 70 A+ 8 LF2000-G3-930-04 ¹⁾² 9000 120 70 A+ 8 LF2000-G3-940-04 ¹⁾² 9000 120 70 A+ 8 LF2000-G3-SW30-04 ¹⁾² 9000 120 70 tbd 8	LF2000-G3-840-04 1) 2)		9000	120	70	A++	8	
LF2000-G3-927-04 ¹⁾²⁾ 8100 120 70 A+ 8 LF2000-G3-930-04 ¹⁾²⁾ 9000 120 70 A+ 8 LF2000-G3-940-04 ¹⁾²⁾ 9000 120 70 A+ 8 LF2000-G3-SW30-04 ¹⁾²⁾ 9000 120 70 tbd 8	LF2000-G3-850-04 1) 2)		9000	120	70	A++	8	
LF2000-G3-930-04 ¹⁾²⁾ 9000 120 70 A+ 8 LF2000-G3-940-04 ¹⁾²⁾ 9000 120 70 A+ 8 LF2000-G3-SW30-04 ¹⁾²⁾ 9000 120 70 tbd 8	LF2000-G3-865-04 1) 2)		9000	120	70	A++	8	
LF2000-G3-940-04 ^{1) 2)} 9000 120 70 A+ 8 LF2000-G3-SW30-04 ^{1) 2)} 9000 120 70 tbd 8	LF2000-G3-927-04 1) 2)		8100	120	70	A+	8	
LF2000-G3-SW30-04 ^{3) 2)} 9000 120 70 tbd 8	LE2000 C2 020 04 1)2)		9000	120	70	A+	8	
212000 00 01100 01	LF2000-G3-930-04		0000	120	10			
						A+	8	
LF2000-G3-SW40-04 ^{1) 2)} 9000 120 70 tbd 8	LF2000-G3-940-04 1) 2)		9000	120	70			

¹⁾ Modules perfectly matched to OSRAM OPTOTRONIC® LED drivers (see relevant table) / For current photometric data and important safety, installation and application information, go to www.osram.com/led-systems / All the technical parameters apply to the entire module. In view of the complex manufacturing process for injini-entiting dodes the specified typical values for the technical LED parameters are merely statistical values that on the cessarily correspond to the actual technical parameters of an individual product; individual products, may vary from the typical values.
2) In development, data preliminary / Available from summer 2016 (planned)

Product features

- Flexible and cuttable LED strip
- Luminous flux: up to 2,000 lm/m
- Module efficacy: up to 147 lm/W
- Dimmable
- Fine White (3 steps MacAdam)

Product benefits

- Large selection of light colors
- Great design freedom thanks to flexibility and cuttability of module
- Simple mounting and connection
- Toolless connection with the optional CONNECTsystem

- Easy mounting on many smooth surfaces thanks to self-adhesive tape at the back
- High luminous flux
- Extraordinary design and high-quality materials

Areas of application

- Architectural lighting
- Cove lighting
- Ceiling integration

- Simplified connection with optional matching CONNECTsystem
- Quick installation with optional SLIM TRACK System
- Perfectly matched to OPTOTRONIC® 24 V LED drivers







Product name	GTIN (EAN)	V	W	W METER	K		Im METER
LF1200-G3-820-09 1) 2)	4052899953055	24	93.3	10.4	2000	white	1000
LF1200-G3-824-09 1) 2)	4052899953062	24	93.3	10.4	2400	white	1200
LF1200-G3-827-09 1) 2)	4052899953079	24	77.8	8.6	2700	white	1200
LF1200-G3-830-09 1) 2)	4052899953086	24	77.8	8.6	3000	white	1200
LF1200-G3-840-09 1) 2)	4052899953093	24	70.8	7.9	4000	white	1200
LF1200-G3-850-09 1) 2)	4052899953291	24	70.8	7.9	5000	white	1200
LF1200-G3-865-09 1) 2)	4052899953314	24	70.8	7.9	6500	white	1200
LF1200-G3-927-09 1) 2)	4052899953321	24	93.3	10.4	2700	white	1100
LF1200-G3-930-09 1) 2)	4052899953338	24	93.3	10.4	3000	white	1200
LF1200-G3-940-09 1) 2)	4052899953345	24	87.3	9.7	4000	white	1200
LF1200-G3-SW30-09 1) 2)	4052899964044	24	tbd	tbd	3000	white	1200
LF1200-G3-SW40-09 1) 2)	4052899964051	24	tbd	tbd	4000	white	1200
Product name		Im MODULE		METER		4	
			120	METER 70	A+	8	
name		MODULE		METER			
name LF1200-G3-820-09 1) 2)		9000	120	70	A+	8	
name LF1200-G3-820-09 ^{1) 2)} LF1200-G3-824-09 ^{1) 2)}		9000 10800	120 120	70 70	A+ A+	8	
name LF1200-G3-820-09 ^{1) 2)} LF1200-G3-824-09 ^{1) 2)} LF1200-G3-827-09 ^{1) 2)}		9000 10800 10800	120 120 120	70 70 70	A+ A+ A++	8 8 8	
name LF1200-G3-820-09 ^{1) 2)} LF1200-G3-824-09 ^{1) 2)} LF1200-G3-827-09 ^{1) 2)} LF1200-G3-827-09 ^{1) 2)} LF1200-G3-830-09 ^{1) 2)}		9000 10800 10800 10800	120 120 120 120	70 70 70 70 70	A+ A+ A++ A++	8 8 8 8	
name LF1200-G3-820-09 ^{1) 2)} LF1200-G3-824-09 ^{1) 2)} LF1200-G3-827-09 ^{1) 2)} LF1200-G3-830-09 ^{1) 2)} LF1200-G3-840-09 ^{1) 2)}		9000 10800 10800 10800 10800	120 120 120 120 120	70 70 70 70 70 70	A+ A+ A++ A++ A++	8 8 8 8 8	
name LF1200-G3-820-09 ^{1) 2)} LF1200-G3-824-09 ^{1) 2)} LF1200-G3-827-09 ^{1) 2)} LF1200-G3-830-09 ^{1) 2)} LF1200-G3-840-09 ^{1) 2)} LF1200-G3-840-09 ^{1) 2)} LF1200-G3-850-09 ^{1) 2)}		9000 10800 10800 10800 10800 10800	120 120 120 120 120 120	70 70 70 70 70 70 70	A+ A+ A++ A++ A++	8 8 8 8 8 8	
name LF1200-G3-820-09 ^{1) 2)} LF1200-G3-824-09 ^{1) 2)} LF1200-G3-827-09 ^{1) 2)} LF1200-G3-830-09 ^{1) 2)} LF1200-G3-840-09 ^{1) 2)} LF1200-G3-840-09 ^{1) 2)} LF1200-G3-850-09 ^{1) 2)} LF1200-G3-850-09 ^{1) 2)}		9000 10800 10800 10800 10800 10800 10800	120 120 120 120 120 120 120	70 70 70 70 70 70 70 70 70 70 70	A+ A+ A++ A++ A++ A++	8 8 8 8 8 8	
name LF1200-G3-820-09 ^{1) 2)} LF1200-G3-824-09 ^{1) 2)} LF1200-G3-827-09 ^{1) 2)} LF1200-G3-830-09 ^{1) 2)} LF1200-G3-840-09 ^{1) 2)} LF1200-G3-850-09 ^{1) 2)} LF1200-G3-850-09 ^{1) 2)} LF1200-G3-865-09 ^{1) 2)} LF1200-G3-927-09 ^{1) 2)}		9000 10800 10800 10800 10800 10800 10800 10800 9897	120 120 120 120 120 120 120 120 120	70 70 70 70 70 70 70 70 70 70 70 70 70	A+ A++ A++ A++ A++ A++ A++	8 8 8 8 8 8 8	
name LF1200-G3-820-09 ^{1) 2)} LF1200-G3-824-09 ^{1) 2)} LF1200-G3-827-09 ^{1) 2)} LF1200-G3-830-09 ^{1) 2)} LF1200-G3-840-09 ^{1) 2)} LF1200-G3-850-09 ^{1) 2)} LF1200-G3-865-09 ^{1) 2)} LF1200-G3-97-09 ^{1) 2)} LF1200-G3-97-09 ^{1) 2)} LF1200-G3-930-09 ^{1) 2)}		9000 10800 10800 10800 10800 10800 10800 9897 10800	120 120 120 120 120 120 120 120 120 120	70 70 70 70 70 70 70 70 70 70 70 70 70	A+ A+ A++ A++ A++ A++ A++ A++ A++ A++ A	8 8 8 8 8 8 8 8 8	

¹⁾ Modules perfectly matched to OSRAM OPTOTRONIC® LED drivers (see relevant table) / For current photometric data and important safety installation and application information go to www.osram.com/led-systems / All the technical parameters apply to the entire module. In view of the complex manufacturing process for injuft-entiting diodes the specified typical values for the technical LED parameters are merely statistical values that to not necessarily correspond to the actual technical parameters of an individual product; individual products, may vary from the

Product features

- Flexible and cuttable LED strip
- Luminous flux: up to 1,200 lm/m
- Module efficacy: up to 152 lm/W
- Dimmable
- Fine White (3 steps MacAdam)

Product benefits

- Large selection of light colors
- Great design freedom thanks to flexibility and cuttability of module
- Simple mounting and connection
- Toolless connection with the optional CONNECTsystem
- Easy mounting on many smooth surfaces thanks to self-adhesive tape at the back
- Extraordinary design and high-quality materials

Areas of application

- Architectural lighting
- Cove lighting
- Ceiling integration
- Wall integration

- Simplified connection with optional matching CONNECTsystem
- Quick installation with optional SLIM TRACK System
- Perfectly matched to OPTOTRONIC® 24 V LED drivers



typical values.
2) In development data preliminary / Available from summer 2016 (planned)





Product name	GTIN (EAN)	V	W	W METER	K		<u>Im</u>
LF800S-G3-824-10 1) 2)	4052899953109	24	89	8.9	2400	white	800
LF800S-G3-827-10 1) 2)	4052899953116	24	89	8.9	2700	white	800
LF800S-G3-830-10 1) 2)	4052899953123	24	89	8.9	3000	white	800
LF800S-G3-840-10 1) 2)	4052899953130	24	96	9.6	4000	white	850
LF800S-G3-850-10 1) 2)	4052899953147	24	89	8.9	5000	white	850
LF800S-G3-865-10 1) 2)	4052899953154	24	89	8.9	6500	white	850
Product name		Im MODULE		METER			
			120	120	A+	8	
name		MODULE					
name LF800S-G3-824-10 1) 2)		8000	120	120	A+	8	
name LF800S-G3-824-10 ^{1) 2)} LF800S-G3-827-10 ^{1) 2)}		8000 8000	120 120	120 120	A+ A+	8 8	
name LF800S-G3-824-10 ^{1) 2)} LF800S-G3-827-10 ^{1) 2)} LF800S-G3-830-10 ^{1) 2)}		8000 8000 8000	120 120 120	120 120 120	A+ A+ A+	8 8	

¹⁾ Modules perfectly matched to OSRAM OPTOTRONIC® LED drivers (see relevant table) / For current photometric data and important safety, installation and application information, go to www.osam.com/led-ysphams / All the technical parameters apply to the entire module. In view of the complex manufacturing process for light-entiting diodes, the specified byteat values for www.osam.com/led-ysphams or merely statistical values that do not necessarily correspond to the actual technical parameters or an individual product, individual products may vary from the horizon translation.

Product features

- Flexible and cuttable LED strip
- Luminous flux: up to 850 lm/m
- Module efficacy: up to 96 lm/W
- Dimmable
- Fine White (3 steps MacAdam)

Product benefits

- Great design freedom thanks to flexibility and cuttability of module
- Simple mounting and connection
- Toolless connection with the optional CONNECTsystem
- Easy mounting on many smooth surfaces thanks to self-adhesive tape at the back
- Extraordinary design and high-quality materials
- Very small LED spacing

Areas of application

- Architectural lighting
- Cove lighting
- Signage, advertising and lettering
- Edge lighting
- Ceiling integration
- Wall integration
- Hand rail lighting
- Machine lighting

- Simplified connection with optional matching
- CONNECTsystem
- Quick installation with optional SLIM TRACK System
- Perfectly matched to OPTOTRONIC® 24 V LED drivers



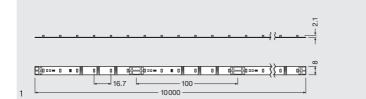


In development, data preliminary / Available from summer 2016 (planned)

GTIN (EAN)

Flexible LED modules for professional and industrial applications







				METER			METER
LF400-G3-824-10 1) 2)	4052899965218	24	45	4.5	2400	white	415
LF400-G3-827-10 1) 2)	4052899953178	24	45	4.5	2700	white	415
LF400-G3-830-10 1) 2)	4052899953185	24	45	4.5	3000	white	415
LF400-G3-840-10 1) 2)	4052899953192	24	45	4.5	4000	white	415
LF400-G3-850-10 1) 2)	4052899953208	24	41	4.1	5000	white	400
LF400-G3-865-10 1) 2)	4052899953215	24	41	4.1	6500	white	400
Product name		Im MODULE		METER		4	Q No.
			120	METER 60	A++	8	
name		MODULE					
name LF400-G3-824-10 1) 2)		4150	120	60	A++	8	
name LF400-G3-824-10 1) 2) LF400-G3-827-10 1) 2)		4150 4150	120 120	60 60	A++ A++	8	

¹⁾ Modules perfectly matched to OSRAM OPTOTRONIC® LED drivers (see relevant table) / For current photometric data and important safely, installation and application information, go to www.osram.com/led-systems / All the technical parameters apply to the entire module. In view of the complex manufacturing process for light-emitting diodes, the specified typical values for the technical LED parameters are merely statistical values that do not necessarily correspond to the actual technical parameters of an individual product; individual products may vary from the

120

4000

Product features

LF400-G3-865-10 1) 2)

- Flexible and cuttable LED strip
- Luminous flux: up to 415 lm/m
- Module efficacy: up to 98 lm/W
- Dimmable

Product

name

- Fine White (3 steps MacAdam)

Product benefits

- Very long for seamless bands of light
- Great design freedom thanks to flexibility and cuttability of module
- Simple mounting and connection
- Toolless connection with the optional CONNECTsystem
- Easy mounting on many smooth surfaces thanks to self-adhesive tape at the back
- Extraordinary design and high-quality materials

Areas of application

60

Architectural lighting

W

Κ

- Cove lighting
- Decorative applications
- Wall integration
- Hand rail lighting
- Orientation lightingMachine lighting

Equipment / Accessories

 Simplified connection with optional matching CONNECTsystem

A++

8

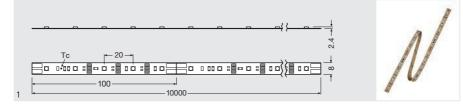
- Quick installation with optional SLIM TRACK System
- Perfectly matched to OPTOTRONIC® 24 V LED drivers



In development, data preliminary / Available from summer 2016 (planned)

LINEARlight FLEX® ADVANCED 400 Monochrome G3 Flexible LED modules for professional and industrial applications





Product name	GTIN (EAN)	V	W	W	λ	
LF400M-G3-BL-10 1) 2)	4052899965225	24	72	7.2	467	blue
LF400M-G3-GR-10 1) 2)	4052899965232	24	49	4.9	525	green
LF400M-G3-RE-10 1) 2)	4052899965249	24	83	8.3	625	red
LF400M-G3-YE-10 1) 2)	4052899965256	24	83	8.3	587	yellow
LF400M-G3-0R-10 1) 2)	4052899965263	24	83	8.3	602	orange
Product name	Im METER	Im MODULE	ß	METER	4	No.
	Im METER 80	Im MODULE 800	120	METER 50	8	
name	METER	MODULE				
name LF400M-G3-BL-10 1) 2)	METER 80	MODULE 800	120	50	8	
name LF400M-G3-BL-10 ^{1) 2)} LF400M-G3-GR-10 ^{1) 2)}	80 180	800 1800	120 120	50 50	8 8	

¹⁾ Modules perfectly matched to OSRAM OPTOTRONIC" LED drivers (see relevant table) / For current photometric data and important safety, installation and application information, go to www.osram.com/led-systems / All the technical parameters apply to the entire module. In view of the complex manufacturing process for injeft-entiting diodes, the specified typical values for the technical LD parameters are merely statistical values that do not necessarily correspond to the actual technical parameters of an individual product, individual products, may vary from the

Product features

- Flexible and cuttable LED strip
- Dimmable

Product benefits

- Very long for seamless bands of light
- Great design freedom thanks to flexibility and cuttability of module
- Simple mounting and connection
- Toolless connection with the optional CONNECTsystem
- Easy mounting on many smooth surfaces thanks to self-adhesive tape at the back
- Extraordinary design and high-quality materials

Areas of application

- Architectural lighting
- Signage, advertising and lettering
- Decorative applications
- Wall integration
- Orientation lighting
- Machine lighting

- Simplified connection with optional matching CONNECTsystem
- Quick installation with optional SLIM TRACK System
- Perfectly matched to OPTOTRONIC® 24 V LED drivers



In development, data preliminary / Available from summer 2016 (planned)

GTIN (EAN)





lm

LF200-G3-824-10 1) 2)	4052899965270	24	tbd	tbd	2400	white	220
LF200-G3-827-10 1) 2)	4052899953222	24	tbd	tbd	2700	white	205
LF200-G3-830-10 1) 2)	4052899953239	24	tbd	tbd	3000	white	220
LF200-G3-840-10 1) 2)	4052899953246	24	tbd	tbd	4000	white	240
LF200-G3-865-10 1) 2)	4052899953253	24	tbd	tbd	6500	white	220
Product name		Im MODULE		METER		4	
LF200-G3-824-10 1) 2)		2200	120	50	tbd	8	
LF200-G3-827-10 1) 2)		2050	120	50	tbd	8	
LF200-G3-830-10 1) 2)		2200	120	50	tbd	8	
LF200-G3-840-10 1) 2)		2400	120	50	tbd	8	
LI 200 03 040 10		2400	120	50	ιυu	0	

w

120

2200

In development, data preliminary / Available from autumn 2016 (planned)

Product features

LF200-G3-865-10 1) 2)

- Flexible and cuttable LED strip
- Luminous flux: up to 240 lm/m
- Dimmable

Product

name

- Fine White (3 steps MacAdam)

Product benefits

- Very long for seamless bands of light
- Great design freedom thanks to flexibility and cuttability of module
- Simple mounting and connection
- Toolless connection with the optional CONNECTsystem
- Easy mounting on many smooth surfaces thanks to self-adhesive tape at the back
- Extraordinary design and high-quality materials

Areas of application

50

- Architectural lighting
- Signage, advertising and lettering
- Decorative applications
- Wall integration
- Orientation lighting
- Machine lighting

Equipment / Accessories

 Simplified connection with optional matching CONNECTsystem

tbd

8

K

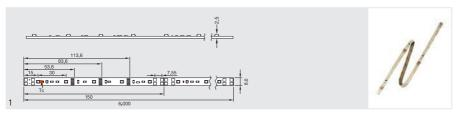
- Quick installation with optional SLIM TRACK System
- Perfectly matched to OPTOTRONIC® 24 V LED drivers



¹⁾ Modules perfectly matched to OSRAM OPTOTRONIC" LED drivers (see relevant table) / For current photometric data and important safety, installation and application information, go to work seems of the complex manufacturing process for sight-entiting droses, the specified typical values for work of the complex manufacturing process for sight-entiting droses, the specified typical values for work of the complex manufacturing process for sight-entities of an individual product, individual products may vary from the typical values.

LINEARlight FLEX® ECO 200 Monochrome G3 Flexible LED modules for professional and industrial applications





Product name	GTIN (EAN)	V	W	W	λ	
LF200M-G3-BL-06 1) 2)	4052899965287	24	24.5	4.1	470	blue
LF200M-G3-RE-06 1) 2)	4052899965294	24	36	6	625	red
LF200M-G3-GR-06 1) 2)	4052899965300	24	24.5	4.1	525	green
LF200M-G3-YE-06 1) 2)	4052899965317	24	36	6	587	yellow
Product name	Im METER	Im MODULE		METER	a	No.
LF200M-G3-BL-06 1) 2)	40	240	120	33	8	1
LF200M-G3-RE-06 1) 2)	80	480	120	33	8	1
LF200M-G3-GR-06 1) 2)	120	720	120	33	8	1
LF200M-G3-YE-06 1) 2)	75	450	120	33	8	1

¹⁾ Modules perfectly matched to OSRAM OPTOTRONIC® LED drivers (see relevant table) / For current photometric data and important safety, installation and application information, go to www.osram.com/led-yestems /Alf the lectinical parameters apply to the entire module. In view of the complex manufacturing process for injeft-entiting diodes, the specified typical values for the technical LED parameters are merely statistical values that do not necessarily correspond to the actual technical parameters of an individual product, individual products, may vary from the typical values.

2) In development, data preliminary / Available from summer 2016 (planned)

Product features

- Flexible and cuttable LED strip
- Dimmable

Product benefits

- Great design freedom thanks to flexibility and cuttability of module
- Simple mounting and connection
- Toolless connection with the optional CONNECTsystem
- Easy mounting on many smooth surfaces thanks to self-adhesive tape at the back
- Extraordinary design and high-quality materials

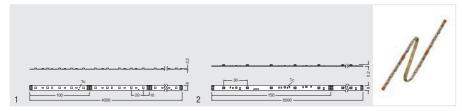
Areas of application

- Architectural lighting
- Signage, advertising and lettering
- Decorative applications
- Wall integration
- Orientation lighting
- Machine lighting

- Simplified connection with optional matching CONNECTsystem
- Quick installation with optional SLIM TRACK System
- Perfectly matched to OPTOTRONIC® 24 V LED drivers







name	,	V	W	METER	$\lfloor \lambda \rfloor$	
LF400C-G3-RGB-04 1) 2)	4052899965324	24	72	18.0	625/525/467	RGB
LF200C-G3-RGB-06 1) 2)	4052899965331	24	39	6.5	625/525/467	RGB
Product name	Im METER	<u>Im</u>	ß	METER	3	Q No.
LF400C-G3-RGB-04 1) 2)	420	1680	120	50	8	1
LF200C-G3-RGB-06 1) 2)	180	1080	120	33	8	2

...

1/

Product features

 Flexible and splittable LED strip with inline multichip RGB LEDs

GTIN (EAN)

Dimmable

Product

Product benefits

- Great design freedom thanks to flexibility and cuttability of module
- Simple mounting and connection
- Toolless connection with the optional CONNECTsystem
- Easy mounting on many smooth surfaces thanks to self-adhesive tape at the back
- Extraordinary design and high-quality materials

Areas of application

- Architectural lighting
- Cove lighting
- Signage, advertising and lettering

14/

- Decorative applications
- Wall integration
- Orientation lighting
- Machine lighting

- Simplified connection with optional matching CONNECTsystem
- Quick installation with optional SLIM TRACK System
- Perfectly matched to OPTOTRONIC® 24 V LED drivers



¹⁾ Modules perfectly matched to OSRAM OPTOTRONIC® LED drivers (see relevant table) / For current photometric data and important safety, installation and application information, go to www.osram.com/led-systems / All the technical parameters apply to the entire module. In view of the complex manufacturing process for light entitling diodes, the specified typical values for the technical LED parameters are merely statistical values that do not necessarily correspond to the actual technical parameters of an individual product, individual products may vary from the typical values.

2) In development, data preliminary / Available from summer 2016 (planned)





Product name	GTIN (EAN)	٧	W	W	K		<u>lm</u>
LF4000TW-G3-82765-02 1) 2)	4052899953260	24	87.4	41.6	2700-6500	tunable white	3800
LF3000TW-G3-82765-03 1) 2)	4052899953277	24	89.9	30.0	2700-6500	tunable white	3000
LF2000TW-G3-82765-04 1) 2)	4052899953284	24	83.2	18.5	2700-6500	tunable white	2000
LF1200TW-G3-82765-09 1) 2)	4052899953161	24	84.6	9.4	2700-6500	tunable white	1200
Product name		Im MODULE		METER		a	
			120	METER 160	₽ ©	8	
name		MODULE					
name LF4000TW-G3-82765-02 ^{1) 2)}		7980	120	160	A+	8	

¹⁾ Modules perfectly matched to OSRAM OPTOTRONIC® LED drivers (see relevant table) / For current photometric data and important safety, installation and application information, go to www.osram.com/led-systems / All the technical parameters apply to the entire module. In view of the complex manufacturing process for injective-multing diodes, the specified typical values for the technical LED parameters are merely statistical values that do not necessarily correspond to the actual technical parameters of an individual product, individual products may vary from the typical values.

2) In development, data preliminary / Available from summer 2016 (planned)

Product features

- Flexible and cuttable LED strip
- Luminous flux: up to 3,800 lm/m
- Module efficacy: up to 128 lm/W
- Dimmable
- Fine White (3.5 steps MacAdam)

Product benefits

- Great design freedom thanks to flexibility and cuttability of module
- Simple mounting and connection
- Toolless connection with the optional CONNECTsystem
- Easy mounting on many smooth surfaces thanks to self-adhesive tape at the back
- Extraordinary design and high-quality materials
- Very small LED spacing

Areas of application

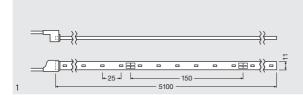
- Architectural lighting
- Cove lighting
- Decorative applications
- Ceiling integration
- Wall integration

- Simplified connection with optional matching CONNECTsystem
- Quick installation with optional SLIM TRACK System
- Perfectly matched to OPTOTRONIC® 24 V LED drivers



LINEARlight FLEX® Protect POWER 1400 G3 Flexible LED modules for professional and industrial applications







Product name	GTIN (EAN)	V	W	W METER	K		<u>Im</u>
LFP1400-G3-827-05 1) 2)	4052899965348	24	79	16	2700	white	1250
LFP1400-G3-830-05 1) 2)	4052899953307	24	79	16	3000	white	1250
LFP1400-G3-835-05 1) 2)	4052899372771	24	71	14	3500	white	1350
LFP1400-G3-842-05 1) 2)	4052899372795	24	71	14	4200	white	1400
LFP1400-G3-860-05 1) 2)	4052899372818	24	71	14	6000	white	1400
LFP1400-G3-899-05 1) 2)	4052899372832	24	71	14	10000	white	1400

Product name	Im MODULE		METER		4	Q No.
LFP1400-G3-827-05 1) 2)	6375	120	40	A+	8	1
LFP1400-G3-830-05 1) 2)	6375	120	40	A+	8	1
LFP1400-G3-835-05 1) 2)	6885	120	40	A+	8	1
LFP1400-G3-842-05 1) 2)	7140	120	40	A+	8	1
LFP1400-G3-860-05 1) 2)	7140	120	40	A+	8	1
LFP1400-G3-899-05 1) 2)	7140	120	40	A+	8	1

¹⁾ Modules perfectly matched to QSRAM @PTOTRONIC" LED drivers (see relevant table) / For current photometric data and important safety, installation and application information, go to www.osram.com/de-systems / All the technical parameters apply to the entries module. In view of the compiles manufacturing process for fight-entiting dides, the specified typical values for the technical LED parameters are merely statistical values that do not necessarily correspond to the actual technical parameters of an individual product; individual products may vary from the typical values.

In development, data preliminary / Available from summer 2016 (planned)

Product features

- Flexible and cuttable LED strip
- IP67-protected and suitable for outdoor use
- Luminous flux: up to 1,400 lm/m
- Module efficacy: up to 100 lm/W
- Dimmable
- Fine White (3.5 steps MacAdam)

Product benefits

- Great design freedom thanks to flexibility and cuttability of module
- Simple mounting and connection
- Toolless connection with the optional CONNECTsystem
- Easy mounting on many smooth surfaces thanks to self-adhesive tape at the back
- High-performance silicone for extremely long life and flexibility
- Simple connection thanks to premounted connectors
- Extraordinary design and high-quality materials

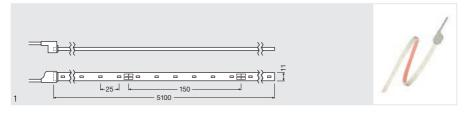
Areas of application

- Architectural lighting
- Cove lighting
- Facade accent lighting
- Suitable for outdoor use

- Simplified connection with optional matching CONNECTsystem
- Quick installation with optional SLIM TRACK System
- Perfectly matched to OPTOTRONIC® 24 V LED drivers







Product name	GTIN (EAN)	V	W	W	K		<u>lm</u>
LFP800X-G3-827-05 1) 2)	4052899965355	24	39	8	2700	white	700
LFP400X-G3-827-05 1) 2)	4052899965362	24	19	4	2700	white	350
Product name		Im		METER		6	Q No.
LFP800X-G3-827-05 1) 2)		3570	120	40	A+	8	1
LFP400X-G3-827-05 1) 2)		1785	120	40	A++	8	1
1) Modules perfectly matched to OSRAM (DETATRANIC® LED drivers (see re	lovant table) / For	current photometric	data and important o	afaty inetallation an	d application inform	ation on to

Modules perfectly matched to OSRAM OPTOTRONIC® LED drivers (see relevant table). For current photometric data and important safety, installation and application information, go to www.osram.com/led-systems / All the technical parameters apply to the entire module. In view of the complex manufacturing process for light-emitting diodes, the specified bytical values for the technical LED parameters are merely statistical values that do not necessarily correspond to the actual technical parameters of an individual product, individual products may vary from the typical values.

2) In development, data preliminary / Available from summer 2016 (planned)

Product features

- Flexible and cuttable LED strip
- IP67-protected and suitable for outdoor use
- Luminous flux: up to 350 & 700 lm/m
- Module efficacy: up to 92 lm/W
- Dimmable
- Fine White (3.5 steps MacAdam)

Product benefits

- Great design freedom thanks to flexibility and cuttability of module
- Simple mounting and connection
- Toolless connection with the optional CONNECTsystem
- Easy mounting on many smooth surfaces thanks to self-adhesive tape at the back
- High-performance silicone for extremely long life and flexibility
- Simple connection thanks to premounted connectors
- Extraordinary design and high-quality materials

Areas of application

- Architectural lighting
- Cove lighting
- Decorative applications
- Wall integration
- Facade accent lighting
- Suitable for outdoor use

- Simplified connection with optional matching **CONNECTsystem**
- Quick installation with optional SLIM TRACK System
- Perfectly matched to OPTOTRONIC® 24 V LED drivers







Product name	GTIN (EAN)	٧	W	W METER	K		lm METER
LFP800S-G3-830-10 1) 2)	4052899953352	24	83	8.3	3000	white	760
LFP800S-G3-840-10 1) 2)	4052899953369	24	83	8.3	4000	white	760
LFP800S-G3-856-10 1) 2)	4052899953376	24	91	9.1	5600	white	820
LFP800S-G3-880-10 1) 2)	4052899953383	24	83	8.3	8000	white	820
Product name		Im	ß	METER	B. 4	4	
			120	METER 120	A+	8	
name		MODULE					
name LFP800S-G3-830-10 ¹⁾²⁾		7600	120	120	A+	8	

¹⁾ Modules perfectly matched to OSRAM OPTOTRONIC® LED drivers (see relevant table) / For current photometric data and important safety, installation and application information, go to www.osram.com/led-yestems /Alf the lectinical parameters apply to the entire module. In view of the complex manufacturing process for injeft-entiting diodes, the specified typical values for the technical LED parameters are merely statistical values that do not necessarily correspond to the actual technical parameters of an individual product, individual products, may vary from the typical values.

2) In development, data preliminary / Available from summer 2016 (planned)

Product features

- Flexible and cuttable LED strip
- IP67-protected and suitable for outdoor use
- Luminous flux: up to 820 lm/m
- Module efficacy: up to 99 lm/W
- Dimmable
- Fine White (3.5 steps MacAdam)

Product benefits

- Great design freedom thanks to flexibility and cuttability of module
- Simple mounting and connection
- Toolless connection with the optional CONNECTsystem
- Easy mounting on many smooth surfaces thanks to self-adhesive tape at the back
- High-performance silicone for extremely long life and flexibility
- Simple connection thanks to premounted
- Extraordinary design and high-quality materials
- Very small LED spacing

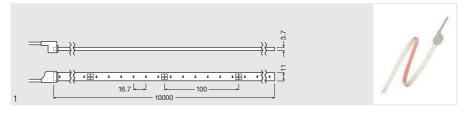
Areas of application

- Architectural lighting
- Cove lighting
- Signage, advertising and lettering
- Furniture integration
- Edge lighting
- Wall integration
- Hand rail lighting
- Facade accent lighting
- Suitable for outdoor use

- Simplified connection with optional matching CONNECTsystem
- Quick installation with optional SLIM TRACK System
- Perfectly matched to OPTOTRONIC[®] 24 V LED drivers







Product name	GTIN (EAN)	V	W	W	K		<u>Im</u>
LFP400-G3-830-10 1) 2)	4052899953390	24	42	4.2	3000	white	400
LFP400-G3-840-10 1) 2)	4052899953406	24	42	4.2	4000	white	400
LFP400-G3-880-10 1) 2)	4052899953413	24	42	4.2	8000	white	420
Product name		Im MODULE		METER		4	No.
			120	METER 60	A++	8	No.
name		MODULE					1 1
name LFP400-G3-830-10 1) 2)		4000	120	60	A++	8	1 1 1

¹⁾ Modules perfectly matched to QSRAM OPTOTRONIC® LED drivers (see relevant table) / For current photometric data and important safety, installation and application information, go to wow.orsm.com/del-systems./ All the technical parameters apply to the entire module. In view of the complex manufacturing process for light-enting diodes, the specified typical values for the technical LED parameters are merely statistical values that do not necessarily correspond to the actual technical parameters of an individual product; individual products may vary from the typical values.

2) In development, data preliminary / Available from summer 2016 (planned)

Product features

- Flexible and cuttable LED strip
- IP67-protected and suitable for outdoor use
- Luminous flux: up to 420 lm/m
- Module efficacy: up to 100 lm/W
- Dimmable
- Fine White (3.5 steps MacAdam)

Product benefits

- Great design freedom thanks to flexibility and cuttability of module
- Simple mounting and connection
- Toolless connection with the optional CONNECTsystem
- Easy mounting on many smooth surfaces thanks to self-adhesive tape at the back
- High-performance silicone for extremely long life and flexibility
- Simple connection thanks to premounted connectors
- Extraordinary design and high-quality materials

Areas of application

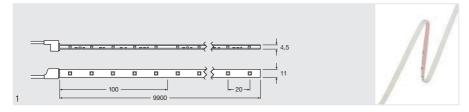
- Architectural lighting
- Cove lighting
- Decorative applications
- Furniture integration
- Wall integration
- Hand rail lighting
- Orientation lighting
- Facade accent lighting
- Suitable for outdoor use

- Simplified connection with optional matching CONNECTsystem
- Quick installation with optional SLIM TRACK System
- Perfectly matched to OPTOTRONIC® 24 V LED drivers









Product name	GTIN (EAN)	V	W	W	λ	
LFP400M-G3-BL-10 1) 2)	4052899953420	24	72	7.2	467	blue
Product name	Im METER	Im MODULE		METER	3	No.
LFP400M-G3-BL-10 1) 2)	80	800	120	50	8	1

¹⁾ Modules perfectly matched to OSRAM OPTOTRONIC® LED drivers (see relevant table) / For current photometric data and important safety, installation and application information, go to www.osram.com/led-systems / All the technical parameters apply to the entire module. In view of the complex manufacturing process for light entitling diodes, the specified typical values for the technical LDD parameters are merely statistical values that do not necessarily correspond to the actual technical parameters of an individual product, individual products may vary from the typical values.

2) In development, data preliminary / Available from summer 2016 (planned)

Product features

- Flexible and cuttable LED strip
- IP67-protected and suitable for outdoor use
- Dimmable

Product benefits

- Very long for seamless bands of light
- Great design freedom thanks to flexibility and cuttability of module
- Simple mounting and connection
- Toolless connection with the optional CONNECTsystem
- Easy mounting on many smooth surfaces thanks to self-adhesive tape at the back
- High-performance silicone for extremely long life and
- Simple connection thanks to premounted connectors
- Extraordinary design and high-quality materials

Areas of application

- Architectural lighting
- Signage, advertising and lettering
- Decorative applications
- Wall integration
- Orientation lighting
- Facade accent lighting
- Suitable for outdoor use

- Simplified connection with optional matching CONNECTsystem
- Quick installation with optional SLIM TRACK System.
- Perfectly matched to OPTOTRONIC® 24 V LED drivers







Product name	GTIN (EAN)	V	W	W METER	K		<u>Im</u>
LFP200-G3-830-10 1) 2)	4052899953475	24	tbd	tbd	3000	white	130
LFP200-G3-840-10 ¹⁾²⁾	4052899953482	24	tbd	tbd	4000	white	155
LFP200-G3-860-10 ¹⁾²⁾	4052899953499	24	tbd	tbd	6000	white	130
Product name		Im MODULE		METER		4	
LFP200-G3-830-10 1) 2)		1300	120	33	tbd	8	
LFP200-G3-840-10 1) 2)		1550	120	33	tbd	8	
LFP200-G3-860-10 1) 2)		1300	120	33	tbd	8	

¹⁾ Modules perfectly matched to OSRAM OPTOTRONIC® LED drivers (see relevant table) / For current photometric data and important safety, installation and application information, go to www.osam.com/led-yestems /Alf the leurical parameters apply to the entire module. In view of the complex manufacturing process for injint-entiring diodes, the specified typical values for the technical LED parameters are merely statistical values that do not necessarily correspond to the actual technical parameters of an individual product, individual products, may vary from the typical values.

2) In development, data preliminary / Available from autumn 2016 (planned)

Product features

- Flexible and cuttable LED strip
- IP67-protected and suitable for outdoor use
- Luminous flux: up to 155 lm/m
- Dimmable
- Fine White (3.5 steps MacAdam)

Product benefits

- Great design freedom thanks to flexibility and cuttability of module
- Simple mounting and connection
- Toolless connection with the optional CONNECTsystem
- Easy mounting on many smooth surfaces thanks to self-adhesive tape at the back
- High-performance silicone for extremely long life and
- Simple connection thanks to premounted connectors
- Extraordinary design and high-quality materials

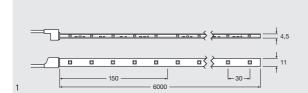
Areas of application

- Architectural lighting
- Signage, advertising and lettering
- Decorative applications
- Furniture integration
- Wall integration
- Orientation lighting
- Facade accent lighting
- Suitable for outdoor use

- Simplified connection with optional matching **CONNECTsystem**
- Quick installation with optional SLIM TRACK System
- Perfectly matched to OPTOTRONIC® 24 V LED







GTIN (EAN)



name		V	W	METER	λ	
LFP200M-G3-BL-06 1) 2)	4052899965379	24	24.5	4.1	467	blue
LFP200M-G3-RE-06 1) 2)	4052899965386	24	36	6	625	red
LFP200M-G3-GR-06 1) 2)	4052899965393	24	24.5	4.1	522	green
LFP200M-G3-YE-06 1) 2)	4052899965409	24	36	6	587	yellow
Product name	lm METER	Im MODULE		METER	7	No.
LFP200M-G3-BL-06 1) 2)	40	240	120	33	8	1
LFP200M-G3-RE-06 1) 2)	80	480	120	33	8	1
LFP200M-G3-GR-06 1) 2)	120	720	120	33	8	1
LFP200M-G3-YE-06 1) 2)	75	450	120	33	8	1

14/

W

Product features

- Flexible and cuttable LED strip
- IP67-protected and suitable for outdoor use
- Dimmable

Product

Product benefits

- Great design freedom thanks to flexibility and cuttability of module
- Simple mounting and connection
- Toolless connection with the optional CONNECTsystem
- Easy mounting on many smooth surfaces thanks to self-adhesive tape at the back
- High-performance silicone for extremely long life and flexibility
- Simple connection thanks to premounted connectors
- Extraordinary design and high-quality materials

Areas of application

- Architectural lighting
- Signage, advertising and lettering

14/

- Decorative applications
- Wall integration
- Orientation lighting
- Facade accent lighting
- Suitable for outdoor use

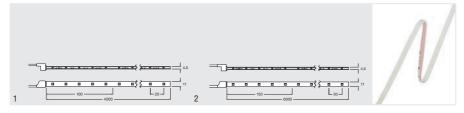
- Simplified connection with optional matching **CONNECTsystem**
- Quick installation with optional SLIM TRACK System
- Perfectly matched to OPTOTRONIC® 24 V LED drivers



¹⁾ Modules perfectly matched to OSRAM OPTOTRONIC® LED drivers (see relevant table) / For current photometric data and important safety, installation and application information, go to www.osram.com/led-yestems / All the technical parameters are payly to the entire module. In view of the complex manufacturing process for injut-entiting diodes, the specified typical values for the technical LED parameters are merely statistical values that do not necessarily correspond to the actual technical parameters of an individual product, individual products may vary from the typical values.

2) In development, data preliminary / Available from summer 2016 (planned)





Product name	GTIN (EAN)	٧	W	W	λ	
LFP400C-G3-RGB-04 1) 2)	4052899965416	24	18.0	72	625/525/467	RGB
LFP200C-G3-RGB-06 1) 2)	4052899965423	24	6.5	39	625/525/467	RGB
Product name	Im METER	Im MODULE		METER		₩ No.
LFP400C-G3-RGB-04 1) 2)	435	1740	120	50	8	1
LFP200C-G3-RGB-06 1) 2)	180	1080	120	33	8	2

¹⁾ Modules perfectly matched to OSRAM OPTOTRONIC® LED drivers (see relevant table) / For current photometric data and important safety, installation and application information, go to www.osram.com/led-systems / All the technical parameters apply to the entire module. In view of the complex manufacturing process for light entitling diodes, the specified typical values for the technical LED parameters are merely statistical values that do not necessarily correspond to the actual technical parameters of an individual product, individual products may vary from the typical values.

2) In development, data preliminary / Available from summer 2016 (planned)

Product features

- Flexible and splittable LED strip with inline multichip RGB LEDs
- IP67-protected and suitable for outdoor use
- Dimmable

Product benefits

- Great design freedom thanks to flexibility and cuttability of module
- Simple mounting and connection
- Toolless connection with the optional CONNECTsystem
- Easy mounting on many smooth surfaces thanks to self-adhesive tape at the back
- High-performance silicone for extremely long life and flexibility
- Simple connection thanks to premounted connectors
- Extraordinary design and high-quality materials

Areas of application

- Architectural lighting
- Cove lighting
- Signage, advertising and lettering
- Decorative applications
- Wall integration
- Orientation lighting
- Facade accent lighting
- Suitable for outdoor use

- Simplified connection with optional matching **CONNECTsystem**
- Quick installation with optional SLIM TRACK System
- Perfectly matched to OPTOTRONIC® 24 V LED drivers





GTIN (EAN)



lm



LFD400T-G1-824-06 1) 2)	4052899953505	24	50.4	8.4	2400	white	450
LFD400T-G1-827-06 1) 2)	4052899953512	24	50.4	8.4	2700	white	450
LFD400T-G1-830-06 1) 2)	4052899953529	24	50.4	8.4	3000	white	450
LFD400T-G1-840-06 1) 2)	4052899953536	24	50.4	8.4	4000	white	450
LFD400T-G1-865-06 1) 2)	4052899953543	24	50.4	8.4	6500	white	450
Product name		Im MODULE		4			
		1m MODULE 2400	A	4			
name		MODULE					
name LFD400T-G1-824-06 ^{1) 2)}		2400	A	8			

¹⁾ Modules perfectly matched to OSRAM OPTOTRONIC" LED drivers (see relevant table) / For current photometric data and important safety, installation and application information, go to work seems of the complex manufacturing process for sight-entiting droses, the specified typical values for work and the complex manufacturing process for sight-entiting droses, the specified typical values for work and the specified specified values for work and the specified specified values for which approaches are merely statistical values that do not necessarily correspond to the actual behindle parameters of an individual product, individual products, may vary from the values.

2400

Product features

LFD400T-G1-865-06 1) 2)

- Flexible and cuttable LED strip
- Diffused light output without visible LED dots
- Luminous flux: up to 450 lm/m
- Dimmable

Product

name

- Fine White (3.5 steps MacAdam)

Product benefits

- Diffused light for best design integration
- Simple mounting and connection
- Toolless connection with the optional CONNECTsystem
- High-performance silicone for extremely long life and flexibility
- Extraordinary design and high-quality materials

Areas of application

- Architectural lighting
- Signage, advertising and lettering

K

- Decorative applications
- Furniture integration
- Ceiling integration
- Wall integration
- Hand rail lighting
- Orientation lighting
- Facade accent lightingSuitable for outdoor use

- Simplified connection with optional matching CONNECTsystem
- Quick installation with optional SLIM TRACK System
- Perfectly matched to OPTOTRONIC[®] 24 V LED drivers

In development, data preliminary / Available from autumn 2016 (planned)



Product name	GTIN (EAN)	٧	W	W METER		lm METER
LFD400MT-G1-BL-06 1) 2)	4052899953550	24	51.8	8.6	blue	60
LFD400MT-G1-GR-06 1) 2)	4052899953567	24	51.8	8.6	green	290
LFD400MT-G1-RE-06 1) 2)	4052899953574	24	51.8	8.6	red	240
LFD400MT-G1-YE-06 1) 2)	4052899953581	24	51.8	8.6	yellow	160
LFD400MT-G1-0R-06 1) 2)	4052899953598	24	51.8	8.6	orange	190
Product name		<u>Im</u>	a			

name	Im MODULE	
LFD400MT-G1-BL-06 1) 2)	360	8
LFD400MT-G1-GR-06 1) 2)	1740	8
LFD400MT-G1-RE-06 1) 2)	1440	8
LFD400MT-G1-YE-06 1) 2)	960	8
LFD400MT-G1-0R-06 1) 2)	1140	8
1) Modules perfectly matched to OSRAM OPTOTRONIC® LED drivers (see rele	evant table) / For current	photometric data and important safety, installation and application information, go to

¹⁾ Modules perfectly matched to USRAM 0PTOTRONIC" LED drivers (see relevant table) / For current photometric data and important sately, installation and application information, go to www.osram.com/de-systems / All the technical parameters apply to the entire module. In view of the complex manufacturing process for light-entiting dodes, the specified typical values for the technical LED parameters are merely statistical values that do not necessarily correspond to the actual technical parameters of an individual product; individual products may vary from the typical values.

2) In development, data preliminary / Available from autumn 2016 (planned)

Product features

- Flexible and cuttable LED strip
- Diffused light output without visible LED dots
- Dimmable

Product benefits

- Diffused light for best design integration
- Simple mounting and connection
- Toolless connection with the optional CONNECTsystem
- High-performance silicone for extremely long life and flexibility
- Extraordinary design and high-quality materials

Areas of application

- Architectural lighting
- Signage, advertising and lettering
- Decorative applications
- Furniture integration
- Ceiling integration
- Wall integration
- Orientation lighting
- Facade accent lighting
 Suitable for outdoor use

- Simplified connection with optional matching CONNECTsystem
- Quick installation with optional SLIM TRACK System
- Perfectly matched to OPTOTRONIC® 24 V LED drivers





GTIN (EAN)



lm



LFD400S-G1-824-06 1) 2)	4052899953604	24	50.4	8.4	2400	white	450
LFD400S-G1-827-06 1) 2)	4052899953611	24	50.4	8.4	2700	white	450
LFD400S-G1-830-06 1) 2)	4052899953628	24	50.4	8.4	3000	white	450
LFD400S-G1-840-06 1) 2)	4052899953635	24	50.4	8.4	4000	white	450
LFD400S-G1-865-06 1) 2)	4052899953642	24	50.4	8.4	6500	white	450
Product name		Im MODULE		4			
LFD400S-G1-824-06 1) 2)		2700	Α	8			
LFD400S-G1-827-06 1) 2)		2700	Α	8			
LFD400S-G1-830-06 1) 2)		2700	Α	8			
LFD400S-G1-840-06 1) 2)		2700	Α	8			

¹⁾ Modules perfectly matched to OSRAM OPTOTRONIC® LED drivers (see relevant table) / For current photometric data and important safety, installation and application information, go to www.osram.com/led-systems / All the technical parameters apply to the entire module. In view of the complex manufacturing process for light-emitting diodes, the specified typical values for the technical LED parameters are merely statistical values that do not necessarily correspond to the actual technical parameters of an individual product, individual products may vary from the typical values.

2700

In development, data preliminary / Available from autumn 2016 (planned)

Product features

LFD400S-G1-865-06 1) 2)

- Flexible and cuttable LED strip
- Diffused light output without visible LED dots
- Luminous flux: up to 450 lm/m
- Dimmable

Product

name

- Fine White (3.5 steps MacAdam)

Product benefits

- Diffused light for best design integration
- Simple mounting and connection
- Toolless connection with the optional CONNECTsystem
- High-performance silicone for extremely long life and flexibility
- Extraordinary design and high-quality materials

Areas of application

- Architectural lighting
- Signage, advertising and lettering

K

- Decorative applications
- Furniture integration
- Ceiling integration
- Wall integration
- Hand rail lighting
- Orientation lightingFacade accent lighting
- Suitable for outdoor use

- Simplified connection with optional matching CONNECTsystem
- Quick installation with optional SLIM TRACK System
- Perfectly matched to OPTOTRONIC[®] 24 V LED drivers





Product name	GTIN (EAN)	٧	W	W		Im METER
LFD400MS-G1-BL-06 1) 2)	4052899953659	24	51.8	8.6	blue	60
LFD400MS-G1-GR-06 1) 2)	4052899953666	24	51.8	8.6	green	290
LFD400MS-G1-RE-06 1) 2)	4052899953673	24	51.8	8.6	red	240
LFD400MS-G1-YE-06 1) 2)	4052899953680	24	51.8	8.6	yellow	160
LFD400MS-G1-0R-06 1) 2)	4052899953697	24	51.8	8.6	orange	190
Product name		<u>Im</u>	4			

name	MODULE	
LFD400MS-G1-BL-06 1) 2)	360	8
LFD400MS-G1-GR-06 1) 2)	1740	8
LFD400MS-G1-RE-06 1) 2)	1440	8
LFD400MS-G1-YE-06 1) 2)	960	8
LFD400MS-G1-0R-06 1) 2)	1140	8
1) Modules perfectly matched to OSRAM OPTOTRONIC® LED drivers (see releva	int table) / For current ph	notometric data and important safety, installation and application information, go to

I modules periculy industried obstant for 10 Horizon. Etcl univers (see relevant caught in current photometric data and important sately). It is included in an adjustment of the work of the committee of the seed of the see

In development, data preliminary / Available from autumn 2016 (planned)

Product features

- Flexible and cuttable LED strip
- Diffused light output without visible LED dots
- Dimmable

Product benefits

- Diffused light for best design integration
- Simple mounting and connection
- Toolless connection with the optional CONNECTsystem
- High-performance silicone for extremely long life and flexibility
- Extraordinary design and high-quality materials

Areas of application

- Architectural lighting
- Signage, advertising and lettering
- Decorative applications
- Furniture integration
- Ceiling integration
- Wall integration
- Orientation lighting
- Facade accent lighting
- Suitable for outdoor use

- Simplified connection with optional matching CONNECTsystem
- Quick installation with optional SLIM TRACK System
- Perfectly matched to OPTOTRONIC® 24 V LED drivers





Product

VF1500-G1-827-051)

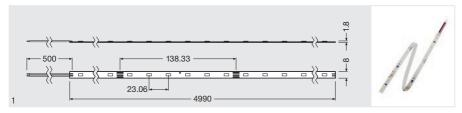
name

LED modules for semi-professional applications

GTIN (EAN)

4052899316546





٧

24

VF1500-G1-830-05 ¹⁾	40528993	16560	24	83.5	16.7	3000	White
VF1500-G1-840-051)	40528993	16584	24	83.5	16.7	4000	White
VF1500-G1-865-051)	40528993	16607	24	83.5	16.7	6500	White
Product name	Im METER	Im.		METER	B 43	4	No.
VF1500-G1-827-051)	1500	7500	120	44	A+	20	1
VF1500-G1-830-051)	1500	7500	120	44	A+	20	1
VF1500-G1-840-051)	1650	8250	120	44	A+	20	1
VF1500-G1-865-05 ¹⁾	1650	8250	120	44	A+	20	1

¹⁾ Modules perfectly matched to DSRAM OPTOTRONC® LED drivers (see relevant table) i For current photometric data and important safety, installation and application information, go to www.ossm.com/led-systems/All the technical parameters apply to the entire module. In view of the complex manufacturing process for light-emitting diodes, the specified by local values for the technical LED parameters are merely statistical values that do not necessarily correspond to the actual technical parameters of an individual product; individual products may vary from the

Product features

- Multiply cuttable LED strip with connectors (IP20)
- Available with light color: Warm White, Cool White
- Beam angle per module: 120°
- Dimmable

Product benefits

- Energy-saving, low-power, flexible LED strip
- Easy installation with track system

Areas of application

Hospitality

W

83.5

General illumination

W

16.7

K

2700

White

- Signage
- Architecture lighting
- Wall integration
- Display cabinet lighting



6.52

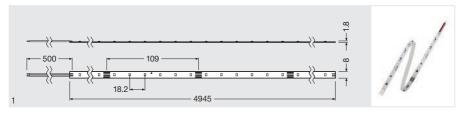


Droduct

LED modules for semi-professional applications

CTINI (EAN)





name	GIIN (EAN	1)	V	W	W METER	K	lm METER
VF900-G2-827-05 1)	40528993	16379	24	61.2	12.2	2700	950
VF900-G2-830-05 1)	40528993	16409	24	61.2	12.2	3000	950
VF900-G2-840-05 ¹⁾	40528993	16423	24	61.2	12.2	4000	1100
VF900-G2-865-05 1)	40528993	16447	24	61.2	12.2	6500	1100
Product name	Im MODULE	\triangle	METER	B G	7	No.	
	I m мориле 4750	1/\1	METER 54	A+	20		
name	MODULE				20 20		
name VF900-G2-827-05 ¹⁾	4750	120	54	A+			

¹⁾ Modules perfectly matched to OSRAM OPTOTRONIC® LED drivers (see relevant table) / For current photometric data and important safety, installation and application information, go to www.osram.com/led-vystems / All the lechnical parameters apply to the entire module. In view of the complex manufacturing process for injetificent-entiting diodes, the specified typical values for the technical LED parameters are merely statistical values that do not necessarily correspond to the actual technical parameters of an individual product, individual products may vary from the

Product features

- Multiply cuttable LED strip with connectors (IP20)
- Available with light color: Warm White, Cool White
- Beam angle per module: 120°
- Dimmable

Product benefits

- Energy-saving, low-power, flexible LED strip
- Easy installation with track system

Areas of application

- Hospitality
- Display cabinet lighting
- Signage
- Architecture lighting
- Wall integration



Product

VF600-G2-827-06 1)

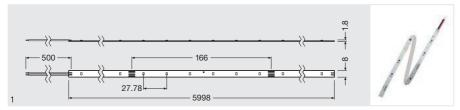
name

LED modules for semi-professional applications

GTIN (EAN)

4052899316706





٧

24

VF600-G2-830-06 1)	40528993	16720	24	46.0	7.7	3000	White
VF600-G2-840-06 1)	40528993	16744	24	46.0	7.7	4000	White
VF600-G2-865-06 1)	40528993	16768	24	46.0	7.7	6500	White
Product name	Im METER	Im		METER		4	No.
VF600-G2-827-061)	600	3600	120	36	A+	20	1
VF600-G2-830-06 1)	600	3600	120	36	A+	20	1
VF600-G2-840-06 1)	700	4200	120	36	A+	20	1
VF600-G2-865-061)	700	4200	120	36	A+	20	1

¹⁾ Modules perfectly matched to OSRAM DPTOTRONIC® LED drivers (see relevant table) / For current photometric data and important safety, installation and application information, go to www.osram.com/des-systems / All the technical aprameters apply to the entire module. In view of the complex manufacturing proase for [jult—mitting dides, the specified typical values for the technical LED parameters are merely statistical values that do not necessarily correspond to the actual technical parameters of an individual product; individual products may vary from the typical values.

Product features

- Multiply cuttable LED strip with connectors (IP20)
- Available with light color: Warm White, Cool White
- Beam angle per module: 120°
- Dimmable

Product benefits

- Energy-saving, low-power, flexible LED strip
- Easy installation with track system

Areas of application

Hospitality

W

46.0

Display cabinet lighting

W

7.7

K

2700

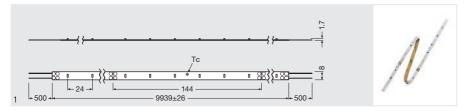
White

- Signage
- Architecture lighting
- Wall integration



LED modules for semi-professional applications





Product name	GTIN (EAI	N)	٧	W	W METER	K		I m
VFEG1-FLX-300-827 1)	40528990	85176	24	41.40	4.2	2700	White	300
VFEG1-FLX-300-830 1)	40528990	85275	24	41.40	4.2	3000	White	330
VFEG1-FLX-300-865 1)	40528990	85350	24	41.40	4.2	6000	White	340
Product name	Im MODULE	\triangle	METER		7	No.		
VFEG1-FLX-300-827 1)	3000	120	42	A+	8	1		
VFEG1-FLX-300-830 1)	3300	120	42	A+	8	1		
VFEG1-FLX-300-865 1)	3400	120	42	A+	8	1		

1) Modules perfectly matched to OSRAM OPTOTRONIC® LED drivers (see relevant table) / For current photometric data and important safely, installation and application information, go to wow oran convolled-systems / All the technical parameters apply to the entire module, in view of the complex manufacturing process for light-entiting diodes, the specified hybrical values for the technical LED parameters are merely statistical values that do not necessarily correspond to the actual technical parameters of an individual product; individual products may vary from the broited values.

Product features

- Luminous flux: up to 340 lm/m
- Module efficacy: up to 80 lm/W
- Self-cooling
- High color consistency: 4 SDCM

Product benefits

- Prewired LED strip for quick mounting
- Easy mounting on many smooth surfaces thanks to self-adhesive tape at the back
- Energy-saving thanks to high luminous efficacy
- Good light output due to homogeneous LED distance and high color consistency

Areas of application

- Hospitality
- Cove lighting
- Under-cabinet lighting

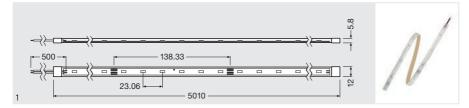
- VALUE Flex Track
- SLIMCONNECTsystem FLEX



LED modules for semi-professional applications

GTIN (EAN)





VFP1300-G1-827-051)	40528993	6621	24	83.5	16.7	2700	White
VFP1300-G1-830-051)	40528993	6645	24	83.5	16.7	3000	White
VFP1300-G1-840-051)	40528993	6669	24	83.5	16.7	4000	White
VFP1300-G1-865-051)	40528993	6683	24	83.5	16.7	6500	White
Product name	Im METER	I m	ß	METER	B 4	4	No.
VFP1300-G1-827-051)	1300	6500	120	44	Α	20	1
VFP1300-G1-830-051)	1300	6500	120	44	Α	20	1
VFP1300-G1-840-051)	1400	7000	120	44	A+	20	1
VFP1300-G1-865-051)	1400	7000	120	44	A+	20	1

¹⁾ Modules perfectly matched to OSRAM OPTOTRONIC® LED drivers (see relevant table) / For current photometric data and important safety, installation and application information, go to www.osram.com/led-systems / All the technical parameters apply to the entire module. In view of the complex manufacturing process for injinit-entiting diodes, the specified typical values for the technical LD parameters are merely statistical values that do not necessarily correspond to the actual technical parameters of an individual product, individual products, may vary from the

Product features

Product

name

- Multiply cuttable LED strip with connectors (IP54)
- Available with light color: Warm White, Cool White
- Beam angle per module: 120°
- Type of protection: IP66
- Matches with SLIMCONNECTsystem FLEX IP54
- Type of protection: IP54 (when connected with SLIMCONNECTsystem FLEX IP54)
- Dimmable

Product benefits

- Energy-saving, low-power, flexible LED strip
- Easy installation with track system

Areas of application

Hospitality

W

- General illumination

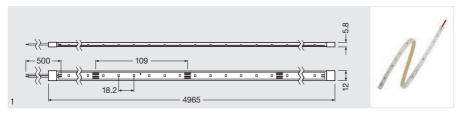
W

Κ

- Signage
- Architecture lighting
- Wall integration



VALUE Flex Protect 900 LED modules for semi-professional applications



Product name	GTIN (EAN	I)	V	W	W	K	Im METER
VFP900-G2-827-051)	40528993	16461	24	61.2	12.2	2700	850
VFP900-G2-830-05 1)	40528993	16485	24	61.2	12.2	3000	850
VFP900-G2-840-05 1)	40528993	16508	24	61.2	12.2	4000	900
VFP900-G2-865-05 ¹⁾	40528993	16522	24	61.2	12.2	6500	900
Product name	Im MODULE		METER	B 4	4	No.	
VFP900-G2-827-05 1)	4250	120	54	Α	20	1	
VFP900-G2-830-051)	4250	120	54	Α	20	1	
VFP900-G2-840-05 ¹⁾	4500	120	54	A+	20	1	
VFP900-G2-865-05 1)	4500	120	54	A+	20	1	

¹⁾ Modules perfectly matched to OSRAM OPTOTRONIC® LED drivers (see relevant table) / For current photometric data and important safety, installation and application information, go to www.osram.com/led-vystems / All the lechnical parameters apply to the entire module. In view of the complex manufacturing process for injetificent-entiting diodes, the specified typical values for the technical LED parameters are merely statistical values that do not necessarily correspond to the actual technical parameters of an individual product, individual products may vary from the

Product features

- Multiply cuttable LED strip with connectors (IP54)
- Available with light color: Warm White, Cool White
- Beam angle per module: 120°
- Type of protection: IP66
- Matches with SLIMCONNECTsystem FLEX IP54
- Type of protection: IP54 (when connected with SLIMCONNECTsystem FLEX IP54)
- Dimmable

Product benefits


- Energy-saving, low-power, flexible LED strip
- Easy installation with track system

Areas of application

- Hospitality
- Display cabinet lighting
- Signage
- Architecture lighting
- Wall integration

GTIN (EAN)





VFP600-G2-827-06 ¹⁾	40528993	16782	24	46.0	7.7	2700	White
VFP600-G2-830-061)	40528993	16829	24	46.0	7.7	3000	White
VFP600-G2-840-061)	40528993	16805	24	46.0	7.7	4000	White
VFP600-G2-865-061)	40528993	16843	24	46.0	7.7	6500	White
Product name	lm METER	Im MODULE	ß	METER		3	No.
VFP600-G2-827-061)	575	3450	120	36	A+	20	1
VFP600-G2-830-06 1)	575	3450	120	36	A+	20	1
VFP600-G2-840-061)	600	3600	120	36	A+	20	1
VFP600-G2-865-06 1)	600	3600	120	36	A+	20	1

¹⁾ Modules perfectly matched to OSRAM OPTOTRONIC® LED drivers (see relevant table) / For current photometric data and important safety, installation and application information, go to www.osram.com/led-vystems / All the lechnical parameters apply to the entire module. In view of the complex manufacturing process for injetificent-entiting diodes, the specified typical values for the technical LED parameters are merely statistical values that do not necessarily correspond to the actual technical parameters of an individual product, individual products may vary from the

Product features

Product

name

- Multiply cuttable LED strip with connectors (IP54)
- Available with light color: Warm White, Cool White
- Beam angle per module: 120°
- Type of protection: IP66
- Matches with SLIMCONNECTsystem FLEX IP54
- Type of protection: IP54 (when connected with SLIMCONNECTsystem FLEX IP54)
- Dimmable

Product benefits

- Energy-saving, low-power, flexible LED strip
- Easy installation with track system

Areas of application

Hospitality

W

- Display cabinet lighting

W

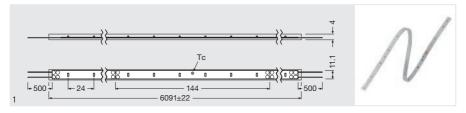
Κ

- Signage
- Architecture lighting
- Wall integration



LED modules for semi-professional applications





GTIN (EAN)	V	W	W METER	K		<u>Im</u>
4052899084971	24	25.20	4.2	3000	White	250
4052899085077	24	25.20	4.2	6000	White	280
Im MODULE	METER		4	Q No.		
1500 120	42	A+	8	1		
1680 120	42	A+	8	1		
	4052899084971 4052899085077 Im MODULE 1500 120	4052899084971 24 4052899085077 24 Image: Control of the control	4052899084971 24 25.20 4052899085077 24 25.20 Image: Control of the control of	4052899084971 24 25.20 4.2 4052899085077 24 25.20 4.2 Image: Control of the con	4052899084971 24 25.20 4.2 3000 4052899085077 24 25.20 4.2 6000 Image: Control of the control	4052899084971 24 25.20 4.2 3000 White 4052899085077 24 25.20 4.2 6000 White 1500 120 42 A+ 8 1

¹⁾ Modules perfectly matched to OSRAM PTOTRONIC® LED drivers (see relevant table) / For current photometric data and important safety, installation and application information, go to wewcorson comflet-systems / All the technical parameters apply to the entire module, in view of the complex manufacturing process for light-emitting diodes, the specified bytical values for the technical LED parameters are merely statistical values that do not necessarily correspond to the actual technical parameters of an individual product, individual products may very from the product values.

Product features

- Type of protection: IP66
- Self-cooling
- Luminous flux: up to 280 lm/m
- Low profile: 4 mm
- High color consistency: 4 SDCM
- Multi-cuttable LED strip
- Matches with SLIMCONNECTsystem FLEX IP54
- Type of protection: IP54 (when connected with SLIMCONNECTsystem FLEX IP54)

Product benefits

- Easy mounting on many smooth surfaces thanks to self-adhesive tape at the back
- Lighter, slimmer and brighter compared to predecessor thanks to lower profile

Areas of application

- Wet or damp areas
- Path lighting
- Architecture lighting
- Wall integration

- VALUE Flex Track IP
- SLIMCONNECTsystem FLEX IP54 connector





PRODUCT FAMILIES	CONNECTING SYSTEMS		
LF POWER 3000 +	Power feeder (connector)	LF-2PIN Flex SC	4008321832436
LF POWER 2000	Power feeder (connector)	LF-2PIN 1M Flex SC	4052899087743
LF POWER 1200	Board-to-board connector	LF-CONN Flex SC	4008321832467
LF ADVANCED 800 SHORTPITCH	Flat cable	LF-WIRE-30 FLEX SC	4008321875587
LF ADVANCED 400 LF ADVANCED 400 MONOCHROME LF ECO 200 LF ECO 200 MONOCHROME	Flat cable	LF-WIRE-150 FLEX SC	4008321875563
	Not for LF400M:		
El 200 200 montoument	Power feeder (connector)	LF-2PIN FLEX	4008321955326
	Only for LF400 & LF400M:		
	Installation accessory	LF-2TERM FLEX	4008321955357
+			
LF 400 COLORMIX	Power feeder (connector)	LF-4PIN Flex SC	4052899904835
	Power feeder (connector)	LF-4PIN 1M Flex SC	4052899087767
	Board-to-board connector	LF-CONN Flex SC	4008321832467
	Flat cable	LF-WIRE-30 FLEX SC	4008321875587
	Flat cable	LF-WIRE-150 FLEX SC	4008321875563
+			
LF 200 COLORMIX	Power feeder (connector)	LF-4PIN	4008321514585
	Board-to-board connector	LF-CONN-10 FLEX	4008321955333
	Board-to-board connector	LF-CONN-150 FLEX	4008321955340
+			
VF POWER 1500	Power feeder (connector)	LF-2PIN Flex SC	4008321832436
VF POWER 900	Power feeder (connector)	LF-2PIN 1M Flex SC	4052899087743
VF ADVANCED 600	Board-to-board connector	LF-CONN Flex SC	4008321832467
VF ECO 300	Flat cable	LF-WIRE-30 FLEX SC	4008321875587
	Flat cable	LF-WIRE-150 FLEX SC	4008321875563

+ Combinable with all above-mentioned modules

MOUNTING SYSTEMS

Aluminum profile	LF-LTS-2100 SLIM TRACK	4008321978981
Mounting bracket	LF-LTS-MB MOUNTING BRACKET	4008321979025
High diffused cover	LF-LTS-COVER-DIFFUSE	4008321979001
Endcap for high diffused cover	LF-LTS-ENDCAP	4052899387591
Clear cover	LF-LTS COVER C (CLEAR)	4008321790187
Low diffused cover	LF-LTS COVER S (SHORTPITCH-DIFF)	4008321790200
Aluminum profile without cover	VF-TR1000	4008321867636
Aluminum profile without cover	VI-TR1000	4008321893789

PRODUCT FAMILIES	CONNECTING SYSTEMS			
LFP POWER 1400	Power feeder (connector)	LF-2PIN IP67 LP	4052899125711	
LFP ADVANCED 400/800 X	Board-to-board connector	LF-2CONN IP67 LP	4052899125735	
LFP ADVANCED 800 SHORTPITCH	Silicone endcap	LF-ENDCAP IP67 LP	4052899902565	
LFP ADVANCED 400				
	Not for LF800S:			
	Power feeder (connector)	4008321841902		
	Board-to-board connector	LF-CONN Flex SC	4008321832467	
	Silicone cap	LF-B00T Flex IP SC	4008321841926	
+				
LFP ADVANCED 400 MONOCHROME	Power feeder (connector)	LF-2PIN PROTECT	4008321977069	
LFP ECO 200	Board-to-board connector LF-2CONN PROTECT		4008321977083	
LFP ECO 200 MONOCHROME	Silicone endcap	LF-ENDCAP PROTECT	4008321977106	
+				
LF 200 COLORMIX	Power feeder (connector)	LF-4PIN	4008321514585	
	Board-to-board connector	LF-CONN-10 FLEX	4008321955333	
	Board-to-board connector	LF-CONN-150 FLEX	4008321955340	
+				
LFP 200/400 COLORMIX	Power feeder (connector)	LF-4PIN PROTECT	4008321977076	
	Board-to-board connector	LF-4CONN PROTECT	4008321977090	
	Silicone endcap	LF-ENDCAP PROTECT	4008321977106	
+				
VFP POWER 1300	Power feeder (connector)	LF-2PIN Flex IP SC	4008321841902	
VFP POWER 900	Board-to-board connector	LF-CONN Flex SC	4008321832467	
VFP ADVANCED 600 VFP ECO 300	Silicone cap	LF-B00T Flex IP SC	4008321841926	

+ Combinable with all above-mentioned modules

MOUNTING SYSTEMS

Silicone clip fixture	LF-CLIP FIXTURE PROTECT	4008321644749
Aluminum profile	LF-LTS-2100 SLIM TRACK	4008321978981
Mounting bracket	LF-LTS-MB MOUNTING BRACKET	4008321979025
High diffused cover	LF-LTS-COVER-DIFFUSE	4008321979001
Endcap for high diffused cover	LF-LTS-ENDCAP	4008321979049
Clear cover	LF-LTS COVER C (CLEAR)	4008321790187
Low diffused cover	LF-LTS COVER S (SHORTPITCH-DIFF)	4008321790200
Aluminum profile without cover	VI-TR1000	4008321893789

Other

CONNECTING SYSTEMS MOUNTING SYSTEMS

Remark:

Please check online for most current overview www.ledvance.com/flex

LF POWER TUNABLE WHITE LFD ADVANCED 400 TOP LFD ADVANCED 400 MONOCHROME TOP LFD ADVANCED 400 SIDE LFD ADVANCED 400 MONOCHROME SIDE

Accessories for flexible LED modules





SLIM TRACK System


Product name	GTIN (EAN)	h [mm]	[mm]	b [mm]	4	No.
LF-LTS-2100	4008321978981	9	2100	15	40	1
LF-LTS-MB	4008321979025	4	35	16	280	2
LF-LTS-COVER-CLEAR	4008321790187	5	2100	18	40	3
LF-LTS-COVER-SHORTPITCH	4008321790200	10	2100	18	40	4
LF-LTS-COVER-DIFF	4008321979001	24	2100	18	40	5
LF-LTS-ENDCAP	4052899387591	8	20	20	160	6

VALUE TRACK System

Product name	GTIN (EAN)	h [mm]	[mm]	b [mm]	4	No.
VF-TR1000	4008321867636	8	1000	23	20	7
VI-TR1000	4008321893789	2.5	1000	12	20	8

Find the matching accessory for a module in the accessory matrix.

Accessories for flexible LED modules



SLIMCONNECTsystem Flex

Product name	GTIN (EAN)	h [mm]	I [mm]	b [mm]	Cable length	a	No.
LF-2PIN FLEX SC	4008321832436	4	9	9	500	250	1
LF-2PIN 1M Flex SC	4052899087743	4	9	9	1000	250	1
LF-CONN FLEX SC	4008321832467	4	9	9	-	250	4
LF-WIRE-30 FLEX SC	4008321875587	-	30	8	-	10000	6
LF-WIRE-150 FLEX SC	4008321875563	-	150	8	-	5000	6

SLIMCONNECTsystem FLEX (for LF05CA2 modules)

Product name	GTIN (EAN)	h [mm]	[mm]	b [mm]	Cable length	7	No.
LF-4PIN FLEX SC	4052899904835	4	9	9	500	250	2
LF-4PIN 1M Flex SC	4052899087767	4	9	9	1000	250	2
LF-CONN FLEX SC	4008321832467	4	9	9	-	250	4
LF-WIRE-30 FLEX SC	4008321875587	-	30	8	-	10000	6
LF-WIRE-150 FLEX SC	4008321875563	-	150	8	-	5000	6

SLIMCONNECTsystem FLEX IP54

Product name	GTIN (EAN)	h [mm]	[mm]	b [mm]	Cable length	4	No.
LF-2PIN FLEX IP SC	4008321841902	8	30	16	500	250	3
LF-CONN FLEX SC	4008321832467	4	9	9	-	250	4
LF-CONN FLEX IP SC	4008321841926	8	30	16	-	250	5

Find the matching accessory for a module in the accessory matrix.



Accessories for flexible LED modules





CONNECTsystem **FLEX**

Product name	GTIN (EAN)	h [mm]	I [mm]	b [mm]	Cable length	4	No.
LF-2PIN FLEX	4008321955326	6	13	14	500	100	1
LF-CONN-10 FLEX	4008321955333	5	13	13	100	200	3
LF-CONN-150 FLEX	4008321955340	5	13	13	150	100	3
LF-2TERM FLEX	4008321955357	6	16	14	-	200	4

CONNECTsystem FLEX (for LF05CE modules)

Product name	GTIN (EAN)	h [mm]	[mm]	b [mm]	Cable length	a	No.
LF-4PIN FLEX	4008321514585	5	13	13	500	100	2
LF-CONN-10 FLEX	4008321955333	5	13	13	100	200	3
LF-CONN-150 FLEX	4008321955340	5	13	13	150	100	3

CONNECTsystem IP67 LP

Product name	GTIN (EAN)	h [mm]	I [mm]	b [mm]	Cable length	4	No.
LF-ENDCAP IP67 LP	4052899902565	7	14	10	-	100	5
LF-2PIN IP67 LP	4052899125711	13	30	20	500	50	6
LF-2CONN IP67 LP	4052899125735	13	30	20	180	50	7
LF-CLIP-FIXTURE PROTECT	4008321644749	6	27	6	-	500	8



CONNECTsystem IP67

Product name	GTIN (EAN)	h [mm]	[mm]	b [mm]	Cable length	4	Q No.
LF-ENDCAP Protect	4008321977106	8	14	10	-	100	5
LF-2PIN Protect	4008321977069	13	30	20	500	50	6
LF-2CONN Protect	4008321977083	13	30	20	180	50	7
LF-CLIP-FIXTURE PROTECT	4008321644749	6	27	6	-	500	8

CONNECTsystem IP67 (for LF05CA-P & LF05CE-P modules)

Product name	GTIN (EAN)	h [mm]	I [mm]	b [mm]	Cable length		No.
LF-ENDCAP Protect	4008321977106	8	14	10	-	100	5
LF-4PIN Protect	4008321977076	13	30	20	500	50	6
LF-4CONN Protect	4008321977090	13	30	20	180	50	7
LF-CLIP-FIXTURE PROTECT	4008321644749	6	27	6	-	500	8

Find the matching accessory for a module in the accessory matrix.



Linear 24 V LED modules - Summary of portfolio

Linear 24 V LED modules

Within the 24 V LINEARlight family, rigid LED modules are ideal for a wide range of applications for homogeneous white and RGB lighting.

When it comes to reducing power and maintenance costs, LINEARlight modules with their compact dimensions, long lifespans and easy installation are the first choice for replacing standard light sources such as T5 or halogen lamps. The modules can be simply connected together without tools, to become seamless lighting strips without shadows. OSRAM provides efficient plug & play solutions with the complete modules. The design-oriented complete modules feature LEDs and integrated optics.

Both sides of the PCB have an integrated SMD plug connector for simple connections. The heat from the LEDs is dissipated via the aluminum casing.

The product range consists of various versions for white or colored RGB lighting. The modules are therefore ideal for both general and decorative lighting. OSRAM provides a comprehensive product range for complete lighting installations, including accessories and suitable 24 V OPTOTRONIC® LED drivers.

LINEARlight family 24 V

- Portfolio consists of products for decorative light to general illumination
- Seamless light without shadowing
- Fine white binning (3-step MacAdam ellipse)
- Dimmable (PWM)
- Lifespan: up to 50,000 h
- Various optics available
- VDE-certified



24 V LINEARlight module

LED module with integrated SMD plug connectors

- Luminous flux: up to 2,250 lm/m
- Efficiency: up to 93 Im/W Can be expanded with optional accessories to create individual complete modules



24 V LINEARlight complete module

LED module with integrated SMD plug connectors and suitable optics and heat sink

- Luminous flux: up to 2,050 lm/m
- Self-cooling via attractive aluminum profile

White modules 830/840

	Power input	0T8 200-240/24	0T20 (S) 200-40/24	0T50 200-240/24	0T75 200-240/24	OTi DALI 75 220-240/24
LINEARlight POWER	7.8 W	1 module	1-2 modules	1-5 modules	1-6 modules	1-6 modules
LINEARlight Advanced	4.6 W	1 module	1-3 modules	1–8 modules	1-10 modules	1-10 modules

RGB modules

RGB	Power input	OT EASY 60 200-240/24	OT EASY 80 200-240/24
LINEARlight POWER Colormix	19.1 W	3 modules	3–4 modules
LINEARlight Advanced Colormix	10.1 W	4–6 modules	4–8 modules

Accessories

■ = Combination optic	ons between rigid LINEARlight modules a	nd accessories	LINEARlight POWER modules (LR21P)	LINEARIight ADVANCED modules (LR14A)	LINEARIight Colormix modules (LR18CP, LR28CA, LR28CE)	LINEARIIght complete modules (POWER, ADVANCED, Colornix)
Plug	LR-4PIN-500	4008321971852				
Connector	LR-4CONN-250	4008321994400				
Connector	LR-4CONN-45	4008321971814				
Aluminum rail	LT-280	4008321975973				
Aluminum rail	LT-560	4008321975997				
End cap	LT-ENDCAP-G2	4052899076358				
Mounting clip	LD-MB	4008321225672	•			
Lens support	0TR-280-LR21P	4008321976062				
Lens support	OTR-280-LR14A/E/LR28CA	4008321994448				
Optics	0PLR1x1-20X50	4008321976048	•			
Optics	0PLR1x1-30	4008321976000	•			
Optics	0PLR1x1-70	4008321976024				





Product name	GTIN (EAN)		V	W	K		lm
LR21P-W2F-840 1)	400832197	1494	24	8	4000	White	630
LR21P-W2F-830 1)	400832197	1470	24	8	3000	White	630
Product name				4	No.		
LR21P-W2F-840 1)	21	120	A+	8	1		
LR21P-W2F-830 ¹⁾	21	120	A+	8	1		

¹⁾ Modules perfectly matched to OSRAM O"PTOTRONIC" LED drivers (see relevant table) / For current photometric data and important safety, installation and application information, go to www.osram.com/led-re-intilling diodes, the specified typical values for the learning and the properties of including producing the relevant properties of an individual producing with which all producing many vary from the

- Metal core board equipped with 21 LEDs
- Luminous flux comparable with T5 HE fluorescent lamps
- Luminous flux: up to 2,250 lm/m
- Integrated SMD plug connector (male/female) on both sides of the PCB
- Color rendering index R_a: typ. 85
- Dimmable
- Up to six modules can be operated on one LED driver
- Compatible with LINEARlight ADVANCED and ECO

Product benefits

- Consistent white light (Standard Deviation of Color Matching SDCM: ≤ 3)
- Modules can be easily joined together to make seamless strip lighting
- Low maintenance costs thanks to a lifetime of up to 50,000 h (L70/B50) (temperature at $T_c = 65$ °C)
- Simple fixing thanks to mounting holes

Areas of application

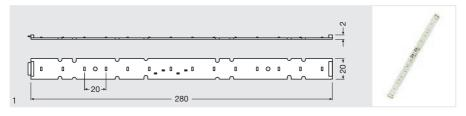
- Coving
- Shelf and cupboard lighting
- General illumination

- CONNECTsystem LR
- Expandable via optional accessories to create an individual complete module



LINEARlight ADVANCED Professional LED modules





Product name	GTIN (EAN)		V	W	K		lm
LR14A-W2F-830 1)	400832197840	0	24	4.70	3000	White	400
LR14A-W2F-840 ¹⁾	400832197153	1	24	4.70	4000	White	400
Product name		ß		4	No.		
LR14A-W2F-830 1)	14	120	A+	8	1		
LR14A-W2F-840 1)	14	120	A+	8	1		

¹⁾ Modules perfectly matched to OSRAM OPTOTRONIC® LED drivers (see relevant table) / For current photometric data and important safety, installation and application information, go to www.osram.comiled-systems / All the technical parameters apply to the entire module. In view of the complex manufacturing process for sight-entiting diodes, the specified typical values for the technical LED parameters are merely statistical values that do not necessarily correspond to the actual technical parameters of an individual product, individual products may vary from the

Product features

- Metal core board equipped with 14 LEDs
- Luminous flux comparable with T5 fluorescent lamps (8 W, 13 W)
- Luminous flux: 1,400 lm/m
- Integrated SMD plug connector (male/female) on both sides of the PCB
- Color rendering index R_a: typ. 85
- Dimmable
- Up to ten modules can be operated on one LED driver
- Compatible with LINEARlight POWER and ECO

Product benefits

- Consistent white light (Standard Deviation of Color Matching SDCM: ≤ 3)
- Modules can be easily joined together to make seamless strip lighting
- Simple fixing thanks to mounting holes
- Low maintenance costs thanks to a lifetime of up to 50,000 h (L70/B50) (temperature at $T_c = 65$ °C)

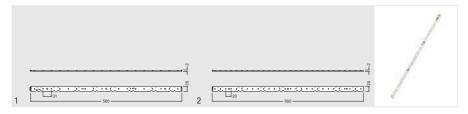
Areas of application

- Coving
- Shelf and cupboard lighting

- CONNECTsystem LR
- Expandable via optional accessories to create an individual complete module







GTIN (EAN)

name		V	VV			
LR18CP 1)	4008321971593	24	19.10	RGB	616 / 531 / 46	68
LR18CP 1)	4052899248984	24	19.10	RGB	616 / 531 / 46	68
LR18CP 1)	4052899249028	24	19.10	RGB	616 / 531 / 46	68
LR28CA 1)	4008321978547	24	10.10	RGB	649 / 530 / 46	69
Product name	lm	0		4		
namo		٧	/ (No.	
LR18CP 1)	246 / 481 / 794 / 67	18	150	8	No. 1	
	246 / 481 / 794 / 67 246 / 481 / 794 / 67		150 150		1 1	
LR18CP 1)		18		8	1 1 1	_

V

Product features

Product

- Module equipped with 18 LEDs (LR18CP, LR18CE) or 28 LEDs (LR28CA)
- Multichip RGB LEDs (LR28CA, LR18CE)
- Individual RGB LEDs (LR18CP)
- Integrated SMD plug connector (male/female) on both sides of the PCB

Product benefits

- The modules are compatible with each other
- Modules can be easily joined together to make seamless strip lighting
- Simple fixing thanks to mounting holes
- Low maintenance costs thanks to a lifetime of up to 50,000 h (L70/B50) (temperature at $T_c = 65 \text{ °C}$)

Areas of application

W

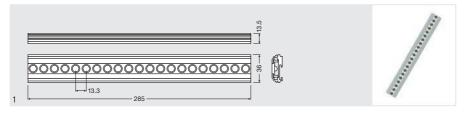
- Restaurants
- Architainment
- Shops
- Mood lighting and wallwashing (LR18CP)
- Effect lighting (LR28CA)
- Background lighting (LR18CE, see accessories)

- CONNECTsystem LR
- Expandable via optional accessories to create an individual complete module



¹⁾ Modules perfectly matched to OSRAM 0°TOTRONIC® LED drivers (see relevant table) / For current photometric data and important safety, installation and application information, go to www.xorsm.com/led-re-mitting diodes, the specified typical values for the technical EED parameters are merely statistical values that do not necessarily correspond to the actual EED parameters are merely statistical values that do not necessarily correspond to the actual Etchnical parameters of an individual product, individual products may vary from the

LINEARlight POWER Overall Module Professional LED modules



Product name	GTIN (EAN)		V	W	K		lm
LR21P-W2F-830-L301)	40083219716	30	24	7.80	3000	White	570
LR21P-W2F-830-L70 1)	40083219787	07	24	7.80	3000	White	570
LR21P-W2F-840-L30 ¹⁾	40083219716	54	24	7.80	4000	White	570
LR21P-W2F-840-L70 1)	40083219787	21	24	7.80	4000	White	570
Product name		ß		7	No.		
LR21P-W2F-830-L301)	21	30	Α	8	1		
LR21P-W2F-830-L70 ¹⁾	21	70	Α	8	1		
LR21P-W2F-840-L30 ¹⁾	21	30	Α	8	1		
LR21P-W2F-840-L70 1)	21	70	Α	8	1		

¹⁾ Modules perfectly matched to DSRAM OPTOTRONC® LED drivers (see relevant table) i For current photometric data and important safety, installation and application information, go to www.ossm.com/led-systems/All the technical parameters apply to the entire module. In view of the complex manufacturing process for light-emitting diodes, the specified by local values for the technical LED parameters are merely statistical values that do not necessarily correspond to the actual technical parameters of an individual product; individual products may vary from the

Product features

- Design-oriented complete module with 21 LEDs and integrated optics
- Luminous flux: up to 2,050 lm/m
- Color rendering index Ra: typ. 85
- Dimmable
- Up to six modules can be operated on one LED driver
- Compatible with LINEARlight ADVANCED and ECO Overall Module

Product benefits

- Very flat construction height: 13 mm
- Adequate heat removal thanks to aluminum housing
- Modules can be easily joined together to make seamless strip lighting
- Low maintenance costs thanks to a lifetime of up to 50,000 h (L70/B50) (temperature at $T_c = 65~^{\circ}\text{C}$)

Areas of application

- Cove lighting
- Shelf and cupboard lighting
- General illumination

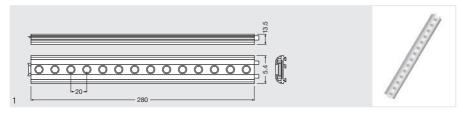
- CONNECTsystem LR
- Mounting brackets LD-MB
- LT-ENDCAP-G2



LINEARlight ADVANCED Overall Module Professional LED modules

GTIN (EAN)





				_				
LR14A-W2F-830-L30 1)	40083219716	78	24		4.70	3000	White	350
LR14A-W2F-830-L70 1)	40083219784	24	24		4.70	3000	White	350
LR14A-W2F-840-L30 1)	40083219716	92	24		4.70	4000	White	350
LR14A-W2F-840-L70 1)	40083219784	48	24		4.70	4000	White	350
Product name		\triangle			4	No.		
LR14A-W2F-830-L301)	14	30		A+	8	1		
LR14A-W2F-830-L70 1)	14	70		A+	8	1		
LR14A-W2F-840-L30 1)	14	30		A+	8	1		
I D144 M/2E 940 I 701)	1/	70		۸.	0	1		

v

Product features

Product

name

- Design-oriented complete module with 14 LEDs and integrated optics
- Luminous flux comparable with T5 fluorescent lamps (8 W, 13 W)
- Luminous flux: up to 1,250 lm/m
- Color rendering index R_a: typ. 85
- Dimmable
- Up to ten modules can be operated on one LED driver
- Compatible with LINEARlight POWER and ECO Overall Module

Product benefits

- Very flat construction height: 13 mm
- Adequate heat removal thanks to aluminum housing
- Modules can be easily joined together to make seamless strip lighting
- Low maintenance costs thanks to a lifetime of up to 50,000 h (L70/B50) (temperature at T_c = 65 °C)

Areas of application

- Cove lighting

l w l

K

- Shelf and cupboard lighting


- CONNECTsystem LR
- Mounting brackets LD-MB
- LT-ENDCAP-G2



¹⁾ Modules perfectly matched to OSRAM 0PTOTRONC® LED drivers (see relevant table) / For current photometric data and important safety, installation and application information, go to www.osram.com/led-systems / All the technical parameters apply to the entire module. In view of the complex manufacturing process for light-entiting diodes, the specified typical values for the learning LED parameters are merely statistical values that do not necessarily correspond to the actual Exchinical parameters of an individual products may vary from the

LINEARlight Colormix Overall Module Professional LED modules





Product name	GTIN (EAN)	٧	W		λ
LR18CP 560-L2050 1)	4008321971753	24	19.10	RGB	616 / 531 / 468
LR28CA 560-L2050 1)	4008321978561	24	10.10	RGB	640 / 530 / 620
Product name	Im		A	4	Q No.
LR18CP 560-L2050 1)	300 / 400 / 29 / 729	18	20° x 50	8	1
LR28CA 560-L2050 1)	126 / 202 / 50 / 378	28	20° x 50	8	2

¹⁾ Modules perfectly matched to OSRAM OPTOTRONIC® LED drivers (see relevant table) / For current photometric data and important safety, installation and application information, go to www.osram.comiled-systems / All the technical parameters apply to the entire module. In view of the complex manufacturing process for sight-entiting diodes, the specified typical values for the technical LED parameters are merely statistical values that do not necessarily correspond to the actual technical parameters of an individual product, individual products may vary from the

Product features

- Design-oriented complete module with integrated optics
- Multichip RGB LEDs (LR28CA, LR18CE)
- Individual RGB LEDs (LR18CP)
- Integrated SMD plug connector (male/female) on both sides of the PCB

Product benefits

- Very flat construction height: 13 mm
- Adequate heat removal thanks to aluminum housing
- Modules can be easily joined together to make seamless strip lighting
- The modules are compatible with each other
- Low maintenance costs thanks to a lifetime of up to 50,000 h (L70/B50) (temperature at T_c = 65 °C)

Areas of application

- Restaurants
- Architainment
- Shops
- Mood lighting and wallwashing (LR18CP)
- Effect lighting (LR28CA)
- Background lighting (LR18CE, see accessories)

- CONNECTsystem LR
- Mounting brackets LD-MB
- LT-ENDCAP-G2





LINEARlight POWER Board - Accessories

Product reference	GTIN (EAN)	h [mm]	b [mm]	[mm]	4	Q No.
LR-4PIN-500	4008321971852	6	15	500	60	1
LR-4CONN-45	4008321971814	6	15	45	60	2
LR-4CONN-250	4008321994400	6	15	250	60	3
LT-280	4008321975973	14	35	280	96	4
LT-560	4008321975997	14	35	560	48	4
OTR-280-LR21P	4008321976062	26	8	289	96	5
0PLR1x1-20X50	4008321976048	6	10	10	1200	6
OPLR1x1-30	4008321976000	6	10	10	1200	6
0PLR1x1-70	4008321976024	6	10	10	1200	6
LD-MB	4008321225672	7	22	32	300	7
LT-ENDCAP-G2	4052899076358	13	35	14	5760	8

LINEARlight ADVANCED Board - Accessories

Product reference	GTIN (EAN)	† h [mm]	b [mm]	I [mm]	4	No.
LR-4PIN-500	4008321971852	6	15	500	60	1
LR-4CONN-45	4008321971814	6	15	45	60	2
LR-4C0NN-250	4008321994400	6	15	250	60	3
LT-280	4008321975973	14	35	280	96	4
LT-560	4008321975997	14	35	560	48	4
OTR-280-LR14A/E/LR28CA	4008321994448	26	8	289	96	5
0PLR1x1-20X50	4008321976048	6	10	10	1200	6
0PLR1x1-30	4008321976000	6	10	10	1200	6
0PLR1x1-70	4008321976024	6	10	10	1200	6
LD-MB	4008321225672	7	22	32	300	7
LT-ENDCAP-G2	4052899076358	13	35	14	5760	8



Accessories for LINEARlight - Constant Voltage 24 V

LINEARlight Colormix / POWER Board - Accessories

Product reference	GTIN (EAN)	h [mm]	b [mm]	[mm]	4	No.
LR-4PIN-500	4008321971852	6	15	500	60	1
LR-4CONN-45	4008321971814	6	15	45	60	2
LR-4C0NN-250	4008321994400	6	15	250	60	3
LT-560	4008321975997	14	35	560	48	4
OTR-280-LR18CE/CP	4008321976086	26	8	289	96	5
OPLR1x1-20X50	4008321976048	6	10	10	1200	6
OPLR1x1-30	4008321976000	6	10	10	1200	6
OPLR1x1-70	4008321976024	6	10	10	1200	6
LD-MB	4008321225672	7	22	32	300	7
LT-ENDCAP-G2	4052899076358	13	35	14	5760	8

LINEARlight Colormix ADVANCED Board - Accessories

Product reference	GTIN (EAN)	h [mm]	b [mm]	[mm]	4	No.
LR-4PIN-500	4008321971852	6	15	500	60	1
LR-4CONN-45	4008321971814	6	15	45	60	2
LR-4C0NN-250	4008321994400	6	15	250	60	3
LT-560	4008321975997	14	35	560	48	4
OTR-280-LR14A/E/LR28CA	4008321994448	26	8	289	96	5
0PLR1x1-20X50	4008321976048	6	10	10	1200	6
0PLR1x1-30	4008321976000	6	10	10	1200	6
0PLR1x1-70	4008321976024	6	10	10	1200	6
LD-MB	4008321225672	7	22	32	300	7
LT-ENDCAP-G2	4052899076358	13	35	14	5760	8

LINEARlight Overall Module - Accessories

Product reference	GTIN (EAN)	† h [mm]	b [mm]	[mm]	7	No.
LR-4PIN-500	4008321971852	6	15	500	60	1
LR-4CONN-45	4008321971814	6	15	45	60	2
LR-4C0NN-250	4008321994400	6	15	250	60	3
LD-MB	4008321225672	7	22	32	300	7
LT-ENDCAP-G2	4052899076358	13	35	14	5760	8

Product features

- LR-4...: Connect system
- LT-280/-560: Track system
- OTR: Optics tray
- OPLR: Optics
- LD-MB: Mounting bracket
- LT-Endcap: Endcap




Linear Light Engines – Summary of portfolio

Linear PrevaLED® modules

The portfolio of linear LED modules is characterized by high quality and reliability as well as outstanding photometric properties. In a wide variety of applications, the modules demonstrate that, today, the switch to modern LED technology is as easy as it gets.

PrevaLED® Linear LED modules are sustainable solutions for linear lighting with state-of-the-art LED technology and a great alternative to traditional lamps. They provide efficient and high-quality light for the illumination of offices, corridors and industrial facilities.

Switching to LED pays off, more and more with each passing day



PrevaLED® Linear Slim

Thanks to its low module width of 20 mm and a very high degree of homogeneity, PrevaLED® Linear Slim offers great benefits in luminaire design when a small form factor, a high luminous flux and high efficiency have top priority. PrevaLED® Linear Slim modules can be operated on SELV as well as non-isolated drivers and open up a variety of application possibilities in the high-performance segment with various light colors and lengths.



PrevaLED® Linear Value

PrevaLED® Linear Value is particularly suitable for all typical linear luminaires that are to be retrofitted from T5/T8 to LED. Its module width of 34 mm has been adapted for use with standard optics. The LED module can be operated on SELV as well as non-isolated drivers and offers a reliable system for a wide range of applications thanks to many different luminous fluxes and lengths.



PrevaLED® Linear FIT D

PrevaLED® Linear FIT D is the entry-level segment for linear lighting applications, where cost optimization is paramount but lifetime and efficiency should not be compromised. In combination with OPTOTRONIC® FIT D drivers, the module can be operated on non-isolated drivers and simplifies the construction of linear luminaires – thanks to special module lengths of 1,120 mm (4 ft luminaire) and 1,400 mm (5 ft luminaire).



PrevaLED® Linear Slim CRI90

PrevaLED® Linear Slim CRI90 is the solution for lighting tasks that require a high color rendering index, e.g. in hospitals, museums or workplaces with high demands e.g. on color matching. The module family with the dimensions 280×20 mm can be integrated into all typical luminaires and impresses with a wide spectrum of light colors (3,000 K, 4,000 K and 5,000 K) with $R_{\rm a} > 90$.



PrevaLED® Flex Linear

PrevaLED® Flex Linear is based on an ultra-thin, flexible substrate and is suitable, in particular, for customer-specific lengths and varying designs. This is possible as the module can be cut after every segment of 93 mm without any decrease in light quality. The flexible LED module cools itself and therefore avoids the need for a heat sink. The luminaire design is easy and safe thanks to the operation on a SELV OPTOTRONIC® driver.

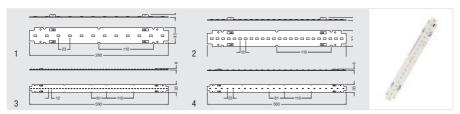


PrevaLED® Linear AC

PrevaLED® Linear AC is a linear solution with integrated LED driver and the perfect choice for simple and cost-efficient luminaire design. Our AC solution offers you high flexibility: Just by setting the jumper on the driver module, it can either be operated with high efficiency (HE) or high lumen output (HO). A 1,200 mm (4 ft) or 1,500 mm (5 ft) luminaire can be easily built with the same driver module.

PrevaLED® Linear Value 3 **Linear Light Engines**







Product name	GTIN (EA	N)	٧	Α	W	K	Ra	lm
PL-LIN V-Z3 650-830-280 1) 2)	4052899	4052899952577		34 0.125		3000	>80	650
PL-LIN V-Z3 650-840-280 1) 2)	4052899	952584	34	0.125	4	4000	>80	650
PL-LIN V-Z3 650-865-280 1) 2)	4052899	952591	34	0.125	4	6500	>80	650
PL-LIN V-Z3 1100-830-280 1) 2)	4052899	952607	34	0.2	7	3000	>80	1100
PL-LIN V-Z3 1100-840-280 1) 2)	4052899	952614	34	0.2	7	4000	>80	1100
PL-LIN V-Z3 1100-865-280 1) 2)	4052899	952621	34	0.2	7	6500	>80	1100
PL-LIN V-Z3 1300-830-560 1) 2)	4052899	952638	34	0.25	8	3000	>80	1300
PL-LIN V-Z3 1300-840-560 1) 2)	4052899	952645	34	0.25	8	4000	>80	1300
PL-LIN V-Z3 1300-865-560 1) 2)	4052899	952652	34	0.25	8	6500	>80	1300
PL-LIN V-Z3 2200-830-560 1) 2)	4052899	952669	34	0.4	14	3000	>80	2200
PL-LIN V-Z3 2200-840-560 1) 2)	4052899	952676	34	0.4	14	4000	>80	2200
PL-LIN V-Z3 2200-865-560 1) 2)	4052899	952683	34	0.4	14	6500	>80	2200
Product name	lm/W	Initial SDCM	T _c		4	Q No.		
PL-LIN V-Z3 650-830-280 1) 2)	155	≤4	70	A++	40	1		
PL-LIN V-Z3 650-840-280 1) 2)	160	≤4	70	A++	40	1		
PL-LIN V-Z3 650-865-280 1) 2)	160	≤4	70	A++	40	1		
PL-LIN V-Z3 1100-830-280 1) 2)	155	≤4	70	A++	40	2		
PL-LIN V-Z3 1100-840-280 1) 2)	160	≤4	70	A++	40	2		
PL-LIN V-Z3 1100-865-280 1) 2)	160	≤4	70	A++	40	2		
PL-LIN V-Z3 1300-830-560 1) 2)	155	≤4	70	A++	40	3		
PL-LIN V-Z3 1300-840-560 1) 2)	160	≤4	70	A++	40	3		
PL-LIN V-Z3 1300-865-560 1) 2)	160	≤4	70	A++	40	3		
PL-LIN V-Z3 2200-830-560 1) 2)	155	≤4	70	A++	40	4		
PL-LIN V-Z3 2200-840-560 1) 2)	160	≤4	70	A++	40	4		

⁷⁰ 1) Modules perfectly matched to OSRAM OPTOTRONIC® LED drivers (see relevant table) / For current photometric data and important safety, installation and application information, go to www.osram.com/led-systems / All the technical parameters apply to the entire module. In view of the complex manufacturing process for injin-entiting dodes he, see specified typical values for the technical LD parameters are merely statistical values that on the cessarily correspond to the actual technical parameters of an individual product; individual products, may vary from the

A++

40

4

≤4

160

PL-LIN V-Z3 2200-865-560 1) 2)



typical values.

2) In development, data preliminary / Available from summer 2016 (planned)

- Module efficacy: up to 160 lm/W
- Dimensions: 280 mm or 560 mm x 33 mm x 6 mm
- Available with luminous flux: 650 lm or 1,100 lm on 280 mm
- Available with luminous flux: 1,300 lm or 2,200 lm on 560 mm
- Available with color temperature: 3,000 K, 4,000 K or 6,500 K
- Color rendering index R_a: > 80
- Initial color consistency: ≤ 4 SDCM
- Average lifetime (L80 B50): 50,000 h (temperature at T_c = 55 °C)
- Max. temperature at T_c point: 70 °C
- Poke-in wire connection for 0.5 mm² or 0.75 mm² wire
- Geometry according to Zhaga Book 7 L28W4
- CE, ENEC in preparation

Product benefits

- SELV or non-SELV module for easy luminaire design
- Modules can be easily joined together to make seamless strip lighting
- Quick and simple installation
- Energy-saving compared to T5 or T8 fluorescent lamps
- Simple system construction
- Self-cooling, no additional heat sink required
- Homogeneous illumination without shadows

Areas of application

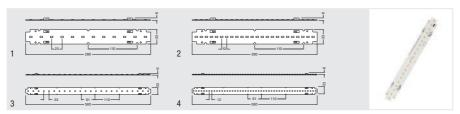
- Offices
- Industry
- Retail outlets

References / Links



PrevaLED® Linear Value 2 Linear Light Engines







Product name	GTIN (EAN)	V	Α	W	K	Ra	Im
PLVZ2-LIN 650-830-280 1)	4052899935594	36	0.125	4.50	3000	>80	650
PLVZ2-LIN 650-840-280 1)	4052899935600	36	0.125	4.50	4000	>80	650
PLVZ2-LIN 650-865-280 1)	4052899935617	36	0.125	4.50	6500	>80	650
PLVZ2-LIN 1100-830-280 1)	4052899935624	35	0.2	7.10	3000	>80	1100
PLVZ2-LIN 1100-840-280 1)	4052899935631	35	0.2	7.10	4000	>80	1100
PLVZ2-LIN 1100-865-280 1)	4052899935648	35	0.2	7.10	6500	>80	1100
PLVZ2-LIN 1300-830-560 1)	4052899935655	36	0.25	9.10	3000	>80	1300
PLVZ2-LIN 1300-840-560 1)	4052899935662	36	0.25	9.10	4000	>80	1300
PLVZ2-LIN 1300-865-560 1)	4052899935679	36	0.25	9.10	6500	>80	1300
PLVZ2-LIN 2200-830-560 1)	4052899935686	35	0.4	14.10	3000	>80	2200
PLVZ2-LIN 2200-840-560 1)	4052899935693	35	0.4	14.10	4000	>80	2200
PLVZ2-LIN 2200-865-560 1)	4052899935709	35	0.4	14.10	6500	>80	2200
Product name	Im/W Initial	Tc		4	No.		
PLVZ2-LIN 650-830-280 1)	137 ≤4	70	A++	40	1		
PLVZ2-LIN 650-840-280 1)	143 ≤4	70	A++	40	1		

name	/w	SDCM	Ic			No.	
PLVZ2-LIN 650-830-280 ¹⁾	137	≤4	70	A++	40	1	
PLVZ2-LIN 650-840-280 1)	143	≤4	70	A++	40	1	
PLVZ2-LIN 650-865-280 1)	143	≤4	70	A++	40	1	
PLVZ2-LIN 1100-830-280 1)	143	≤4	70	A++	40	2	
PLVZ2-LIN 1100-840-280 1)	150	≤4	70	A++	40	2	
PLVZ2-LIN 1100-865-280 1)	150	≤4	70	A++	40	2	
PLVZ2-LIN 1300-830-560 1)	137	≤4	70	A++	40	3	
PLVZ2-LIN 1300-840-560 1)	143	≤4	70	A++	40	3	
PLVZ2-LIN 1300-865-560 1)	143	≤4	70	A++	40	3	
PLVZ2-LIN 2200-830-560 1)	143	≤4	70	A++	40	4	
PLVZ2-LIN 2200-840-560 1)	150	≤4	70	A++	40	4	
PLVZ2-LIN 2200-865-560 1)	150	≤4	70	A++	40	4	

¹⁾ Modules perfectly matched to OSRAM OPTOTRONIC® LED drivers (see relevant table) / For current photometric data and important safety, installation and application information, go to www.osram.com/led-systems / All the technical parameters apply to the entire module. In view of the complex manufacturing process for light-emitting diodes, the specified typical values for the technical LED parameters are merely statistical values that do not necessarily correspond to the actual technical parameters of an individual product; individual products may vary from the typical values.



- Available with color temperature: 3,000 K, 4,000 K or 6,500 K
- Poke-in wire connection for 0.5 mm² or 0.75 mm² wire
- ENEC-certified safety
- High initial color consistency: 4 SDCM
- Geometry according to Zhaga specification
- CE-marked
- High module efficacy: up to 150 lm/W
- Lifetime (L80/B10): 50,000 h (temperature at $T_c = 55$ °C)

Product benefits

- SELV or non-SELV module for easy luminaire design
- Modules can be easily joined together to make seamless strip lighting
- Slim module (comparable to a fluorescent T8 tube)
- Quick and simple installation
- Energy-saving compared to T5 or T8 fluorescent lamps
- Simple system construction
- Self-cooling, no additional heat sink required
- Homogeneous illumination without shadows

Areas of application

- Retail outlets
- Car parks
- Warehouses

References / Links







Product name	GTIN (EAN)	V	Α	W	K	Ra	lm
PL-LIN S-Z3 550-830 140 1) 2)	4052899957152	36	0.88	3.00	4000	>80	550
PL-LIN S-Z3 550-840 140 1) 2)	4052899957138	36	0.88	3.00	3000	>80	550
PL-LIN S-Z3-1100-830-280 ¹⁾	4052899346963	36	0.175	6.30	3000	>80	1100
PL-LIN S-Z3 1100-840-280 1)	4052899346987	36	0.175	6.30	4000	>80	1100
PL-LIN S-Z3-1100-865-280 1)	4052899347007	36	0.175	6.30	6500	>80	1100
PL-LIN S-Z3-2000-830-280 1)	4052899347021	39	0.3	11.70	3000	>80	2000
PL-LIN S-Z3-2000-840-280 1)	4052899347045	39	0.3	11.70	4000	>80	2000
PL-LIN S-Z3-2000-865-280 1)	4052899347069	39	0.3	11.70	6500	>80	2000
PL-LIN S-Z3-2200-830-560 1)	4052899347083	36	0.35	12.50	3000	>80	2200
PL-LIN S-Z3-2200-840-560 1)	4052899347106	36	0.35	12.50	4000	>80	2200
PL-LIN S-Z3-2200-865-560 1)	4052899347120	36	0.35	12.50	6500	>80	2200
PL-LIN S-Z3-4000-830-560 1)	4052899347144	39	0.6	23.00	3000	>80	4000
PL-LIN S-Z3-4000-840-560 1)	4052899347168	39	0.6	23.00	4000	>80	4000
PL-LIN S-Z3-4000-865-560 1)	4052899347182	39	0.6	23.00	6500	>80	4000
PL-LIN S-Z3-8000-830-1400 1) 3)	4052899952515	140	0.35	49.0	3000	>80	8000
PL-LIN S-Z3-8000-840-1400 1) 3)	4052899952522	140	0.35	49.0	4000	>80	8000

Product name	Im/W	Initial SDCM	T _c		4	No.
PL-LIN S-Z3 550-830 140 1) 2)	153	≤3	75	A++	60	_
PL-LIN S-Z3 550-840 140 1) 2)	173	≤3	75	A++	60	_
PL-LIN S-Z3-1100-830-280 1)	153	≤3	75	A++	60	1
PL-LIN S-Z3 1100-840-280 1)	173	≤3	75	A++	60	1
PL-LIN S-Z3-1100-865-280 1)	167	≤3	75	A++	60	1
PL-LIN S-Z3-2000-830-280 1)	150	≤3	75	A++	60	2
PL-LIN S-Z3-2000-840-280 1)	169	≤3	75	A++	60	2
PL-LIN S-Z3-2000-865-280 1)	163	≤3	75	A++	60	2
PL-LIN S-Z3-2200-830-560 1)	153	≤3	75	A++	60	3
PL-LIN S-Z3-2200-840-560 1)	173	≤3	75	A++	60	3
PL-LIN S-Z3-2200-865-560 1)	167	≤3	75	A++	60	3
PL-LIN S-Z3-4000-830-560 1)	150	≤3	75	A++	60	4
PL-LIN S-Z3-4000-840-560 1)	169	≤3	75	A++	60	4
PL-LIN S-Z3-4000-865-560 1)	163	≤3	75	A++	60	4
PL-LIN S-Z3-8000-830-1400 1) 3)	164	≤3	75	A++	60	_
PL-LIN S-Z3-8000-840-1400 1) 3)	170	≤3	75	A++	60	-

¹⁾ Modules perfectly matched to OSRAM OPTOTRONIC® LED drivers (see relevant table) / For current photometric data and important safety, installation and application information, go to www.osram.com/led-systems / All the technical parameters apply to the entire module. In view of the complex manufacturing process for light-emitting diodes, the specified pytical values for the technical LED parameters are merely statistical values that do not necessarily correspond to the actual technical parameters of an individual product; individual products may vary from the typical values.

2) In development, data preliminary / Available from spring 2016 (planned)

3) In development, data preliminary / Available from summer 2016 (planned)

- Module efficacy: up to 170 lm/W
- Dimensions: 140, 280, 560 or
- 1,400 mm x 20 mm x 6 mm
- Available with color temperature: 3,000 K, 4,000 K or 6,500 K
- Available with luminous flux: 550 lm on 140 mm
- Available with luminous flux: 650 lm, 1,100 lm or 2,000 lm on 280 mm
- Available with luminous flux: 2,200 lm or 4,000 lm on 560 mm
- Available with luminous flux: 8,000 lm on 1,400 mm
- Color rendering index R_a: > 80
- Initial color consistency: ≤ 3 SDCM
- Average lifetime (L80 B50): 50,000 h (temperature at T_c = 65 °C)
- Max. temperature at T_c point: 75 °C
- Geometry according to Zhaga Book 7 L28W2
- ENEC 10 VDE approval

Product benefits

- Slim module for design of narrow luminaires
- High homogeneity thanks to tight LED pitch
- SELV or non-isolated modules for easy luminaire design
- Modules can be easily joined together to make seamless strip lighting
- Quick and simple installation by 1 x 1,400 mm module for 1 x 1,500 mm (5 ft) fixture
- Self-cooling, no additional heat sink required

Areas of application

- Offices
- Industry

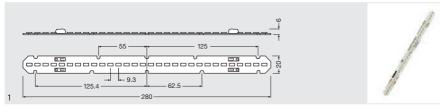
References / Links



Product

PrevaLED® Linear Slim 2 CRI90 **Linear Light Engines**





W



name	. ,	V	Α	W	K	Ka
PLSZ2-LIN-1100-930-280 1)	4052899951198	42	0.22	9	3000	>90
PLSZ2-LIN-1100-940-280 1)	4052899951204	42	0.22	9	4000	>90
PLSZ2-LIN-1100-950-280 1)	4052899951211	42	0.22	9	5000	>90
Product name	Im Im/W	T _c		4	Q No.	
PLSZ2-LIN-1100-930-280 1)	1100 118	75	A++	16	1	

⁷⁵ 1) Modules perfectly matched to OSRAM OPTOTRONIC® LED drivers (see relevant table) / For current photometric data and important safety, installation and application information, go to www.osram.com/led-systems / All the technical parameters apply to the entire module. In view of the complex manufacturing process for light entire flowing to the specified typical values for the technical Exparameters are merely statistical values that do not necessarily correspond to the actual technical parameters of an individual products, individual products may vary from the

75

Product features

PLSZ2-LIN-1100-940-2801)

PLSZ2-LIN-1100-950-2801)

- Dimensions: 280 mm x 20 mm x 6 mm
- Luminous flux: 1,100 lm at 280 mm length
- Available with color temperature: 3,000 K, 4,000 K, 5.000 K

GTIN (EAN)

1100

1100

118

118

- Color rendering index Ra: > 90
- Initial color consistency: ≤ 3 SDCM
- Module efficacy: up to 118 lm/W
- Average lifetime (L80 B50): 50,000 h (temperature at Tp = 60 °C)
- Maximum temperature at T_c: 75 °C
- Poke-in wire connection for wires with 0.5 mm² and 0.75 mm² cross-section
- Geometry according to Zhaga Book 7 L28W2
- ENEC 10 VDE approval

Product benefits

- SELV or non-isolated modules for easy luminaire
- Modules can be easily joined together to make seamless strip lighting
- Fits into compact luminaires thanks to slim outline
- Quick and simple installation
- Self-cooling, no additional heat sink required
- Homogeneous illumination without shadows

Areas of application

A++

A++

Hospitals

Λ

14/

1/

1

П

- Exhibitions, museums
- Printing industry
- Wherever a high color rendering index is needed

16

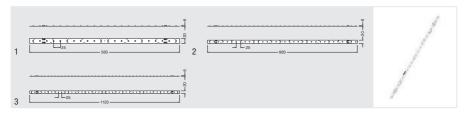
16

References / Links




PrevaLED® Linear FIT D **Linear Light Engines**





Product name	GTIN (EAN)	V	Α	W	K	Ra	Im
PLFZ1-LIN-2200-840-2FT-DC 1)	4052899946002	66	0.25	17.0	4000	>80	2200
PLFZ1-LIN-3300-840-3FT-DC 1)	4052899946019	103	0.25	26.0	4000	>80	3300
PLFZ1-LIN-4400-840-4FT-DC 1)	4052899946026	133	0.25	34.0	4000	>80	4400
PLFZ1-LIN-5500-840-5FT-DC 1) 2)	4052899952539	113	0.35	39.0	4000	>80	5500
Product name	Im/W Initia			4	Q No.		
PLFZ1-LIN-2200-840-2FT-DC1)	133 ≤4.5	80	A+	40	1		



80

80

133

133

≤4.5

<4.5

Product features

PLFZ1-LIN-3300-840-3FT-DC 1)

PLFZ1-LIN-4400-840-4FT-DC 1)

- Module efficacy: up to 133 lm/W
- Average lifetime (L70 B50): 50,000 h (temperature at T_p = 55 °C)
- Color temperature: 4,000 K
- High initial color consistency: 4.5 SDCM
- Poke-in wire connection for 0.5 mm² or 0.75 mm² wire
- Self-cooling
- CE, EAC, ENEC approval

Product benefits

- Quick and simple installation by 1 x 1,120 mm module for 1 x 1,200 mm (4 ft) luminaire and 1 x 1,400 mm module for 1 x 1,500 mm (5 ft) luminaire
- Easy luminaire assembly without wiring between
- Modules can be easily joined together to make seamless strip lighting
- Slim module design (size comparable to a fluorescent T5 tube)

Areas of application

40

40

- Suitable for operation on non-isolated systems

3

- Hallways, corridors
- Parking garages
- Warehouses

A+

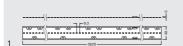
Equipment / Accessories

 Perfectly matched to non-isolated OPTOTRONIC® LED drivers

References / Links













Product name	GTIN (EAN)	V	Α	W	K	Ra
PFLZ1-LIN-1100-830-20x281x40 ¹⁾	4052899938137	28.5	0.26	7.41	3000	>80
PFLZ1-LIN-1100-830-100x281x40 ¹⁾	4052899938144	28.5	0.26	7.41	3000	>80
PFLZ1-LIN-1100-835-20x281x40 1)	4052899938151	28.5	0.26	7.41	3500	>80
PFLZ1-LIN-1100-835-100x281x40 ¹⁾	4052899938168	28.5	0.26	7.41	3500	>80
PFLZ1-LIN-1100-840-20x281x40 ¹⁾	4052899938175	28.5	0.26	7.41	4000	>80
PFLZ1-LIN-1100-840-100x281x40 ¹⁾	4052899938182	28.5	0.26	7.41	4000	>80
PFLZ1-LIN-1100-850-20x281x40 ¹⁾	4052899318229	28.5	0.26	7.41	5000	>80
PFLZ1-LIN-1100-850-100x281x40 ¹⁾	4052899318243	28.5	0.26	7.41	5000	>80

Product name	lm	lm/W	Initial SDCM	T _c		4	No.
PFLZ1-LIN-1100-830-20x281x40 ¹⁾	1100	153	≤3	75	A++	8	1
PFLZ1-LIN-1100-830-100x281x40 ¹⁾	1100	153	≤3	75	A++	6	2
PFLZ1-LIN-1100-835-20x281x40 1)	1100	153	≤3	75	A++	8	1
PFLZ1-LIN-1100-835-100x281x40 ¹⁾	1100	153	≤3	75	A++	6	2
PFLZ1-LIN-1100-840-20x281x40 1)	1100	153	≤3	75	A++	8	1
PFLZ1-LIN-1100-840-100x281x40 ¹⁾	1100	153	≤3	75	A++	6	2
PFLZ1-LIN-1100-850-20x281x40 1)	1100	169	≤3	75	A++	8	1
PFLZ1-LIN-1100-850-100x281x40 ¹⁾	1100	169	≤3	75	A++	6	2

¹⁾ Modules perfectly matched to OSRAM OPTOTRONIC® LED drivers (see relevant table) / For current photometric data and important safety, installation and application information, go to www.osram.com/led-systems / All the technical parameters apply to the entire module. In view of the complex manufacturing process for light entitling diodes, the specified typical values for the technical Exparameters are merely statistical values that do not necessarily correspond to the actual technical parameters of an individual product, individual products may vary from the typical values.

- Module efficacy: up to 153 lm/W
- Luminous flux: 1.100 lm at 281 mm length
- Dimensions (reel in total): 5,600 mm x 40 mm
- Available with color temperature: 3,000 K, 3,500 K, 4.000 K or 5.000 K
- Color rendering index Ra: > 80
- Average lifetime (L80 B10): 50,000 h (temperature at Tp = 45 °C)
- Geometry according to Zhaga Book 7 L28W4
- CE-marked
- ENEC 10 approval

Product benefits


- Flexible, ultra-thin substrate for customized luminaire
- High flexibility due to cutting possibility each
- Simplified storage due to module on reel
- Self-cooling, no additional heat sink required
- Minimum bending radius of 150 mm for use in curved luminaires
- SELV module for easy luminaire design
- Consistent white light, SDCM (Standard Deviation of Color Matching): 3
- Easy mounting and assembly

Areas of application

- Offices
- Industry

References / Links

Product name	GTIN (EAN)		٧	W	K	Ra	lm
PL-LIN AC M-G1-840 560x24 230 1) 2) 4)	40528999525	46	220240	_2)	4000	>80	_ 2)
PL-LIN AC E-G1-840 560x24 230 1) 4)	40528999525	53	-	35/57 ³⁾	4000	>80	4400/6400 ³⁾
PL-LIN AC E-G1-840 840x24 230 1) 4)	40528999525	60	-	44/71 ³⁾	4000	>80	5500/8000 ³⁾
Product name	lm/W	Initial SDCM	T _c		4	No.	
DI LINI AO MA O4 040 E00-04 000 1/2/4/							
PL-LIN AC M-G1-840 560x24 230 1) 2) 4)	_ 2)	≤4	100	A+	60	1	
PL-LIN AC M-G1-840 560x24 230 (1/4)	- ²⁾ 125 / 115 ³⁾	≤4 ≤4	100 100	A+ A+	60 60	1 2	
		_				1 2 3	



- Luminous flux settings (HE) High efficiency / (HO) High lumen output can be selected via jumper
- System efficacy: up to 125 lm/W (HE), 115 lm/W (HO)
- Dimensions main board with driver: 560 mm (2 ft) x 28 mm
- Dimensions extension board for 1,200 mm (4 ft) luminaire: 560 mm (2 ft) x 28 mm
- Dimensions extension board for 1.500 mm (5 ft) luminaire: 840 mm (3 ft) x 28 mm
- Available with luminous flux on 1,120 mm (4 ft): 4,400 lm (HE), 6,400 lm (HO)
- Available with luminous flux on 1,400 mm (5 ft): 5,500 lm (HE), 8,000 lm (HO)
- Color temperature: 4.000 K
- Color rendering index Ra: > 80
- Initial color consistency: ≤ 4 SDCM
- Average lifetime (L70 B50): 50,000 h (temperature at T_p = 55 °C)
- ENEC 10 VDE in preparation

Product benefits

- Connect directly to 220...240 V AC mains voltage
- Selection of different lumen outputs (HE/HO) and different lengths
- No external driver required
- Enables low-cost and compact luminaire designs
- Simplified logistics as no external driver or special cables are required
- Modules can be easily joined together
- Self-cooling, no additional heat sink required

Areas of application

- Industry
- Parking garages

References / Links



³⁾ HE/HO
4) In development, data preliminary / Available from spring 2016 (planned)

PrevaLED® Linear Value – Accessories for Linear Light Engines



Product name	GTIN (EAN)	† h [mm]	b [mm]	[mm]	3	No.
PREVALED LV DIFFUSER 560	4052899130319	30	40	560	100	1
PREVALED LV DIFFUSER 600	4052899130333	30	40	600	100	1
PREVALED LV DIFFUSER 1150	4052899130357	30	40	1150	50	1
PREVALED LV DIFFUSER 1450	4052899130371	30	40	1450	50	1



Area and Bar Light Engines - Summary of portfolio

PrevaLED® Area and PrevaLED® Bar are LED modules for the operation on OPTOTRONIC® SELV or non-isolated drivers. The modules are characterized by an especially long lifetime at low lumen depreciation. After only three threshold values, they show a high color consistency.

It's the sum of all benefits that counts



PrevaLED® Bar

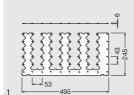
PrevaLED® Bar is an efficient module with an LED arrangement of three rows. Thus, the luminance is reduced and glare avoided. The module is particularly suitable for strip lighting in industrial production plants or integrated recessed luminaires and, with 3,000 K, 4,000 K and 6,500 K, offers the right light color for every application. Do you need a certain beam angle? No problem, PrevaLED® Bar is fully compatible with standard optics and fits to a range of various lenses.



PrevaLED® Area

PrevaLED® Area impresses as a square module with long lifetime and is primarily used in area luminaires and light ceilings. Thanks to an intelligent design, the installation is easy and fast. In case of a ceiling panel or square recessed luminaire, only two modules have to be connected and the luminaire is ready. Depending on the requirements, the right SELV or non-isolated driver completes the solution.







lm

) Year	Product name	GTIN (EAN)	٧	Α	W	K	Ra
OSRAM Guarantee	PLG2-AR-2250-830-495x245-DC1)	4052899304055	43	0.35	15	3000	>80
	PLG2-AR-2250-840-495x245-DC 1)	4052899304086	43	0.35	15	4000	>80

PLG2-AR-2250-840-495x245-DC "	4052899304	1086	43	0.35	15	4000	>80	2250
Product name	lm/W	Initial SDCM	T _c		4	No.		
PLG2-AR-2250-830-495x245-DC1)	150	≤3	80	A++	20	1		
PLG2-AR-2250-840-495x245-DC 1)	150	≤3	80	A++	20	1		

¹⁾ Modules perfectly matched to QSRAM PTOTRONIC® LED drivers (see relevant table) / For current photometric data and important safety, installation and application information, go to wow occarm committed-systems / All the technical parameters apply to the entire module. In view of the complete manufacturing promited-systems / All the technical parameters apply to the entire module. In view of the complete manufacturing produces, the specified by paid values for the technical LED parameters are merely statistical values that do not necessarily correspond to the actual technical parameters of an individual product; individual products may vary from the typical values.

Product features

- High module efficacy: up to 150 lm/W
- Average lifetime (L80 B10): 50,000 h (temperature at T_c = 55 °C)
- Available with color temperature: 3,000 K, 4,000 K
- High initial color consistency: 3 SDCM
- Poke-in wire connection for 0.5 mm² or 0.75 mm² wire
- Self-cooling
- CE-marked
- ENEC approval mark

Product benefits

- Rectangular shape (495 mm x 245 mm) to fit in multiple square applications
- Easy installation and mounting via interconnection of two modules
- Provides homogenous light suitable for application in area luminaires
- SELV or non-isolated modules for easy luminaire design


Areas of application

- Offices
- Hallways, corridors
- Light ceilings

References / Links







Product name	GTIN (EAN)	V	Α	W	K	Ra	Im
PLG2-BAR-1100-830-280x55-DC 1)	4052899303935	31	0.225	7.0	3000	>80	1100
PLG2-BAR-1100-840-280x55-DC 1)	4052899303959	31	0.225	7.0	4000	>80	1100
PLG2-BAR-1100-865-280x55-DC 1)	4052899303973	31	0.225	7.0	6500	>80	1100
PLG2-BAR-2200-830-560x55-DC 1)	4052899303997	31	0.450	14	3000	>80	2200
PLG2-BAR-2200-840-560x55-DC 1)	4052899304017	31	0.450	14	4000	>80	2200
PLG2-BAR-2200-865-560x55-DC 1)	4052899304031	31	0.450	14	6500	>80	2200

1 Euz DAIT 2200 000 000000 D0	4002000	007001	J 1	0.400	17	0000	>00	2200
Product name	Im/W	Initial SDCM	T _c		4	No.		
PLG2-BAR-1100-830-280x55-DC 1)	155	≤3	80	A++	40	1		
PLG2-BAR-1100-840-280x55-DC 1)	155	≤3	80	A++	40	1		
PLG2-BAR-1100-865-280x55-DC ¹⁾	155	≤3	80	A++	40	1		
PLG2-BAR-2200-830-560x55-DC 1)	155	≤3	80	A++	40	2		
PLG2-BAR-2200-840-560x55-DC 1)	155	≤3	80	A++	40	2		
PLG2-BAR-2200-865-560x55-DC 1)	155	≤3	80	A++	40	2		
	00150 11 1							

¹⁾ Modules perfectly matched to OSRAM OPTOTRONIC" LED drivers (see relevant table) / For current photometric data and important safety, installation and application information, go to www.osram.comiled-systems / All the technical parameters apply to the entire module. In view of the complex manufacturing process for injinit-entiting diodes, the specified typical values for the technical EED parameters are merely statistical values that do not necessarily correspond to the actual technical parameters of an individual product, individual products may vary from the typical values

- High module efficacy: up to 155 lm/W
- Average lifetime (L80 B10): 50,000 h (temperature at T_c = 55 °C)
- Available with color temperature: 3,000 K, 4,000 K
- High initial color consistency: 3 SDCM
- Poke-in wire connection for 0.5 mm² or 0.75 mm² wire
- Serial and parallel connection
- Self-cooling
- CE-marked
- ENEC approval mark

Product benefits

- Perfect match to LEDIL Florence 3R lenses
- Rectangular shape (280 mm, 560 mm x 55 mm) to fit in multiple trunking systems
- Reduced light density thanks to three-row LED arrangement

Areas of application

- Suitable for application in trunking systems
- Industry
- Supermarkets

References / Links



LED modules for light advertising and backlighting - Summary of portfolio





LED modules for illuminated signage and backlighting

LED modules are becoming ever more popular for the backlighting of buildings, for example for illuminated signage. The advantages are obvious. Compared to traditional lighting solutions using neon or T5/T8 fluorescent lamps, LED modules have longer lifespans and thus less service intervals. Significant energy costs can be saved thanks to higher efficiency levels. With LEDs as point light sources combined with optics designed specifically for the application, highly homogeneous backlighting is achieved, offering a new level of design freedom. Colored LED modules can also be integrated into the application to positively intensify perception of the backlight object or building.

With an efficient complete system, OSRAM is setting standards in modern illuminated advertising. The range of services includes:

- BackLED and BoxLED® modules with robust designs including high IP protection
- Wide range of module sizes: XS, S, M, L, XS and DS (double-sided)
- Wide range of colors: 3,000 K, 4,000 K, 6,500 K, red, green, blue, RGBW and TW (tunable white from 2,700 K to 6,500 K)
- Homogeneous illumination and backlighting using OSRAM Flat Ray or Square Lens technology
- Mounting profiles for simple and rapid installation

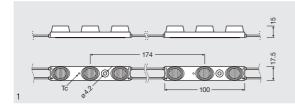
LED deSIGNer

The LED deSIGNer allows you to calculate the required number of components with this online planning tool. The new software leads you step-by-step to an optimal system of LED modules, LED drivers and accessories. You can then use the evaluations for your customer propositions. Calculate with us:

www.osram.com/led-designer.

LED modules for light advertising and backlighting








Product name	GTIN (EAN)	V	CHAIN	MODULE	K		lm CHAIN	
BX-XS-PL-765 1)	4052899269651	12	60	1.9	6500	White	4336	
BX-XS-PL-840 1)	4052899269736	12	60	1.9	4000	White	3652	
BX-XS-PL-830 1)	4052899269811	12	60	1.9	3000	White	3652	
Product name		Im MODULE		Modules/ Chain		7	No.	
BX-XS-PL-765 1)		135.5	12 x 34	32	A++	5	1	
BX-XS-PL-840 1)		114.1	12 x 34	32	A+	5	1	
BX-XS-PL-830 1)		114.1	12 x 34	32	A+	5	1	





Product features

- Connected with flexible cables
- Type of protection (modules): IP66
- Special robust encapsulation
- CE-marked

Product benefits

- Uniform illumination thanks to optimized elliptical lenses
- Click and Play: quick and easy click-in of the LED modules, no tools needed
- Excellent module efficacy
- Very long lifetime
- 5-year guarantee

Areas of application

- Permanent outdoor use in enclosed light boxes
- Signage and illuminated advertising
- Illumination of single and double-sided light boxes
- Wallwashing, cove lighting

Equipment / Accessories

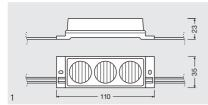
- Several types of OPTOTRONIC® 12 V LED drivers available
- Compatible with BackLED mounting profile BA-MP

References / Links



BoxLED® M Plus G15 LED modules for light advertising and backlighting





GTIN (EAN)



Im



Product

name		V	CHAIN	MODULE	_ N		CHAIN
BX-M-PL-830 1)	4052899947030	24	99.8	3.1	3000	White	10474
BX-M-PL-840 1)	4052899947016	24	99.8	3.1	4000	White	10474
BX-M-PL-865 1)	4052899946996	24	99.8	3.1	6500	White	10849
Product name		Im MODULE		Modules/ Chain		No.	
BX-M-PL-830 1)		327	10 x 36	32	5	1	
BX-M-PL-840 1)		327	10 x 36	32	5	1	
BX-M-PL-865 1)		339	10 x 36	32	5	1	

۱۸/

W

Product features

- Chain of 32 linear LED modules
- Connected with flexible cables
- Type of protection (modules): IP66
- Special robust encapsulation
- Fully integrated heat sink

Product benefits

- Modules are compatible with BackLED mounting profile
- Uniform illumination thanks to optimized elliptical lenses
- Several options for quick and simple mounting: bolting or snap-in
- Excellent module efficacy
- Very long lifetime
- 5-year guarantee

Areas of application

14/

- Signage and illuminated advertising
- Illumination of single and double-sided light boxes
- Permanent outdoor use in enclosed light boxes

1/

Equipment / Accessories

- Several types of OPTOTRONIC[®] 24 V LED drivers available
- Compatible with BoxLED® mounting profile BX-MP

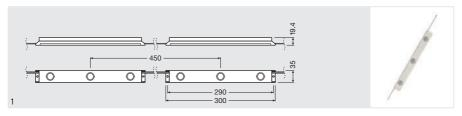
References / Links



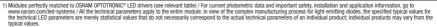
¹⁾ Modules perfectly matched to OSRAM OPTOTRONIC® LED drivers (see relevant table) if For current photometric data and important safety, installation and application information, go to www.osram.com/det-systems / 10 the technical parameters agby to the entries module. In view of the compiler manufacturing process for fight-entiting dodes, the specified typical values for the technical LED parameters are merely statistical values that do not necessarily correspond to the actual technical parameters of an individual product; individual products may vary from the typical values.

LED modules for light advertising and backlighting





Product name	GTIN (EAN)	V	CHAIN	W MODULE	K		lm CHAIN
BX-L-PL-765 1)	4052899201088	12	60	7.5	6500	White	5030
BX-L-PL-840 1)	4052899200968	12	60	7.5	4000	White	4350
BX-L-PL-830 1)	4052899200517	12	60	7.5	3000	White	4040
Product name		Im MODULE		Modules/ Chain	B 43	4	No.
BX-L-PL-765 1)		628.8	15.0 x 53.5	8	A+	5	1
BX-L-PL-840 1)		543.8	15.0 x 53.5	8	A+	5	1
BX-L-PL-830 1)		505	15.0 x 53.5	8	Α	5	1



Product features

- Connected with flexible cables
- Type of protection (modules): IP66
- Special robust encapsulation
- CE-marked

Product benefits

- Uniform illumination thanks to optimized elliptical lenses
- Click and Play: quick and easy click-in of the LED modules, no tools needed
- Excellent module efficacy
- Very long lifetime
- 5-year guarantee

Areas of application

- Permanent outdoor use in enclosed light boxes
- Signage and illuminated advertising
- Illumination of single and double-sided light boxes
- Wallwashing, cove lighting

Equipment / Accessories

- Several types of OPTOTRONIC® 12 V LED drivers available
- Compatible with BoxLED® mounting profile BX-MP

References / Links

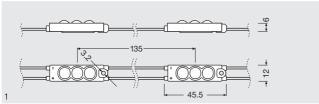






BackLED S Plus G15 LED modules for light advertising and backlighting













Product name	GTIN (EAN)	V	CHAIN	MODULE	K	λ	
BA-S-PL-830 1)	4052899300613	12	33.8	0.38	3000	-	White
BA-S-PL-840 1)	4052899300590	12	33.8	0.38	4000	-	White
BA-S-PL-865 1)	4052899300576	12	33.8	0.38	6500	-	White
BA-S-PL BL 1)	4052899300675	12	16.9	0.38	-	466	Blue
BA-S-PL GN 1)	4052899300651	12	16.9	0.38	-	523	Green
BA-S-PL RD 1)	4052899300637	12	33.8	0.38	-	625	Red
Product name	I m	lm MODULE	\triangle	Modules/ Chain		4	Q No.
	1m 3140		155	Modules/ Chain	A++	5	No.
name	CHAIN	MODULE					No. 1
name BA-S-PL-830 ¹⁾	3140	34.9	155	90	A++	5	1 1 1
name BA-S-PL-830 ¹) BA-S-PL-840 ¹)	3140 3400	34.9 37.8	155 155	90	A++ A++	5 5	1 1 1 1
BA-S-PL-830 ¹⁾ BA-S-PL-840 ¹⁾ BA-S-PL-865 ¹⁾	3140 3400 3400	34.9 37.8 37.8	155 155 155	90 90 90	A++ A++ A++	5 5 5	1 1 1 1 1

¹⁾ Modules perfectly matched to DSRAM OPTOTRONCY LED drivers (see relevant table) / For current photometric data and important safety, installation and application information, go to wow obstancement-designers /All the technical parameters apply to the entire module. In view of the complex manufacturing process for light-emitting diodes, the specified typical values for two parameters are merely statistical values that do not necessarily correspond to the actual technical parameters of an individual product; individual products may vary from the values.

Product features

- Connected with flexible cables
- Type of protection (modules): IP66
- Color rendering index R_a: > 80
- Special robust encapsulation
- CE-marked and UL-listed

Product benefits

- Uniform illumination at high LED pitches thanks to Square Lens technology
- Modules are compatible with BackLED mounting profile
- Significantly better application efficiency compared to systems without lenses
- Several options for quick and simple mounting: bolting or snap-in
- Excellent module efficacy
- Very long lifetime
- 5-year guarantee

Areas of application

- Signage and illuminated advertising
- Backlighting of small and/or flat channel letters
- Backlighting of single and double-sided light boxes
- Permanent outdoor use in enclosed light boxes or channel letters

Equipment / Accessories

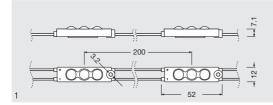
- Compatible with BackLED mounting profile BA-SM-MP
- Several types of OPTOTRONIC® 12 V LED drivers available

References / Links



BackLED M Plus G15 LED modules for light advertising and backlighting







Product name	GTIN (EAN)		V	CHAIN	W MODULE	K	λ	
BA-M-PL-830 1)	4052899300538	8 1	2	30	0.75	3000	-	White
BA-M-PL-840 1)	4052899300514	4 1	2	30	0.75	4000	-	White
BA-M-PL-865 1)	4052899300491	1 1	2	30	0.75	6500	-	White
BA-M-PL RD 1)	4052899300552	2 1	2	25	0.62	-	625	Red
Product name	Im GHAIN	m DOULE	ß	Modules/ Chain		4	No.	
BA-M-PL-830 1)	2600 65	5	155	40	A+	5	1	
BA-M-PL-840 1)	2800 70)	155	40	A+	5	1	



40

155

Product features

BA-M-PL-865 1)

- Connected with flexible cables
- Type of protection (modules): IP66
- Color rendering index R_a: > 80
- Special robust encapsulation
- CE-marked and UL-listed

Product benefits

 Uniform illumination at high LED pitches thanks to Square Lens technology

2800

70

- Modules are compatible with BackLED mounting profile
 Significantly better application efficiency compared
- Significantly better application efficiency compared to systems without lenses
- Several options for quick and simple mounting: bolting or snap-in
- Excellent module efficacy
- Very long lifetime
- 5-year guarantee

Areas of application

Α+

- Signage and illuminated advertising
- Backlighting of medium-size channel letters
- Backlighting of single and double-sided light boxes

5

1

Permanent outdoor use in enclosed light boxes or channel letters

Equipment / Accessories

- Compatible with BackLED mounting profile BA-SM-MP
- Several types of OPTOTRONIC® 12 V LED drivers available

References / Links



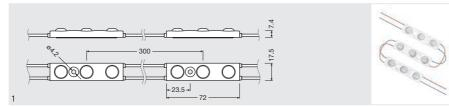






BackLED L Plus G15 LED modules for light advertising and backlighting







Product name	GTIN (EAN)	V	W CHAIN	W MODULE	K		lm CHAIN
BA-L-PL-865 1)	4052899240872	12	52	1.63	6500	White	4772
BA-L-PL-840 1)	4052899240896	12	52	1.63	4000	White	4697
BA-L-PL-830 1)	4052899240919	12	52	1.63	3000	White	4349



D/1 E 1 E 000	.0020002			02		0000	*********	.0.0
Product name	Im MODULE	ß	Modules/ Chain		7	Q No.		
BA-L-PL-865 1)	149.1	150	32	A+	5	1		
BA-L-PL-840 1)	146.8	150	32	A+	5	1		
BA-L-PL-830 1)	135.9	150	32	A+	5	1		

¹⁾ Modules perfectly matched to QSRAM @PTOTRONIC" LED drivers (see relevant table) / For current photometric data and important safety, installation and application information, go to www.osram.com/de-systems / All the technical parameters apply to the entire module. In view of the compiler manufacturing process for fight-entiting dides, the specified typical values for the technical LED parameters are merely statistical values that do not necessarily correspond to the actual technical parameters of an individual product; individual products may vary from the typical values.

Product features

- Connected with flexible cables
- Type of protection (modules): IP66
- Color rendering index Ra: > 80
- Special robust encapsulation
- CE-marked and UL-listed

Product benefits

- Uniform illumination at high LED pitches thanks to Flat Ray technology
- Click and Play: quick and easy click-in of the LED modules, no tools needed
- Excellent module efficacy
- Very long lifetime
- 5-year guarantee

Areas of application

- Signage and illuminated advertising
- Backlighting of single and double-sided light boxes (backlighting)
- Permanent outdoor use in enclosed light boxes
- Decorative applications

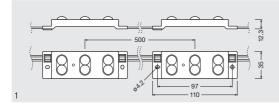
Equipment / Accessories

- Compatible with BackLED mounting profile BA-MP
- Several types of OPTOTRONIC® 12 V LED drivers available

References / Links









Product name	GTIN (EAN)	V	W CHAIN	W MODULE	K		lm CHAIN
BA-XL-PL-865 1)	4052899245815	24	99.8	3.1	6500	White	9544
BA-XL-PL-840 1)	4052899245839	24	99.8	3.1	4000	White	9394
BA-XL-PL-830 1)	4052899245853	24	99.8	3.1	3000	White	8697
Donator 4							



Product name	Im MODULE	\text{\text{\text{\$\chi}}}	Modules/ Chain	8 a	4	No.
BA-XL-PL-865 1)	298.3	150	32	Α	5	1
BA-XL-PL-840 1)	293.6	150	32	Α	5	1
BA-XL-PL-830 1)	271.8	150	32	Α	5	1

¹⁾ Modules perfectly matched to QSRAM @PTOTRONIC" LED drivers (see relevant table) / For current photometric data and important safety, installation and application information, go to www.osram.com/de-systems / All the technical parameters apply to the entire module. In view of the compiler manufacturing process for fight-entiting dides, the specified typical values for the technical LED parameters are merely statistical values that do not necessarily correspond to the actual technical parameters of an individual product; individual products may vary from the typical values.

- Connected with flexible cables
- Type of protection (modules): IP66
- Color rendering index Ra: > 80
- Special robust encapsulation
- CE-marked and UL-listed

Product benefits

- Uniform illumination at high LED pitches thanks to Flat Ray technology
- Click and Play: quick and easy click-in of the LED modules, no tools needed
- Excellent module efficacy
- Very long lifetime
- 5-year guarantee

Areas of application

- Signage and illuminated advertising
- Backlighting of single and double-sided light boxes (backlighting)
- Permanent outdoor use in enclosed light boxes
- Decorative applications

Equipment / Accessories

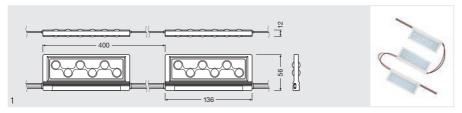
- Compatible with BoxLED® mounting profile BX-MP
- Several types of OPTOTRONIC[®] 24 V LED drivers available

References / Links



BackLED DS Plus G15 LED modules for light advertising and backlighting







Product name	GTIN (EAN)		٧	W CHAIN	MODULE	K		lm CHAIN
BA-DS-PL-865 1)	405289924	5891	24	99.8	6.2	6500	White	9756
Product name	<u>Im</u>	\triangle	Modules/ Chain		4	No.		
BA-DS-PL-865 1)	609.8 2)	150	16	Α	5	1		



1) Modules perfectly matched to OSRAM OPTOTRONIC® LED drivers (see relevant table) / For current photometric data and important safety, installation and application information, go to www.osram.com/led-systems / All the technical parameters apply to the entire module. In view of the complex manufacturing process for injinit-entiting diodes key especified typical values for the technical LD parameters are merely statistical values that do not necessarily correspond to the actual technical parameters of an individual product, individual products, may vary from the typical values.
2) 304.9 Im on each side

Product features

- Connected with flexible cables
- Type of protection (modules): IP66
- Color rendering index R_a: > 80
- Special robust encapsulation
- CE-marked and UL-listed

Product benefits

- Uniform illumination at high LED pitches thanks to Flat Ray technology
- Click and Play: guick and easy click-in of the LED modules, no tools needed
- Excellent module efficacy
- Very long lifetime
- 5-year guarantee

Areas of application

- Signage and illuminated advertising
- Backlighting of double-sided light boxes and pylons
- Permanent outdoor use in enclosed light boxes

Equipment / Accessories

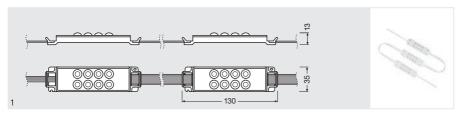
- Several types of OPTOTRONIC® 24 V LED drivers available
- Compatible with BackLED DS Plus G15 mounting profile BX DS-MP
- Compatible with BackLED DS Plus G15 mounting brackets BX DS-MB

References / Links



BackLED RGBW Plus G15 LED modules for light advertising and backlighting





Product name	GTIN (EAN)	٧	W CHAIN	W		Im CHAIN
BA-RGBW-PL G15 ¹⁾	4052899946972	24	55.2	3.7	RGB, White	2310
Product name	Im MODULE	Modules/ Chain		4	No.	
BA-RGBW-PL G15 ¹⁾	154 150	15	В	5	1	

¹⁾ Modules perfectly matched to OSRAM OPTOTRONIC* LED drives (see relevant table) / For current photometric data and important safety, installation and application information, go to work oran conditie-systems / All the technical parameters apply to the entire module in volve of the complex manufacturings for individual product; individual products may vary from the typical values.





Product features

- Connected with flexible cables
- Type of protection (modules): IP66
- Special robust encapsulation
- CE-marked

Product benefits

- Simple fixing with M3 screws
- Broad color mixing palette (in connection with light management systems)
- Uniform backlighting of large surfaces thanks to extremely wide angle optics
- Simple connection with open cable ends
- Dimmable by pulse width modulation (PWM)
- 5-year guarantee

Areas of application

- Dynamic color backlighting
- Dynamic mood lighting
- Spas
- Shops
- Restaurants
- Trade fair lighting
- Permanent outdoor use in enclosed light boxes or channel letters

Equipment / Accessories

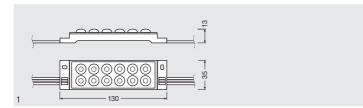
- Several types of OPTOTRONIC® 24 V LED drivers available
- Compatible with BoxLED® mounting profile BX-MP

References / Links



BackLED TW Plus G15 LED modules for light advertising and backlighting









Product name	GTIN (EAN)	_	/	W CHAIN	W	K		Im CHAIN
BA-TW-PL 865-82 ¹⁾	4052899946	958 24		96	4.8	2700-6500	Tunable White	9200
Product name	<u>Im</u>	\(\text{\text{\text{C}}}	Modules/ Chain	B 40	4	No.		
BA-TW-PL 865-82 1)	460	150	20	A+	5	1		



¹⁾ Modules perfectly matched to OSRAM OPTOTRONIC® LED drivers (see relevant table) / For current photometric data and important safety, installation and application information, go to www.osram.com/led-systems / All the technical parameters apply to the entire module. In view of the complex manufacturing process for light-emitting diodes, the specified typical values for the technical LED parameters are merely statistical values that do not necessarily correspond to the actual technical parameters of an individual product; individual products may vary from the typical values.

Product features

- Connected with flexible cables
- Type of protection (modules): IP66
- Light color: dynamic 2,700...6,500 K
- Special robust encapsulation
- CF-marked

Product benefits

- Flexible programmable lighting moods in connection with light management systems
- Uniform backlighting of large surfaces thanks to extremely wide angle optics
- Simple fixing with M3 screws
- UV and IR-free light preserves exhibits
- 5-year guarantee

Areas of application

- Daylight simulation
- Spas
- Shops
- Offices
- Museums, art galleries
- Permanent outdoor use in enclosed light boxes or channel letters

Equipment / Accessories

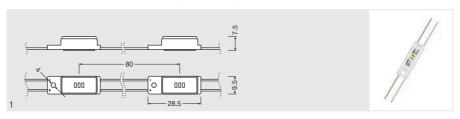
- Seven types of OPTOTRONIC® 24 V LED drivers available
- Compatible with BoxLED® mounting profile BX-MP

References / Links



BackLED XS Basic G15 LED modules for light advertising and backlighting





Product name	GTIN (EAN)		٧	CHAIN	W MODULE	K		<u>Im</u>
BA-XS-BC-865 1)	4052899226	6241	12	12.5	0.25	6500	White	1101
Product name	<u>Im</u>	\triangle	Modules/ Chain		3	No.		
BA-XS-BC-865 1)	22	110	50	Α	5	1		
1) Modules perfectly matched to OSRAM OR	TOTRONIC® LED driv	are (eaa ralaw	ant table) / For curr	ent nhotometric data	and important cafet	v inetallation and an	nlication informati	on an to

¹⁾ Modules perfectly matched to OSRAM OPTOTRONIC" LED drivers (see relevant table) / For current photometric data and important sately, installation and application information, go to www.sorsam.com/de-systems / All the technical parameters apply to the entire module. In view of the complex manufacturing diodes, the specified typical values for the technical LED parameters are merely statistical values that do not necessarily correspond to the actual technical parameters of an individual product, individual products may vary from the typical values.



Product features

- Slim outline
- Connected with flexible cables
- Type of protection (modules): IP66
- Color rendering index R_a: > 80
- Special robust encapsulation
- CE-marked and UL-listed

Product benefits

- Excellent module efficacy
- Very long lifetime
- 5-year guarantee
- Easy to install

Areas of application

- Signage and illuminated advertising
- Backlighting of single and double-sided light boxes (backlighting)
- Permanent outdoor use in enclosed light boxes

Equipment / Accessories

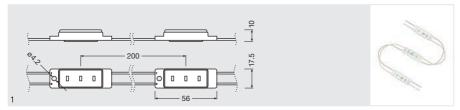
 Several types of OPTOTRONIC® 12 V LED drivers available

References / Links



BackLED M Basic G15 LED modules for light advertising and backlighting







Product name	GTIN (EAN)	V	CHAIN	W MODULE	K		lm CHAIN
BA-M-BC-865 1)	4052899231979	12	30	0.75	6500	White	3090
Product name	Im MODULE	Modules/ Chain		4	No.		
BA-M-BC-865 1)	77.2 120	40	A++	5	1		



¹⁾ Modules parfectly matched to OSRAM OPTORONIC* LED drivers (see relevant table) / For current photometric data and important safety, installation and application information, go to wave osamo.com/det-systems / All the technical parameters apply to the entire module in view of the complex manufacturing diodes, the specified typical values for the technical LED parameters are merely statistical values that do not necessarily correspond to the actual technical parameters of an individual product, individual products may vary from the typical values.

Product features

- Connected with flexible cables
- Type of protection (modules): IP66
- Color rendering index R_a: > 80
- Special robust encapsulation
- CE-marked and UL-listed

Product benefits

- Excellent module efficacy
- Very long lifetime
- 5-year guarantee
- Easy to install

Areas of application

- Signage and illuminated advertising
- Backlighting of single and double-sided light boxes (backlighting)
- Permanent outdoor use in enclosed light boxes

Equipment / Accessories

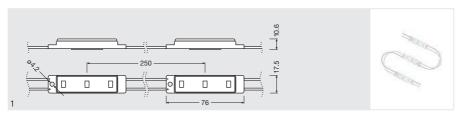
- Compatible with BackLED mounting profile BA-MP
- Several types of OPTOTRONIC® 12 V LED drivers available

References / Links

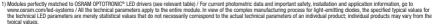


BackLED L Basic G15 LED modules for light advertising and backlighting





Product name	GTIN (EAN)		V	W CHAIN	MODULE	K		lm CHAIN
BA-L-BC-865 1)	4052899231	931	12	45	1.25	6500	White	4374
Product name	<u>Im</u>	ß	Modules/ Chain		4	No.		
BA-L-BC-865 1)	121.5	120	36	A++	5	1		







Product features

- Connected with flexible cables
- Type of protection (modules): IP66
- Color rendering index Ra: > 80
- Special robust encapsulation
- CE-marked and UL-listed

Product benefits

- Excellent module efficacy
- Very long lifetime
- 5-year guarantee
- Easy to install

Areas of application

- Signage and illuminated advertising
- Backlighting of single and double-sided light boxes (backlighting)
- Permanent outdoor use in enclosed light boxes

Equipment / Accessories

- Compatible with BackLED mounting profile BA-MP
- Several types of OPTOTRONIC® 12 V LED drivers available

References / Links



BackLED -

Accessories for LED modules for light advertising and backlighting





Product name	GTIN (EAN)	h [mm]	[mm]	b [mm]	4	Q No.
BA-MP	4052899145863	8	2000	20	24	1
BA-SM-MP	4052899264540	7	2000	14.5	24	2



Product features

- Universally applicable mounting profile for single or double-sided light boxes
- Overall length: 2,000 mm

Product benefits

- Can be easily shortened to any length
- Quick and easy mounting of the profile with selftapping screws or pop rivets
- Quick and simple snap-in fixing of the LED modules, no tools required
- Robust aluminum profile

Areas of application

- Advertising and lettering
- Backlighting of single and double-sided light boxes

Equipment / Accessories

 Suitable for BackLED S/M/L Plus G15, BackLED M/L Basic G15

Accessories for LED modules for light advertising and backlighting



Product name	GTIN (EAN)	† h [mm]	[mm]	b [mm]	4	No.	
BX-MP	4008321981110	16	2365	37.6	24	1	CLICK & PLAY

Product features

- Universally applicable mounting profile for single or double-sided light boxes
- Overall length: 2,365 mm
- Integrated 55 mm mounting grid for simple positioning of the LED modules
- Integrated fixing option for cables

Product benefits

- Can be easily shortened to any length
- Quick and easy mounting of the profile with selftapping screws or pop rivets
- Quick and simple snap-in fixing of the LED modules, no tools required
- Robust aluminum profile

Areas of application

- Advertising and lettering
- Backlighting of single and double-sided light boxes

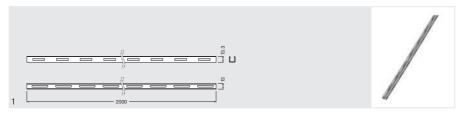
Equipment / Accessories

 Suitable for BoxLED® M/L Plus, BackLED XL/RGBW/TW Plus G15





BackLED DS Plus G15 – Mounting profile Accessories for LED modules for light advertising and backlighting





Product name	GTIN (EAN)	h [mm]	[mm]	b [mm]	a	Q No.
BX-DS-MP	4008321880307	13.3	2000	13	24	1



Product features

- Universally applicable mounting profile for BackLED DS Plus G15 LED modules
- Overall length: 2,000 mm
- Integrated 50 mm mounting grid for simple positioning of the LED modules
- Integrated fixing option for cables

Product benefits

- Can be easily shortened to any length
- Quick and easy mounting of the profile with selftapping screws or pop rivets
- Quick and simple snap-in fixing of the LED modules, no tools required
- Robust aluminum profile

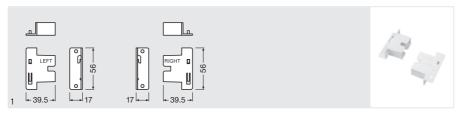
Areas of application

- Signage and illuminated advertising
- Backlighting of double-sided light boxes and pylons
- Permanent outdoor use in enclosed light boxes

Equipment / Accessories

Suitable for BackLED DS Plus G15

BackLED DS Plus G15 – Mounting brackets Accessories for LED modules for light advertising and backlighting



Product name	GTIN (EAN)	h [mm]	[mm]	b [mm]	4	Q No.	
BX-DS-MB	4008321872173	17	39.5	56	150	1	CLICK & PLAY

Product features

- Mounting brackets for BackLED DS Plus G15 mounting profile
- Shipping unit comprises equal quantity of left and right brackets

Product benefits

- Quick and simple snap-in fixing of the LED modules, no tools required
- Robust and corrosion-proof polycarbonate brackets

Areas of application

- Signage and illuminated advertising
- Backlighting of double-sided light boxes and pylons
- Permanent outdoor use in enclosed light boxes

Equipment / Accessories

- Suitable for BackLED DS Plus G15







LED systems are able to exploit their inherent advantages with street lighting and outdoor lighting: They make the required lighting level available with homogeneous illumination and consume less energy than standard lamps. The long lifespan of LEDs with only low decreases in luminous flux is also ideal for the long life cycles existing in outdoor lighting.

OSRAM offers two product series for this application sector. The PrevaLED® Compact Z3 is the successor of the Zhaga-certified PrevaLED® Compact Z2. PrevaLED® Compact represents a high-efficiency, standardized lighting solution achieving outstanding results across all application sectors with exterior lighting as well as for industrial hall lighting.

With PrevaLED® SKY, OSRAM provides an innovative, protected module for street lighting, enabling extremely short luminaire development cycles. The innovative lens technology ensures standard-compliant lighting (in accordance with EN 13201) with good quality of light and high efficiency, as well as a future-safe platform for further LED technology advances.

All modules are optimized for use together with OSRAM OPTOTRONIC® LED drivers.

Within this system combination, the LED modules and LED drivers provide maximum performance and operational safety, including automatic setting of operating current and overtemperature protection (valid for Preval_ED® Compact only).

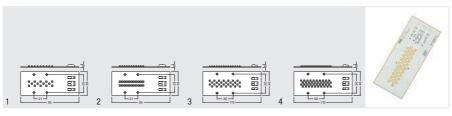


PrevaLED® Compact Z3



PrevaLED® SKY





Product name	GTIN (EAN)	W	K	Ra	Im	lm/W
PL-CP-Z3-2500 740 ¹⁾	4052899299412	17	4000	70	2500	1472)
PL-CP-Z3-4000 730 1)	4052899299436	32	3000	70	4000	125 ²⁾
PL-CP-Z3-4000 740 1)	4052899299450	28	4000	70	4000	143 ²⁾
PL-CP-Z3-6000 730 1)	4052899299474	48	3000	70	6000	125 ²⁾
PL-CP-Z3-6000 740 ¹⁾	4052899299498	43	4000	70	6000	140 ²⁾
PL-CP-Z3-8000 730 1)	4052899299535	64	3000	70	8000	125 ²⁾
PL-CP-Z3-8000 740 ¹⁾	4052899299559	56	4000	70	8000	1432)
PL-CP-Z3-8000 840 ¹⁾	4052899299573	69	4000	80	8000	116 ²⁾





12 01 20 0000 010	100200020	,,,,,,,,,,,,,,,,,,,,,,,,,,,,,,,,,,,,,,,		1000	00	0000	110
Product name	Initial SDCM	T _a	IP		4	No.	
PL-CP-Z3-2500 740 1)	≤5	-40+80	IP54	A++	20	1	
PL-CP-Z3-4000 730 1)	≤5	-40+80	IP54	A+	20	2	
PL-CP-Z3-4000 740 1)	≤5	-40+80	IP54	A++	20	2	
PL-CP-Z3-6000 730 1)	≤5	-40+80	IP54	A+	20	3	
PL-CP-Z3-6000 740 1)	≤5	-40+80	IP54	A++	20	3	
PL-CP-Z3-8000 730 1)	≤5	-40+80	IP54	A+	20	4	
PL-CP-Z3-8000 740 1)	≤5	-40+80	IP54	A++	20	4	
PL-CP-Z3-8000 840 1)	≤5	-40+80	IP54	A+	20	4	

¹⁾ Modules perfectly matched to OSRAM OPTOTRONIC® LED drivers (see relevant table) / For current photometric data and important safety, installation and application information, go to www.osram.com/led-systems / All the technical parameters apply to the entire module. In view of the complex manufacturing process for light-emitting diodes, the specified typical values for the technical LED parameters are merely statistical values that do not necessarily correspond to the actual technical parameters of an individual product; individual products may vary from the typical values.

2) Att module level

Product features

- Asymmetric Lambertian light distribution
- High module efficacy: up to 150 lm/W
- Overtemperature protection (when operated with OT LED driver with LEDset)
- Dimmable to 20 % of nominal output power
- Very long lifetime (L80 B10): up to 100,000 h (temperature at $T_c = 80$ °C)

Product benefits

- Extremely compact high-performance module
- Suitable for various areas of application thanks to high luminous efficacy
- Easy electrical connection thanks to standard connectors
- Future-proof dimensions for reliable designs
- 5-year guarantee

Areas of application

- Suitable for outdoor applications in luminaires with IP > 54
- Outdoor: street lighting and wall washing
- Area lighting
- Areas with high ceilings

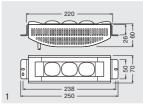
Equipment / Accessories

 System matches to OPTOTRONIC® outdoor LED drivers

References / Links











Product name	GTIN (EAN)	W	K	Ra	lm	Im/W	Initial SDCM
PL-SKY-HP 740 L 150x80 T40S	4052899328136	50	4000	> 70	6000	120	≤5
PL-SKY-LP 740 L 150x80 T40S	4052899328334	25	4000	> 70	3000	120	≤5
PL-SKY-HP 740 L 100x60	4052899328198	50	4000	> 70	6000	120	≤5
PL-SKY-LP 740 L 100x60	4052899328396	25	4000	> 70	3000	120	≤5
PL-SKY-HP 740 L 60x60	4052899328150	50	4000	> 70	6000	120	≤5
PL-SKY-LP 740 L 60x60	4052899328358	25	4000	> 70	3000	120	≤5
PL-SKY-LP 740 L 100x100	4052899328372	25	4000	> 70	3000	120	≤5
PL-SKY-HP 740 L 150x80 T40C	4052899328112	50	4000	> 70	6000	120	≤5
PL-SKY-LP 740 L 150x80 T40C	4052899328310	25	4000	> 70	3000	120	≤5
PL-SKY-HP 740 L 100x100	4052899328174	50	4000	> 70	6000	120	≤5
PL-SKY-HP 840 L 150x80 T40S	4052899328419	50	4000	> 70	6000	120	≤5

Q	Ta	IP		4	No.
ME class	-30+50	IP66	A+	12	1
ME class	-30+50	IP66	A+	12	1
Flood light	-30+50	IP66	A+	12	1
Flood light	-30+50	IP66	A+	12	1
High Bay	-30+50	IP66	A+	12	1
High Bay	-30+50	IP66	A+	12	1
Low Bay	-30+50	IP66	A+	12	1
ME class	-30+50	IP66	A+	12	1
ME class	-30+50	IP66	A+	12	1
Low Bay	-30+50	IP66	A+	12	1
ME class	-30+50	IP66	A+	12	1
	ME class ME class Flood light Flood light High Bay High Bay Low Bay ME class ME class Low Bay	ME class -30+50 ME class -30+50 Flood light -30+50 Flood light -30+50 High Bay -30+50 Low Bay -30+50 ME class -30+50 ME class -30+50 Low Bay -30+50	ME class -30+50 IP66 ME class -30+50 IP66 Flood light -30+50 IP66 Flood light -30+50 IP66 High Bay -30+50 IP66 High Bay -30+50 IP66 Low Bay -30+50 IP66 ME class -30+50 IP66 ME class -30+50 IP66	ME class -30+50 IP66 A+ ME class -30+50 IP66 A+ Flood light -30+50 IP66 A+ Flood light -30+50 IP66 A+ High Bay -30+50 IP66 A+ High Bay -30+50 IP66 A+ Low Bay -30+50 IP66 A+ ME class -30+50 IP66 A+ ME class -30+50 IP66 A+ Low Bay -30+50 IP66 A+	ME class -30+50 IP66 A+ 12 ME class -30+50 IP66 A+ 12 Flood light -30+50 IP66 A+ 12 Flood light -30+50 IP66 A+ 12 High Bay -30+50 IP66 A+ 12 High Bay -30+50 IP66 A+ 12 Low Bay -30+50 IP66 A+ 12 ME class -30+50 IP66 A+ 12 Low Bay -30+50 IP66 A+ 12 Low Bay -30+50 IP66 A+ 12

¹⁾ Modules perfectly matched to OSRAM 0PTOTRONIC® LED drivers (see relevant table) / For current photometric data and important safety, installation and application information, go to www.osram.com/de-systems / All the technical parameters apply to the entrie module. In view of the compiles manufacturing provides, the specified typical values for the technical LED parameters are merely statistical values that do not necessarily correspond to the actual technical parameters of an individual product; individual products may vary from the typical values.

Product features

- Type of protection: IP66
- Impact resistance: IK08

Product benefits

- Optimized light distribution on the road due to specially designed optics
- Integrated heat sink for excellent thermal management
- High energy efficiency with constant current driver
- Allows multiple module configurations in luminaires
- Easy installation and replacement during maintenance
- Long lifetime and good lumen maintenance factor
- 5-year guarantee

Areas of application

- Road lighting classification ME1 and ME2 according to CIE 115:2010
- Area lighting for high and low ceilings in industrial and commercial buildings
- Floodlight for billboards, sports facilities, advertising
- Outdoor use (only roofed areas)

Equipment / Accessories

 System matches to OPTOTRONIC® outdoor LED drivers

References / Links



Product	0T 50/ 120-277/ 800 2DIMLT2 P	OT 50/ 120-277/ 1A2 2DIMLT2 P	OT 100/ 120-277/ 800 2DIMLT2 P	OT 110/ 120-277/ 1A4 2DIMLT2 P	OT 40/ 120-277/ 1A0 4DIMLT2 E	OT 60/ 170-240/ 1A0 4DIMLT2 E	OT 90/ 170-240/ 1A0 4DIMLT2 E	OT 165/ 170-240/ 1A0 4DIMLT2 E
PL-CP-Z3-2500-730	1–2	1	2-4	1-2	1	1-2	2-4	3–6
PL-CP-Z3-2500-740	1–2	1	2-4	1-2	1	1-2	2-4	3–6
PL-CP-Z3-4000-730	1	-	1–2	1	-	1	1–2	2–4
PL-CP-Z3-4000-740	1	-	1–2	1	-	1	1–2	2-4
PL-CP-Z3-6000-730	1	-	1–2	1	-	1	1	2
PL-CP-Z3-6000-740	1	-	1-2	1	-	1	1-2	2-3
PL-CP-Z3-6000-840	-	-	1	1	-	1	1	2
PL-CP-Z3-8000-730	-	-	1	-	-	-	1	1–2
PL-CP-Z3-8000-740	-	-	1	-	-	-	1	1–2
PL-CP-Z3-8000-840	-	-	1	-	-	-	1	1–2

PrevaLED® SKY

Product	OT 50/ 120-277/ 700 P6	0T 100/ 120-277/ 700 P6	0T 180/ 120-277/ 700 P6	0T 250/ 120-277/ 700 P6	0T 50/ 120-277/ 800 2DIMLT2 P	0T 50/ 120-277/ 1A2 2DIMLT2 P	OT 100/ 120-277/ 800 2DIMLT2 P	0T 110/ 120-277/ 1A4 2DIMLT2 P
PL-SKY-LP	1	2-3	4-6	6-9	1	1	2-3	2
PL-SKY-HP	_	1	2-3	3-4	-	-	1	1



LED drivers

Electronic control gears from OSRAM – innovative technology for energy-efficient lighting design	7.02
OSRAM DALI technology	7.05
OPTOTRONIC® Indoor LED drivers	7.08
OPTOTRONIC® Outdoor LED drivers	7.12
OPTOTRONIC® Intelligent Ultraflat – Linear / Area constant current LED drivers – Dimmable DALI	7.14
OPTOTRONIC® Intelligent – Linear / Area constant current LED drivers – Dimmable DALI	7.15
OPTOTRONIC® Intelligent – Linear / Area constant current LED drivers – Non-dimmable	7.17
OPTOTRONIC® FIT – Linear / Area constant current LED drivers – Non-dimmable	7.18
OPTOTRONIC® Intelligent – Compact constant current LED drivers – Dimmable DALI	7.19
OPTOTRONIC® FIT – Compact constant current LED drivers – Non-dimmable	7.21
OPTOTRONIC® ECO – Compact constant current LED drivers – Non-dimmable	7.23
OPTOTRONIC® Cable Clamp – Driver accessories kit	7.25
Summary of LED driver / cable clamp combination	7.25
ELEMENT – Compact constant current LED drivers – Non-dimmable	7.26
OPTOTRONIC® – Constant current LED drivers – Non-dimmable	7.27
OPTOTRONIC® – Constant current LED drivers with phase-cut	7.28
OPTOTRONIC® – Constant voltage LED drivers 24 V with DALI	7.29
OPTOTRONIC® – Constant voltage LED drivers 24 V with 110 V	7.30
OPTOTRONIC® – Constant voltage LED drivers 12 V with 110 V	7.31
OPTOTRONIC® – Constant voltage LED drivers 24 V	7.32
OPTOTRONIC® – Constant voltage LED drivers 12 V	7.33
OPTOTRONIC® – Constant voltage dimmers with DALI	7.34
OPTOTRONIC® – Constant voltage dimmers with DMX	7.35
OPTOTRONIC® – Constant voltage dimmers with 110 V	7.36
OPTOTRONIC® Outdoor – Constant current LED drivers with 4DIM/DALI	7.37
OPTOTRONIC® Outdoor – Constant current LED drivers with 2DIM/010 V	7.38
OPTOTRONIC® Outdoor – Constant current LED drivers – Non-dimmable	7.39
DALI magic – USB to DALI programming interface	7.40
OT Programmer – USB programming interface	7.41
EBN-OS – Inrush current limiter for OPTOTRONIC® LED drivers	7.42
Installation and operating instructions	7.43
Wiring diagrams for LED drivers	7.55



Electronic control gears from OSRAM – innovative technology for energy-efficient lighting design

A perfect combination

Expect more than just components. Expect a perfectly matched system. As one of the world's leading suppliers in the lighting sector, OSRAM provides you with perfectly matched components: innovative LED drivers and LED modules.

Your benefits

- LED drivers and modules from a single source
- Maximum reliability in system operation
- Only one point of contact in all matters relating to lighting

High reliability today and in the future

Opting for ECGs and drivers from ORSAM is always the right decision – customers across the globe appreciate the reliability of our products as well as being able to save time and money. The highly reliable temperature and life-span specifications from OSRAM are particularly valued, with only minimal occurrences of failure even in thermally critical situations. This success is now continuing with the new OPTOTRONIC® LED drivers from OSRAM, which are being installed in an ever greater number of luminaires around the world and are convincing customers with their high flexibility and reliability. OSRAM OPTOTRONIC® Intelligent drivers, for example, are being increasingly used in trunking systems and industrial applications as their high reliability significantly reduces maintenance costs.

Research and development

Providing today what tomorrow needs. Continuous research and development on all OSRAM products promises innovative systems with additional user benefits. For example with LEDset, an innovative interface between OPTOTRONIC® Intelligent drivers and LED modules for the flexible specification of current values required by the modules. These and many other features help users (as well as the OEM and trade sectors) to minimize stock levels and luminaire types, use fewer components and significantly simplify luminaire handling.

Your benefits

- Compliance with current regulations and, in certain cases, conformity with planned regulations
- Maximum energy efficiency in lighting solutions
- The use of standard protocols enhanced by globally unique features
- State-of-the-art technology
- OSRAM's proven quality, reliability and guarantee



Mandarin Gallery, Singapore



OSRAM Manufacturing, Berlin





Audi used car center, Munich/Eching

Fully guaranteed for up to 5 years*

Hundreds of thousands of customers place their trust in us, year after year. In return, we give them guarantees lasting many years. OSRAM LED drivers deliver maximum quality, enabling us to provide a full 3-year or 5-year guarantee depending on the respective LED driver family, LED module or light engine.

OSRAM's guarantees give you the level of safety you expect over a long period of time. And this is something you can rely on.



Your benefits

In the event of a failure within the guarantee period, OSRAM provides a replacement or credit note* for

- all failed LED modules
- all failed light engines
- all failed LED drivers



Central railway station in Warsaw

Excellent experience with 1 billion installed ECGs

Only those supplying maximum quality earn your trust. The performance of OSRAM ECGs is high, with up to 100,000 hours at a maximum failure rate of 10 %. Thanks to this excellent level of reliability, OSRAM ECGs are not only the choice of leading luminaire manufacturers but also of well-known major users across the world. OSRAM has continued to adhere to these principles for the development of the OPTOTRONIC® range of products – at $T_{\rm c}$ max. -10 °C, the OPTOTRONIC® LED drivers even achieve a lifespan of up to 100,000 hours (10 % failure rate).

Due to their high flexibility and reliability, an increasing number of OPTOTRONIC® LED drivers are also being safely used in extreme temperature ranges.

With a million ECGs sold per year, OSRAM receives complaints amounting to less than one-tenth of a percent. There are over 15 million registered OSRAM ECGs in the industrial, retail and public sectors – these figures speak for themselves.

^{*} For conditions and details, go to www.ledvance.com/guarantee; see also page 7.04

Quality from a single source

OSRAM guarantee for LED drivers and LED light sources (light engines and LED modules) - extract from guarantee terms and conditions





LED drivers and LED light sources (light engines and LED modules)

LED drivers and LED light sources (light engines and LED modules)

Guarantee Level 1 **OSRAM** guarantee

Guarantee Level 2 **OSRAM** guarantee

OSRAM offers a full 3-year guarantee on products from the series:

OSRAM offers a full 5-year guarantee on products from the series:

OTe...PC, OT 8/220-240/24,

OT 9/200-240/350 DIM

OTI DALI..., OT DALI, OT FIT...,

OT 9/220-240/350, OT 18/220-240/700DIM OT 20/220-240/24 S, OT 75/120-277/24 E, OT 90/220-240/4X400,

OTe...CS/CS S, OT EASY..., OT...P... (except OT...PC), OT...3DIM LT+E,

OT 120... and on

OT...4DIM LT2 E, OT.../120-277/...2DIMLT P,

light engines & LED modules PrevaLED® Core AC PrevaLED® Linear AC PrevaLED® COIN VALUE Flex

OT 15/220-240/12, OT 18/220-240/450, OT 20/220-240/24, OT 50/220-240/24, OT 75/220-240/24, OT 75/220-240/24 E

light engines & LED modules LINEARlight Rigid, LINEARlight FLEX®. BoxLED®, BackLED, PrevaLED® Value, PrevaLED® Linear 2,

PrevaLED® Linear Slim,

PrevaLED® Area, PrevaLED® Bar, and PrevaLED® Core

PrevaLED® Cube and PrevaLED® Core

OSRAM LMS components

The guarantee starts with commissioning of the corresponding OSRAM LED drivers and/or OSRAM LED light sources and ends no later than 42 months after the OSRAM product was manufactured.

The guarantee starts with commissioning of the corresponding OSRAM LED drivers and/or OSRAM LED light sources as well as OSRAM LMS components and ends no later than 66 months after the OSRAM product was manufactured.

Registration is not required.

For each product from the above-specified series that fails due to a material or manufacturing defect, a replacement or credit note will be provided as part of the guarantee service.

Registration is not required.

For each product from the above-specified series that fails due to a material or manufacturing defect, a replacement or credit note will be provided as part of the guarantee service.

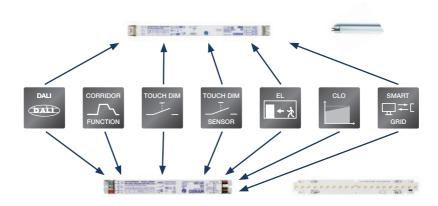
* The full conditions and details of guarantee level 2 can be found on the Internet at www.ledvance.com/guarantee



^{*} The full conditions and details of quarantee level 1 can be found on the Internet at www.ledvance.com/guarantee

OSRAM DALI technology

More functionality for DALI control gears





Wide diversity of control options

OSRAM DALI ECGs for fluorescent lamps and OSRAM DALI LED drivers can be controlled using options ranging from standard push-buttons or motion sensors to room-related DALI control units to bus systems across complete buildings. In addition, the DALI technology provides users with many useful and optionally adjustable functions that go far beyond the DALI standard.

Uniform functionality

OSRAM DALI ECGs for fluorescent lamps and OSRAM DALI LED drivers are controlled using the same OSRAM controller. This provides uniform functionality for DALI-controlled lighting installations. By means of the Building Management System (BMS) or the OSRAM DALI magic analysis tool, users and system integrators can program the optimal functionality for any specific application. Communication takes place via the DALI interface, using DALI-compliant commands to program the OSRAM-specific functions.



Optimized for the DALI standard

Due to their strict adherence to the DALI standard, OSRAM DALI ECGs and DALI LED drivers are used worldwide. They are renowned for their excellent compatibility with control gears and BUS systems from established providers. By means of the OSRAM DALI magic analysis and programming tool, OEMs or system integrators can use DALI-compliant commands to program or tune the appropriate DALI parameters and OSRAM-specific functions for a specific application. For many years now, OSRAM

DALI ECGs and DALI LED drivers have been operating reliably and energy-efficiently in numerous major DALI installations with over 10,000 devices.

DALI Edition 2

The new DALI standard in line with IEC 62386 (DALI Edition 2) has an extended protocol that also permits lighting control components such as sensors and couplers to be directly connected to the DALI line. Due to the fact that many control components can be powered directly via the DALI line, this simplifies installation and considerably cuts costs. DALI control components use a separate address area. This means the 64 DALI addresses remain usable for ECGs and LED drivers. DALI ECGs and LED drivers certified according to DALI Edition 2 have been tested for DALI compliance and interoperability using a standard, vendor-neutral test. Because they are downwards compatible, there are no problems using them to extend existing systems or as a replacement for older devices.

Extended areas of application

OSRAM DALI ECGs and OSRAM DALI LED drivers feature the following functions that supplement the DALI standard. These can be configured using Tuner4TRONIC® and DALI magic.



Directly adjustable lighting profile for maximum convenience and security

The corridor functionality available in all OSRAM DALI ECGs permits configuration of a lighting profile over up to 2 levels. This defines the extent to which brightness val-



Easy switching and dimming of up to 20 DALI ECGs

In addition to the complete DALI functionality, OSRAM DALI ECGs support Touch DIM® operation. With Touch DIM®, standard push-buttons (suitable for mains power) can be used to switch and dim lighting and save a desired brightness value.



Presence- and daylight-dependent control without an additional control unit

Presence- and daylight-dependent lighting control can be implemented simply by using Touch DIM® LS/PD LI sensors in combination with up to 4 DALI ECGs. The desired brightness values can be saved by double-clicking a standard push-button. An automatic standby switch-off can be configured to respond to sufficient daylight.



Monitoring of operating parameters

OSRAM DALI control gears meet even the strictest of project requirements. To ensure optimum operation, values such as the current mains power input (energy consumption), lamp/module burn time, overvoltage and ECG operating temperature can be monitored.



Optional Power2LAMP efficiency modification (only with fluorescent lamp ECGs)

A further interesting supplementary function for both users and luminaire manufacturers is the optionally configurable Power2LAMP mode. If, for example, the DALI ECG (wattage-regulated ECG) is used in "ex-works" mode, a T5 energy-saver lamp is operated with approx. 10% more wattage (e.g. a T5 EnergySaver 73 W is operated with 80 W lamp wattage) and users benefit from higher absolute luminous flux. Optionally, DALI ECGs can be set to the nominal wattage for EnergySaver lamps using the OSRAM DALI Wizard. This saves energy and enables a higher ambient temperature of the luminaire in certain applications.



Emergency light: optional DC voltage detection

In addition to DALI-compliant functions such as system failure level (disconnecting the control line), OSRAM DALI control gears feature the automatic detection of DC voltage supply. When DC voltage is detected, a preprogrammed luminous flux level between 0...100 % is implemented. The factory setting for the luminous flux level is 15 %. This luminous flux value can be additionally protected from inadvertent over-writing by setting a locking bit. The locking bit can be set either on the bus system or with OSRAM DALI magic.



CLO function (constant lumen output) with DALI LED drivers

Activating the CLO function enables constant luminous flux over the complete LED lifetime. This saves power at the required lighting level and also protects the LED modules throughout their service life. Although not activated as a factory setting, this function is pre-set to a starting value of 70%, rising to 100% over the lifetime of the LED modules. This is programmable over 4 levels.

Further optionally configurable functions

- Switching between logarithmic and linear dimming curves for the convenient mixing of light colors.
- To activate an automatic burn-in function with a 100 h meter, a flag can be set in the DALI ECGs for fluorescent lamps following relamping.



Wireless

Devices with NFC technology in combination with OSRAM Tuner4TRONIC® permit the contactless programming of OPTOTRONIC® during and after the manufacturing process.

The luminaire can also be configured within the lighting system without connecting mains voltage.

The customer's desired lighting profile can be configured by means of fast and reliable programming within the respective lighting installation.





Tuner4TRONIC

Tuner4TRONIC® is a simple and intuitive programming tool. It can be used to individually configure DALI LED driver functions such as CLO and output current.

When using the **T4T service** module for the Windows® tablet, the necessary programming can be taken into the lighting installation.

A wide range of configurations can be quickly programmed without endangering the luminaire guarantee.



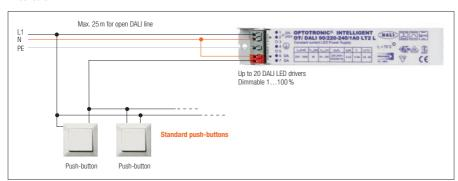
DALI magic hardware



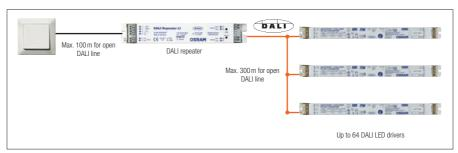


QTi DALI DIM - DALI or Touch DIM® in one unit

 Touch DIM® – dimming without dimmers through the direct connection of standard push-buttons or standard motion sensors



- Operation of up to 64 DALI LED drivers via repeaters



OPTOTRONIC® Indoor LED drivers





OPTOTRONIC® - a key component for LED systems

LED drivers are a key component in LED solutions. The OPTOTRONIC® portfolio meets all the necessary requirements and provides the basis for applications with highquality light, long life, exceptional reliability and attractive designs. Containing products with differing ranges of features, the portfolio offers the ideal LED driver for any specific application.

Depending on the application, customers can choose between the following OPTOTRONIC®

- 1. OPTOTRONIC® Linear constant current LED driver
- 2. OPTOTRONIC® Compact constant current LED driver 3. OPTOTRONIC® constant voltage LED driver
- 4. ELEMENT simple constant current LED driver

1. The most important features of OPTOTRONIC® Linear constant current LED drivers

- All housings with 30x21 mm profile/new ultra-flat LED driver with only 30x11 mm profile
- OPTOTRONIC® Intelligent DALI window drivers are based on a digital platform and fully programmable
- 3 ON/OFF driver families:

- OPTOTRONIC® Intelligent window driver
 OPTOTRONIC® FIT, 3 selectable currents
 OPTOTRONIC® FIT with fixed output current
- SELV and non-isolated versions; many possible combinations with each LED module







ı

OPTOTRONIC® Intelligent window driver (SELV)

Dimmable (DALI): Dimmable (DALI): OPTOTRONIC® Intelligent window driver (non-isolated)

Not dimmable: OPTOTRONIC® Intelligent window driver (non-isolated)

Not dimmable: OPTOTRONIC® FIT 3 selectable currents (SELV)

Not dimmable: OPTOTRONIC® FIT Fixed output (non-SELV)

	(SELV)	(non-isolated)	(non-isolated)	(SELV)	
Dimming					
Comfort dimming AM+PWM					
Lowest dimming level	1 %	1 %			
DALI DT6					
Touch DIM®/Touch DIM® Sensor					
Corridor function					
DC operation					
Emergency lighting*					
Fixed DC level			(on/off by current modulation)	•	•
Adjustable DC level	(by software)	(by software)			
Output current					
Adjustable	(by software and/or resistor)	(by software and/or resistor)	(by resistor)	CS)	
Current tolerances [%]	≤5**	≤5	≤5	≤20	≤10
Ripple at 100 Hz [%]	<1	<10	<10	< 7	<10
Functions and performances					
Overtemperature protection					
Energy efficiency	up to 91 %	up to 92 %	up to 92 %	up to 87 %	up to 90 %
CLO					
Stand-by losses [W]	< 0.5	< 0.3			
Input voltage range [V]	220-240	220-240	220-240	220-240	220-240
Permissible switching cycles	150000	150000	150000	150000	150000
Lifetime [h]***	100000	100000	100000	100000	100000
T _a range [°C]	-25+50	-25+50	-25+50	-25+50	-25+50

Suitable for luminaire class****

ı

ı

7.09

^{*} In line with IEC 61347-2-13

** Version with <2 % available soon

*** Operation at max. T_s -10 K, maximum failure rate of 10 %

***Special release for protection class II luminaires possible on request

AM = Amplitude modulation PWM = Pulse width modulation DT6 = DALI Device Type 6 CS = Current setting, flexible CL0 = Constant Lumen Output

2. The most important features of OPTOTRONIC® Compact constant current LED drivers

- OPTOTRONIC® Intelligent DALI window drivers are based on a digital platform and are fully programmable

- 2 ON/OFF driver families:
 - OPTOTRONIC® FIT and OPTOTRONIC® ECO 3 selectable currents
- OPTOTRONIC® ECO PC Dimmable via phase-cut (10-100%, depending on dimmer)
- Many possible combinations with LED modules

OPTOTRONIC® Compact LED driver portfolio









OPTOTRONIC® Intelligent DALI

Dimmable (DALI): Fixed output: 3 selectable currents***

Fixed output:

Dimmable (PC): OPTOTRONIC® FIT OPTOTRONIC® ECO OPTOTRONIC® ECO Phase Cut

		ourronto		
Dimming				
Comfort dimming AM+PWM				
Lowest dimming level	1 %			10%
Type of dimming	■ DALI DT6			Trailing- or leading-edge phase control
Touch DIM®				
Corridor function				
DC operation				
Emergency lighting*				
Fixed DC level				
Adjustable DC level	(by software)			
Output current				
Adjustable	(by software and/or resistor)	CS)	CS)	
Current tolerances [%]	5	10	5	10
Ripple at 100 Hz [%]	<2	<5	<20<30	<25<35
Functions and performances				
Overtemperature protection				
Connectable during operation				
CLO				
Stand-by losses [W]	< 0.5			
Input voltage range [V]	220-240	220-240	220-240	220-240
Permissible switching cycles	150000	150000	100000	100000
Lifetime [h]**	100000	100000	100000	100000
T _a range [°C]	-20+50	-20+50	-20+50	-20+50
Suitable for protection class	l + II	l + II	I + II	l + II



 $^{^{\}rm a}$ In line with IEC 61347-2-13 $^{\rm **}$ Operation at max. $T_{\rm c}$ -10 K, maximum failure rate of 10 % $^{\rm ***}$ Updated version with operating window

AM = Amplitude modulation PWM = Pulse width modulation DT6 = DALI Device Type 6 CS = Current setting, flexible CL0 = Constant Lumen Output

Ceiling installations with cable clamps

OPTOTRONIC® Compact from OSRAM for indoor use can easily be retrofitted with suitable cable clamps at any time. If an independent installation is required, the same driver can be used with the additional cable clamp. Simply order the appropriate cable clamp from OSRAM.





CABLE CLAMP A Style TL

CABLE CLAMP B Style TL





CABLE CLAMP B Style

CABLE CLAMP D Style

3. OPTOTRONIC® constant voltage LED drivers

For modular and flexibly scalable LED systems, constant voltage LED drivers with an output voltage of 12 V and 24 V in a wattage range of up to 240 W are the most suitable. In this product spectrum, OSRAM offers LED drivers with integrated control interface (DALI, 1...10 V, EASY) as well as with externally combinable control units (DALI, DMX, 1...10 V). Electrical isolation between the primary and secondary side (SELV, SELV-equivalent) and reversible overload, short-circuit and overtemperature protection mechanisms enable safe and reliable LED system installation.

4. The most important features of ELEMENT – compact constant current LED drivers

- Simple, fixed current ON/OFF SELV driver family up to 60 W
- Suitable for LEDs with chip-on-board technology and discrete LEDs
- < 40 % ripple current
- < 30.000-hour lifespan</p>
- Suitable for luminaire installation and separate mounting



OPTOTRONIC® OT 50/220-240/24



ELEMENT LD 60/220...240/1A4



OPTOTRONIC® Outdoor LED drivers

OPTOTRONIC® LED drivers for outdoor applications

Long life, low maintenance and high efficiency are very important for outdoor applications. OPTOTRONIC® LED drivers for outdoor applications fulfill these expectations and exploit the advantages of LED-based light sources. The high flexibility of these devices enables the optimal adaptation to required lighting conditions as well as the cost optimization of LED luminaire systems.

Significant energy savings as well as a reduction of CO₂ emissions can be achieved thanks to the integrated dimming functions (depending on the device family). Because

of the large operating window (voltage/current) of these LED drivers, both OSRAM LED modules for outdoor applications (see page 6.110) as well as customer-specific LED modules can be operated. OSRAM sets new standards with integrated overvoltage protection for protection class I and II luminaires.

The following three constant current LED driver families are available for outdoor applications:

	ON/OFF	2DIM DESIGNATION	4DIM
Product name	OT 700 P5	OT 2DIMLT2 P	OT 4DIMLT2 E
Output power	17-250W	10-110W	6-165W
Output current	700 mA	105–800 mA 180–1250 mA/1400 mA	70–1050 mA
Isolation prim./sec.	Double	Double	Double
Surge voltage strength			
L - N	6 kV	6 kV	6 kV
L/N - Earth	6 kV	6 kV	8 kV
Dimming functionality			
StepDIM	_	(●) ¹⁾	•
AstroDIM	_	•	•
AstroDIM (incl. presence detection)	_	(●) 1)	•
MainsDIM	_	_	•
0-10V	_	•	_
DALI	_	_	•
CLO function (constant lumen output)	_	•	•
LED module interface			
LEDset2	_	•	•
Programming software			
Tuner4TRONIC®	_	•	•
Programming tool			
DALI magic	_	_	•
OT Programmer		•	
\ With oxtornal ralay			

1) With external relay

Control interfaces/dimming possibilities

Stand-alone control



AstroDIM

AstroDIM provides multi-stage night-time power reduction based on an internal timer referenced to the power ON/OFF time. There is no need for an external control infrastructure. The unit automatically performs a dimming profile based on the predefined scheduled reference to the midpoint, which is calculated based on the power ON/OFF times.



Presence-controlled

In this dimming mode, the light output can be adjusted to the activity around each light point with an additional external sensor powered by the mains, regardless of the actual dimming level of the AstroDIM mode.

Group control



StepDIM

The StepDIM (bi-power) mode allows switching between two output levels, the "normal" mode and the "reduced load" mode, by means of an additional switched phase. In the "reduced load" mode, the driver reduces the lighting level and therefore the energy consumption. The light levels can be preprogrammed flexibly.



MainsDIM

This feature is mainly used in combination with magnetic ballasts for outdoor applications. The light output is reduced by lowering the mains voltage. The reduction of the mains voltage is applied by a controller in the distribution cabinet.

Network control



DALI

In DALI mode, the driver can be integrated into a light management system such as the OSRAM Street Light Control system. The standardized DALI interface enables bi-directional communication between the driver and the light management system, which means that stepless dimming, status requests and addressing of each individual luminaire are possible.



0-10V

With a 0-10V interface, the driver can be integrated into a light management system such as the OSRAM Street Light Control system. This uni-directional interface allows adjusting the light output of the system.

Additional energy-saving features



Constant lumen

To ensure the maintenance interval of the system, the light level must be achieved also at the end of the entire lifetime. Due to lumen depreciation of the light source over time, the system usually needs to be overpowered at the beginning, which leads to increased energy cost. This is not necessary by means of the constant lumen function as the operating output is adjusted continuously to compensate for the lumen loss.



LEDset2 + tuning factor

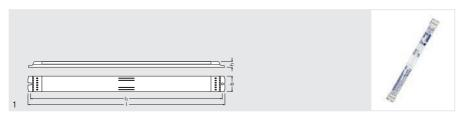
LEDset2 is a multi-vendor LED module interface which ensures optimal efficiency, a high level of reliability and the adaptability of the LED drivers to the latest LED technologies without reprogramming. In case the necessary light level falls between two lumen packages, it can be adjusted by the tuning factor. This allows further energy reduction and prevents unnecessary light pollution.

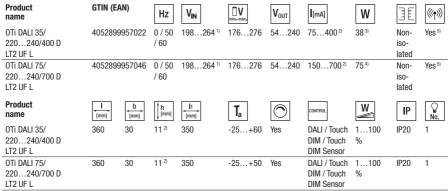


High overvoltage protection

With the OSRAM-developed EQUI connection, these drivers (depending on the OPTOTRONIC® family type) offer a high overvoltage protection up to 8 kV in common mode (6 kV in differential mode) for protection class I or II, protecting not only the LED driver, but also the connected module.









Product features

- Supply voltage: 220...240 V
- Line frequency: 0 Hz 50 Hz 60 Hz
- Line voltage: 198...264 V
- Safety according to EN 61347-1, 61347-2-3, 61347-2-13, 62384
- RI suppression according to EN 55015:2007+A1:2007/CDN
- Line harmonics according to EN 61000-3-2
- Immunity according to EN 61547
- Lifetime: up to 100,000 h (temperature at T_c = 65 °C, max, 10 % failure rate)

Product benefits

- Ultraflat housing design (11mm height ±5 %) for innovative luminaire design and new applications
- Easy and fast wireless luminaire programming for Near Field Communication
- Versatile DALI window driver up to 75 W due to flexible output characteristic
- DALI Edition 2 (IEC 62386 ed 2) integrated (summer
- Very high efficiency and reliability
- Protection of the system thanks to thermal management and Smart Control
- Higher quality of light thanks to low output ripple current

Versatile scope of application due to OSRAM DALI Technology

- Easy to use in corridors and restrooms because of three-level corridor function
- Touch DIM® application: easy to control via pushbutton or sensor
- Energy-efficient Touch DIM® operation due to automatic switch-off at sufficient residual light
- Suitable for emergency installations (according to EN 60598-2-22 and IEC 61347-2-13, appendix J) thanks to DC detection (0 Hz, pulsating DC), on/off switchable
- Feedback of power consumption and operating hours (Fit for SMART GRID)
- Suitable for buildings according to EPBD/BREEAM/ LEED due to automatic Constant Lumen Output setting

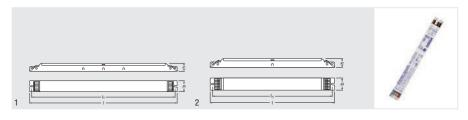
Areas of application

- Perfect fit in applications and luminaires with slim design such as free floor-standing, pending, surfacemounted luminaires or LED panels
- Installation in emergency lighting systems according to IEC 61347-2-13, appendix J
- Suitable for use in luminaires with flexible current setting (DALI, CLO, LEDset)
- Suitable for luminaires of protection class I



³⁾ Partial load 4...38 W 4) Partial load 9.7...75 W 5) Near Field Communication

Linear / Area constant current LED drivers - Dimmable DALI



Product name	GTIN (EAN)	Hz V _{IN}	$\boxed{\textbf{I}_{\text{min-max.}}} \qquad \boxed{\textbf{V}_{\text{OUT}}} \qquad \boxed{\textbf{I}_{\text{[mA]}}}$	W 3E	I b [mm]
OTI DALI 35/220240/700 LT2 L	4052899245389	0 / 50 198264 ¹⁾ / 60	176276 20542 2007004	35 ⁶⁾ SELV	360 30
OTi DALI 50/220240/1A4 LT2 L	4052899028098	0 / 50 198264 ¹⁾ / 60	176276 2054 ²⁾ 6001400 ⁵⁾	54 ⁷⁾ SELV	360 30
OTI DALI 80/220240/1A6 LT2 L	4052899028074	0 / 50 198264 ¹⁾ / 60	176276 2054 ²⁾ 6001550 ⁵⁾	80 ⁸⁾ SELV	360 30
OTI DALI 80/220240/2A1 LT2 L	4052899028050	0 / 50 198264 ¹⁾ / 60	176276 2054 ²⁾ 10002100 ⁵	9) 80 ⁹⁾ SELV	360 30
OTI DALI 35/220240/350 D LT2 L	4052899957053	0 / 50 198264 ¹⁾ / 60	176276 54240 75350 ⁵	35 ¹⁰⁾ Non- iso- lated	280 30
OTI DALI 60/220240/550 D LT2 L	4052899188662	0 / 50 198264 ¹⁾ / 60	176276 54240 120550 ⁵	60 ¹¹⁾ Non- iso- lated	280 30
OTI DALI 90/220240/1A0 LT2 L	4008321867568	0 / 50 198264 ¹⁾ / 60	176276 54240 2501000 ⁵	90 ¹²⁾ Non- iso- lated	280 30
Product name	h [mm]	T _a	CONTROL W pro-tection class	IP 🗗	No.
OTi DALI 35/220240/700 LT2 L	21 350	-25+60 Yes	DALI / Touch 1100 % ³⁾ I DIM / Touch DIM Sensor	IP20 20	1
OTI DALI 50/220240/1A4 LT2 L	21 350	-25+50 Yes	DALI / Touch 1100 % 3) I DIM / Touch DIM Sensor	IP20 20	1
OTI DALI 80/220240/1A6 LT2 L	21 350	-25+50 Yes	DALI / Touch 1100 % 3 I DIM / Touch DIM Sensor	IP20 20	1
OTI DALI 80/220240/2A1 LT2 L	21 350	-25+45 Yes	DALI / Touch 1100 % 3) I DIM / Touch DIM Sensor	IP20 20	1
OTi DALI 35/220240/350 D LT2 L	21 270	-25+60 Yes	DALI / Touch 1100 % 3) I DIM / Touch DIM Sensor	IP20 20	2
OTI DALI 60/220240/550 D LT2 L	21 270	-25+60 Yes	DALI / Touch 1100 % 3) I DIM / Touch DIM Sensor	IP20 20	2
OTI DALI 90/220240/1A0 LT2 L	21 270	-25+50 Yes	DALI / Touch 1100 % 3) I DIM / Touch DIM Sensor	IP20 20	2





Permitted voltage range
 Maximum 60 V
 For maximum nominal output current
 ±2%

^{5) ±5%} 6) Partial load 4...37 W 7) Partial load 12...54 W 8) Partial load 12...80 W 9) Partial load 32...80 W 10) Partial load 3...35 W 11) Partial load 6.5...60 W 12) Partial load 13.5...90 W

Product features

- Supply voltage: 220...240 V
- Line frequency: 0 Hz 50 Hz 60 Hz
- Line voltage: 198...264 V
- Safety according to EN 61347-1, 61347-2-3, 61347-2-13, 62384
- RI suppression according to
- EN 55015:2007+A1:2007/CDN
- Line harmonics according to EN 61000-3-2
- Immunity according to EN 61547
- Lifetime: up to 100,000 h (temperature at $T_c = 65$ °C, max. 10 % failure rate)
- SELV and non-isolated versions available

Product benefits

- Versatile DALI window driver up to 90 W due to flexible output characteristic
- DALI Edition 2 (IEC 62386 ed 2) integrated (summer 2016)
- Very high efficiency and reliability
- Protection of the system thanks to thermal management and Smart Control

Versatile scope of application due to OSRAM DALI Technology

- Easy to use in corridors and restrooms because of three-level corridor function
- Touch DIM® application: easy to control via pushbutton or sensor
- Energy-efficient Touch DIM® operation due to automatic switch-off at sufficient residual light
- Suitable for emergency installations (according to EN 60598-2-22 and IEC 61347-2-13, appendix J) thanks to DC detection (0 Hz, pulsating DC), on/off switchable
- Feedback of power consumption and operating hours (Fit for SMART GRID)
- Suitable for buildings according to EPBD/BREEAM/ LEED due to automatic Constant Lumen Output setting

Areas of application

- Installation in emergency lighting systems according to IEC 61347-2-13, appendix J
- Suitable for use in luminaires with flexible current setting (DALI, CLO, LEDset)
- Suitable for luminaires of protection class I



Linear / Area constant current LED drivers - Non-dimmable



Product name	GTIN (EAN	N)	Hz	V _{IN}	Uminmax.	V_{OUT}	I[mA]	W	38	[mm]
OTi 60/220240/550 D LT2 L	40528991	88419	0 / 50 / 60	198264 1)	176276	54240	120550 ²⁾	60 ³⁾	Non- iso- lated	280
OTi 90/220240/1A0 D LT2 L	40528991	88556	0 / 50 / 60	198264 ¹⁾	176276	54240	2501000 ²⁾	904)	Non- iso- lated	280
Product name	b [mm]	h [mm]	I1 [mm]	Ta		pro- tection class	IP	đ		
OTi 60/220240/550 D LT2 L	30	21	270	-25+6	0 No	I	IP20	20	1	
OTi 90/220240/1A0 D LT2 L	30	21	270	-25+5	0 No	I	IP20	20	1	



^{2) ±5%} 3) Partial load 6.5...60 W 4) Partial load 13.5...90 W

Product features

- Supply voltage: 220...240 V
- Line frequency: 0 Hz 50 Hz 60 Hz
- Line voltage: 198...264 V
- Safety according to EN 61347-1, 61347-2-3, 61347-2-13, 62384
- Module operation according to EN 60929
- RI suppression according to EN 55015:2007+A1:2007/CDN
- Line harmonics according to EN 61000-3-2
- Immunity according to EN 61547
- Lifetime: up to 100,000 h (temperature at T_c = 65 °C, max. 10 % failure rate)

Product benefits

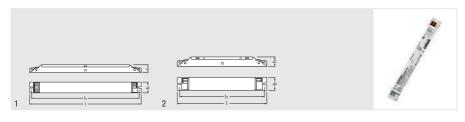
- Versatile window driver up to 90 W due to flexible output characteristic
- Very high efficiency and reliability
- Protection of the system thanks to thermal management and Smart Control

Areas of application

- Installation in emergency lighting systems according to IEC 61347-2-13, appendix J
- Suitable for installation in emergency lighting systems according to EN 60598-2-22
- Suitable for use in luminaires with flexible current
- Suitable for luminaires of protection class I



Linear / Area constant current LED drivers - Non-dimmable



Product name	GTIN (EAN)	Hz		V -max.	V_{OUT}	[mA]	W	3E	[mm]
0T FIT 35/220240/700 CS L	4052899032828	0 / 50 / 60	198264 ¹⁾ 17	6276	27542)	700 / 600 / 500 ³⁾	35 ⁴⁾	SELV	280
OT FIT 50/220240/1A0 CS L	4052899032804	0 / 50 / 60	198264 ¹⁾ 17	6276	27542)	1050 / 925 / 800 ³⁾	55 ⁵⁾	SELV	280
0T FIT 80/220240/1A6 CS L	4052899032781	0 / 50 / 60	198264 ¹⁾ 17	6276	27542)	1550 / 1400 / 1200 3)	80 ⁶⁾	SELV	360
OT FIT 30/220240/125 D L	4052899222557	0 / 50 / 60	198264 ¹⁾ 17	6276	54216	125 ³⁾	277)	Non- isolated	210
OT FIT 50/220240/250 D L	4052899222571	0 / 50 / 60	198264 ¹⁾ 17	6276	54216	250 ³⁾	54 ⁸⁾	Non- isolated	210
OT FIT 50/220240/350 D L	4052899222595	0 / 50 / 60	198264 ¹⁾ 17	6276	54150	350 ³⁾	52 ⁹⁾	Non- isolated	210
Product name	b h [mm]	[mm]	Ta		pro- tection class	IP	đ	n Q No.	
0T FIT 35/220240/700 CS L	30 21	270	-25+50	No	I	IP20	20	1	
OT FIT 50/220240/1A0 CS L	30 21	270	-25+50	No	I	IP20	20	1	
OT FIT 80/220240/1A6 CS L	30 21	350	-25+50	No	I	IP20	20	1	
OT FIT 30/220240/125 D L	30 21	200	-15+50	No	I	IP20	20	2	
OT FIT 50/220240/250 D L	30 21	200	-15+50	No	I	IP20	20	2	
OT FIT 50/220240/350 D L	30 21	200	-15+50	No	I	IP20	20	2	

- 1) Permitted voltage range 2) Maximum 60 V 3) ±10% 4) Partial load 13...35 W 5) Partial load 23...55 W 6) Partial load 32...35 W 7) Partial load 68...27 W 8) Partial load 13.5..54 W 9) Partial load 13.5..54 W

Product features

- Supply voltage: 220...240 V
- Line frequency: 0 Hz 50 Hz 60 Hz
- Line voltage: 198...264 V
- Safety according to EN 61347-1, 61347-2-3, 61347-2-13, 62384
- RI suppression according to EN 55015:2007+A1:2007/CDN
- Line harmonics according to EN 61000-3-2
- T_c = 65 °C, max, 10 % failure rate)
- SELV and non-isolated versions available

to IEC 61347-2-13, appendix J - Immunity according to EN 61547 - Suitable for use in luminaires with flexible current

- Lifetime: up to 100,000 h (temperature at setting (Tri-Tap) or fixed current
 - Suitable for luminaires of protection class I

- Safety requirement due to overload,

High efficiency and reliability

current

Areas of application

overtemperature, Hot Plug protection

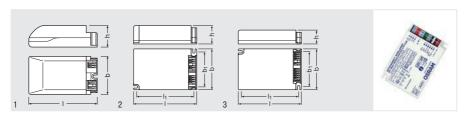
- Higher quality of light thanks to low output ripple

Installation in emergency lighting systems according

Product benefits

- Versatile scope of application due to output power range of up to 80 W





Product name	GTIN (EA	AN)	Hz	V _{IN}	ŬV minmax.	V _{OUT}	[[mA]	W	38	[mm]	b [mm]
OTI DALI 15/220240/1A0 LT2	4052899	324879	0 / 50 / 60	1982641)	176276	7.554 2)	15010504)	18 ⁵⁾	SELV	95	53
OTI DALI 25/220240/700 LT2	4052899	919457	0 / 50 / 60	198264 ¹⁾	176276	1254 ²⁾	180700 4)	27 6)	SELV	103	67
OTI DALI 35/220240/1A0 LT2	4052899	919440	0 / 50 / 60	198264 ¹⁾	176276	1554 ²⁾	3501050 ⁴⁾	35 ⁷⁾	SELV	103	67
OTI DALI 50/220240/1A4 LT2 FAN	4052899	919433	0 / 50 / 60	1982641)	176276	1554 ²⁾	60014004)	55 ⁸⁾	SELV	110	75
Product name	h [mm]	I1 [mm]	b1 [mm]	T a	\bigcirc	CONTROL	W	pro- tection class	IP	4	No.
OTi DALI 15/220240/1A0 LT2	30	-	-	-20+50	Yes	DALI / Touch DIM / Touch DIM Sensor	1100 % 3)	1/11	IP20	20	1
OTi DALI 25/220240/700 LT2	29.5	94	58	-20+50	Yes	DALI / Touch DIM / Touch DIM Sensor	1100 % 3)	1/11	IP20	20	2
OTi DALI 35/220240/1A0 LT2	29.5	94	58	-20+50	Yes	DALI / Touch DIM / Touch DIM Sensor	1100 % ³⁾	1/11	IP20	20	2
OTI DALI 50/220240/1A4 LT2 FAN	25	99	64	-20+50	Yes	DALI / Touch DIM / Touch DIM Sensor	1100 % 3)	1/11	IP20	20	3
1) Permitted voltage range											





¹⁾ Permitted voltage range 2) Maximum 60 V 3) For maximum nominal output current 4) ±5% 5) Partial load 3...18 W 6) Partial load 7...27 W 7) Partial load 15...35 W 8) Partial load 22...55 W

Product features

- Supply voltage: 220...240 V
- Line frequency: 0 Hz 50 Hz 60 Hz
- Line voltage: 198...264 V
- Safety according to EN 61347-1, 61347-2-3, 61347-2-13, 62384
- RI suppression according to EN 55015:2007+A1:2007/CDN
- Line harmonics according to EN 61000-3-2
- Immunity according to EN 61547
- Lifetime: up to 100,000 h (max, 10 % failure rate)
- Independent connection via through-looping (except OTi DALI 15)

Product benefits

- Versatile DALI window driver due to flexible output characteristic
- DALI Edition 2 (IEC 62386 ed 2) integrated (summer 2016)
- Very high efficiency and reliability
- Protection of the system thanks to thermal management and Smart Control
- High-quality dimming of 1...100 % by amplitude dimming (OTi DALI 15)
- Soft switch-off function

Versatile scope of application due to OSRAM DALI Technology

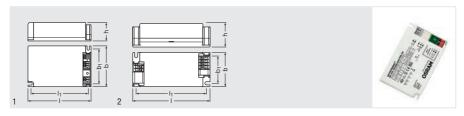
- Easy to use in corridors and restrooms because of three-level corridor function
- Touch DIM® application: easy to control via pushbutton or sensor
- Energy-efficient Touch DIM® operation due to automatic switch-off at sufficient residual light
- Suitable for emergency Installations (according to EN 60598-2-22 and IEC 61347-2-13, appendix J) thanks to DC detection (0 Hz, pulsating DC), on/off switchable
- Feedback of power consumption and operating hours (Fit for SMART GRID)
- Suitable for buildings according to EPBD/BREEAM/ LEED due to automatic Constant Lumen Output setting

Areas of application

- Installation in emergency lighting systems according to IEC 61347-2-13, appendix J
- Suitable for use in luminaires with flexible current setting (DALI, CLO, LEDset)
- Suitable for indoor SELV installations
- Suitable for luminaires of protection classes I and II
- Suitable for downlights, spotlights, LED panels etc.
- Installation and independent mounting via Cable Clamp Kit possible (depending on version of product)



Compact constant current LED drivers - Non-dimmable



Product name	GTIN (EAN)	Hz	V _{IN}	Ŭ V min₋-max.	V_{OUT}	[[mA]	W	3E	[mm]
OT FIT 15/220240/500 LT2 S	4052899956995	50 / 60	198264 ¹⁾	-	1550	150500	18 ⁴⁾	SELV	97
OT FIT 25/220240/700 LT2 S	4052899957008	50 / 60	198264 ¹⁾	-	1550	300700	27 5)	SELV	97
OT FIT 40/220240/1A0 LT2 S	4052899957015	50 / 60	198264 ¹⁾	-	1550	5001050	40 ⁶⁾	SELV	97
OT FIT 15/220240/350 CS	4052899919426	0 / 50 / 60	198264 ¹⁾	176276	27542)	250 / 300 / 350 ³⁾	19 ⁷⁾	SELV	103
OT FIT 25/220240/500 CS	4052899919419	0 / 50 / 60	198264 ¹⁾	176276	2754 ²⁾	400 / 450 / 500 ³⁾	27 ⁸⁾	SELV	103
OT FIT 35/220240/700 CS	4052899919402	0 / 50 / 60	198264 ¹⁾	176276	2754 ²⁾	550 / 600 / 700 ³⁾	37.8 ⁹⁾	SELV	103
OT FIT 50/220240/1A0 CS	4052899166318	0 / 50 / 60	198264 ¹⁾	176276	2754 ²⁾	800 / 900 / 1050 ³⁾	56 ¹⁰⁾	SELV	103
Product name	b h [mm]	[mm]	b1 [mm]	T _a		pro- tection class	IP	4	No.
OT FIT 15/220240/500 LT2 S	43 29.5	88	34	-15+50	No	1/11	IP20	20	2
OT FIT 25/220240/700 LT2 S	43 29.5	88	34	-15+50	No	1/11	IP20	20	2
OT FIT 40/220240/1A0 LT2 S	43 29.5	88	34	-15+40	No	1/11	IP20	20	2
OT FIT 15/220240/350 CS	67 29.5	94	58	-25+50	No	1/11	IP20	20	1
OT FIT 25/220240/500 CS	67 29.5	94	58	-25+50	No	1/11	IP20	20	1
OT FIT 35/220240/700 CS	67 29.5	94	58	-25+50	No	1/11	IP20	20	1
OT FIT 50/220240/1A0 CS	67 29.5	94	58	-25+50	No	1/11	IP20	20	1
1) Permitted voltage range	6) Partial load 1340 W								





¹⁾ Permitted voltage rang 2) Maximum 60 V 3) ±10% 4) Partial load 4...18 W 5) Partial load 8...27 W

⁶⁾ Partial load 13...40 W 7) Partial load 7...19 W 8) Partial load 11...27 W 9) Partial load 15...37.8 W 10) Partial load 15...56 W

Product features

- Supply voltage: 220...240 V
- Line frequency: 0 Hz (CS version only) 50 Hz 60 Hz
- Line voltage: 198...264 V
- Safety according to EN 61347-1, 61347-2-3, 61347-2-13, 62384
- RI suppression according to EN 55015:2007+A1:2007/CDN
- Line harmonics according to EN 61000-3-2
- Immunity according to EN 61547
- Lifetime: up to 100,000 h (max. 10 % failure rate)
- LED protection by Hot Plug (CS version only)
- Independent connection via through-looping (CS version only)

Product benefits

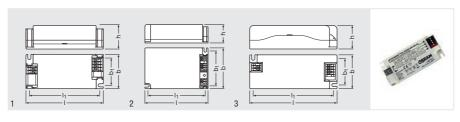
- Versatile scope of application due to output power range of up to 54 W
- Safety requirement due to overload, overtemperature, Hot Plug protection
- High efficiency and reliability
- Higher quality of light thanks to low output ripple current

- Installation in emergency lighting systems according to IEC 61347-2-13, appendix J (CS version only)
- Luminaires with flexible current setting (Tri-Tap for CS version only)
- Luminaires with flexible current setting (LEDset for LT2 S version only)
- Suitable for use in emergency lighting systems, DC capable (CS version only)
- Suitable for indoor SELV installations
- Suitable for luminaires of protection classes I and II
- Suitable for downlights, spotlights, LED panels etc.
- Installation and independent mounting via Cable Clamp Kit possible





Compact constant current LED drivers - Non-dimmable



Product name	GTIN (EA	N)	Hz	V _{IN}	V_{OUT}	[mA]	W	3€	[mm]	b [mm]
OTe 25/220240/420 CS	4052899	917538	50 / 60	198264 1)	27542)	290 / 350 / 420 ⁴⁾	23 5)	SELV	97	43
OTe 25/220240/700 CS	4052899	917545	50 / 60	198264 ¹⁾	1836 ³⁾	500 / 600 / 700 ⁴⁾	25 ⁶⁾	SELV	97	43
OTe 35/220240/700 CS	4052899	917569	50 / 60	195264 ¹⁾	27542)	500 / 600 / 700 ⁴⁾	35 ⁷⁾	SELV	103	67
OTe 35/220240/700 CS S	4052899	917552	50 / 60	195264 ¹⁾	27542)	500 / 600 / 700 ⁴⁾	35 ⁷⁾	SELV	110	43
OTe 35/220240/1A0 CS	4052899	917668	50 / 60	195264 ¹⁾	17343)	800 / 925 / 1050 ⁴⁾	36 ⁸⁾	SELV	103	67
OTe 35/220240/1A0 CS S	4052899	917651	50 / 60	195264 ¹⁾	1734 ³⁾	800 / 925 / 1050 ⁴⁾	36 ⁸⁾	SELV	110	43
OTe 50/220240/1A0 CS	4052899	917576	50 / 60	198264 ¹⁾	27542)	800 / 925 / 1050 ⁴⁾	50 ⁹⁾	SELV	103	67
OTe 50/220240/1A4 CS	40528999	917583	50 / 60	198264 1)	1836 ³⁾	1150 / 1250 / 1400 ⁴⁾	50 ¹⁰⁾	SELV	103	67
OTe 50/220240/1A0 CS FAN	4052899	919396	50 / 60	198264 ¹⁾	27542)	700 / 900 / 1050 ⁴⁾	50 ¹¹⁾	SELV	103	67
Product name	h [mm]	[mm]	b1 [mm]	- T a		pro- tection class	II			o
OTe 25/220240/420 CS	29.5	88	34	-20+5	0 No	1/11	IP2	0 20	1	
OTe 25/220240/700 CS	29.5	88	34	-20+5	0 No	1/11	IP2	0 20	1	
OTe 35/220240/700 CS	29.5	94	58	-20+5	5 No	1/11	IP2	0 20	2	
OTe 35/220240/700 CS S	29.5	101	34	-20+5	0 No	1/11	IP2		3	
OTe 35/220240/1A0 CS	29.5	94	58	-20+5		1/11	IP2		2	
OTe 35/220240/1A0 CS S	29.5	101	34	-20+5	0 No	1/11	IP2		3	
OTe 50/220240/1A0 CS	29.5	94	58	-20+5	0 No	1/11	IP2		2	
OTe 50/220240/1A4 CS	29.5	94	58	-20+5		1/11	IP2		2	
OTe 50/220240/1A0 CS FAN	29.5	94	58	-20+5	0 No	1/11	IP2	0 20	2	

OSRAM



I) Permitted voltage range 2) Maximum 60 V 3) Maximum 50 V 4) ±5% 5) Partial load 8...23 W 6) Partial load 9...25 W 7) Partial load 13...37 W 8) Partial load 14...36 W 9) Partial load 22...56 W 10) Partial load 21...56 W

Product features

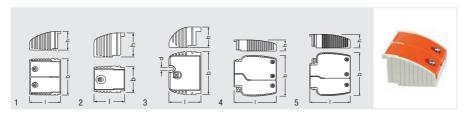
- Supply voltage: 220...240 V
- Line frequency: 50 Hz 60 Hz
- Line voltage: 198...264 V
- Safety according to EN 61347-1, 61347-2-13, 62384
- RI suppression according to EN 55015:2007+A1:2007/CDN
- Line harmonics according to EN 61000-3-2
- Immunity according to EN 61547
- Lifetime: up to 50,000 h (max. 10 % failure rate)
- Independent connection via through-looping (depending on version of product)

Product benefits

- Versatile scope of application due to output power range of up to 54 W
- Efficient and reliable

- Suitable for use in luminaires with flexible current setting (Tri-Tap)
- Suitable for indoor SELV installations
- Suitable for luminaires of protection classes I and II
- Suitable for downlights, spotlights, LED panels etc.
- Installation and independent mounting via Cable Clamp Kit possible (depending on version of product)





Product name	GTIN (EAN)	I [mm]	b [mm]	h [mm]	4	No.
OT CABLE CLAMP A-STYLE	4052899089570	35	65	25	20	1
OT CABLE CLAMP B-STYLE	4052899077881	49.2	57.7	29.5	20	1
OT CABLE CLAMP D-STYLE	4052899077904	38.5	33	29.5	40	2
OT CABLE CLAMP E-STYLE	4052899167896	38	53	25	20	3
OT CABLE CLAMP F-STYLE	4052899325555	38	53	30	20	3
OT CABLE CLAMP A-STYLE TL	4052899325982	90	92	25	20	4
OT CABLE CLAMP B-STYLE TL	4052899948051	75	92	29.5	20	5

Product features

- Easy-to-install and flexible cable clamps
- Separate cable clamps for primary and secondary side
- Pre-fixed, captive screws
- Through-looping (TL version)

Product benefits

- Simple and quick cable mounting
- Sufficient space for cable connection
- Cost-effective and space-saving solution (TL version)
- Free cable connection thanks to open flaps
- Immediate installation thanks to pre-assembled cable clamps

Areas of application

- Downlights, flat luminaires
- Suitable for different cable types
- Suitable for indoor installations

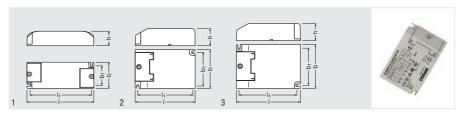


Summary of LED driver / cable clamp combination

	Product name	GTIN (EAN)	OT Cable Clamp
DALI – SELV	OTi DALI 15/220240/1A0 LT2	4052899324879	F-STYLE
	OTi DALI 25/220240/700 LT2	4052899919457	B-STYLE, TL
	OTi DALI 35/220240/1A0 LT2	4052899919440	B-STYLE, TL
	OTi DALI 50/220240/1A4 LT2 FAN	4052899919433	A-STYLE, TL
Phase-cut (PC) – SELV	OTe 10/220240/700 PC	4052899105300	E-STYLE
	OTe 13/220240/350 PC	4052899105324	E-STYLE
	OTe 18/220240/500 PC	4052899105362	E-STYLE
	OTe 18/220240/350 PC	4052899105348	E-STYLE
	OTe 25/220240/700 PC	4052899105386	E-STYLE
OT FIT – SELV	OT FIT 15/220240/350 CS	4052899919426	B-STYLE, TL
	OT FIT 25/220240/500 CS	4052899919419	B-STYLE, TL
	OT FIT 35/220240/700 CS	4052899919402	B-STYLE, TL
	OT FIT 50/220240/1A0 CS	4052899166318	B-STYLE, TL
OT ECO – SELV	OTe 25/220240/420 CS	4052899917538	D-STYLE
	OTe 25/220240/700 CS	4052899917545	D-STYLE
	OTe 35/220240/700 CS	4052899917569	B-STYLE, TL
	OTe 35/220240/1A0 CS	4052899917668	B-STYLE, TL
	OTe 50/220240/1A0 CS	4052899917576	B-STYLE, TL
	OTe 50/220240/1A4 CS	4052899917583	B-STYLE, TL
JCDAM	OTe 50/220240/1A0 CS FAN	4052899919396	B-STYLE, TL



Compact constant current LED drivers - Non-dimmable



Product name	GTIN (EAN	N)	Hz	V _{IN}	\mathbf{V}_{OUT}	[[mA]	W	3E	[mm]	b [mm]
Element LD 8/220240/180	40528999	47078	50 / 60	220240 1)	2142 2)	180	8	SELV	115	45
Element LD 15/220240/350	40528999	47085	50 / 60	220240 1)	2142 2)	350	15	SELV	115	45
Element LD 20/220240/500	40528999	47092	50 / 60	220240 1)	2142 2)	500	20	SELV	115	45
Element LD 30/220240/700	40528999	47108	50 / 60	220240 1)	2142 2)	700	30	SELV	103	67
Element LD 38/220240/900	40528999	47115	50 / 60	220240 1)	2142 2)	900	38	SELV	103	67
Element LD 45/220240/1A0	40528999	47122	50 / 60	220240 1)	2142 2)	1050	45	SELV	103	67
Element LD 60/220240/1A4	40528999	47139	50 / 60	220240 1)	2142 2)	1400	60	SELV	110	75
Product name	h [mm]	Inm]	b1 [mm]	T a		pro tection class	on IP		No.	
	†h [mm] 25			-10+5	0 No	pro tectic clas	is .		No.	
name Element LD	[mm]	[mm]	[mm]			clas	IP20) 20	No.	
name Element LD 8/220240/180 Element LD	[[mm]] 25	[mm] 105	33	-10+5	0 No	clas	IP20	20	1	
Element LD 8/220240/180 Element LD 15/220240/350 Element LD	25 25	105 105	33	-10+5	0 No 5 No	clas	IP20	20 20 20 20	1 1	
Element LD 8/220240/180 Element LD 15/220240/350 Element LD 20/220240/500 Element LD	25 25 25	105 105 105	33 33 33	-10+5 -10+5	0 No 5 No 0 No	clas	IP20 IP20 IP20	20 20 20 20 20 20	1 1 1	
Element LD 8/220240/180 Element LD 15/220240/350 Element LD 20/220240/500 Element LD 30/220240/700 Element LD	25 25 25 25 29.5	105 105 105 94	33 33 33 58	-10+5 -10+5 -10+4	0 No 5 No 0 No 0 No	clas	IP20 IP20 IP20 IP20 IP20 IP20	20 20 20 20 20 20 20 20 20	1 1 1 2	

¹⁾ V_{AC} 2) DC voltage

Product features

- Available with wattages up to 60 W
- Constant output current
- Integrated cable clamp for luminaire and independent installation
- Operated with safety extra-low voltage (SELV):
- Reversible overtemperature, overload, short-circuit and open-circuit protection

Product benefits

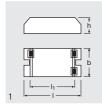
- Compatible with LEDs with chip-on-board technology and discrete LEDs
- High efficiency and reliability
- Simple installation and wiring

- Spotlight and downlight installations for shops
- Recessed luminaires
- Suitable for luminaires of protection classes I and II



OPTOTRONIC® -

Constant current LED drivers - Non-dimmable





Product name	GTIN (EAN)	Hz	V _{IN}	V_{OUT}	[mA]	W	[mm]	b [mm]
OT 9/220240/350	405030088826	2 50 / 60 18	30254 1)	1.825	350 ²⁾	8.53)	80	40
Product name	 	T_a		pro- tection class	IP	a	No.	
OT 9/220240/350	22 72	-20+50	No	1/11	IP20	50	1	

¹⁾ Permitted voltage range 2) ±5% 3) Partial load 0...8.5 W

Product benefits

- Compact housing

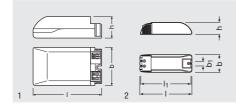
Areas of application

- Suitable for indoor SELV-equivalent installations





Constant current LED drivers with phase-cut





Product name	GTIN (EAN)	Hz	V _{IN}	V_{OUT}	[mA]	W	3E	[mm]	b [mm]
OTe 10/220240/700 PC	4052899105300	50 / 60	198264 1)	714	700 5)	107)	SELV	95	53
OTe 13/220240/350 PC	4052899105324	50 / 60	198264 1)	1838 ²⁾	350 ⁵⁾	13 ⁸⁾	SELV	95	53
OTe 18/220240/500 PC	4052899105362	50 / 60	198264 1)	1836 ²⁾	500 ⁵⁾	18 ⁹⁾	SELV	95	53
OTe 18/220240/350 PC	4052899105348	50 / 60	198264 1)	27543)	350 5)	19 10)	SELV	95	53
OTe 25/220240/700 PC	4052899105386	50 / 60	198264 1)	1836 ²⁾	700 5)	25 11)	SELV	95	53
OTe 35/220240/700 PC	4008321825520	50 / 60	195264 1)	27504)	700 ⁶⁾	35 12)	SELV	153	54

0.0007220111210710010	.00002.0		,,,,,,,,,,,,,,,,,,,,,,,,,,,,,,,,,,,,,,,			00	o		0.
Product name	†h [mm]	l ₁	Ta		W	pro- tection class	IP	3	No.
OTe 10/220240/700 PC	25	-	-20+55	Yes	10100 %	1/11	IP20	20	1
OTe 13/220240/350 PC	25	-	-20+55	Yes	10100 %	1/11	IP20	20	1
OTe 18/220240/500 PC	30	-	-20+55	Yes	10100 %	1/11	IP20	20	1
OTe 18/220240/350 PC	30	-	-20+55	Yes	10100 %	1/11	IP20	20	1
OTe 25/220240/700 PC	30	-	-20+50	Yes	10100 %	1/11	IP20	20	1
OTe 35/220240/700 PC	36	146	-20+45	Yes	10100 %	II	IP20	10	2

Product features

- Dimmable via leading edge/trailing edge

Product benefits

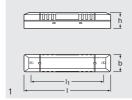
- Compact housing for mounting in very tight spaces
- Compatible with the most common leading-edge and trailing-edge phase dimmers

- Optional cable clamp E-style for independent mounting (to be ordered separately)
- Suitable for indoor installations



¹⁾ Permitted voltage range 2) Maximum <48 V 3) Maximum 60 V 4) Maximum <58 V 5) = 10% 6) = 5% 7) Partial load 5...10 W 8) Partial load 6.5...13 V 9) Partial load 9...18 W 10) Partial load 95...19 V 11) Partial load 12.5...25W 12) Partial load 12.5...25W

Constant voltage LED drivers 24 V with DALI





Product name	GTIN (EAN)	Hz	V _{IN}	\mathbf{V}_{OUT}	W	[mm]	b [mm]	th [mm]
OTi DALI 75/220240/24 14 CH	4008321371560	50 / 60	198254 1)	242)	75 ³⁾	220	46.2	43.6
Product name	In Ta		W	pro- tection class	IP	b1 [mm]	4	No.
OTi DALI 75/220240/24 14 CH	180 -20+50	Yes	0100 %	II	IP20	0	20	1

¹⁾ Permitted voltage range 2) +1.0/-0.5 V 3) Partial load 0...75 W

Product features

- 4-channel DALI converter
- Dimming range: 0...100 % luminous flux

Product benefits

- Flexible addressing via DALI

Areas of application

- Suitable for luminaires of protection classes I and II
- Suitable for separate mounting
- Suitable for indoor applications

Equipment / Accessories

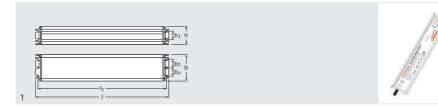
Suitable for 24 V LED modules

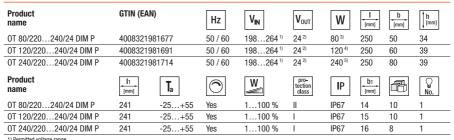




OPTOTRONIC® -

Constant voltage LED drivers 24 V with 1...10 V







1) Permitted voltage range 2) +1.0/-0.5 V 3) Partial load 0...80 W 4) Partial load 0...120 W 5) Partial load 0...240 W

Product features

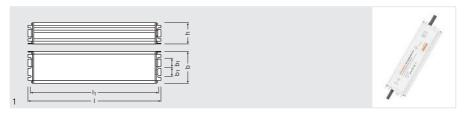
- Dimmable via fully isolated 1...10 V interface
- Driver with output power range of up to 240 W

Product benefits

- Versatile 1...10 V window driver up to 240 W due to flexible output characteristic
- Very high efficiency and reliability
- High IP protection (IP67)
- High surge protection:
 up to 3 kV (L-N) / 6 kV (L/N-PE)

- Suitable for use in tight, flat luminaires or installation in suspended ceilings
- Suitable for indoor and outdoor SELV installations

Constant voltage LED drivers 12 V with 1...10 V



Product name	GTIN (EAN)	Hz	V _{IN}	\mathbf{V}_{out}	W	[mm]	b [mm]	↑h [mm]
0T 60/220240/12 P DIM	4052899947054	50 / 60	198264 1)	12.5 2)	60 ³⁾	180	50	34
Product name	I ₁ T _a		W	pro- tection class	IP	4	No.	
OT 60/220240/12 P DIM	171 -30.	+55 Yes	1100	% II	IP67	10	1	

Product features

- Dimmable via fully isolated 1...10 V interface

Product benefits

- Very high efficiency and reliability
- High IP protection (IP67)
- High surge protection: up to 3 kV (L-N) / 3.5 kV (L/N-PE)

- Signage, spotlights, downlights and other LED applications
- Suitable for indoor and outdoor SELV installations





¹⁾ Permitted voltage range 2) ±0.5 V 3) Partial load 20...60 W



Product name	GTIN (EAN)	Hz	V _{IN}	$\mathbf{V}_{\mathrm{OUT}}$	W	[mm]	<u>b</u> [mm]	h [mm]
OT 6/200240/24 CE	4008321113269	50 / 60	180254 2)	244)	6 9)	51	50	22
OT 8/200240/24	4008321040169	50 / 60	180254 ²⁾	24 ⁵⁾	8 10)	80	40	22
OT 20/200240/24	4050300618111	50 / 60	198254 ²⁾	24 ⁵⁾	20 11)	109	50	35
OT 30/220240/24 P	4052899043497	50 / 60	198264 ³⁾	24 6)	30 12)	220	40	22
OT 50/220240/24	4052899905566	50 / 60	198264 ³⁾	24 ⁷⁾	50 13)	242	40	16
OT 50/220240/24 P	4052899043510	50 / 60	198264 ³⁾	24 ⁶⁾	50 13)	220	40	22
OT 75/220240/24	4050300817477	50 / 60	198254 2)	24 5)	75 14)	220	47	44
OT 80/220240/24 P	4008321981684	50 / 60	198264 2)	24 6)	80 15)	250	50	34
OT 120/220240/24 P	4008321981707	50 / 60	198264 ²⁾	24 ⁶⁾	120 16)	250	60	39
OT 240/220240/24 P	4008321981721	50 / 60	198264 ²⁾	24 ⁶⁾	240 17)	250	80	39

Product name	lı [mm]	Ta		pro- tection class	IP	a
OT 6/200240/24 CE	-	-20+50	Yes 1)	II	IP65	20
OT 8/200240/24	72	-20+50	Yes 1)	II	IP20	50
OT 20/200240/24	-	-20+45	Yes 1)	II	IP20	20
OT 30/220240/24 P	213	-25+55	Yes 1)	II	IP66	30
OT 50/220240/24	-	-20+45	Yes 1)	II	IP20	20
OT 50/220240/24 P	213	-25+55	Yes 1)	II	IP66	30
OT 75/220240/24	180	-20+50	Yes 1)	II	IP20	10
OT 80/220240/24 P	241	-25+55	Yes 1)	II	IP67	10
OT 120/220240/24 P	241	-25+55	Yes 1)	1	IP67	10
OT 240/220240/24 P	241	-25+55	Yes 1)	1	IP67	8
1) With OPTOTRONIC® dimmers 2) Permitted voltage range 3) V _a ./ Permitted voltage range 4) = 0.8 V/ 5 = 1.0 V/ 6) = 1.0 V/ 7 + 0.9 (-0.5 V/ 7) + 0.9 (-0.5 V/ 8) = 5.5 W/ 8) = 5.5 W/ 8) = 5.5 W/ 8) Partial load 06 W/ 11) Partial load 05 W/ 11) Partial load 05 W/ 12) Partial load 05 W/ 13) Partial load 05 W/ 13) Partial load 05 W/ 15) Partial load 075 W/ 15) Partial load 075 W/ 15) Partial load 020 W/ 16) Partial load 020 W/ 17) Partial load 020 W/ 17) Partial load 024 W/ 180						

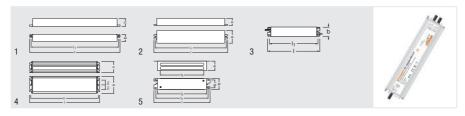
Product benefits

- Versatile scope of application due to output power range of up to 240 W
- Very high efficiency and reliability
- Constant luminous flux for very low and high temperatures due to Smart Power Supply

- Suitable for indoor and outdoor SELV installations
- Outdoor applications only in suitable luminaires
- Suitable for use in tight, flat luminaires or installation in suspended ceilings



Constant voltage LED drivers 12 V



Product name	GTIN (EAN)	Hz	V _{IN}	\mathbf{V}_{OUT}	W	[mm]	b [mm]	h [mm]
OT 15/220240/12 P	4052899905559	50 / 60	1982642)	12.54)	15 ⁵⁾	237	20	22
OT 30/220240/12 P	4052899905542	50 / 60	1982642)	12.5 ⁴⁾	30 ⁶⁾	220	40	22
OTe 60/110277/12 E	4008321794338	50 / 60	1003053)	12.54)	60 ⁷⁾	241	43	30
OT 60/220240/12 P	4008321790811	50 / 60	1982642)	12.54)	60 ⁸⁾	180	50	34
OTe 120/110277/12 E	4008321821263	50 / 60	1003053)	12.5 ⁴⁾	120 ⁹⁾	258	51.2	44.5
OT 120/220240/12 P	4008321790835	50 / 60	198264 ²⁾	12.5 ⁴⁾	120 10)	250	60	39

Product name	l ₁	Ta		pro- tection class	IP	a	No.	
OT 15/220240/12 P	228	-25+55	Yes 1)	II	IP66	50	1	
0T 30/220240/12 P	213	-25+55	Yes 1)	II	IP66	30	2	
OTe 60/110277/12 E	227	-25+55	No	1	IP64	10	3	
OT 60/220240/12 P	171	-25+55	Yes 1)	II	IP67	10	4	
OTe 120/110277/12 E	246	-25+55	No	1	IP64	10	5	
OT 120/220240/12 P	241	-25+55	Yes 1)	I	IP67	10	4	

1) With OPTOTRONIC® dimmers 2) V_{LC} / Permitted voltage range 3) Permitted voltage range 4) ±0.5 V 6) Partial load 0...15 W 6) Partial load 0...30 W 7) Partial load 6...60 W 8) Partial load 0...00 W 9) Partial load 0...20 W 10) Partial load 0...15 W

Product benefits

- Versatile scope of application due to output power range of up to 120 W
- Very high efficiency and reliability
- High IP protection (up to IP67)
- High surge protection: up to 3 kV (L-N) / 6 kV (L/N-PE)

- Suitable for indoor and outdoor installations
- Ideal for mounting in very tight spaces



OPTOTRONIC® -

Constant voltage dimmers with DALI



Product name	GTIN (EAN)	V _{OUT} W	[mm]	[mm]	↑h [mm]
OTI DALI DIM	4008321061195	10.524 120	172	42	20 164
Product name	T _a	W	pro- tection class	7	No.
OTI DALI DIM	-20+50 Yes	0.1100 %	II IP20	20	1



- Intelligent digital dimmer (DALI) with constant output voltage
- Dimming range: 0.1...100 %
- Device fits also for special applications where dimming below 1 % is required

Product benefits

 Safety requirement due to overload, overtemperature, short-circuit protection

- Suitable for indoor installations
- Separate installation (ceiling mounting)



Constant voltage dimmers with DMX



Product name	GTIN (EAN)	V _{out} W	[mm]	[mm]	h [mm]
OT DMX RGB DIM	4008321160829	10.524 144	172	42	20 164
Product name	T _a	W	oro- ction lass	4	No.
OT DMX RGB DIM	-20+50 Yes 1)	0100 % II	IP20	20	1

^{1) 3-}channel PWM output

Product features

- Intelligent DMX dimmer with multi-channel topology and single control
- Automatic or manual addressing
- Device fits also for special applications where dimming below 1 % is required

Product benefits


 Safety requirement due to overload, overtemperature, short-circuit protection

- Suitable for indoor installations
- Luminaire installation and separate or top-hat rail mounting



OPTOTRONIC® -

Constant voltage dimmers with 1...10 V



Product name	GTIN (EAN)	V _{out}	W	[mm]	<u>b</u> [mm]	h [mm]	I1 [mm]
OT DIM	4050300943459	10.524 1	120	172	42	20	164
Product name	T _a	W	pro- tection class	IP	4	No.	
OT DIM	-20+50 Yes 1)	0100 %	6 II	IP20	20	1	

^{1) 1-}channel PWM output



Product features

- Intelligent analog dimmer (1...10 V) with constant output voltage
- Dimming range: 0.1...100 %
- Cable clamp housing for independent mounting
- Device fits also for special applications where dimming below 1 % is required

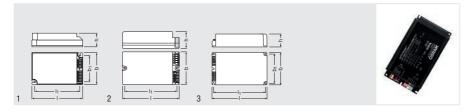
Product benefits

 Safety requirement due to overload, overtemperature, short-circuit protection

Areas of application

- Suitable for indoor SELV installations

OPTOTRONIC® Outdoor -Constant current LED drivers with 4DIM/DALI



Product name	GTIN (EAN)	V _{IN}	W V _{OUT}	I[mA]	[mm] b	h [mm]
OT 40/120277/1A0 4DIMLT2 E	4052899925182	108305 1) 4	04) 1856	701050	123 79	33
OT 60/170240/1A0 4DIMLT2 E	4052899925199	170264 1) 6	0 5) 30115 8)	701050	133 77	40
OT 90/170240/1A0 4DIMLT2 E	4052899925205	170264 1) 9	0 ⁶⁾ 57186	701050	133 77	40
OT 165/170240/1A0 4DIMLT2 E	4052899925212	170264 1) 1	60 ⁷⁾ 95285 ⁹⁾	701050	170 100	40
Product name	[mm] b1 [mm]	T _a	pro- tection class	IP	4	No.
OT 40/120277/1A0 4DIMLT2 E	111 67	-40+60 ²⁾	Yes I / II	IP20 10)	20	1

-40...+60³⁾

-40...+55

-30...+55

Yes

Yes

Yes

1/1

1/11

1/1



OT 60/170...240/1A0 4DIMLT2 E

OT 90/170...240/1A0 4DIMLT2 E

OT 165/170...240/1A0 4DIMLT2 E

122.5

122.5

90

160

Product features

- Available with different wattages: 40 W, 60 W, 90 W, 165 W
- Input voltage: 120...277 V (40 W), 220...240 V (60 W, 90 W, 165 W)
- Current output range: 70...1,050 mA
- Flexible current setting with one additional wire (LFDset2)
- AstroDIM for autonomous dimming with five independent levels (astro, time mode)
- Allows for energy saving in twilight phases
- MainsDIM function for dimming via reduction of line voltage amplitude
- Isolated DALI interface for bidirectional telemanagement systems
- Standby power consumption: < 0.5 W
- Constant lumen function
- Overtemperature protection via external NTC

Product benefits

 4DIM functionality in one device (StepDIM, AstroDIM, MainsDIM, DALI)

IP20 10)

IP20 10)

IP20 10)

20

20

10

2

3

- Very high efficiency and reliability
- High surge protection: up to 10 kV (1 pulse) / 8 kV, in protection class I or II
- Low luminous efficacy tolerance through low output current tolerance of ± 3 %
- Great flexibility due to wide operating temperature range of -40...55 °C or 60 °C
- Protection through double isolation between mains input and LED output

Areas of application

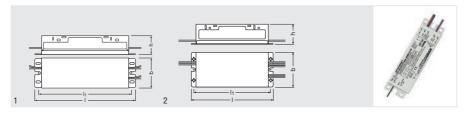
- Street and urban lighting
- Industry
- Suitable for outdoor applications in luminaires with
- Suitable for use in outdoor luminaires of protection classes I and II

Equipment / Accessories

- DALI magic hardware for configuring 4DIM ECGs necessary
- Programmable via Tuner4TRONIC® software



^{| 1)} Permitted voltage range | 21 Julius | 55 °C for input voltage 120/277 V_c | 31 Julius | 55 °C for input voltage 120/277 V_c | 31 Julius | 55 °C for input voltage 120/277 V_c | 37 Julius | 55 °C l_{ust} > 700 mA | 4) Partial load 7., 40 W / Not dimmed | 5) Partial load 11... 80 W / Not dimmed | 6) Partial load 20... 300 W / Not dimmed | 6) Partial load 22... 165 W / 150 W max. for output currents < 680 mA / Not dimmed | 8) Maximum 120 V | 9) Maximum 200 V | 10) | IP fixture rating > IP54



Product name	GTIN (EAN)	V _{IN}	W	V_{OUT}	[[mA]	[mm]	b [mm]	† h [mm]
OT 50/120277/800 2DIMLT2 P	4052899173781	108305 4)	50 ⁵⁾	30115	105800	168	50	30
OT 50/120277/1A2 2DIMLT2 P	4052899173804	1083054)	50 ⁶⁾	2055	1801250	168	50	30
OT 100/120277/800 2DIMLT2 P	4052899253414	108305 4)	100 ⁷⁾	50186	105800	168	68	38
OT 110/120277/1A4 2DIMLT2 P	4052899253438	108305 4)	110 ⁸⁾	3585	1801400	168	68	38

Product name	[mm]	T _a		pro- tection class	IP	a	No.	
OT 50/120277/800 2DIMLT2 P	152	-40+55 ¹⁾	Yes	1/11	IP64	20	1	
OT 50/120277/1A2 2DIMLT2 P	152	-40+55 ¹⁾	Yes	1/11	IP64	20	1	
OT 100/120277/800 2DIMLT2 P	152	-40+55 ²⁾	Yes	1/11	IP64	20	2	
OT 110/120277/1A4 2DIMLT2 P	152	-40+55 ³⁾	Yes	1/11	IP64	20	2	



¹⁾ $T_a(max) = 50$ °C for input voltage 120/277 V_{ac} 2) $T_a(max) = 45$ °C for input voltage 120 V_{ac} / $T_a(max) = 50$ °C for input voltage 277 V_{ac} 3) $T_a(max) = 40$ °C for input voltage 120 V_{ac} / $T_a(max) = 55$ °C for input voltage 277 V_{ac}

Product features

- Available with different wattages:
- 50 W, 100 W, 110 W
- Input voltage: 120...277 V
- Available with output current range: up to 1,400 mA
- Flexible current setting with one additional wire (LEDset2)
- AstroDIM for autonomous dimming with five independent levels (astro mode)
- Isolated 0...10 V interface for unidirectional telemanagement systems
- Constant lumen function
- Overtemperature protection with external NTC or LEDset2 interface

Product benefits

- 2DIM functionality in one device (AstroDIM, 0...10 V)
- High surge protection:
- up to 6 kV (in protection class I or II)
- Fast programming without mains voltage
- High efficiency and reliability
- Great flexibility due to wide operating temperature range of -40...55 °C
- Protection through double isolation between mains input and LED output
- High IP protection (IP64)

Areas of application

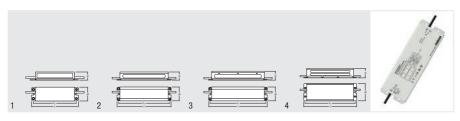
- Street and urban lighting
- Industry
- Suitable for luminaires of protection classes I and II

Equipment / Accessories

- OT Programmer hardware for configuration of 2DIM ECGs necessary
- Programmable via Tuner4TRONIC® software



⁵⁾ I₃(max) = 40°C for higher voltage 120°4) Permitted voltage range 5) Partial load 11...50 W / Not dimmed 6) Partial load 12...50 W / Not dimmed 7) Partial load 45...100 W / Not dimmed 8) Partial load 45...110 W / Not dimmed



Product name	GTIN (EAN)	V _{IN}	W	V _{OUT}	[mA]	[mm]	b [mm]	h [mm]
OT 50/120277/700 P5	4052899259003	1083051)	50 ²⁾	2474	700 6)	168	50	30
OT 100/120277/700 P5	4052899259065	108305 1)	100 ³⁾	55152	700 ⁶⁾	168	60	39
OT 180/120277/700 P5	4052899259027	108305 1)	180 ⁴⁾	115257	700 ⁶⁾	251	60	39
OT 250/120277/700 P5	4052899259041	1083051)	250 5)	180357	700 6)	267	89	55
Product	<u>li</u>		pro- tection	IP	4			

name	[mm]	Ta		tection class	IP	3	No.
OT 50/120277/700 P5	152	-40+55	No	1	IP65	20	1
OT 100/120277/700 P5	152	-40+55	No	I	IP65	20	2
OT 180/120277/700 P5	236.3	-40+55	No	1	IP65	10	3
OT 250/120277/700 P5	254.6	-40+55	No	1	IP65	6	4

¹⁾ Permitted voltage range 2) Partial load 17...50 W 3) Partial load 39...100 W 4) Partial load 39...180 W 5) Partial load 125...250 W 6) ±5%

Product features

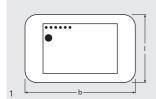
- Available with different wattages:
 - 50 W, 100 W, 180 W, 250 W
- Input voltage: 120...277 V
- Output current: 700 mA
- Overtemperature protection

Product benefits

- High surge protection:
 - up to 6 kV (L-N) / 6 kV (L/N-PE)
- High efficiency and reliability
- Great flexibility due to wide operating temperature range of -40...55 °C
- High IP protection (IP65)

- Street and urban lighting
- Industry
- Suitable for luminaires of protection class I







Product name	GTIN (EAN)		Hz	W System	IP	COLOR	[mm]
DALI magic	405289903955	51	50 / 60	7	IP20	White	120
Product name	b [mm]	h [mm]	٧	4	No.		
DALI magic	76	28	10024	10 1	1		



- USB-DALI converter for Tuner4TRONIC® and DALI Wizard software for Windows PC
- Push button to test DALI dimming without need of connection to computers
- Powered by USB or by included universal power supply
- Internal automatic DALI supply of up to 64 devices (up to 4 if powered by USB only)

Equipment / Accessories

- Universal power supply 100-240 V_{AC} / 5.9 V_{DC} 1.15 A (EU plug)
- USB cable 180 cm (male A male B)
- Bipolar plug for DALI connector

Areas of application

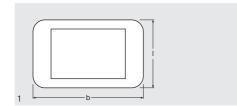
- Configuration of DALI ECG features
- Diagnosis of DALI installations

References / Links

Check www.ledvance.com/software for further available software



OT Programmer – USB programming interface





Product name	GTIN (EAN)	V	T a	[mm]	b [mm]	h [mm]	IP	4
OT Programmer	4052899209640	5 ¹⁾	0+50	120	76	28	IP20	1

¹⁾ Supplied by USB

Product features

- Standard USB interface
- Very fast programming of single OPTOTRONIC® devices with the Prog +/- interface
- Programming without applying mains voltage to the driver
- Works with Tuner4TRONIC® software
- Suitable only for non-DALI OPTOTRONIC® devices with the Prog +/- interface

References / Links

Tuner4TRONIC® software available at www.osram.com/t4t

OT Programmer software available at www.ledvance.com/software





Inrush current limiter for OPTOTRONIC® LED drivers



 Product name
 GTIN (EAN)
 Ta
 I (mm)
 b (mm)
 I (mm)
 I

Product features

- Retrofit for DIN rail according to DIN EN 50022
- Operating frequency: 50...60 Hz
- Maximum continuous load: 16 A
- Limitation time: 70 ms
- Number of switching cycles: up to 10,000

Product benefits

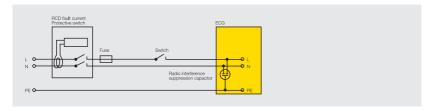
- Increases maximum number of ECGs per automatic cutout by factor 2.5
- Flexible use depending on the size of the installation
- Simple installation

Areas of application

 Suitable for all POWERTRONIC® control gears and selected OPTOTRONIC® LED drivers



Installation and operating instructions



The following installation and operating instructions have been included to help you get the most out of your electronic control gears.

Requirements

The requirements to be met by lighting systems with electronic control gears fall into the following categories:

- 1. Residual currents/residual current detector
- 2. Capacity for automatic cutouts/switch-on currents
- 3. ECGs in 3-phase operation (overvoltages/undervoltages/missing neutral conductor)
- 4. LED drivers in emergency lighting systems (voltage ranges and switch-on times)
- 5. Power factor/compensation
- 6. Permissible cable lengths
- 7. DALI ECGs with Touch DIM®/corridor function should not be operated on open DALI lines
- 8. Permissible switching cycles for LED drivers
- 9. Dimming operation
- 10. Luminaires with LED drivers
- 11. Ambient and control gear temperatures
- 12. LED drivers for outdoor luminaires
- 13. Wiring of LED drivers
- 14. Lifespan and reliability of LED drivers

For more detailed information, see the Technical Guides at www.osram.com/oem-download



1. Residual currents/residual current detector Problem

For LED drivers with protective earth (PE), both the high short-duration inrush current and the small leakage current from the interference suppression capacitors in the electronic control gears can trigger the residual current detector.

Solution

- Distribute luminaires across 3 phases and use 3-phase circuit breakers
- Use surge-current-resistant, short-delay circuit breakers
- If permissible, use 30 mA RCDs

2. Capacity for automatic cutouts

On switch-on at peak voltage, the storage capacitors of electronic control gears cause a high but very brief current pulse.

OSRAM offers an inrush current limiter for some OPTOTRONIC® devices. The EBN-OS restricts the switch-on current, which means that a larger number of LED drivers can be connected to an automatic cutout.

When using the values given in the tables, please note the following:

- For LED driver operation, the load data relates to switching on at peak voltage
- If circuit breaker types have C characteristics, the number of permitted luminaires for LED driver operation can be increased by 70 % (as compared to B characteristics)
- Circuit breaker design:
 The specified loading is for single-pole circuit breakers.
 When multi-pole circuit breakers (2-pole, 3-pole) are used, the number of permitted luminaires is reduced
- Circuit impedance:

The specified loading applies with reference to a line impedance of $800~\text{m}\Omega$ (corresponding to a 15 m long cable with a diameter of 1.5 mm² from the distribution board to the first luminaire and a further distance of 20 m to the middle of the circuit; at a line impedance of $400~\text{m}\Omega$, the permitted values are reduced by $10~\text{m}\Omega$, and by 20~m with $200~\text{m}\Omega$)



Max. permissible number of LED drivers on type B or C automatic circuit breakers

Product family	I max [A _{pk}]	T _H [µs]	Max. permissible number of OTs on an automatic circuit breaker						
	E pro	0 1	Type B 10 A	Type C 10 A	Type B 16 A	Type C 16 A			
OTi DALI Linear SELV									
OTi DALI 35/220-240/700 LT2 L	32	100	18	31	30	51			
OTi DALI 50/220-240/1A4 LT2 L	53	200	8	14	13	22			
OTi DALI 80/220-240/2A1 LT2 L	53	200	8	14	13	22			
OTi DALI 80/220-240/1A6 LT2 L	53	200	8	14	13	22			
OTi DALI Linear non-isolated									
OTI DALI EIIIeai IIIII-Isolateu	53	300	8	14	13	22			
OTi DALI 90/220-240/1A0 LT2 L	53	200	8	13	13	22			
OTi Linear non-isolated									
OTi 60/220-240/550 D LT2 L	53	200	8	14	13	22			
OTi 90/220-240/1A0 D LT2 L	53	200	8	13	13	22			
011 90/220-240/ IAO D LIZ L	55	200	0	13	13	22			
OT FIT Linear SELV									
OT FIT 35/220-240/700 CS L	24	230	17	29	28	48			
OT FIT 50/220-240/1A0 CS L	24	230	17	29	28	48			
OT FIT 80/220-240/1A6 CS L	53	230	8	14	13	22			
OT FIT Linear non-isolated									
OT FIT 30/220-240/125 D L	Not relevant	Not applic.	35	59	56	95			
OT FIT 50/220-240/250 D L	Not relevant	Not applic.	35	59	56	95			
OT FIT 50/220-240/350 D L	Not relevant	Not applic.	35	59	56	95			
01111 30/220-240/330 D E			33	33	30	33			
OTi DALI Compact SELV									
OTi DALI 25/220-240/700 LT2	20	<100	40	50	80	136			
OTi DALI 35/220-240/1A0 LT2	20	<100	33	56	55	94			
OTI DALI 50/220-240/1A4 LT2 FAN	30	200	12	20	20	34			
OT FIT Compact SELV	0.4	474	47	00	00	40			
OT FIT 15/220-240/350 CS	24	174	17	29	28	48			
OT FIT 25/220-240/500 CS	24	174	17	29	28	48			
OT FIT 35/220-240/700 CS	24	174	17	29	28	48			
OT FIT 50/220-240/1A0 CS	24	174	17	29	28	48			
OT ECO PC Compact SELV									
OTe 10/220-240/700 PC	< 5	100	55	93	85	145			
OTe 13/220-240/350 PC	< 5	100	55	93	85	145			
OTe 18/220-240/350 PC	< 5	100	55	93	85	145			
OTe 18/220-240/500 PC	< 5	100	55	93	85	145			
OTe 25/220-240/700 PC	< 7	100	40	68	65	110			
OTe 35/220-240/700 PC	<10	250	30	51	50	85			
5.5 50/LEG 2 10// 00 I G	~10	200		01	-00	00			
OT ECO Compact SELV									
OTe 25/220-240/420 CS	< 16	100	30	51	50	85			
OTe 25/220-240/700 CS	< 16	100	30	51	50	85			
OTe 35/220-240/700 CS	< 16	100	15	25	25	43			
OTe 35/220-240/700 CS S	< 16	100	28	48	44	75			
OTe 35/220-240/1A0 CS	< 16	100	15	25	25	42			
OTe 35/220-240/1A0 CS S	< 16	100	28	48	44	75			
OTe 50/220-240/1A0 CS	< 16	100	15	25	25	43			
OTe 50/220-240/1A4 CS	< 16	100	15	25	25	43			
OTe 50/220-240/1A0 CS FAN	< 16	100	15	25	25	43			

Product family	Max. permissible number of OTs on an automatic circuit breaker								
OTi DALI Linear SELV	Type B 13 A	Type C 13 A	Type B 20 A	Type C 20 A	Type B 25 A	Type C 25 A			
OTi DALI 35/220-240/700 LT2 L	24	41	37	63	46	79			
OTi DALI 50/220-240/1A4 LT2 L	10	17	16	27	20	34			
OTi DALI 80/220-240/2A1 LT2 L	10	17	16	27	20	34			
OTi DALI 80/220-240/1A6 LT2 L	10	17	16	27	20	34			
OTi DALI Linear non-isolated									
OTi DALI 60/220-240/550 D LT2 L	10	17	16	27	20	34			
OTI DALI 90/220-240/1A0 LT2 L	10	17	16	27	20	34			
	10	17	10	21	20	34			
OTi Linear non-isolated	10	47	10	0.7	00				
0Ti 60/220-240/550 D LT2 L	10	17	16	27	20	34			
OTi 90/220-240/1A0 D LT2 L	10	17	16	27	20	34			
OT FIT Linear SELV									
OT FIT 35/220-240/700 CS L	22	39	35	60	43	75			
OT FIT 50/220-240/1A0 CS L	22	39	35	60	43	75			
OT FIT 80/220-240/1A6 CS L	10	17	16	27	20	34			
OT FIT Linear non-isolated									
OT FIT 30/220-240/125 D L	45	77	70	118	87	148			
OT FIT 50/220-240/250 D L	45	77	70	118	87	148			
OT FIT 50/220-240/350 D L	45	77	70	118	87	148			
OTi DALI Compact SELV									
OTi DALI 25/220-240/700 LT2	65	110	100	170	125	212			
OTi DALI 35/220-240/1A0 LT2	44	76	68	117	85	146			
OTI DALI 50/220-240/1A4 LT2 FAN	16	27	25	42	31	53			
OT FIT Compact SELV									
OT FIT 15/220-240/350 CS	22	39	35	60	43	75			
OT FIT 25/220-240/500 CS	22	39	35	60	43	75			
OT FIT 35/220-240/700 CS	22	39	35	60	43	75			
OT FIT 50/220-240/1A0 CS	22	39	35	60	43	75			
OT ECO PC Compact SELV									
OTe 10/220-240/700 PC	69	117	106	181	132	226			
				181	132	226			
OTe 13/220-240/350 PC OTe 18/220-240/350 PC	69 69	117 117	106	181	132	226			
OTe 18/220-240/500 PC	69	117	106	181	132	226			
	52	89	81	137	101	171			
OTe 25/220-240/700 PC OTe 35/220-240/700 PC	40	69	62	106	78	132			
OT ECO Compact SELV									
OTe 25/220-240/420 CS	40	69	62	106	78	132			
OTe 25/220-240/700 CS	40	69	62	106	78	132			
OTe 35/220-240/700 CS	20	34	31	53	39	67			
OTe 35/220-240/700 CS S	35	60	55	93	68	117			
OTe 35/220-240/1A0 CS	20	34	31	52	39	65			
OTe 35/220-240/1A0 CS S	35 60		55	93	68	117			
OTe 50/220-240/1A0 CS	20 34 31		31	53	39	67			
OTe 50/220-240/1A4 CS	20	34	31	53	39	67			
OTe 50/220-240/1A0 CS FAN	20	34	31	53	39	67			

The circuit breaker's rated current may not be exceeded. Installations of 1.5 mm² may be protected with a max. 16 A circuit breaker.

Maximum permissible number of OPTOTRONIC® LED drivers on an automatic circuit breaker

LED drivers	I _p [A]	T _H [µs] mea- sured at 50 % Ipeak	Maxir no. of driver on cir break 10 A	LED s cuit	LED driver	I _p [A]	T _H [µs] mea- sured at 50 % Ipeak	Maxir no. of driver on cir break 10 A	LED s cuit
OPTOTRONIC® constant current 3	50 mA				OPTOTRONIC® constant voltage 1	2 V			
OT 9/200-240/350	15	170	30	48	OT 15/12 P	20	170	32	51
OTe 25/220-240/2x350	16	20	50	70	OT 30/12 P	30	170	13	21
					OT 60/12 P	35	170	11	17
ELEMENT LD constant current					OT 120/12 P	40	300	6	10
ELEMENT LD 15/220-240/350	16	50	30	50	OTe 15/220-240/12 P	17	15	_ 1)	_ 1)
ELEMENT LD 20/220-240/500	16	50	35	60	OTe 30/220-240/12 P	26	370	- 1)	- 1)
ELEMENT LD 30/220-240/700	16	50	25	40	OTe 60/110-277/12 E	15	200	7	12
ELEMENT LD 38/220-240/900	16	50	20	25		40	200	7	12
ELEMENT LD 45/220-240/1A0	16	50	15	25	OTe 60/220-240/12 P	35	420	4	8
ELEMENT LD 60/220-240/1A4	16	50	15	20	OTe 120/110-277/12 E	60	250	3	6
ELEMENT LD 8/220-240/180	16	50	50	80		100	250	3	6
					OTe 120/220-240/12 P	22	35	3	6
					OPTOTRONIC® constant voltage 2 OTi DALI 75/220-240/24 14CH	2 4 V wit 35.6	h DALI 270	7	12
					OPTOTRONIC® constant voltage 2	24 V wit	h 110 V		
					OT 80/24 DIM P	35	360	7	10

OT 120/24 DIM P

OT 240/24 DIM P

OT 6/200-240/24 CE

OT 20/120-240/24 S

OT 30/220-240/24 P

OT 50/220-240/24 P

OT 75/220-240/24 E

OT 80/220-240/24 P

OT 120/220-240/24 P

OTe 120/220-240/24 E

OT 240/220-240/24 P

OT 50/220-240/24

OT 75/220-240/24

OT 8/200-240/24

OPTOTRONIC® constant voltage 24 V

60

70

15

15

45

23

45 80

22

41

41

35

60

70

70

250

250

240

240

150

270

270

200

200

360

250

300

250

6 10

5 8

30 48

30 48

7 11

13 21

12 19

12 19

7

3 5

5 8

12 12

10

6 10



Installation and operating instructions

Max. permissible number of OTs on an EBN-OS inrush current limiter

Product family	GTIN (EAN)	Max. permissible number of OTs on an automatic circuit breaker	Max. permissible number of OTs on an EBN-OS inrush current limiter
		Type B 16 A	Type B 16 A
OTi DALI Linear non-isolated			
OTi DALI 60/220-240/550 D LT2 L	4052899188662	13	40
OTi DALI 90/220-240/1A0 LT2 L	4008321867568	13	40
OTi Linear non-isolated			
0Ti 60/220-240/550 D LT2 L	4052899188419	13	40
OTi 90/220-240/1A0 D LT2 L	4052899188556	13	40
OTi DALI Compact SELV			
OTi DALI 50/220-240/1A4 LT2 FAN	4052899919433	20	50





EBN-OS inrush current limiter

Installation and operating instructions

Max. permissible number of LED drivers on type B or C automatic circuit breakers

Product family	I max [A _{pk}]	T _H [µs]	Max	. permissib	le number (of OTs on a	n automatio	circuit bre	aker
			Type B10	Type C10	Type B16	Type B16 + EBN-OS	Type C16	Type B25	Type C25
OT 40/1A0 4DIMLT2 E	30	250	10	17	17	45	28	28	44
OT 60/1A0 4DIMLT2 E	55	230	7	12	12	30	20	20	32
OT 90/1A0 4DIMLT2 E	57	210	7	12	12	30	20	20	32
OT 165/1A0 4DIMLT2 E	62	330	4	8	8	15	14	14	21
	•								
OT 50/1A2 2DIMLT2 P	30	250	10	17	17	45	28	28	45
OT 50/800 2DIMLT2 P	30	250	10	17	17	45	28	28	45
OT 100/800 2DIMLT2 P	55	230	7	11	10	30	17	16	26
OT 110/1A4 2DIMLT2 P	55	230	7	11	10	30	17	16	26
OT 50/700 P 5	50	200	8	14	13	-	22	20	34
OT 100/700 P 5	100	200	4	7	7	-	12	12	19
OT 180/700 P 5	110	200	4	7	7	-	12	11	19
OT 250/700 P 5	65	200	6	10	9	-	15	15	23



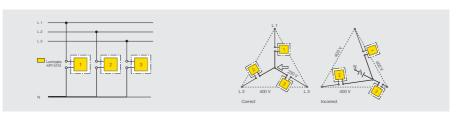
3. ECGs in 3-phase operation

Overvoltage/undervoltage/no neutral conductor

- Check whether the line voltage is within the application range of the ECG (AC/DC range from 198 V to 254 V for example).
- 2. The mains connection should only be made to the luminaire terminal. For luminaires or luminaire groups in 3-phase circuits.
- Make absolutely sure that the neutral conductor is correctly connected to all luminaires and that it is making proper contact.
- 4. Cables should only be connected or disconnected when no voltage is present.
- For 3 x 230/240 V supply networks in triangular circuit arrangements, protection by way of common disconnection of the phase conductor is necessary.

Important

- In new systems, the loads must not be connected when the insulation resistance is measured with 500 V DC, as according to VDE 0100-600 Section 9, the test voltage is also applied between the neutral conductor (N) and all 3 external lines (L1, L2, L3). In existing systems, it is sufficient to conduct an insulation test between the external conductors (L1, L2, L3) and protective earth (PE) without disconnecting from the network. The neutral conductor (N) and protective earth (PE) must not be electrically connected in any way while this is being done. For this insulation measurement (500 V = to @), the neutral conductor disconnection terminal may only be opened after the line voltage has been disconnected.
- Make sure that the N conductor is correctly connected before putting the equipment into operation.
- During operation of the lighting system do not disconnect the N conductor under any circumstances.



The diagram above shows the wiring for luminaires or luminaire groups in 3-phase circuits and with a common neutral conductor. If the common neutral conductor is interrupted in a 3-phase star configuration and voltage is

present, then luminaires or groups of luminaires may be exposed to unacceptably high voltages and the electronic control gears may be destroyed.



Installation and operating instructions

4. LED drivers in emergency lighting systems with DC voltage

Permitted battery voltage	Upper limit	Lower limit
OTI DALI 2)	276 V 1)	176 V
OTi ²⁾	276 V 1)	176 V
OT FIT ²⁾	276 V 1)	176 V
Switch-on times	Maintained	Non-maintained
	Supply is switched	Emergency luminaires are
	from AC to DC	switched on from cold
OTI DALI	0.2 s	0.3 s ³ /0.6 s ⁴)
OTi	< 0.5 s	< 0.5 s
OT FIT	< 0.5 s	< 0.5 s



¹⁾ DC voltage or pulsed DC voltage (>198 V necessary for switch-on)
2) OTI DALI and DTI drivers (not dimmable) can detect DC voltage and adjust to 15 % output current. Positive with regard to battery capacity,
If higher output currents than 15 % factory setting) are necessary for OTI DALI, these can be configured using DALI magic/Wazard or DALI magic/Tuner4TRONIC®.
3) Switch-on time (emergency lighting mode activated)
4) Switch-on time (at 250 V/50 E/vitil Idea if naccordance with DALI standard) emergency lighting mode not activated

5. Power factor/compensation

The power factor λ for an electrical load is the ratio of the effective power ($P_{\text{eff}}=$ voltage x effective current) to the apparent power ($P_{\text{app}}=$ voltage x current). This value is affected both by the phase displacement cos ϕ between the current and the voltage and by the current distortion ϵ .

$$\lambda = \quad \underline{P_{\text{eff}}}_{\text{Papp}} = \epsilon \cdot \cos \phi$$

However, distortion in the sine-wave current supply occurs during the operation of electronic control gears. Generally speaking, these distortions are classified by integer multiples of the line frequency (narmonics).

The harmonic content of the line current is strictly controlled by national and international standards (IEC 61000-3-2).

OSRAM LED drivers have integrated active electronic harmonic filters for this purpose, which ensure a value for ϵ of more than 0.95 and therefore a power factor λ greater than 0.9 (exceptions are indicated).

6. Permissible cable lengths

OPTOTRONIC®

The maximum cable length between OPTOTRONIC® and the LED module depends on the type of cable, the currents carried, compliance with radio interference limit values and how the cable is routed. The following maximum cable lengths can be used as quidelines:

Max. permissible cable length	LED driver family	Typical LED driver type
10 m	OPTOTRONIC®	e.g. 0T/12 P/
	constant voltage:	OT 24 DIM (P),
	12V and 24 V	QTi DALI 75/24
2 m	OPTOTRONIC®	e.g. 0T350,
	constant current	OTi DALI, OTe
2 m	OPTOTRONIC®	OT 4DIM
	OUTDOOR:	
	constant current	
10 m	OPTOTRONIC®	OT 2DIM
	OUTDOOR:	
	constant current	
10 m	OPTOTRONIC®	0T 700 P5
	OUTDOOR:	
	constant current	
2 m	LEDset cables	

Cable routing

For reasons of interference suppression, the power cable should not be laid parallel to the casing and/or the secondary cable. This will avoid high-frequency coupling effects.

Measurement of secondary voltage

Standard multimeters with appropriate accuracy can be used.



7. DALI ECGs with Touch DIM®/corridor function should not be operated on open DALI lines

Due to an increasing number of questions about DALI installations where no DALI controller is (yet) connected, we recommend you short-circuit the (currently) open DALI lines in the sub-distribution cabinet to avoid unwanted switching/unsynchronized dimming.

Recommendation

In DALI installations where no DALI controller is (yet) connected, short-circuit the open DALI lines in the sub-distribution cabinet (also applies to installations where Touch DIM®/corridor mode operation is planned).

Reason

To avoid unwanted switching/unsynchronized dimming caused by electrical distortions/coupling into open DALI lines.

Technical background

Even low induced voltages can trigger the DALI Touch DIM® mode on the DALI input connector of the control gear and therefore cause different and unsynchronized dimming levels. This antenna effect depends on the length and location of the open DALI line. With open DALI lines of more than 10 m, we recommend short-circuiting the DALI line.

Reset in cases of error

If the DALI ECGs have already been triggered incorrectly, do the following:

- Disconnect the mains power to the DALI ECGs and connect a DALI control unit (e.g. OSRAM DALI Repeater or OSRAM DALI MCU)
- Reconnect the power: The DALI ECGs will detect the signal and switch back to DALI mode again
- Interrupt the mains power again and disconnect the DALI control unit
- 4. Short-circuit the DALI line
- 5. Connect up the power again

Applies ONLY to DALI ECGs with Touch DIM®/corridor function.

8. Permissible switching cycles for LED drivers

OPTOTRONIC® constant current LED drivers and OSRAM LED modules are designed for at least 100,000 switching cycles. For OSRAM systems used in high switching cycle applications, such as in car parks, corridors, elevators and logistic areas, this ensures reliable operation over a period of at least 5 years based on approximately 50 switching cycles per day (i.e. approx. 18,000 switching cycles per year).

No. of switching cycles	LED driver	Comment		
> 1,000,000	DALI LED driver OTi DALI	DALI driver in standby mode, switching via DALI commands		
> 150,000	DALI LED driver OTi DALI Window driver OTi	Switching on the mains side of the LED driver ON/OFF		
> 150,000	LED driver with three current settings or a fixed output current OT FIT	Switching on the mains side of the LED driver ON/OFF		
> 100,000	OT ECO OTe	Switching on the mains side of the LED driver ON/OFF		

In-house tests at OSRAM have shown that even significantly higher switching cycles can be achieved without failure of an OSRAM LED driver or OSRAM LED module.

Another benefit of the LED light solution is the fact that – in contrast to fluorescent lamp solutions – no "burn-in" time is required: LED modules immediately achieve the full luminous flux.

For applications with particularly high switching cycle requirements, OSRAM recommends DALI LED drivers which are permanently operated in standby mode (permanent power supply voltage) and switched exclusively via DALI commands (DALI command 0 = 0 % luminous flux and DALI command 254 = 100 % luminous flux or any other luminous flux required). Since the DALI LED drivers remain in standby mode, ON/OFF switching on the primary side is no longer required. This ensures that inrush current peaks have no negative effect on the service life of either the DALI LED driver or the LED module. This operating mode enables more than 1,000,000 switching cycles.

Another user-friendly option for corridors and storage areas is to define a lower dimming setting of 5 to 10 % which provides orientation in the room. This means that the illumination level will only be increased when a person or a forklift truck enters the corridor or the storage area.



Possible DALI solution for applications in corridors: DALIeco with activated corridor function (2 changing lighting values)



9. Dimming operation

 OPTOTRONIC® provides the following interfaces for dimming: 1...10 V, DALL, phase-cut dimmer. The minimum dimming value depends on the type of device. Constant voltage LED drivers can be extended using appropriate DIM modules (page 7.34 ff).

10. Luminaires with LED drivers

The following general points apply to luminaires with LED drivers:

- The temperature limits of the LED drivers regarding ambient temperature and measuring point temperature on the device must not be exceeded (see 11. Ambient and control gear temperatures).
- The maximum permissible radio interference suppression values (EN 55015) must not be exceeded. Make sure the protective conductor and the function earth are correctly connected. Running the lamp cables and protective conductor together (e.g. NYM cables) may lead to problems due to high-frequency interference.

11. Ambient and control gear temperatures

The temperature ranges specified for the relevant control gear must be maintained to enable the LED driver to operate reliably. Generally speaking, lower operating temperatures can extend the life of LED drivers. When LED drivers are built into luminaires, the measuring point temperature $T_{\rm c}$ on the casing is the crucial parameter. The maximum permissible value specified for the device must not be exceeded.

12. LED drivers for outdoor luminaires

The following LED drivers were specially designed for outdoor applications:

OT 2DIM, OT 4DIM and OT...E and OT...P. They are specially equipped for such applications; for example, they are protected against moisture, AC voltage peaks and vibrations (wind load, rail vehicles).

13. Wiring of LED drivers

Parallel connection of OPTOTRONIC® LED drivers (with the exception of OT 50/220-240/24 E and OT 75/220-240/24 E) is not permitted on the secondary side. Series connection of OPTOTRONIC® LED drivers to increase the voltage or for voltage matching is not permitted on the secondary side unless specifically indicated in the data sheet.

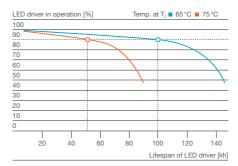
Lamp-side switching or dimming is not permitted.

14. Lifespan and reliability of LED drivers

The lifespan of OPTOTRONIC® LED drivers is dependent on the lifespan of the electrical components used and their individual electrical and thermal loads. Each OPTOTRONIC® LED driver is marked with a so-called $T_{\rm c}$ point. To ensure reliable operation, the temperature at the $T_{\rm c}$ point should not exceed the defined maximum temperature. This will also ensure that OPTOTRONIC® LED drivers typically achieve a rated life of 50,000 hours at a maximum failure rate of 10 %.

If you install an LED driver outside of a luminaire, please make sure that it is not located too close to a source of heat. Otherwise there is a risk of overheating. The exponential dependency between lifespan and temperature means that the life of an LED driver can be extended when it is always operated below the defined maximum temperature at the T_c point. As a rule of thumb, you can expect to double the lifespan of an OPTOTRONIC® LED driver if the temperature maintained at the T_c point is 10 °C lower than the maximum permissible temperature. The following graphic shows the typical lifespan of an OPTOTRONIC® LED driver at different T_c temperatures (with a nominal service life of 50,000 hours and a maximum T_c temperature of 75 °C).

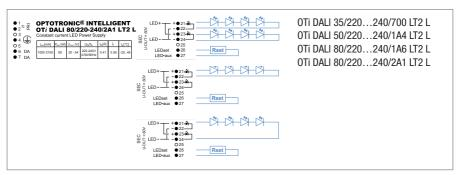
Expected lifespan of an OPTOTRONIC® LED driver

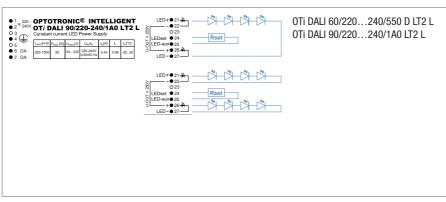


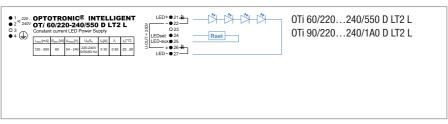
Special applications, such as operation in corrosive atmospheres, strong vibrations, impermissible voltage conditions etc., may necessitate further protective measures.

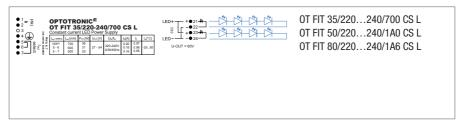


Wiring diagrams for LED drivers



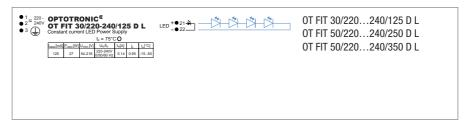


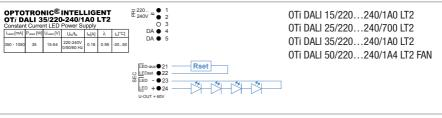


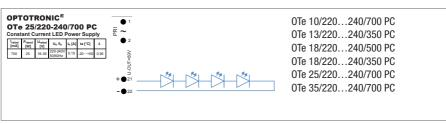


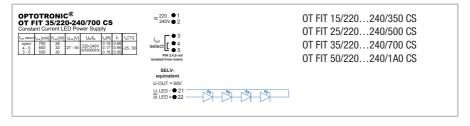


Wiring diagrams for LED drivers



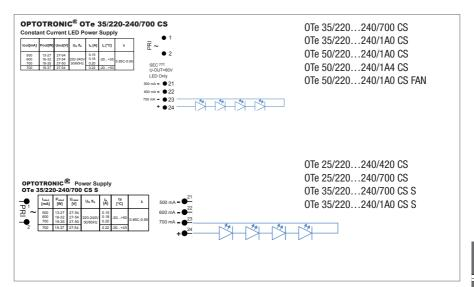








Wiring diagrams for LED drivers







Light management systems

DALI PCU	8.04
DALI MCU	8.05
DIM MCU	8.06
HIGH BAY	8.08
VISION	8.09
DUO	8.10
DIM MULTI	8.11
DIM PICO	8.12
DIM MICO	8.13
LUXeye™ Sense DALI BT	8.15
LUXeye™ Sense 10A BT	8.16
Touch DIM® WCU	8.18
Touch DIM® RMC	8.19
Touch DIM® RC	8.20
Touch DIM® LS LI	8.21
Touch DIM® LS/PD LI	8.22
OPTOTRONIC® OT EASY 80	8.24
EASY DMX 16x4 SO	8.25
DALI EASY III	8.26
DALI EASY SO	8.27
EASY Hybrid Remote	8.28
DALI EASY RMC	8.29
EASY IR CI	8.30
DALI EASY IR	8.31
EASY RC	8.32
EASY Touch Panel	8.33
EASY PC KIT	8.34
EASY PB Coupler	8.35
EASY SYS CP	8.36
DALI RC BASIC SO	8.38
DALI LS/PD BASIC	8.39
DALI WCU 5 BASIC W	8.40
DALleco Control	8.42
DALleco Swarm Adapter	8.43
DALleco LS/PD LI	8.44
DALIeco LS/PD LI NP	8.45

HF LS LI	8.46
DALIeco Remote PC KIT	8.47
User Remote	8.48
DALI MULTIeco	8.50
DIM MULTIECO	8.51
MULTIeco	8.52
LS/PD MULTI 3	8.53
LS/PD MULTI 3 FL	8.54
LS/PD MULTI 3 B	8.55
LS/PD MULTI 3 CI	8.56
LS/PD MULTI 3 A	8.57
DALI PRO CONT-4	8.61
E-BUS DALI Gateway	8.62
DALI PRO Touch Panel	8.63
Glass Touch 6	8.64
Glass Touch 12	8.65
Glass Touch T6R	8.66
ECU DALI	8.68
SSU Server	8.69
SSU with BACnet	8.70
BACnet DONGLE	8.71
EN-WM-ZB-P3D	8.72
EN-WS-SC3-ZB-WH	8.73
EN-SCPPH-0450-ZB	8.74
EN-WCM-ZB-EU	8.75
SLC Luminaire Controller	8.78
SLC Pole Controller	8.79
SLC Gateway	8.80
DALI PRO PB Coupler	8.82
DALI LS/PD LI	8.83
DALI LS/PD CI	8.84
DALI PRO Sensor Coupler	8.85
DALI Sensor Coupler HF LS LI	8.86
DALI Sensor Coupler E	8.87
DALI HIGHBAY ADAPTER	8.88
DALI REP LI	8.89
DALI REP SO	8.90
DALI CON 110 LI	8.91
DALI CON 110 SO	8.92
DALI Switch SO	8.93
DIM SA	8.95
Power Supply PS 30	8.96
Y-CONNECTOR	8.97
Y-CONNECTOR SCREW	8.98
4p4c connection cables	8.99
Mounting adapters	8.100
LS/PD CI KIT	8.100
LS/PD AP KIT	8.101
SENSOR KIT	8.102
ECO CI KIT	8.102
LMS CI BOX	8.103



The right light in the right amount at the right place and at the right time promotes our sense of well-being and stimulates us to be active. In addition to the technical and architectural aspects, light management systems (LMS) therefore play an important role in the holistic approach to planning high-quality lighting systems.

Light management systems detect and control different lighting levels and color mixes, so they give lighting a dynamic dimension. Automatic changes to the amount, color and direction of the light mean that the lighting system can be controlled on the basis of demand –

from daylight-dependent control and dynamic lighting applications to pushbutton selection of different lighting scenes.

Light management solutions can bring the demands for comfort and energy savings into perfect harmony. Users can adjust the lighting level themselves at any time to suit their specific needs. At the same time, the lighting system can be dimmed up or down automatically depending on the amount of available daylight, leading to significant energy saving potential.



Light management products from OSRAM provide the ideal basis for innovative tailor-made lighting concepts – from a simple individual luminaire to complex and largearea solutions. Thanks to our many years of experience and in-depth technical know-how, our wide-ranging product portfolio meets the requirements in many different areas of applications.

In addition, we offer expert support for all aspects. From planning your project via the selection of the correct products to the realization and comprehensive technical support, OSRAM is at your side at all times – just take a look at www.ledvance.com/lms.



PCU/MCU: simple manual dimming solutions

Installed in a flush-mounted box and connected to the AC power supply, a DALI PCU or DALI MCU can control up to 25 luminaires with the integrated DALI supply. Parallel connection enables the number of luminaires per group to be increased to 100 and up to four control points can be provided.

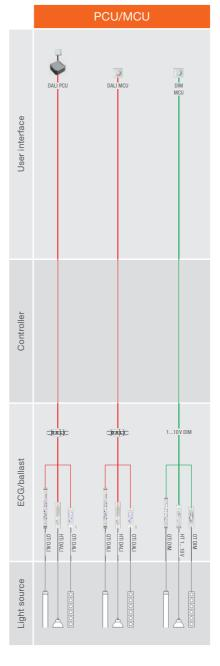
DALI PCUs or DALI MCUs connected to one another synchronize automatically; in other words, the control point can be changed at any time without the risk of side effects such as sudden changes in brightness. The DALI PCU allows for the control of DALI control gears via standard push-buttons, the digital rotary dimmer DALI MCU has tactile detents so brightness can be fine-tuned in individual steps as required.

Thanks to its integrated switch, the analog DIM MCU rotary dimmer enables up to ten single-lamp 1...10 V ECGs or five 2-lamp 1...10 V ECGs to be controlled directly from one control point. If an external power relay is used, up to one hundred 1...10 V ECGs can be controlled.

The white cover can be removed from the DALI MCU and from the DIM MCU and replaced with commercially available covers.

Applications

- Single luminaires
- Conference rooms
- Partitioned rooms
- Living rooms







Light management systems



Product name	GTIN (EAN)	V	CONTROL	No. of OUTPUTS	W SYSTEM	IP
DALI PCU	4052899955622	230	DALI	1	2	IP20
Product name		T _a	b [mm]	h [mm]		
DALI PCU	Integrated in flush device box ()+40 45	45	23	60	

Product features

- DALI control unit for manual dimming and switching via standard pushbutton
- Up to four DALI PCUs can be connected in parallel to set up multiple control points
- Automatic synchronization between the control points
- Combinable with standard presence and motion detectors with mains contact
- Behavior after power failure configurable
- Length of the DALI control cable: up to 300 m

- Suitable for up to 25 electronic control gears
- Flexible expansion via DALI repeaters or further DALI PCUs





Light management systems



Product name	GTIN (EAN)	V	CONTROL	No. of OUTPUTS	W	IP	P
DALI MCU	4008321189721	230	DALI	1	2	IP20	Integrated in flush device box
Product name	Ta	[mm]	b [mm]	h [mm]	I1 [mm]	4	No.
DALI MCU	0+50 White	80	80	50	70	15	1

Product features

- Up to 4 DALI MCUs can be connected in parallel to set up multiple control points
- Automatic synchronization between the control points
- Cover and rotary knob in neutral white
- Length of the DALI control cable: up to 300 m

Product benefits

- Intuitive manual dimming and switching
- Individual setting of minimal brightness level

Areas of application

- Conference rooms
- Restaurants
- Shop lighting

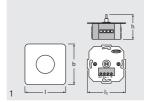
- Suitable for up to 25 electronic control gears
- Flexible expansion via DALI repeaters or further DALI MCUs
- Cover and rotary knob included





DIM MCU

Light management systems





Product name	GTIN (EAN)		V	CONTROL	No. of OUTPUTS	Max Load	IP	P
DIM MCU P	40503003	47424	230	110	1	6	IP20	Integrated in flush device box
Product name	T _a	COLOR	[mm]	b [mm]	h [mm]	I ₁	a	No.
DIM MCU P	0+50	Cream white	80	80	40	70	100	1

Product features

- Switching load contact: 250 V/6 A
- (10 1-lamp or 5 2-lamp ECGs)
- Cover and rotary knob in cream white

Product benefits

- Intuitive manual dimming and switching
- Individual setting of minimal brightness level

Areas of application

- Conference rooms
- Restaurants
- Shop lighting

- Suitable for up to 100 electronic control gears (external load contact required)
- Flexible expansion via external load contact and via signal amplifier DIM SA
- Cover and rotary knob included



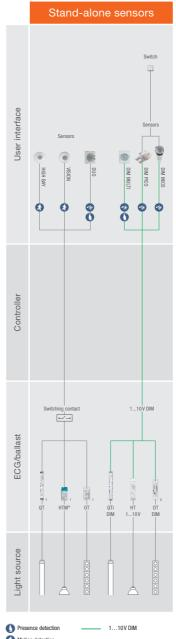
Stand-alone sensors: a starting point for energy-saving lighting control

Sensors provide the basis for energy-saving daylightdependent and motion/presence-dependent lighting. With motion/presence sensors, the incoming daylight is measured and if necessary supplemented with artificial light. The lighting system is switched on only if persons are present in the room. Using sensors can therefore achieve energy savings of up to 70 %*.

Applications

- Offices: single and group workplaces
- Waiting rooms and conference rooms
- Corridors and fovers
- Toilets and washrooms
- Factories and warehouses

Overview of sensors






Motion detection

¹ Non-dimmable QT, HT and OT control gears 2 Suitable power supply required Daylight detection





Stand-alone motion sensors with switching contact



Product name	GTIN (EAN)		V	Hz	A th		ß	Max Load
HIGH BAY	400832141007	78	120277	5060	13	18 ¹⁾	100 2)	5
Product name	W SYSTEM	IP	P	COLOR	d [mm]	h [mm]	4	No.
HIGH BAY	0.60 IP2	20	On-top ceiling mounting	White	115.6	39.4	20	1

Maximum diameter m²
 Approximately

Product features

- Motion sensor with switching contact
- 3 to 10 m: detection of motion by people
- 3 to 13 m: detection of vehicle movement (e.g. fork lift truck)
- Adjustable switch-off delay: 30 s to 20 min
- Maximum power consumption in stand-by mode: 0.25 W

Product benefits

 Energy savings up to 35 % (compared to manual switching)

Areas of application


- Great installation height
- Industry
- Production halls

- Suitable for up to 15 electronic control gears
- Installation by means of Mounting Adapter possible





Stand-alone motion sensors with switching contact



Product name	GTIN (EAN)	٧	Hz	A h		ß	Max Load
VISION	4008321957047	120277	5060	4.5	21 1)	140 2)	5
Product name	W SYSTEM		COLOR	d [mm]	h [mm]	4	No.
VISION	0.60 IP2	On-top ceiling mounting	White	115.6	39.9	20	1

Maximum diameter m²
 Approximately

Product features

- Motion sensor with switching contact
- Adjustable switch-off delay: 30 s to 20 min
- Maximum power consumption in stand-by mode: 0.25 W

Product benefits

 Energy savings up to 35 % (compared to manual switching)

Areas of application

- Large areas
- Open-plan offices, corridors and storage rooms

- Suitable for up to 15 electronic control gears
- Installation by means of Mounting Adapter possible





Stand-alone motion/daylight sensors with switching contact





Product name	GTIN (EAN) 4008321496355	V 220240	Hz 5060	M h 5	12 ¹⁾	110 2)	50500 ²	Load 5
Product name	IP20	Luminaire integration/	color	[mm] 58	b [mm]	h [mm]	20	No.
		On-top ceiling mount- ing/Clip on lamp						

Maximum diameter m²
 Approximately

Product features

- Light and presence sensor with switching contact
- Daylight detection
- Presence detection
- Combined daylight and presence detection
- All functions selectable via rotary switch
- Adjustable switch-off delay: 1...60 min
- Maximum power consumption in stand-by mode: 0.7 W

Product benefits

- Energy savings up to 45 % (compared to manual switching)
- Multiple sensors can be networked

Areas of application

- Individual offices
- Open-plan offices
- Waiting rooms

Equipment / Accessories

- Suitable for up to 30 electronic control gears



Stand-alone motion/daylight sensors with 1...10 V dimming interface



Product name	GTIN (EAN)	V	Hz	CONTROL	M th			Max Load
DIM MULTI	4050300554471	220240	5060	110	5	121)	1102)	5
Product name	IP	P	COLOR	[mm]	b [mm]	h [mm]	4	No.
DIM MULTI	IP20	Luminaire integration/ On-top ceiling mount- ing/Clip on lamp	White	58	71	42	20	1

Maximum diameter m²
 Approximately

Product features

- 1...10 V light and presence sensor
- Combined daylight and presence detection
- All functions selectable via rotary switch
- Adjustable switch-off delay: 1...30 min

Product benefits

- Energy savings up to 70 % (compared to CCG + T8 lamp, without sensors)
- Daylight-dependent control with automatic shutdown in adequate daylight
- Compensates for 100 % of the incoming daylight
- Multiple sensors can be networked

Areas of application

- Individual offices
- Open-plan offices
- Common areas

Equipment / Accessories

- Suitable for up to 30 electronic control gears





DIM PICO

Stand-alone daylight sensors with 1...10 V dimming interface



Product name	GTIN (EAN)	CONTROL			IP	ß
DIM PICO	4050300554457	110	4	50 ¹⁾	IP20	Luminaire integration / Clip on lamp
Product name	COLOR	b [mm]	th [mm]	7	No.	
DIM PICO	White 2	21	31	20	1	

¹⁾ Approximately

Product features

- 1...10 V light sensor
- Simple clip-on installation for T8 and T5 lamps
- Cable length: 700 mm

Product benefits

- Energy savings up to 30 % (compared to CCG + T8 lamp, without sensors)
- Compensates for 50 % of the incoming daylight
- Direct connection to the 1...10 V interface
- Simple setting of the set point via aperture

Areas of application

Individual luminaires

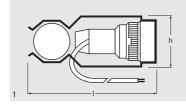
Equipment / Accessories

- Suitable for up to 10 electronic control gears





Stand-alone daylight sensors with 1...10 V dimming interface





Product name	GTIN (EAN)		CONTROL	M th		Lx	IP	ß
DIM MICO	4008321586	6056	110	8	80 1)	20800	IP20	Luminaire integration / Clip on lamp
Product name	COLOR	[mm]	[mm]	† h [mm]	7	No.		
DIM MICO	Gray	59	28	40	20	1		

¹⁾ Approximately

Product features

- 1...10 V light sensor
- Simple clip-on installation for T8 and T5 lamps
- Cable length: 700 mm

Product benefits

- Energy savings up to 40 % (compared to CCG + T8 lamp, without sensors)
- Compensates for 100 % of the incoming daylight
- Direct connection to the 1...10 V interface
- Simple setting of the set point via aperture

Areas of application

- Strip lighting in single and open-plan offices
- Strip lighting in factory halls

- Suitable for up to 100 electronic control gears
- Suitable for up to 16 signal amplifiers





LUXeye™ from OSRAM is an innovative, easy and robust light management system that makes your light smart. It was never simpler to connect light with a smartphone.

Simplicity is the core of the system

LUXeye™ is designed to adjust itself automatically and start operating immediately after mains switch-on.

General basic functions, such as light level and delay time, can be easily adjusted with a screwdriver. This quick and easy way of light management saves time and requires no extra commissioning tools.

For full flexibility, all functions can be modified with the LUXeye™ app for customization and analysis. A smart device can adapt every parameter of each individual controller. An integrated wizard supports you on site.

The LUXeye™ can be controlled either via smart device or traditionally with a standard wall switch. It is more than just an energy-saving tool, it is also highly flexible and convenient because you can change your light from your desk wirelessly.

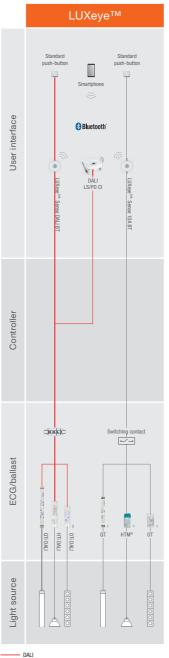
LUXeye™ products make your light smart and are


- Easy to install
- Easy to use
- Easy to maintain

The LUXeye™ app is available for you to download free of charge (App Store or Google Play Store). It runs on smartphones using the operating systems iOS (8 and upwards) and Android (4.4 and upwards).

For more details, go to www.osram.com/luxeye









Controller with integrated sensors and Bluetooth interface for smart devices



Product name	GTIN (EAI	N) [٧	Hz		CONTROL	M h	
LUXeye Sense DALI BT	40528999	57411 2	230	50 / 6	60	DALI	4	100
Product name	IP	19		T _a	COLOR	d [mm]	h [mm]	Lx
LUXeve Sense DALLBT	IP20	Ceiling integr	ration 0) +50	White	95	81 4	0 1000 lx

Product features

- One DALI broadcast output channel
- Daylight-dependent regulation and presencedependent control of light
- Operation via standard pushbutton
- Outputs with electronically reversible overtemperature, short-circuit, overload protection
- Change of delay time with screwdriver directly at the sensor
- Change of lighting intensity with screwdriver directly at the sensor
- Halogen-free polycarbonate plastic housing
- Light and presence sensor
- Presence detection via passive IR element
- Individual adjustment of functional parameters via IR remote control
- Function indicator with three-color LED
- Integrated Bluetooth interface
- V(λ) corrected light sensor element
- Individual activation and deactivation of light and presence sensor
- Various shutter accessories included for different detection areas

Product benefits

- Light control with app connection via Bluetooth
- Controller with integrated light and presence sensor, DALI output channel
- Automatic start of light regulation after power-on (out of the box function)
- Basic functionality without configuration thanks to applied pre-settings
- Easy and fast customization of important parameters via screwdriver
- Free app for iOS and Android available at the App Store or Google Play Store
- Light control via smartphone
- Adjustment of all settings via smartphone
- Predefined and customizable configurations for all applications

Areas of application

- Offices
- Meeting rooms
- Training rooms
- Corridors

- Suitable for up to 20 electronic control gears
- Optional Wieland adapter available on request





Controller with integrated sensors and Bluetooth interface for smart devices



Product name	GTIN (EAN)	V		Hz	M h		Max
LUXeye Sense 10A BT	4052899957	428 230	50	0 / 60	4	100	10
Product name	IP	P	Ta	COLOR	d [mm]	h [mm]	Lx
LUXeye Sense 10A BT	IP20	Ceiling integration	0+50	White	95	81.4	01000 lx

Product features

- 10 A output relay for ohmic, inductive and capacitive load
- Daylight-dependent switching and presencedependent control of light
- Operation via standard pushbutton
- Outputs with electronically reversible
- overtemperature, short-circuit, overload protection
- Change of delay time with screwdriver directly at the sensor
- Change of switch-off level with screwdriver directly at the sensor
- Halogen-free polycarbonate plastic housing
- Light and presence sensor
- Presence detection via passive IR element
- Individual adjustment of functional parameters via IR remote control
- Function indicator with three-color LED
- Integrated Bluetooth interface
- V(λ) corrected light sensor element
- Individual activation and deactivation of light and presence sensor
- Various shutter accessories included for different detection areas

Product benefits

- Controller with integrated light and presence sensor, relay, Bluetooth interface
- Automatic start of light regulation after power-on (out of the box function)
- Basic functionality without configuration thanks to applied pre-settings
- Easy and fast customization of important parameters via screwdriver
- Free app for iOS and Android available at the App Store or Google Play Store
- Light control via smartphone
- Adjustment of all settings via smartphone
- Predefined and customizeable configurations for many applications

Areas of application

- Offices
- Meeting rooms
- Training rooms
- Corridors

- Suitable for 10 A R/L/C load similar to 10 A fuse (B)
- Optional Wieland adapter available on request



Touch DIM®: lighting control without a controller and dimming without a control line


The Touch DIM® function in the DALI ECG family makes it possible to dim and switch the control gear directly with line voltage at the DALI control terminals. There is no longer any need for a separate controller as the ECG itself acts as the controller. By using DALI to 1...10 V converters, it is also possible to control 1...10 V ECGs via Touch DIM®. The Touch DIM® function is characterized in particular by protective soft starting, precise setting of the required light value, manual storage of the switch-on value by double-clicking or switching on at the last dimmer value and automatic restoration of the last state after a power failure.

In conjunction with Touch DIM® sensors, it is possible to provide daylight-dependent and presence-dependent lighting control, and with the 2-channel radio switch + associated radio receiver module all Touch DIM® compatible electronic control gears can be controlled. Both radio components are absolutely maintenance-free. Up to 30 radio switches can be easily saved and deleted in each receiver module with one click. Thanks to innovative induction technology, batteries are not needed to power the transmitter module in the radio switch. For realizing of big Touch DIM® installations or long line length, the usage of a DALI Repeater is recommended. Thereby, the signal of the push button will be transformed into a DALI signal. In this way, the usage of push button control is possible for all DALI products.

Applications

- Free-standing and other single luminaires
- Strip lighting
- Modernization of existing installations

System overview





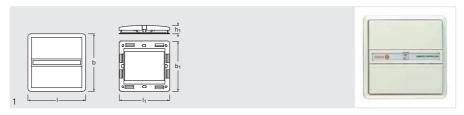


1 Suitable power supply required 2 Battery-less radio standard



Touch DIM® WCU

User interfaces for light management systems



Product name	GTIN (EAN)		CONTROL	₩ Ð	IP	ß	COLOR
TOUCH DIM WCU	40083210327	'37	Touch DIM	30 1)	IP20	Wall mounting	White
Product name	[mm]	b [mm]	h [mm]	4	No.		
TOUCH DIM WCU	80	80	20	20	1		

¹⁾ Maximum / Valid inside

Product features

- Batteryless radio pushbutton for up to 2 lighting groups
- Frequency band: 868.3 MHz
- Output power: 10 mW

Product benefits

- Dimming without control line by maintenance-free EnOcean radio technology
- Batteryless operation thanks to inductive power generation

Areas of application

- Wireless control in industry and office areas



Touch DIM® RMC

User interfaces for light management systems





Product name	GTIN (EAN)		CONTROL	w D	IP	COLOR
TOUCH DIM RMC	4008321183033	3	Touch DIM	30 1)	IP20	Black
Product name	[mm]	b [mm]	h [mm]		Q No.	
TOUCH DIM RMC	82	49	20	10	1	

¹⁾ Maximum / Valid inside

Product features

- Batteryless radio remote control for up to 4 lighting groups
- Frequency band: 868.3 MHz
- Output power: 10 mW

Product benefits

- Dimming without control line by maintenance-free EnOcean radio technology
- Batteryless operation thanks to inductive power generation

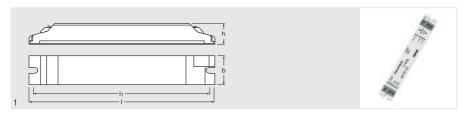
Areas of application

- Wireless control in industry and office areas





Touch DIM® RC User interfaces for light management systems



Product name	GTIN (EAN))	٧	Hz	CONTROL	IP	ß	Ta
TOUCH DIM RC	400832103	31938	220240	5060	Touch DIM	IP20	Luminaire integration/ Ceiling integration	0+50
Product name	[mm]	b [mm]	h [mm]	[mm]	7	No.		
TOUCH DIM RC	189	30	21	180	25	1		

Product features

- Radio receiver for batteryless EnOcean radio pushbuttons for 2 lighting groups
- Maximum power input: 1.5 W
- Frequency band: 868.3 MHz
- 2 floating semiconductor relay outputs max.
 45 mA/240 V
- Up to 30 transmitters can be trained

Product benefits

 Dimming without control line by maintenance-free EnOcean radio technology

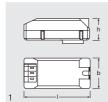
Areas of application

- Wireless control in industry and office areas
- Ceiling or independent installation via LMS CI BOX possible

Equipment / Accessories

 Suitable for up to 15 QTi DALI ECGs, OTi DALI LED drivers or HTi transformers per output







Product name	GTIN (EAN)	CONTROL	M th	Lx	IP	Je
TOUCH DIM LS LI	4008321023087	Touch DIM	4	10350 1)	IP20	Luminaire integration
Product name	COLOR [mm]	b [mm]	h [mm]	3	No.	
TOUCH DIM LS LI	Anthracite 63	29	21	25	1	

¹⁾ Approximately, measured at the sensor

Product features

- Touch DIM® light sensor
- Maximum signal line length: 10 m
- Maximum power input: 0.5 W

Product benefits

- A setpoint for daylight-dependent control can be stored by double-clicking
- Operated via standard switches

Areas of application

- Single luminaires in office areas

Equipment / Accessories

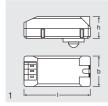
 Suitable for up to 4 QTi DALI ECGs or 4 HTi DALI transformers or 4 OTi DALI LED drivers





Touch DIM® LS/PD LI

Light and presence sensors for light management systems





Product name	GTIN (EAN)	CONTR	OL.	A th	\triangle	Lx	No. of OUTPUTS	W SYSTEM	IP
TOUCH DIM LS/PD LI	4008321023025	Touc	ch DIM	4	80 1)	10350 1)	1	0,50	IP20
Product name	P	COLOR	[mm]	b [mm]	h [mm]	4	No.		
TOUCH DIM LS/PD LI	Luminaire integration	Anthracite	63	29	21	25	1		

¹⁾ Approximately

Product features

- Touch DIM® light and presence sensor
- Can also be operated purely as a presence sensor
- Maximum signal line length: 10 m
- Maximum power input: 0.5 W
- Delay time: 15 min

Product benefits

- A setpoint for daylight-dependent control can be stored by double-clicking
- Operated via standard switches

Areas of application

- Single luminaires in office areas

Equipment / Accessories

 Suitable for up to 4 QTi DALI ECGs or 4 HTi DALI transformers or 4 OTi DALI LED drivers



EASY Color Control: lighting control for static and dynamic illumination

You do not need to be an expert to use the EASY Color Control light management system to best effect. It has never been easier to create lighting scenes. Whether you need it for general illumination, accent lighting, small applications or complex ones, the EASY Color Control system is the right choice.

Innovative light sources (LEDs/OLEDs) and conventional light sources can be controlled simultaneously (on/off, dimming) at any time. The EASY Color Control light management system provides the basis for static or dynamic lighting solutions.

Applications

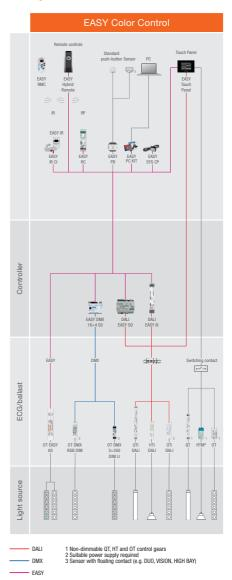
- Shops and retail outlets
- Restaurants and bars
- Hospitals and retirement homes
- Hotel foyers and restaurants
- Conference rooms
- Health and fitness centers
- Facade lighting

Main functions

- Storage and retrieval of static scenes and dynamic sequences
- Switching and dimming of multiple luminaire groups
- Ideal for white, colored and tunable white light
- Can be expanded to 256 channels
- Intuitive time-based scene management
- Adjustable fade-in time for smooth scene transitions
- Davlight simulation in rooms without windows
- Intuitive color control (LED modules and fluorescent lamps)

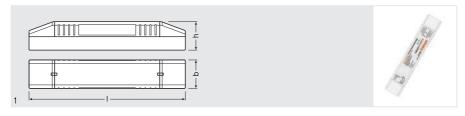
The latest software can be found here: www.ledvance.com/software

More information about EASY Color Control, including a detailed application guide with explanation of the main application, can be found at www.ledvance.com/easy.





OPTOTRONIC® OT EASY 80 CV power supplies with EASY



Product name	GTIN (EAN)	ľ	٧	Hz	CONTROL	No. of OUTPUTS	W	IP
OT EASY 80	4008321808363	22	0240	5060	EASY	4	89	IP20
Product name	P	Ta	[mm]	[mm]	h [mm]	4	No.	
OT EASY 80	Ceiling integration / Luminaire integration	-20+50	245	47	44	20	1	

Product features

- 4 PWM outputs
- RGB(W) sequencer for up to 4 freely programmable sequences
- Up to 16 different RGB(W) lighting scenes can be configured with cross-fade times
- Up to 16 static lighting scenes can be stored and retrieved
- Maximum LED wattage: 80 W
- Housing with strain relief for separate installation
- Up to 64 controllers can be synchronized

Product benefits

 All-in-one solution of control unit, 4-channel dimmer and LED power supply

Areas of application

- RGB design and deco luminaires
- Shop lighting
- Restaurants
- Healthcare


Equipment / Accessories

 Integrated power supply for direct connection of 24 V LED modules (up to 80 W)



EASY DMX 16x4 SO

Control units for light management systems



Product name	GTIN (EAN)		V	Hz	CONTROL	No. of OUTPUTS	W SYSTEM	IP
EASY DMX 16X4 SO	4008321441522		100240	50 / 60	DMX / EASY	1	2.50	IP20
Product name	19	T _a	[mm]	[mm]	↑h [mm]	đ	Q No.	
FASY DMX 16X4 SO	DIN rail mounting	0 +50	96	108	62	6	1	

Product features

- DMX control unit
- Individual control of up to 64 DMX channels
- Control of up to 16 independent light points
- Up to 64 lighting scenes and 4 sequences can be programmed

Product benefits

- Dimming, ON/OFF via conventional switches
- Configuration via the EASY Color Control software

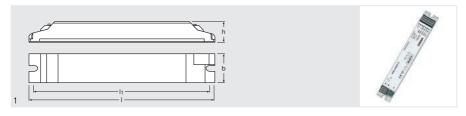
- Suitable for simple control of luminaires and devices via DMX
- DALI Plug and Play expansion via DALI EASY SO





DALI EASY III

Control units for light management systems



Product name	GTIN (EAN))	٧	Hz	CONTROL	No. of OUTPUTS	W system	IP	15
DALI EASY III	400832105	3046	100240	5060	DALI / EASY	4	3	IP20	Luminaire integration
Product name	Ta	[mm]	b [mm]	↑h [mm]	I ₁	3	No.		
DALI EASY III	0+50	189	30	21	180	25	1		

Product features

- Lighting control unit with 4 DALI broadcast outputs
- Integrated sequencer for up to 4 different sequences
- Up to 16 different RGB(W) lighting scenes can be configured with cross-fade times
- Up to 16 static lighting scenes can be stored and retrieved
- Up to 64 controllers can be synchronized

Areas of application

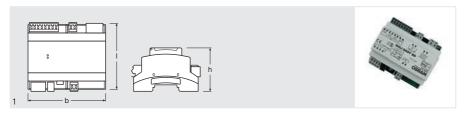
Ceiling or independent installation via LMS CI BOX possible

Equipment / Accessories

- Suitable for up to 32 electronic control gears



Control units for light management systems



Product name	GTIN (EAN)	,	v	Hz	CONTROL	No. of OUTPUTS	W system	IP
DALI EASY SO	4008321691040	11	0240 5	5060	DALI / EASY	4	10	IP20
Product name	P	Ta	[mm]	b [mm]	h [mm]	4	No.	
DALI EASY SO	DIN rail mounting	0+50	96	108	62	6	1	

Product features

- Control of switchable and dimmable lighting
- Control of lighting scenes and sequences (recall/store)
- 4 DALI lines
- Output relay (3A)
- 2 inputs for floating contacts (on/off/dimming and time switch)
- Integrated load contact for disconnecting the ECGs from line supply
- Automatic scene recall and scene run
- Expandable to up to 64 devices

Product benefits

- Setup without software

Areas of application

- Shop lighting
- Restaurants
- Health and fitness areas (in dry, corrosion-protected place)

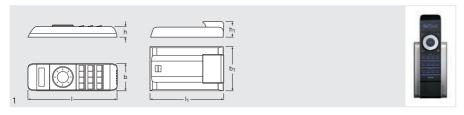
- Suitable for up to 32 electronic control gears
- Suitable for EASY user interfaces / control units





EASY Hybrid Remote

User interfaces for light management systems



Product name	GTIN (EAN)		CONTROL	w D	IP	T a	COLOR
EASY Hybrid Remote	4008321421739	9	EASY	$30 \text{ m} / 15^{1)}$	IP20	0+40	Black
Product name	[mm]	b [mm]	h [mm]	4	No.		
EASY Hybrid Remote	187 5	57	23	5	1		

¹⁾ Radio / Infrared

Product features

- Convenient radio and infrared remote control for EASY control units
- Hybrid technology for digital infrared and 868.3 MHz radio remote control
- Operation of up to 8 lighting scenes, 8 lighting groups and 4 sequences
- LCD with user-definable backlighting

Product benefits

- Comfortable jog wheel control
- Simple Plug and Play commissioning
- Customizable menu

Areas of application

- Shop lighting
- Restaurants

Equipment / Accessories

- Docking station for wall mounting included



User interfaces for light management systems





Product name	GTIN (EAN)	CONTROL	w D	IP	Ta	COLOR
DALI EASY RMC	4008321053152	EASY	10151)	IP20	0+40	Silver
Product name	[mm] b	h [mm]	4	No.		
DALI EASY RMC	120 57	26	25	1		

¹⁾ Approximately

Product features

- Infrared remote control for the EASY control units
- Control of 4 lighting scenes or 4 groups and 1 sequence
- Integrated display

Equipment / Accessories

Docking station for wall mounting included





EASY IR CI

User interfaces for light management systems



Product name	GTIN (EAN)	CONTROL	IP	S	Ta
EASY IR CI	4008321915573	EASY	IP20	Ceiling integration / On- top ceiling mounting	0+50
Product name	COLOR d [mm]	† h [mm]	4	No.	
EASY IR CI	White 50	21	10	1	

Product features

- Infrared receiver for connection to EASY controllers
- Connection via four-pole screw terminal or modular 4p4c connector
- Surface mounting with SENSOR KIT

Areas of application

- Luminaire and ceiling integration



User interfaces for light management systems



Product name	GTIN (EAN)	CONTROL	IP	ß	T _a	COLOR
DALI EASY IR	40083210	53138	EASY	IP20	Luminaire integration	0+50	White
Product name	[mm]	b [mm]	h [mm]	4	Q No.		
DALI EASY IR	35	21	12	25	1		

Product features

- Infrared receiver for connection to EASY controllers
- Connection cable length:
 - 2.1 m (permanently connected)
- Connection via modular 4p4c connector
- Confirmation of command reception via LED

Product benefits

- Round sensor head for easy luminaire integration

Areas of application

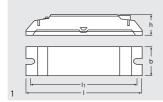
- Luminaire installation





EASY RC

User interfaces for light management systems





Product name	GTIN (EAN)		CONTROL	w D	IP	B	Ta
EASY RC	4008321421	753	EASY	30 1)	IP20	Luminaire integration / Ceiling integration	0+50
Product name	[mm]	b [mm]	h [mm]	l1 [mm]	3	No.	
EASY RC	118	30	21	110	18	1	

1) Maximum

Product features

- Connection via 4-wire signal cable or wireless connection via 868.3 MHz radio
- Connection via four-pole screw terminal or modular 4p4c connector

Areas of application


Ceiling or independent installation via ECO CI KIT possible

Equipment / Accessories

 Suitable for up to 8 EASY Hybrid Remote units or 8 EASY Color Drive



User interfaces for light management systems



Product name	GTIN (EAN)	٧	HZ		W YSTEM IP
EASY Touch Panel	4008321956989	230	50 EASY /	DALI 4 8	IP20
Product name	19	T _a	b	n mm]	No.
EASY Touch Panel	Integrated in flush device box	0+40 220	160 55	1	1

Product features

- 5.7" color display, 640x480 pixel
- Operation of up to 64 lighting scenes and 4 sequences
- Operation of 4 switchable loads or 2 louver blinds via integrated relay contacts
- 4 integrated DALI channels for up to 32 ECGs; expandable to up to 16 channels

Product benefits

Control elements can be placed and labeled individually

- Flush-type boxes available for installation in cavity or solid walls
- Suitable for up to 32 electronic DALI control gears with DALI dimming interface
- Flexible expansion via DALI repeaters or EASY controllers





Software for light management systems



Product name	GTIN (EAN)	CONTROL	[mm]	b [mm]	h [mm]	4
EASY PC KIT	4008321915559	EASY / USB	56	31	24	10

Product features

- Preview function for all static and dynamic settings
- System requirements:

Windows PC (Pentium II, 256 MB RAM), USB port

Product benefits

- Simple creation of scenes and sequences
- Load, save and duplicate system settings
- Software in 5 languages (DE, EN, FR, IT, SP)

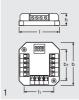
Equipment / Accessories

Supplied with USB adapter cable and detailed manual





Coupler for light management systems





Product name	GTIN (EAN)		CONTROL	IP	Je	T _a
EASY PB Coupler	400832191559	17	EASY	IP20	Integrated in flush device box	0+50
Product name	[mm]	b [mm]	h [mm]	4	No.	
EASY PB Coupler	47	44	13	25	1	

Product features

- Pushbutton coupler for connection to EASY control units
- 8 inputs for floating make contacts
- Group and scene control, central switching and dimming, sequencer start/stop
- Floating contacts of motion sensors or timer switches can be connected
- Up to 2 EASY pushbutton couplers can be connected to the overall system

Equipment / Accessories

 Connection via Y-connector for multiple control units (included)





EASY SYS CP

Coupler for light management systems



Product name	GTIN (EAN)	CONTROL	IP	Ta	[mm]
EASY SYS CP	4008321320902	EASY	IP20	0+50	45
Product name	b h [mm]	4	No.		
EASY SYS CP	30 18	25	1		

Product features

- Coupler element for connecting multiple EASY systems
- Increases maximum EASY cable length

Equipment / Accessories

Detachable connection cable (1 m) included





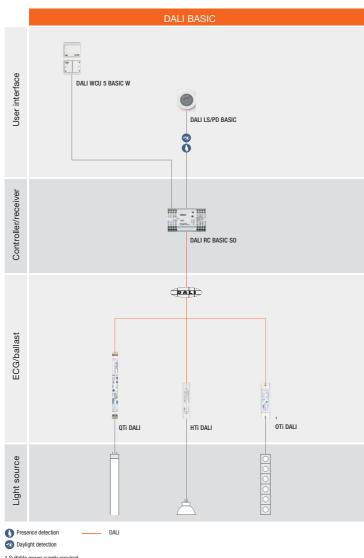
DALI BASIC: multi-functional lighting control for single rooms

The DALI BASIC light management system enables a scene-based illumination and energy saving by daylight harvesting and occupancy management. The DALI RC BASIC SO can control up to 64 DALI ECGs and up to 6 sensors. With DALI to 1...10 V converters, it is also possible to integrate 1...10 V ECGs. 4 independent groups can generate up to 4 light scenes which can be stored and recalled. DALI group assignment is variable and can be modified at any time without change of the wiring. Daylight capture with light sensors regulates the luminaires to an adequate light level. Presence sensors switch off the lights if no one is in the room.

5 standard push buttons are used for configuration and control. With parallel wiring, multiple control points can be installed.

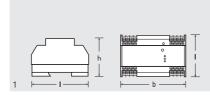
Applications

- Conference rooms
- Classrooms
- Sports halls
- Event rooms





Control units for light management systems





Product name	GTIN (EAN))	V	Hz	CONTROL	W SYSTEM	IP	B
DALI RC BASIC SO	405030065	4973	230	5060	DALI	9	IP20	DIN rail mounting
Product name	Ta	[mm]	[mm]	↑ h [mm]	4	No.		
DALI RC BASIC SO	0+45	90	140	62	18	1		

Product features

- DALI control unit
- Presence detection with user-definable delay (1...30 min)
- Integrated floating fault contact for lamp fault reporting
- Control of up to 4 lighting scenes (one of which under daylight-dependent control)
- Control of up to 4 freely assignable lighting scenes (3 under daylight-dependent control)
- 3 inputs for up to 6 light or presence sensors
- 5 inputs with make contacts for startup/operation
- Maximum power input: 9 W

Product benefits

- All the luminaires in the system can be dimmed or switched
- Setup without software

Areas of application

- Conference rooms
- Offices


- Suitable for up to 64 electronic DALI control gears
- Flexible expansion via DALI repeaters





DALI LS/PD BASIC

Sensors for light management systems



Product name	GTIN (EAN)		M h m h		Lx	IP	Je	T a
DALI LS/PD BASIC	405030063	9949	6	100 1)	0400 2)	IP20	Luminaire integration / On-top ceiling mounting	0+50
Product name	COLOR	[mm]	b [mm]	t h	4	No.		
DALI LS/PD BASIC	White	59	71	42	50	1		

Product features

- Light and presence sensor for luminaire installation and ceiling mounting
- Can also be used purely as a light sensor or purely as a presence sensor

Product benefits

- Setup without software

Areas of application

- Conference rooms
- Individual offices
- Suitable for separate mounting

- Direct mounting to fluorescent lamp in luminaire with supplied clip
- Suitable for DALI RC BASIC SO





Approximately
 Approximately, measured at the sensor

DALI WCU 5 BASIC W

User interfaces for light management systems



Product name	GTIN (EAN)			Ta	COLOR
DALI WCU 5 BASIC W	4050300771106		Integrated in flush device box	0+50	White
Product name	[mm]	b [mm]	a	No.	
DALI WCU 5 BASIC W	150	80	50	1	

Product features

- 5 floating make contacts
- Mounting on standard UP boxes

Product benefits

- Simple installation

- Private homes
- Operation and configuration of the DALI RC BASIC SO control unit



DALleco: an intelligent and powerful light management system for lighting groups in small, medium and large rooms

2 DALI channels, 1-click setup, selectable lighting modes and remote controllable extra functions – DALIeco offers a wide range of operation possibilities for intelligent energy saving solutions.

Flexible

The modular system is setting standards in terms of flexibility in planning and installing a cost-efficient light management system. The system components offer the possibility of direct luminaire integration as well as independent installation. Floor-standing luminaires, for example, can be connected wirelessly via the DALleco Swarm Adapter if required.

Powerful

Up to 32 DALI ECGs, 10 sensors and any number of pushbuttons can be connected to a DALIeco controller.

Intelligent

1-click setup enables fully automatic system calibration in accordance with the lighting regulations for workplaces.

Simple

Integration of extension sensors and additional pushbuttons via the DALI lines is simple and installation-friendly.

Convenient

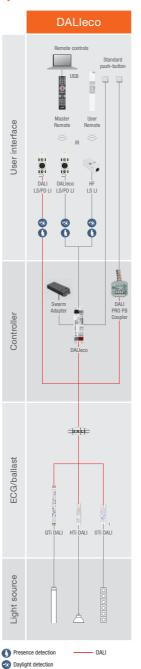
With an intuitive PC software with visualization possibility, individual function profiles can be created, transmitted to the remote control via USB and stored at the push of a button.

Applications

- Offices: single and group workplaces
- Classrooms and training rooms
- Corridors and foyers
- Toilets and washrooms
- Factories and warehouses

The latest software can be found here: www.ledvance.com/software

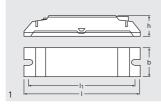
System overview



1 Suitable power supply required



Control units for light management systems





Product name	GTIN (EAN)	V	Hz	CONTROL	No. of OUTPUTS	W system	IP	ß
DALIECO CONTROL	4008321988645	230	5060	DALI	2	4	IP20	Luminaire integration
Product name	T _a ←	b [mm]	h [mm]	[mm]	a	No.)	
DALIECO CONTROL	-20+50 11	30	21	110	25	1		

Product features

- 2-channel light control with DALI interface
- Daylight-dependent regulation and presencedependent control of light
- 100 hours burn-in function for fluorescent lamps
- Operation via standard pushbutton or IR remote control
- Outputs with adjustable offset
- Outputs with electronically reversible overtemperature, short-circuit, overload protection
- Connection of up to 4 DALIeco LS/PD LI or 6 DALI LS/PD LI sensors
- Connection of up to 4 light and presence sensors via 4p4c plug system
- Individual adjustment of functional parameters via

 IR remote control
- Halogen-free polycarbonate plastic housing
- Sensor connection via polarity reversal protected 4p4c socket (RJ10)

Product benefits

- VDE/VDE EMC certified system
- Simplified startup thanks to predefined operation modes
- Automatic and manual setting of regulation set point

Areas of application

- Offices
- Classrooms
- Training rooms
- Corridors
- Ceiling or independent installation via ECO CI KIT possible

Equipment / Accessories

Suitable for up to 32 electronic control gears



DALleco Swarm Adapter Radio adapter for DALleco Control



Product name	GTIN (EAN)	IP		P	Ta
DALIECO SWARM ADAPTER	4052899955646	IP20		Luminaire integration	0+50
Product name	[mm]	b [mm]	h [mm]		
DALIECO SWARM ADAPTER	68	30	11		

Product features

- 868 MHz radio radapter for wireless synchronization of DALleco control units
- Bidirectional transmission of motion signals and central on/off commands
- Digital radio coding of up to seven zones and seven group addresses
- Transmitter range: up to 50 m
- Direct connection and supply via DALleco control unit
- VDE certified system

Product benefits

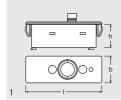
- Simple configuration by screw driver

- Offices
- Corridors





Sensors for light management systems





Product name	GTIN (EAN)	 ♣ † h		\triangle	Lx	IP	P
DALIeco LS/PD LI	4008321988652	5	7 1)	80 2)	208003)	IP20	Ceiling integration / Luminaire integration
Product name	Ta		b [mm]	† h [mm]	4	No.	
DALIeco LS/PD LI	0+50 Gray	48	15	17	25	1	



m²
 Approximately
 Approximately, measured at the sensor

Product features

- Light and presence sensor
- Presence detection via passive IR element
- Function indicator with two-color LED
- Integrated infrared remote control receiver - Integrated pushbutton for automatic startup/
- deactivation of infrared receiver - Halogen-free polycarbonate plastic housing


Product benefits

- VDE/VDE EMC certified system
- V(λ) corrected light sensor element
- Individual activation/deactivation of light and presence sensor via remote control
- Presence detection angle adjustable between 40...90° via integrated shutters

- Office luminaires
- Ceiling installation via LS/PD CI KIT possible



DALIeco LS/PD LI NP Light and presence sensors



Product name	GTIN (EAN)	M th		ß	Lx	IP	Ta
DALIeco LS/PD LI NP	4052899914636	5	71)	80 2)	20800	IP20	0+50
Product name	COLOR I [mm]	b [mm]	h [mm]	19		4	Vo.
DALIeco LS/PD LI NP	Grav 48	15	17	Luminair	e integration	25 1	

¹⁾ m² 2) Approximately

Product features

- Light and presence sensor
- Presence detection via passive IR element
- Function indicator with two-color LED
- Integrated infrared remote control receiver
- Halogen-free polycarbonate plastic housing
- Connection via polarity reversal protected 4p4c socket (RJ10)

Product benefits

- VDE/VDE EMC certified system
- V(λ) corrected light sensor element
- Individual activation/deactivation of light and presence sensor via remote control
- Presence detection angle adjustable between 40...90° via integrated shutters

- Corridors
- Office luminaires
- Classrooms
- Ceiling installation via LS/PD CI KIT or LS/PD AP KIT possible





Control units for light management systems



Product name	GTIN (EAN)		M th		Lx	IP	ß	Ta
HF LS LI	4052899921	481	13	3580	20800 1)	IP20	Luminaire attachment / Luminaire integration	-20+50
Product name	COLOR	[mm]	b [mm]	t h [mm]	4	No.		
HF LS LI	White	56	28	21	25	1		

¹⁾ Approximately, measured at the sensor

Product features

- Light and presence sensor for luminaire installation or attachment
- Presence detection via active radar sensor element
- Function indicator with two-color LED
- Motion detection range adjustable
- Mounting height: 2...13 m
- Light sensor working range:
 20...800 lx (measured at sensor)
- Integrated infrared remote control receiver
- Connection via polarity reversal protected 4p4c socket (RJ10)

Product benefits

- Individual activation/deactivation of light and presence sensor via remote control
- V(λ) corrected light sensor element

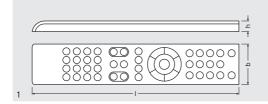
Areas of application

- Installation in IP protected luminaires possible
- Corridor lighting control in logistic centers and factory halls
- Areas with high ceilings

Equipment / Accessories

- Suitable for DALleco Control unit







Product name	GTIN (EAN)	w D	COLOR	[mm]	b [mm]	h [mm]	4	No.
DALIeco Remote PC KIT	4052899195967	10	Black	230	45	13	10	1

Product features

- Remote control for configuration and startup of DALleco light control system
- Digital IR transmission
- LED indicator for operation and programming mode and signal transmission
- Interface for PC connection
- Supply via two included button cells type CR2032

Product benefits

- Clearly structured and labeled control elements

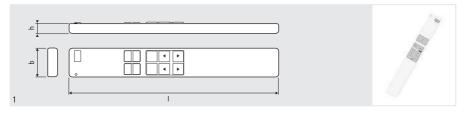
- Offices
- Industry





User Remote

User interfaces for light management systems



Product name	GTIN (EAN)	w D	COLOR	[mm]	b	4	Q No.
User Remote	4008321826435	10	White	230	33 10	10	1

Product features

- Remote control for the DALleco light control system
- Digital IR transmission
- Independent dimming and switching of two light groups
- Central switching of two light groups
- Store and recall of four light scenes
- Temporary deactivation of presence detection (holiday function)
- Supply via two included button cells type CR2032

Product benefits

- Enables manual override via Resume function
- Independent control of up to 15 systems thanks to adaptable IR coding

- Office luminaires
- Industry



MULTIeco: a clever system for single and group workplaces

The compact and modular MULTIeco light management system offers varied daylight-dependent and presence-dependent lighting control with minimized standby power.

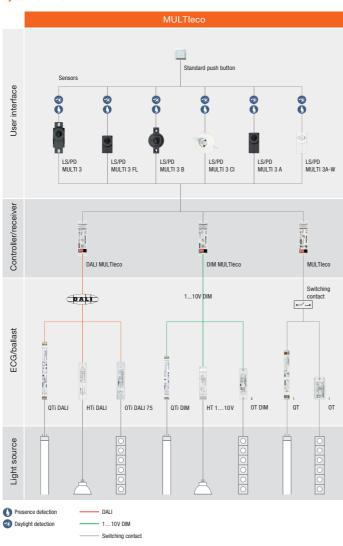
The right solution for the most varied of requirements

MULTIeco is extremely versatile. The controller is available in a DALI version, a 1...10 V version and a switching version. There are six different light and presence sensors for luminaire and ceiling installation as new systems or as retrofits. All MULTIeco controllers have extremely compact dimensions and can be installed separately in space-critical locations with the ECO CI KIT. Possible applications include offices and common areas.

The benefits of MULTIeco

- Standby consumption < 0.5 W
- Luminaire integration or separate mounting with ECO CI KIT
- Control of up to 20 ECGs
- Extremely compact dimensions
- Meets the Swiss MINERGIE® guidelines and the EU Ecodesign specifications
- Simple configuration by DIP switches

System overview

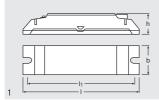






DALI MULTIeco

Control units for light management systems





Product name	GTIN (EAN)	١	/	Hz	CONTROL	No. of OUTPUTS	Max Load	W system	IP
DALI MULTIECO	4008321659262	100	0240	5060	DALI	1	5	0.90	IP20
Product name	19	T _a	[mm]	b [mm]	th [mm]	[mm]	a	No.	
DALI MULTIECO	Luminaire integration/ Ceiling integration	0+50	118	30	21	110	50	1	

Product features

- 1-channel DALI control unit
- Suitable for daylight-dependent control with presence function
- Maximum power consumption in stand-by mode: 0.5 W
- Integrated load contact
- 14 operating modes via DIP switches for daylightor presence-dependent switching
- Up to 3 controllers can be synchronized for a central presence function
- Manual dimming and setpoint setting via standard switches

Product benefits

- Complies with MINERGIE® and EU Ecodesign requirements
- Energy savings up to 75 % (compared to CCG + T8 lamp without sensors)

Areas of application

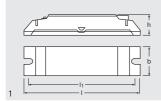
Ceiling or independent installation via ECO CI KIT possible

- Suitable for up to 2 sensors (compatible with all MULTI 3 sensors)
- Suitable for up to 10 electronic control gears with DALI dimming interface





Control units for light management systems





Product name	GTIN (EAN)	V	HZ	No. of OUTPUTS	Max Load	W SYSTEM	IP
DIM MULTIeco	4008321507273	100240	5060 110	1	5	0.90 IF	P20
Product name	8	T _a	b h [mm]	I1 [mm]	4	No.	
DIM MULTIeco	Luminaire integration/	0+50 118	30 21	110	25	1	

Product features

- 1-channel 1...10 V control unit
- Suitable for daylight-dependent control with presence function
- Maximum power consumption in stand-by mode: 0.5 W
- Integrated load contact
- 14 operating modes via DIP switches for daylightor presence-dependent switching
- Up to 3 controllers can be synchronized for a central presence function
- Manual dimming and setpoint setting via standard switches

Product benefits

- Complies with MINERGIE® and EU Ecodesign requirements
- Energy savings up to 75 % (compared to CCG + T8 lamp without sensors)

Areas of application

Ceiling or independent installation via ECO CI KIT possible

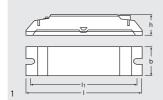
- Suitable for up to 2 sensors (compatible with all MULTI 3 sensors)
- Suitable for up to 10 electronic control gears with 1...10 V dimming interface





MULTIeco

Control units for light management systems





Product name	GTIN (EAN)	V	Hz	No. of OUTPUTS	Max	W system	IP	Jo
MULTIeco	4008321405302	100240	5060	1	5	0.90	IP20	Luminaire integration/ Ceiling integration
Product name	T _a	b [mm]	h [mm]	l ₁	4	No.		
MULTIeco	0+50 118	30	21	110	25	1		

Product features

- 1-channel control unit with switching output
- Suitable for daylight-dependent control with presence function
- Maximum power consumption in stand-by mode: 0.5 W
- Integrated load contact
- 8 different operating modes via DIP switches for daylight- or presence-dependent switching
- Up to 3 controllers can be synchronized for a central presence function

Product benefits

- Complies with MINERGIE® and EU Ecodesign requirements
- Energy savings up to 45 % (compared to manual switching)

Areas of application

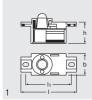
Ceiling or independent installation via ECO CI KIT possible

- Suitable for up to 2 sensors (compatible with all MULTI 3 sensors)
- Suitable for up to 20 electronic control gears
- External power relay required if contact load capacity exceeded





Sensors for light management systems





Product name	GTIN (EAN)	Mh			Lx	IP /	Ta
LS/PD MULTI 3	4050300802138	4	6 1)	80 2)	206003)	IP20 Luminaire integra	tion 0+50
Product name	COLOR [mm]	b [mm]	h [mm]	In [mm]	4	No.	
LS/PD MULTI 3	Anthracite 55	21	25	45	25	1	

Product features

- Light and presence sensor
- Connection via modular 4p4c connector
- Connection cable length: 2.1 m (detachable)

Areas of application

- Office luminaires
- Strip lighting

- Suitable for MULTleco, DIM MULTleco, DALI MULTIeco control unit
- Suitable for DALI PROFESSIONAL Sensor Coupler





m²
 Approximately
 Approximately, measured at the sensor

LS/PD MULTI 3 FL

Sensors for light management systems





Product name	GTIN (EAN)	M	h		Lx	IP	ß
LS/PD MULTI 3 FL	400832104734	42 4	6 ¹⁾	80 2)	20600 3)	IP20	Luminaire integration
Product name	Ta	COLOR	[mm] b	h [mm]	4	No.	
LS/PD MULTI 3 FL	0+50 A	Anthracite 3	35 21	12	25	1	

Product features

- Light and presence sensor
- Connection cable length: 2.1 m (permanently connected)
- Connection via modular 4p4c connector

Product benefits

- Particularly flat construction

Areas of application

- Office luminaires
- Strip lighting

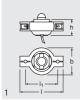
- Suitable for MULTleco, DIM MULTleco, DALI MULTIeco control unit
- Suitable for DALI PROFESSIONAL Sensor Coupler





m²
 Approximately
 Approximately, measured at the sensor

Sensors for light management systems





Product name	GTIN (EAN)	M th			Lx	IP	[Ja]
LS/PD MULTI 3 B	4050300803081	5	61)	80 2)	206003)	IP20	Luminaire integration 0+50
Product name	COLOR [mm]	b [mm]	h [mm]	I ₁	4	No.	
LS/PD MULTI 3 B	Anthracite 48	30	25	36	25	1	

Product features

- Movable sensor head
- Connection via modular 4p4c connector
- Connection cable length: 2.1 m (permanently connected)
- Color: White or anthracite

Areas of application

- Office luminaires
- Strip lighting

- Suitable for MULTleco, DIM MULTleco, DALI MULTIeco control unit
- Suitable for DALI PROFESSIONAL Sensor Coupler





m²
 Approximately
 Approximately, measured at the sensor

LS/PD MULTI 3 CI

Sensors for light management systems





Product name	GTIN (EAN)	A ↓h		\C\cdot\	Lx	IP	Je
LS/PD MULTI 3 CI	4008321916648	4	61)	80 2)	20600 3)	IP20	On-top ceiling mounting/ Ceiling integration
Product name	COLOR	↑h [mm]	d [mm]	3	No.		
LS/PD MULTI 3 CI	0+50 White	25	50	10	1		



Product features

- Ceiling installation sensor with movable sensor head
- Connection via four-pole screw terminal or modular 4p4c connector

Product benefits

- Particularly small construction

Areas of application

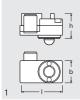
- Offices
- Corridors
- Classrooms - Training rooms
- Stairways
- Sanitary areas

- Surface mounting in connection with SENSOR KIT
- Suitable for MULTleco, DIM MULTleco, DALI MULTIeco control unit
- Suitable for DALI PROFESSIONAL Sensor Coupler



m²
 Approximately
 Approximately, measured at the sensor

Sensors for light management systems





Product name	GTIN (EAN	l) /	M M M h		\triangle	Lx	IP	Jo
LS/PD MULTI 3 A	40083216	53581 4		6 1)	80 2)	20600 3)	IP20	On-top ceiling mounting/ Ceiling integration
LS/PD MULTI 3 A-W	40083216	53604 4		6 1)	80 2)	20600 3)	IP20	On-top ceiling mounting/ Ceiling integration
Product name	T _a	COLOR	[mm]	b [mm]	t h	6	No.	
LS/PD MULTI 3 A	0+50	Anthracite	37	19	23	25	1	
LS/PD MULTI 3 A-W	0+50	White	37	20	23	25	1	

Product features

- Light and presence sensor
- Connection via modular 4p4c connector Connection cable length: 2.1 m (detachable)

Product benefits

- Tool-free mounting on luminaire louver (color variant white)
- Can be retrofitted (color variant white)

- White variant with mounting clip and cable,
- anthracite variant with cable
- Suitable for T5 or T8 louver luminaires
- Suitable for MULTleco, DIM MULTleco, DALI MULTIeco control unit
- Suitable for DALI PROFESSIONAL Sensor Coupler





m²
 Approximately
 Approximately, measured at the sensor

Packed with functions but easy to use. The DALI interface standard

If the lighting control system, sensors, controllers, electronic control gears and light sources are to work together at peak performance, they must be able to communicate with one another without restriction and act accordingly. A common interface for all the components within a system is therefore of enormous importance.



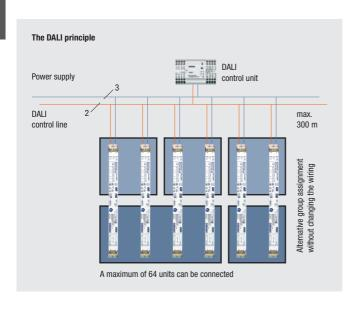
What is DALI - and how does it work?

DALI – Digital Addressable Lighting Interface – is a non-proprietary interface standard for digital dimmable electronic control gears, offering greater functionality and greater ease of use. A maximum of 64 DALI ECGs can be controlled with a high degree of flexibility via a 2-wire control line individually or jointly and in up to 16 groups. The lighting is switched and dimmed via the control line. In other words, there is no need for any relays.

Important information such as the lamp status is stored in the control gear and is available to the controller. DALI is an interface for all professional lighting solutions. OSRAM offers a wide range of DALI ECGs for fluorescent lamps, compact fluorescent lamps, tungsten-halogen lamps, metal halide lamps and LEDs.

Devices certified according to DALI Edition 2 have to undergo uniform, manufacturer-independent test procedures. This ensures the highest compatibility between products of different manufacturers. Moreover, the DALI Edition 2 also standardizes the connection of control components to the DALI line.





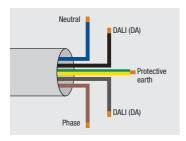
Simplified lighting planning with DALI at a glance

- Simple planning

A single 2-wire control line for up to 64 devices means that the lighting groups do not have to be assigned at the planning stage. Instead, they can be simply set up later with the aid of a controller. Planning of the control line can be completely separate from planning of the power supply.

Simple installation

The control line is protected against polarity reversal and can be routed together with the power supply for example in a 5-core sheathed cable. The control line simply has to be rated for line voltage (basic insulation). There is no need for a special cable.



- Requirements to be met by the transmission line

When choosing a cable, make sure that the voltage drop on the line does not exceed 2 V at 250 mA. As with 1...10 V systems, the power supply and the control line can be run in the same cable. This means for example that a 5-core NYM cable can be used without any problems at all to connect the DALI ECGs. The maximum permitted length of cable between the controller and the connected ECGs is 300 m.

Note

The maximum permitted length of cable and the number of usable light groups or light scences depends on the applied DALI control unit.

Cross-section of the power cable:

$A = L \times I \times 0.018$

A = Cable cross-section in mm²,

L = Cable length in meters,

I = Maximum supply current in A, 0.018 = Specific resistance of copper

The following is used as a basis for finding the cable cross-section (transmission and supply cable):

Cable length:	Up to	100 to	150 to
	100 m	150 m	300 m
Cable cross- section:	0.5 mm ²	0.75 mm ²	1.5 mm ²

Note

In view of the different technical characteristics of the DALI interface in controllers available on the market, and the different local conditions of the installation, we recommend restricting the cable length used in the entire system to a maximum of 300 m.

- Fewer components

No relays are needed for switching the luminaires. Switching and dimming are handled exclusively via the control line.

- Flexible for a later change of use

With DALI, the lighting groups are not hard-wired. The individual luminaires are grouped by simply assigning them to groups with the aid of a controller. These groupings can be changed at any time.

Synchronized changes from one lighting scene to another

Even if different luminaires are started at different dimmer values or different types of lamps are combined with one another, DALI changes from one lighting scene to another in synchronism. All the light sources reach the new light value at the same time.

Lamp status on request

As a means of detecting failed lamps, the lamp status can be reported by a DALI device to the controller and then displayed by the controller. This feature is of particular benefit for major projects in which DALI can be very easily integrated into existing bus systems via gateways.



DALI PROFESSIONAL: a flexible light management system for large rooms and multiroom solutions

The DALI PROFESSIONAL system with its 4 DALI lines (256 DALI ECGs) is suitable for complex applications in room and floor control, daylight-dependent regulation, RGB control and dynamic lighting.

Configuration and setup are easy to achieve with a Windows-based PC software and an USB port. Plug&Play settings are preconfigured for instant use without any setup.

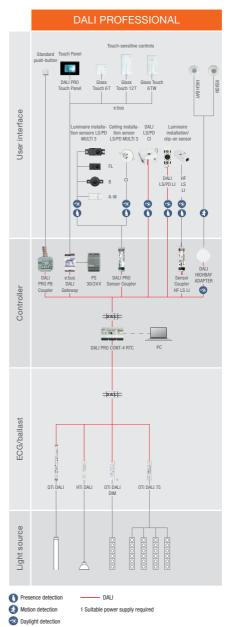
The system is operated with standard push-buttons, which are connected to a DALI PRO Push-Button Coupler. Furthermore, the DALI PRO Sensor Coupler integrates all light and occupancy sensors from the LS/PD MULTI 3 family. In total, a maximum of 50 couplers can be attached. Capacitive glass touch panels and a touch screen are available as attractive and functional input devices. Using the DALI HIGHBAY ADAPTER and HIGH BAY sensor, daylight-dependent light control and motion control is possible up to an installation height of 13 m.

Applications

- Offices
- Retail outlets
- Storage areas
- Production and assembly facilities

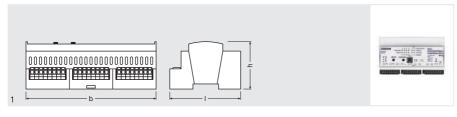
The latest software can be found here: www.ledvance.com/software

System overview





Control units for light management systems



Product name	GTIN (EAN)	V	Hz	CONTROL	No. of OUTPUTS	W SYSTEM	IP
DALI PRO Cont-4 RTC	4008321710871	100240	50 / 60	DALI	4	20	IP20
Product name	15	T _a	b [mm]	h [mm]	4	No.	
DALI PRO Cont-4 RTC	DIN rail mounting	0+40 90	160	62	10	1	

Product features

- Controller for 4 DALI lines
- Up to 50 pushbutton/sensor couplers can be integrated
- Integrated DALI supply
- 4 freely programmable switchover relays; load contact: 4x 5 A
- Daylight-dependent and/or presence-dependent or manual control
- Up to 4 x 16 groups can be controlled
- USB PC connection
- Integrated clock for event control
- Weekly scheduler
- Connection via screwless push wire terminals
- Control of lighting scenes and sequences (recall/store)
- 4 DALI lines
- Corridor function with pre-programmed light program
- Housing for series installation
- Length of the DALI control cable: up to 300 m
- Automatic or manual addressing

Product benefits

- Plug and Play preconfigured for instant use without any startup procedure
- Mains voltage interruption buffer battery
- All the luminaires in the system can be dimmed or switched
- Simple creation of scenes and sequences
- Switching and dimming of up to 256 DALI ECGs
- A setpoint for daylight-dependent control can be stored by double-clicking
- Sensor integration in DALI

Areas of application

- Room control, floor control, daylight-dependent control
- Connection of light and presence sensors in DALI systems
- Conference rooms
- Offices: Individual and group workplaces
- Production and assembly facilities
- Suitable for indoor applications
- Large luminaire groups
- Industry
- Corridors
- Strip lighting
- Logistic centers
- Classrooms
- Sports halls
- Training rooms

Equipment / Accessories

- Suitable for up to 256 electronic control gears with DALI interfaces
- Graphic configuration software with Windows user interface

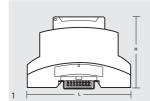
References / Links

Configuration software available at www.ledvance.com/software





E-BUS DALI Gateway Control units for light management systems





Product name	GTIN (EAN)		V	No. of OUTPUTS	IP	B	Ta
Gateway e:bus DALI	4008321957	7085	24	1	IP20	DIN rail mounting	0+50
Product name	[mm]	b [mm]	h [mm]	4	No.		
Gateway e:bus DALI	90	54	60	8	1		

Product features

- Interface between DALI PRO CONT-4 RTC and
- Touch Panel or Glass Touch elements

 Control elements supplied via the communication
- Control elements supplied via the communication bus

Product benefits

- Can be addressed via DALI
- Switching and dimming of up to 256 DALI ECGs

Areas of application

- Conference rooms
- Event rooms

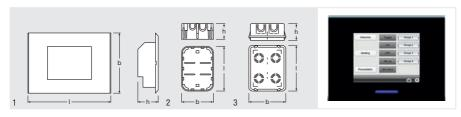
Equipment / Accessories

- 24 V supply required (e.g. PS 30)





User interfaces for light management systems



Product name	GTIN (EAN)	IP	P	T a	[mm]
DALI PRO Touch Panel	4008321957009	IP20	Wall integration / Wall mount	ing 0+40	220
MOUNTING BOXES-HOLLOW	4008321552532				200
MOUNTING BOXES-CONCRETE	4008321552556				180
Product name	[mm]	h [mm]	No.		
DALI PRO Touch Panel	160	54	1 1		
MOUNTING BOXES-HOLLOW	134	70 2	20 2		
MOUNTING BOXES-CONCRETE	134	70 2	20 3		

Product features

- 5.7" high-resolution LCD touch screen
- Supply via the e:bus DALI gateway
- Swichting and dimming of all connected luminaires
- Programmable switch-on/off times for groups
- Custom objects such as backgrounds, logos, keys or floor plan can be used
- Easy and flexible configuration via supplied software (Windows XP or higher)

Equipment / Accessories

- Flush-type boxes available for installation in cavity or solid walls
- Suitable for the DALI PROFESSIONAL light control system

References / Links


Configuration software available at www.ledvance.com/software





Glass Touch 6

User interfaces for light management systems



Product name	GTIN (EAN)	IP	Je	T a	COLOR
Glass Touch T6 XT I WT	4006584745951	IP20	Wall mounting	0+40	White
Product name	[mm]	b h [mm]	4	No.	
Glass Touch T6 XT LWT	80 11	1 80	1	1	

Product features

- Touch-sensitive control panel
- 6 pushbutton functions
- Glass touch screen
- Supply via the e:bus DALI gateway

Equipment / Accessories

Suitable for the DALI PROFESSIONAL light control system




Product benefits

- Smooth real glass surface, extremely low profile

Glass Touch 12

User interfaces for light management systems



Product name	GTIN (EAN)	IP	Jo	T a c	OLOR
Glass Touch 12T	4006584745937	IP20	Wall mounting	0+40 W	'hite
Product name	I b [mm]	h [mm]	7	No.	
Glass Touch 12T	80 11	160	1	1	

Product features

- Touch-sensitive control panel
- 12 pushbutton functions
- Glass touch screen
- Supply via the e:bus DALI gateway

Product benefits

- Smooth real glass surface, extremely low profile

Equipment / Accessories

Suitable for the DALI PROFESSIONAL light control system





Glass Touch T6R

User interfaces for light management systems





Product name	GTIN (EAN)	IP	Je	Ta	COLOR	
Glass Touch T6R	4006584745975	IP20	Wall mounting	0+40	White	
Product name		b [mm]	h [mm]		No.	
Glass Touch T6R	80	11	160	1	1	

Product features

- Touch-sensitive control panel
- 6 pushbutton functions + Touch Wheel
- Glass touch screen
- Supply via the e:bus DALI gateway

Product benefits

- Smooth real glass surface, extremely low profile

Equipment / Accessories

Suitable for the DALI PROFESSIONAL light control system





Thanks to the scalability of the system architecture, the ENCELIUM® can be used on all sizes of building and can easily be retrofitted in existing building management systems. In this way, you can change and optimize your lighting with just a click of your mouse and you can prepare your building for the future.

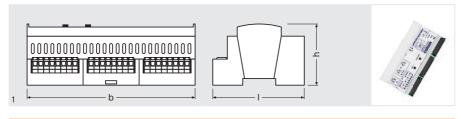
Flexibility is one of the core characteristics of a light management system. Being compatible with DALI and ZigBee, the state of the art of lighting technologies, the ENCELIUM® system now allows for any type of application no matter which constraints can be found in a project.

All the ENCELIUM® light management components, and the planning and commissioning are constituents of the comprehensive OSRAM solution.

ENCELIUM® – more transparency, more flexibility and more energy saving.



ENCELIUM® DALI Energy Control Unit (ECU)



Product name	GTIN (EAN)	CONTROL	W system	[mm]	b [mm]	†h [mm]	4	No.
DALI ECU	4052899016842	DALI	22	160	90	63	10	1

Product features

- Individual control
- Daylight-dependent regulation and presencedependent control of light
- Intelligent scheduling, task-related lighting, variable load distribution
- Real-time light control, analysis of energy consumption and display of lamp failures


Product benefits

- Energy savings up to 75 %
- (compared to CCG + T8 lamp without sensors)
- DALI-based light management system integrable into building management systems
- Worldwide web access and possibility of remote maintenance

- Offices
- Healthcare
- Public buildings
- Educational sector



ENCELIUM® Server System Support Unit



Product name	GTIN (EAN)	W SYSTEM	[mm]	b [mm]	† h [mm]	4	No.
EN-SSU-1U	4008321791535	250	395	483	43	1	1

Product features

- Individual control
- Daylight-dependent regulation and presencedependent control of light
- Intelligent scheduling, task-related lighting, variable load distribution
- Real-time light control, analysis of energy consumption and display of lamp failures

Product benefits


- Energy savings up to 75 %
 (compared to CCG + T8 lamp without sensors)
- DALI-based light management system integrable into building management systems
- Worldwide web access and possibility of remote maintenance

- Offices
- Healthcare
- Public buildings
- Educational sector





ENCELIUM® Server Kit with BACnet interface



Product name	GTIN (EAN)	W SYSTEM	[mm]	b [mm]	h [mm]	4	No.
EN-SSU-BIF-KIT	4006584794676	250	395	483	43	1	1

Product features

- Individual control
- Daylight-dependent regulation and presencedependent control of light
- Intelligent scheduling, task-related lighting, variable load distribution
- Real-time light control, analysis of energy consumption and display of lamp failures


Product benefits

- Energy savings up to 75 %
- (compared to CCG + T8 lamp without sensors)
- DALI-based light management system integrable into building management systems
- Worldwide web access and possibility of remote maintenance

- Offices
- Healthcare
- Public buildings
- Educational sector







Product name	GTIN (EAN)	[mm]	b [mm]	†h [mm]	4	Q No.
BIF-600	4006584677078	64	13	8	1	1

Product features


- Standard BACnet IP communication
- Integration into BMS systems
- Real-time light control, analysis of energy consumption and display of lamp failures

- Offices
- Healthcare
- Public buildings
- Educational sector





EN-WM-ZB-P3D Controllers



Product name	GTIN (EAN)	CONTROL	W SYSTEM	[mm]	b [mm]	h [mm]	3	Q No.
EN-WM-ZB-P3D	4052899957336	ZigBee HA	4	72	20	118	10	1

Product features

- Individual control
- Daylight-dependent regulation and presencedependent control of light
- Intelligent scheduling, task-related lighting, variable load distribution
- Real-time light control, analysis of energy consumption and display of lamp failures

Product benefits


- Energy savings up to 75 %
- (compared to CCG + T8 lamp without sensors)
- ZigBee-based light management system for integration into building management systems
- Worldwide web access and possibility of remote maintenance

Areas of application

- Offices
- Healthcare
- Public buildings
- Educational sector



EN-WS-SC3-ZB-WH User interfaces



Product name	GTIN (EAN)	IP	B	Ta	[mm]
EN-WS-SC3-ZB-WH	4052899957367	IP20	Surface mounting	-10+40	70
Product name	b h [mm]	COLOR	6	No.	
FN-WS-SC3-7R-WH	13 114	White	20	1	

Product features

- Multiscene control with switching and dimming options
- Standardized ZigBee Home Automation protocols for wireless communication
- Wireless technology
- Surface-mounted unit powered by four AAA Alkaline batteries
- Lifetime of battery: up to 10 years

Product benefits

- Easy installation and versatile application
- No wiring required

Areas of application

- New installations or retrofit of existing installations





EN-SCPPH-0450-ZB **Sensors**





Product name	GTIN (EAN)	A th		IP	S	T a
EN-SCPPH-0450-ZB	4052899957343	3.60	110	IP20	On-top ceiling mounting	0+40
Product name	COLOR d [mm]	t h [mm]	Lx	a	Q No.	
EN-SCPPH-0450-ZB	White 86	29	01000	10	1	

Product features

- Presence detection via passive IR element
- Working range of light sensor: 0...1,000 lx
 Daylight-dependent regulation and presencedependent control of light
- Integrated ZigBee Home Automation connectivity
- Battery-powered

Product benefits

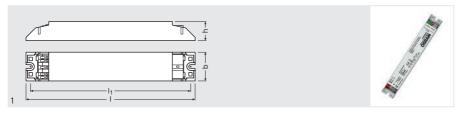
- Multiple sensors can be networked
- Simple installation

Areas of application

- Ceiling surface mounting



Signal converters for LMS



Product name	GTIN (EAN)	CONTROL	W	[mm]	b [mm]	h [mm]	a	Q No.
EN-WCM-ZB-EU	4052899957350	DALI	3	189	30	21	20	1

Product features

- 1-channel ZigBee to DALI converter unit
- Up to eight DALI control gears can be connected
- Housing for luminaire installation and separate mounting
- Supply voltage: 220...240 V
- Operating frequency: 50...60 Hz
- Control and configuration via Polaris Software
- Standardized ZigBee Home Automation protocols for wireless communication

Product benefits

- Easy to install and use
- High efficiency and reliability
- Maintenance-free operation and minimal installation costs
- Flexible mounting concept
- High system scalability





The telemanagement system Street Light Control – innovative outdoor lighting management

With Street Light Control (SLC), OSRAM offers a system for demand-oriented control and monitoring of individual luminaires, up to thousands of light points. SLC thus achieves a reduction in energy consumption, CO₂ emis-

sions and light contamination as well as improved maintenance planning. The central element is the SLC Software, which enables the effective management of the entire street lighting system via a PC or smartphone.



- 1) SLC Software
- 2) Internet Protocol (IP):
 - e.g. GPRS, optical fiber or Ethernet

- 3) SLC Gateway (to the sub-distribution)
- 4) Powerline: Communication via existing power line
- 5) SLC Luminaire Controller in the luminaire or in the pole

Saves energy and reduces operational costs

Targeted dimming of luminaire groups (e.g. city sectors and streets) or individual luminaires helps to prevent unnecessary lighting. Thus, SLC can be used to make effective and consistent energy savings – up to 50 % per year. Detailed analysis of the lighting system also enables the considerable simplification of the maintenance planning and leads to significant cost savings.

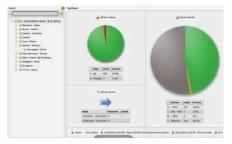
Increases the flexibility of the lighting

The world is continuously changing, and thus also is the structure of cities. Street Light Control can be used to adapt the outdoor lighting to these changes. Individual luminaires can be assigned to different groups in a flexible manner, for example according to streets and pedestrian crossings, and operate according to the specific needs.

Robust system architecture

Whether on streets, pathways or in industrial areas – one must always be able to rely on the lighting. Of particular importance is the resistance to voltage spikes and the weather, along with the resulting communication difficulties between the switchgear cabinet and the luminaire. In this field, the Powerline technology that SLC employs provides for the best possible functional security.







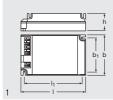




DALI
 1...10V DIM
 Powerline



SLC Luminaire Controller Street Light Control





Product name	GTIN (EAN)		V	Hz	T a	[mm]
SLC Luminaire Controller	4052899906907		220240	50 / 60	-25+65	122
Product name	[mm]	h [mm]	4	No.		
SLC Luminaire Controller	79	32	20	1		

Product features

- Control of DALI and 1...10 V ECGs and CCGs
- Integrated relay to only switch off the light, while leaving the grid powered
- Programmable constant lumen function
- Programmable overtemperature protection
- Digital input for connection of further components (e.g. sensors)
- Monitoring of luminaire operating parameters
- All features programmable via powerline communication
- Control via SLC Gateway family
- Setup and operation with SLC Software

Product benefits

- All interfaces based on standardized communication protocols
- Data transfer via existing mains cable, no additional cabling required
- Secure ECG operation thanks to galvanically isolated control output
- High surge protection: up to 6 kV (L-N)

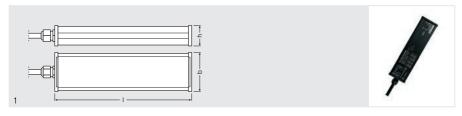
Areas of application

- Suitable for luminaires of protection classes I and II
- Suitable for outdoor applications in luminaires with $\ensuremath{\mathsf{IP}}\xspace > 54$
- Industry





SLC Pole Controller Street Light Control



Product name	GTIN (EAN)		V	Hz	T _a	[mm]
SLC Pole Controller	4052899930315		220240	50 / 60	-25+65	225
Product name	b [mm]	h [mm]	4	No.		
SLC Pole Controller	63	38	10	1		

Product features

- Control of DALI and 1...10 V ECGs and CCGs
- Integrated relay to only switch off the light, while leaving the grid powered
- Programmable constant lumen function
- Programmable overtemperature protection
- Digital input for connection of further components (e.g. sensors)
- Monitoring of luminaire operating parameters
- All features programmable via powerline communication
- Control via SLC Gateway family
- Setup and operation with SLC Software
- Type of protection: IP65

Product benefits

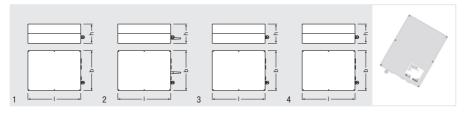
- All interfaces based on standardized communication protocols
- Data transfer via existing mains cable, no additional cabling required
- Secure ECG operation thanks to galvanically isolated control output
- High surge protection: up to 6 kV (L-N)

Areas of application

- Suitable for luminaires of protection classes I and II
- Outdoor applications
- Industry







Product name	GTIN (EAN)		٧	Hz	Ta	[mm]
SLC Gateway LAN	40528990722	75	220240	50 / 60	-25+55	300
SLC Gateway GPRS	40528990722	82	220240	50 / 60	-25+55	300
SLC Gateway FOSM	40528990722	4052899072299		50 / 60	-25+55	300
SLC Gateway FOMM	40528990723	4052899072305		50 / 60	-25+55	300
Product name	b [mm]	† h [mm]	4	Q No.		
SLC Gateway LAN	230	110	1	1		
SLC Gateway LAN SLC Gateway GPRS	230 230	110 110	1	1 2		
			1 1 1	1 2 3		



Product features

- Controls and reads data of up to 150 SLC Luminaire Controllers
- Integrated relay output
- Digital input for connection of further components (e.g. sensors)
- MODBUS (RS485) interface
- Setup and operation with SLC Software
- Type of protection: IP65

Product benefits

- Data transfer via existing mains cable, no additional cabling required
- All interfaces based on standardized communication protocols
- High surge protection: up to 6 kV (L/N-PE)
- SLC Software license for operation and setup included

Areas of application

- Outdoor applications
- Industry

- Link to SLC Software via GPRS network
- Link to SLC Software via local area network (Ethernet)
- Link to SLC Software via fiber optic single mode network
- Link to SLC Software via fiber optic multi mode network

DALI sensors and DALI couplers of the DALI PROFESSIONAL system transmit information according to presence, movement and light value on the DALI line. With the DALI push-button coupler, the contact signal is transferred from conventional push-buttons and switches to the DALI system. These devices can also be used in the OSRAM control systems ENCELIUM®, DALIeco and Traxon ETH2DALI as well as in those of the third-party manufacturers mentioned below.

This results in a significant simplification of the installation as sensor signals on the DALI line are also transmitted and, therefore, no additional wiring is required. Particularly in case of strip lights that are electrically connected via mounting rail contacts, an optimum integration of the sensor system is possible via DALI without having to install an additional line with differing isolation requirements.

In order to see if an OSRAM DALI sensor or coupler can be used with a specific standard DALI control unit, please refer to the compatibility list of the respective manufacturer.

More information: www.osram.com/dalipro

Additional non-system-specific components complement the DALI functionality:

- DALI REPEATER –
- System expansion without additional DALI address

 DALI CON 1...10 V –
- Integration of 1...10 V control gears into DALI

 DALI SWITCH
 - Integration of switchable devices into DALI

Manufacturer	Control system	Interface				
OSRAM	DALI PROFESSIONAL CONT-4 RTC	DALI				
OSRAM	ENCELIUM® DALI ECU	DALI / Ethernet / BACnet				
OSRAM	DALleco Control	DALI				
TRAXON	e:cue ETH2DALI	DALI / DMX / Ethernet / e:net				
SIEMENS	KNX/DALI Gateway Twin plus N141/21, plus N141/03	DALI / KNX				
WAGO	DALI Multi Master Clamp 753-647	DALI / PROFIBUS / LON / KNX / MODBUS / Ethernet				
LOYTEC	LDALI CEA-709*	DALI / LON				
LOYTEC	LDALI-ME204* / LDALI-E201-U*	DALI / BACnet				

Information is subject to change. For details, please contact the respective manufacturer.

* DALI push-button coupler not compatible.

Manufacturer	Product	EAN
OSRAM	DALI LS/PD LI	4052899043954
OSRAM	DALI LS/PD CI	4052899930292
OSRAM	DALI Sensor Coupler	4008321379269
OSRAM	Multi Sensor LS/PD ceiling installation, tiltable*	4008321916648
OSRAM	DALI Sensor Coupler HF LS LI	4052899141728
OSRAM	Radar Sensor HF LS LI	4052899921481
OSRAM	DALI HIGHBAY ADAPTER	4008321774132
OSRAM	HIGH BAY Sensor	4008321410078
OSRAM	DALI Sensor Coupler E	4052899230491

^{*} Can be used with DALI Sensor Coupler (EAN 4008321379269)



DALI PRO PB Coupler

Control units for light management systems





Product name	GTIN (EAN)		CONTROL No. of OUTPUTS		IP	ß	Ta
DALI PRO PB Coupler	40083214964	161	DALI	1	IP20	Integrated in flush device box	0+50
Product name	[mm]	b [mm]	h [mm]		No.		
DALI PRO PB Coupler	42	42	20	20	1		

Product features

- DALI pushbutton coupler
- 4 floating inputs

Product benefits

- Power supply from DALI
- Standard pushbuttons/switches can be used

Areas of application

- Classrooms
- Conference rooms
- Suitable for installation in flush-type boxes
- Production and assembly facilities
- Individual offices

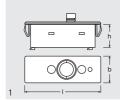
Equipment / Accessories

 Can be used with DALI PROFESSIONAL or DALleco light control system





Control units for light management systems





Product name	GTIN (EAN)		M h		ß	Lx	IP	J
DALI LS/PD LI	4052899043	3954	5	6 ¹⁾	80	20800	IP20	Ceiling integration / Luminaire integration
Product name	Ta	COLOR	[mm]	[mm]	h [mm]	7	No.	
DALI LS/PD LI	0+50	Gray	48	15	17	25	1	

Product features

1) m²

- Direct connection to DALI
- Light and presence sensor for luminaire installation
- Presence detection via passive IR element
- Light sensor working range: 20...800 lx (measured at sensor)
- Function indicator with two-color LED
- Flame-resistant, halogen-free polycarbonate plastic housing
- Mounting height: 2...5 m

Product benefits

- Small housing design
- Presence detection angle adjustable between 40...90° via integrated shutters
- Can be addressed via DALI
- Compact housing for luminaire installation - Daylight-dependent control with automatic
 - shutdown in adequate daylight
- Slim housing design and flexible mounting concept
- Power supply from DALI
- DALI-based light management system integrable into building management systems
- Multiple sensors can be networked
- Sensor integration in DALI

Areas of application

- Installation in industry and office luminaires
- Ceiling installation via LS/PD CI KIT or LS/PD AP KIT possible
- Classrooms
- Conference rooms
- Corridors
- Individual offices
- Suspended luminaires
- Suitable for indoor applications
- Open-plan offices

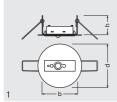
- Suitable for DALI PROFESSIONAL and DALIeco Control unit
- Attachable mounting frame for luminaire mounting from inside and outside





DALI LS/PD CI

Control units for light management systems





Product name	GTIN (EAN)		M h		Lx	IP	J
DALI LS/PD CI	4052899930292		5	4090	20800	IP20	Ceiling integration
Product name	T _a	COLOR	h [mm]	d [mm]	4	No.	
DALI LS/PD CI	0+50	White	55	80	10	1	



- Mounting height: 2...5 m
- Presence detection via passive IR element
- Light sensor working range: 20...800 lx (measured at sensor)
- Daylight-dependent regulation and presencedependent control of light
- Direct connection to DALI
- Function indicator with two-color LED
- Ceiling installation adapter

Product benefits

- Can be addressed via DALI
- Daylight-dependent control with automatic shutdown in adequate daylight
- Multiple sensors can be networked
- Simple installation
- Sensor integration in DALI
- Power supply from DALI
- Presence detection angle adjustable between 40...90° via integrated shutters
- DALI-based light management system integrable into building management systems

Areas of application

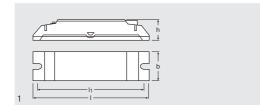
- Classrooms
- Conference rooms
- Corridors
- Individual offices
- Open-plan offices
- Restaurants
- Shop lighting
- Suitable for indoor applications

Equipment / Accessories

 Can be used with DALI PROFESSIONAL or DALleco light control system



DALI PRO Sensor Coupler Control units for light management systems





Product name	GTIN (EAN)		CONTROL	No. of OUTPUTS	IP	P	Ta
DALI PRO Sensor Coupler	40083213792	269	DALI	1	IP20	Luminaire integration/ Ceiling integration	0+50
Product name	[mm]	b [mm]	† h [mm]	I1 [mm]	4	No.	
DALI PRO Sensor Coupler	118	30	21	110	25	1	

Product benefits

- Power supply from DALI

Areas of application

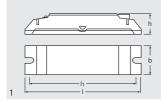
- Connection of light and presence sensors in DALI systems
- Ceiling or independent installation via ECO CI KIT possible

- Suitable for all light and presence sensors from the MULTI 3 range
- Can be used with DALI PROFESSIONAL or DALleco light control system





DALI Sensor Coupler HF LS LI DALI coupler for radar sensor HF LS LI





Product name	GTIN (EAN)	CONTROL	No. of OUTPUTS	IP	J	Ta
DALI Sensor Coupler HF LS LI	4052899141728	DALI	1	IP20	Luminaire integration/ Ceiling integration	0+50
Product name	[mm] b	h [mm]	I1 [mm]	4	No.	
DALI Sensor Coupler HF LS LI	118 30	21	110	25	1	

Product features

- Mounting height: 2...13 m
- Combined daylight and motion detection
- Suitable for daylight-dependent control
- Presence detection via active radar sensor element
- Light sensor working range:
 20...800 lx (measured at sensor)

Product benefits

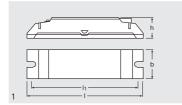
- Sensor integration in DALI
- Small housing design

Areas of application

- Connection of light and presence sensors in DALI systems
- Ceiling or independent installation via ECO CI KIT possible
- Luminaire and ceiling integration
- Installation in industry and office luminaires
- Installation in IP protected luminaires possible
- Areas with high ceilings



DALI Sensor Coupler E DALI sensor coupler for external sensors





Product name	GTIN (EAN)		CONTROL	No. of OUTPUTS	IP	B	Ta
DALI Sensor Coupler E	405289923	0491	DALI	1	IP20	Luminaire integration/ Ceiling integration	-20+50
Product name	[mm]	b [mm]	h [mm]	[mm]	4	No.	
DALI Sensor Coupler E	118	30	21	110	25	1	

Product features

- Suitable for daylight-dependent control

Product benefits

- Small housing design

Areas of application

- Connection of light and presence sensors in DALI systems
- Ceiling or independent installation via ECO CI KIT possible
- Suitable for external light and presence sensors
- Installation in industry and office luminaires
- Corridors
- Warehouses

Equipment / Accessories

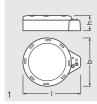
Separate installation possible with ECO CI KIT





DALI HIGHBAY ADAPTER

Control units for light management systems





Product name	GTIN (EAN)	CONTROL	M th	Lx	IP /	Ta
DALI HIGHBAY ADAPTER	4008321774132	DALI	13	20800 1)	IP20 On-top ceiling mounti	ng 0+50
Product name	COLOR [mm]	b [mm]	h [mm]	4	Q No.	
DALI HIGHBAY ADAPTER	White 139	118	37	20	1	

¹⁾ Approximately, measured at the sensor

Product features

- DALI adapter for HIGH BAY and VISION sensor
- Direct connection to DALI
- Connection via screwless push wire terminals
- Light sensor working range:
- 20...800 lx (measured at sensor)
- Integrated light sensor
- Suitable for through wiring
- Suitable for daylight-dependent control
- Light regulation for mounting heights of up to 13 m
- Power supply for coupler from DALI
- Integration into BMS systems

Product benefits

- Sensor integration in DALI
- Embedding of HIGH BAY and VISION motion sensors into DALI
- Extended terminal section enables mains looping
- Daylight-dependent control with automatic shutdown in adequate daylight
- DALI-based light management system integrable into building management systems
- Flexible addressing via DALI

Areas of application

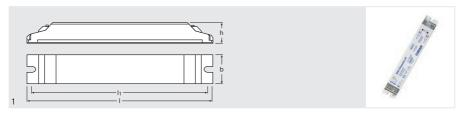
- Industry
- Production halls
- Sports halls
- Logistic centers
- Areas with high ceilings
- Connection of light and presence sensors in DALI systems
- Suitable for indoor installations
- Production and assembly facilities
- Open-plan offices, corridors and storage rooms
- Corridors
- Strip lighting in factory halls

- Blind cover included
- Suitable for the DALI PROFESSIONAL light control system



DALI REP LI

Signal repeaters for LMS



Product name	GTIN (EAN	l)	٧	Hz	CONTROL	No. of OUTPUTS	W system	IP	ß
DALI REP LI	40083212	92599	100240	50 / 60	DALI	1	5	IP20	Luminaire integration/ Ceiling integration
Product name	Ta	[mm]	[mm]	h [mm]	[mm]	4	No.		
DALI REP LI	0+50	189	30	21	180	25	1		

Product features

- Expansion of DALI systems by 64 ECGs each time
- Extends the DALI line by 300 m
- Touch DIM® control of 64 DALI ECGs
- Maximum power input: 4 W

Product benefits

- The ECGs connected to the repeater operate as a group
- Can be addressed via DALI
- Cascadable

Areas of application

- Device for luminaire installation

Equipment / Accessories

 Independent installation in connection with LMS CI BOX





DALI REP SO

Signal repeaters for LMS





Product name	GTIN (EAN)	V	Hz	CONTROL	No. of OUTPUTS	W SYSTEM	IP
DALI REP SO	4008321301093	100.	240 50 / 60	DALI	1	5.50	IP20
Product name	P	Ta	[mm] b	h [mm]	4	No.	
DALI REP SO	DIN rail mounting	0+50	96 72	62	16	1	

Product features

- Expansion of DALI systems by 64 ECGs each time
- Extends the DALI line by 300 m
- Touch DIM® control of 64 DALI ECGs
- Maximum power consumption in stand-by mode:
 1 W

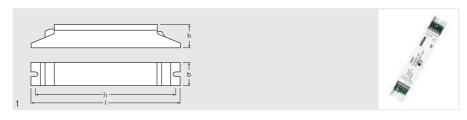
Product benefits

- The ECGs connected to the repeater operate as a group
- Disconnection of ECG stand-by power via integrated load contact
- Can be addressed via DALI
- Cascadable

Areas of application

Large luminaire groups





Product name	GTIN (EAN)	V	Hz	CONTROL	No. of OUTPUTS	Max	IP	B
DALI CON LI	4050300638973	220240	5060	DALI / 110	1 5	j	IP20	Ceiling integration
Product name	T _a	[mm]	b [mm]	h [mm]	In [mm]	4	No.	
DALI CON LI	0+50	0 190	30	27	180	40	1	

Product features

- Load capacity of the signal output: max. 100 mA
- 0...10 V max. 5 mA active
- Switchable characteristic: linear/logarithmic
- Touch DIM® control of 1...10 V ECGs

Product benefits

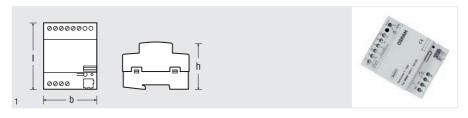
- Can be used purely as a switching actuator

- Suitable for up to 100 electronic control gears
- Suitable for up to 33 signal amplifiers DIM SA





Signal converters DALI to 1...10 V



Product name	GTIN (EAN)	V	Hz	No. of OUTPUTS Load IP
DALI CON SO	4050300639802	220240	5060 DALI / 110	1 5 IP20
Product name	P	T _a	b h [mm]	No.
DALI CON SO	DIN rail mounting	0+45 72	64 90	16 1

Product features

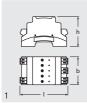
- Load capacity of the signal output: max. 100 mA
- 0...10 V max. 5 mA active
- Switchable characteristic: linear/logarithmic
- Load capacity of switching contact: 5 A
- Touch DIM® control of 1...10 V ECGs

Product benefits

- Can be used purely as a switching actuator

- Suitable for up to 100 electronic control gears
- Suitable for up to 33 signal amplifiers DIM SA







Product name	GTIN (EAN)	V	CONTROL	No. of OUTPUTS	Max Load	IP	ß
DALI SWITCH SO	400832153336	1 24	DALI	3	6	IP20	DIN rail mounting
Product name	T _a	l b [mm]	h [mm]	4	No.		
DALI SWITCH SO	0+45 9	54	62	8	1		

Product features

- DALI-controlled switch output for non-dimmable lamps, QT, OT, PT, HT control gears
- 3 independent relay contacts
- Load capacity of switching contact: 6 A ohmic load
- Supply voltage: 24 V DC
- Floating contacts

Product benefits

Can be addressed via DALI

Areas of application

- Industry
- Suitable for use in combination with all POWERTRONIC® control gears
- Renovation of historic buildings

- Can be used with all DALI control units
- 24 V supply required (e.g. PS 30)





Expand, connect and install light management systems – all from a single source with non-system-specific components from OSRAM.

These accessories, perfectly matched to OSRAM products in terms of quality and compatibility, make installing and connecting innovative light management systems extremely simple. OSRAM rounds off its offering with non-system-specific components.

Accessories

Product reference	EAN10	VISION/ HIGH BAY	Touch DIM® RC Dali Easy III Dali Repeater Li	DALI MULTIECO DIM MULTIECO MULTIECO DALIECO Control EASY RC DALI Sensor Coupler LS/PD DALI Sensor Coupler HF DALI Sensor Coupler E	LS/PD MULTI 3 CI Easy ir Ci	DALIECO LS/PD LI DALIECO LS/PD LI NP DALI LS/PD LI
LMS CI BOX	4008321083692		X			
ECO CI KIT	4008321392091			X		
SENSOR KIT	4008321916662				X	
LS/PD CI KIT	4052899920293					Χ
LS/PD AP KIT	4052899173385					Χ
Mounting	4008321480798	Χ				
Adapter						
dali highbay Adapter	4008321774132	X				

Product reference	EAN10	HF LS LI	DALIeco Control	OT EASY EASY DMX DALI EASY	DALI MULTIeco DIM MULTIeco MULTIeco	DALI Sensor Coupler LS/PD DALI Sensor Coupler HF
Y-CONNECTOR	4050300803135		X	X	Χ	
Y-CONNECTOR	4008321916686		X	X	Χ	
SCREW						
CABLE 25CM	4008321660145	Χ	Χ	Χ	Χ	X
CABLE 50CM	4008321660152	Χ	X	Х	Х	X
CABLE 100CM	4008321660169	Χ	X	Χ	Χ	X
CABLE 200CM	4008321660190	X	X	Χ	Χ	X



DIM SA

Signal repeaters for LMS



Product name	GTIN (EAN)	٧	Hz		No.of IUTPUTS	W SYSTEM	IP	ß
DIM SA	4008321097095	220240	5060	110 1		2	IP20	Luminaire integration
Product name	T _a	b [mm]	h [mm]	I ₁	4	No.		
DIM SA	0+50 189	30	30	180	40	1		

Product features

- Signal amplifier for 1...10 V controllers and sensors
- Load capacity of the signal output: max. 100 mA

Product benefits

Supports large luminaire groups and long control lines

Areas of application


- Device for luminaire installation

- Suitable for up to 100 electronic control gears
- Suitable for up to 33 signal amplifiers DIM SA





Power Supply PS 30 Converters



Product name	GTIN (EAN)		V	Hz	IP	15	Ta
Power Supply PS 30	400832155	5311	100240	50	IP20	DIN rail mounting	-20+55
Product name	[mm]	b [mm]	h [mm]	4	No.		
Power Supply PS 30	90	54	58	200	1		

Product features

- Output voltage: 24 V DCOutput current: 1.3 A

Product benefits

Large input voltage range

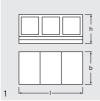
Areas of application

Wide range of applications



Y-CONNECTOR

Branching for light management systems





Product name	GTIN (EAN)	[mm]	b [mm]	h [mm]	IP	4	Q No.
Y-CONNECTOR	4050300803135	34	18	16	IP20	25	1

Product features

- Passive distributor
- Connections: 3 x modular 4p4c socket
- Type of installation: Adhesive pad mounting on smooth surfaces

Product benefits

- For parallel connection of sensors to a MULTleco, MULTI 3, DALleco system
- Enables synchronization and connection of multiple EASY system components

Areas of application

 Suitable for all OSRAM components with modular 4p4c connector system

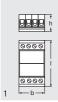
Equipment / Accessories

 2 connecting cables included, modular 4p4c connector on both ends, length 2.1 m





Y-CONNECTOR SCREW Branching for light management systems





Product name	GTIN (EAN)	[mm]	b [mm]	h [mm]	IP	4	No.
Y-CONNECTOR SCREW	4008321916686	40	20	16	IP20	25	1

Product features

- Passive distributor
- Connection via 2 x four-pole screw terminal or modular 2 x 4p4c connector
- Type of installation: Adhesive pad mounting on smooth surfaces

Product benefits

- For parallel connection of sensors to a MULTleco, MULTI 3, DALleco system
- Enables synchronization and connection of multiple EASY system components

Areas of application

 Suitable for all OSRAM components with modular 4p4c connector system


Equipment / Accessories

 2 connecting cables included, modular 4p4c connector on both ends, length 2.1 m





4p4c connection cables



Product name	GTIN (EAN)	[mm]	6
4P4C CONNECTION CABLE 25CM	4008321660145	250	50
4P4C CONNECTION CABLE 50CM	4008321660152	500	50
4P4C CONNECTION CABLE 100CM	4008321660169	1000	50
4P4C CONNECTION CABLE 200CM	4008321660190	2000	50

Product features

- Cable for modular 4p4c connection
- Pack contains 50 pieces

Areas of application

 Suitable for all OSRAM components with modular 4p4c connector system





Mounting adapters





Product GTIN (EAN) d [mm] h [mm] 4 ₽ No. COLOR name Mounting Adapter 4008321480798 On-top ceiling mounting White 116 19 20 1

Product features


- Two separate wiring areas for input and output side

Areas of application

 Adapter for surface-mounted sensor elements with 116 mm diameter



LS/PD CI KIT Mounting kits



 Product name
 GTIN (EAN)
 Introduct of the product of t

Product features

- Ceiling installation adapter
- Adapter ring and spring holder made of metal

Product benefits

- Simple ceiling recessed mounting

Areas of application


- Offices
- Classrooms
- Conference rooms
- Corridors
- Stairways

Equipment / Accessories

 Suitable for DALleco LS/PD LI, DALI LS/PD LI and LS/PD LI Analog sensors



LS/PD AP KIT Mounting kits



Product name	GTIN (EAN)	B	[mm]	[mm]	h [mm]	4	No.	
LS/PD AP KIT 10	4052899173385	Ceiling installation	65	65	34	10	1	

Product features

- Ceiling installation adapter

Areas of application

- Offices
- Classrooms
- Conference rooms
- Corridors
- Stairways

Equipment / Accessories

 Suitable for DALleco LS/PD LI, DALI LS/PD LI and LS/PD LI Analog sensors





SENSOR KIT

Mounting adapters for surface mounting of LMS sensors





Product name SENSOR KIT GTIN (EAN)

4008321916662



On-top ceiling mounting

color









Product features

- Material: plastic

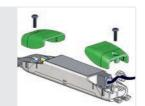
Areas of application

 Adapter for surface-mounted sensor elements with 50 mm diameter



ECO CI KIT

Mounting kits for independent installation of LMS control units



Product name

GTIN (EAN)





ECO CI Kit

4008321392091

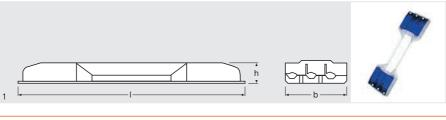
Product features

- Cable clamp kit for independent mounting

Areas of application

OSRAM controllers with dimensions
 118 mm x 30 mm x 21 mm

Mounting kits for independent installation of LMS control units



Product name	GTIN (EAN)	19	[mm]	b [mm]	† h [mm]	4	Q No.
LMS CI BOX	4008321083692	Ceiling integration	261	71	27	40	1

Product features

- Cable clamp housing for independent mounting

Areas of application

OSRAM controllers with dimensions
 189 mm x 30 mm x 21 mm







Fluorescent lamps

LUMILUX® T5 HE®	9.02
LUMILUX® T5 H0	9.03
LUMILUX® T5 HE® ES	9.04
LUMILUX® T5 H0 ES	9.05
LUMILUX® T5 HE® XT	9.06
LUMILUX® T5 H0 XT	9.07
LUMILUX® DE LUXE T5 H0	9.08
LUMILUX® CHIP control® T5	9.09
LUMILUX® DE LUXE T5 Short	9.10
LUMILUX® T5 Short	9.11
Basic T5 Short	9.12
Basic T5 Short EL	9.13
LUMILUX® T5 Short EL	9.14
LUMILUX® T5 FC®	9.15
LUMILUX® T8	9.16
LUMILUX® T8 ES	9.18
LUMILUX® XT T8	9.19
LUMILUX® XXT T8	9.20
LUMILUX® DE LUXE T8	9.21
COLOR proof T8	9.22
BIOLUX® T8	9.23
FLUORA® T8	9.24
Colored T8	9.25
OSRAM NATURA® T8	9.26
LUMILUX® T8 1 m	9.27
LUMILUX SPLIT® control T8	9.28
LUMILUX® CHIP control® T8	9.29
Shortened U-shaped T8	9.30
U-shaped T8	9.31
LUMILUX® T9 C	9.32
LUMILUX® T2 FM®	9.33
SA-Type T12	9.34
XL-Type T12	9.35
Starters for single operation at 230 V AC	9.36
Starters for series operation at 230 V AC	9.37
Starters	9.38
Fluorescent lamps – which light color for which application?	9.39
Light colors and color rendering properties of fluorescent lamps according to EN 12464-1	9.40
Light colors	9.41
Technical data	9.42
Dimensions for tubular fluorescent lamps with tolerances	9.47
Dimensions for circular and U-shaped fluorescent lamps with tolerances	9.48
Circuit diagrams for fluorescent lamps – bases	9.49
Spectral power distribution of fluorescent lamps (white light)	9.50
Spectral power distribution of fluorescent lamps (COLOR proof)	9.51
Spectral power distribution of fluorescent lamps (other colors)	9.51







Product name	GTIN (EAN)	W	Ra	lm 25°C	lm 35°C		[mm]		4	No.
HE 14 W/827 1)	4050300645919	14	≥80	1200	1350	827	549	A+	202)	1
HE 14 W/830 1)	4050300591520	14	≥80	1200	1350	830	549	A+	202)	1
HE 14 W/835 1)	4050300771991	14	≥80	1200	1350	835	549	A+	20 ²⁾	1
HE 14 W/840 1)	4050300591384	14	≥80	1200	1350	840	549	A+	202)	1
HE 14 W/865 1)	4050300591544	14	≥80	1100	1300	865	549	Α	20 ²⁾	1
HE 14 W/880 1)	4008321225009	14	≥80	1080	1150	880	549	Α	20	1
HE 21 W/827 1)	4050300645957	21	≥80	1900	2100	827	849	A+	202)	1
HE 21 W/830 1)	4050300591506	21	≥80	1900	2100	830	849	A+	20 ²⁾	1
HE 21 W/840 1)	4050300591407	21	≥80	1900	2100	840	849	A+	20 ²⁾	1
HE 21 W/865 1)	4050300591322	21	≥80	1750	2000	865	849	A+	20 ²⁾	1
HE 21 W/880 1)	4008321224989	21	≥80	1700	1850	880	849	A+	20	1
HE 28 W/827 1)	4050300645995	28	≥80	2600	2900	827	1149	A+	202)	1
HE 28 W/830 1)	4050300591483	28	≥80	2600	2900	830	1149	A+	20 ²⁾	1
HE 28 W/835 1)	4050300776392	28	≥80	2600	2900	835	1149	A+	20 ²⁾	1
HE 28 W/840 1)	4050300591421	28	≥80	2600	2900	840	1149	A+	20 ²⁾	1
HE 28 W/865 1)	4050300591346	28	≥80	2400	2750	865	1149	A+	20 ²⁾	1
HE 28 W/880 1)	4008321153517	28	≥80	2350	2690	880	1149	A+	20	1
HE 35 W/827 1)	4050300646039	35	≥80	3320	3650	827	1449	A+	202)	1
HE 35 W/830 1)	4050300591469	35	≥80	3320	3650	830	1449	A+	202)	1
HE 35 W/840 1)	4050300591445	35	≥80	3320	3650	840	1449	A+	20 ²⁾	1
HE 35 W/865 1)	4050300591360	35	≥80	3050	3500	865	1449	A+	202)	1

¹⁾ Suitable for ECG operation only / Lamp designed for internal luminaire temperatures of 30...40 °C; optimum luminous flux achieved at 35 °C 2) Industrial boxes of 40 available for all lamps except LUMILUX SKYWHITE®.

Product features

- Luminous efficacy: up to 104 lm/W
- Very good lumen maintenance: 90 % throughout the service lifetime of the lamp
- Long average lifetime: up to 24,000 h (with QUICKTRONIC® ECG)
- Good color rendering group: 1B (Ra: 80...89)
- Dimmable

Product benefits

- Good economy and efficiency
- Up to 20 % more economical than LUMILUX® T8
- Up to 50 % smaller volume than comparable T8 lamps

Areas of application


- Public buildings
- Offices
- Shops
- Supermarkets and department stores
- Industry
- Outdoor applications only in suitable luminaires

Safety advice

In case of lamp breakage: www.ledvance.com/sustainability







Product name	GTIN (EAN)	W	Ra	Im 25°C	lm _{35°C}		[mm]		4	No.
HO 24 W/827 1)	4050300646077	24	≥80	1750	2000	827	549	Α	20	1
HO 24 W/830 1)	4050300591667	24	≥80	1750	2000	830	549	Α	202)	1
HO 24 W/835 1)	4050300776439	24	≥80	1750	2000	835	549	Α	202)	1
HO 24 W/840 1)	4050300591643	24	≥80	1750	2000	840	549	Α	202)	1
HO 24 W/865 1)	4050300591629	24	≥80	1600	1900	865	549	Α	202)	1
HO 24 W/880 1)	4008321081469	24	≥80	1550	1750	880	549	Α	20	1
HO 39 W/827 1)	4050300646138	39	≥80	3100	3500	827	849	A+	40	1
HO 39 W/830 1)	4050300591728	39	≥80	3100	3500	830	849	A+	20 2)	1
HO 39 W/840 1)	4050300591704	39	≥80	3100	3500	840	849	A+	202)	1
HO 39 W/865 1)	4050300591681	39	≥80	2850	3325	865	849	Α	202)	1
HO 49 W/827 1)	4050300796772	49	≥80	4310	4900	827	1449	A+	20	1
HO 49 W/830 1)	4050300796758	49	≥80	4310	4900	830	1449	A+	202)	1
HO 49 W/840 1)	4050300796710	49	≥80	4310	4900	840	1449	A+	202)	1
HO 49 W/865 1)	4050300796628	49	≥80	4100	4600	865	1449	A+	202)	1
HO 49 W/880 1)	4008321907486	49	≥80	4050	4610	880	1449	A+	20	1
HO 54 W/827 1)	4050300646152	54	≥80	4450	5000	827	1149	A+	20	1
HO 54 W/830 1)	4050300591605	54	≥80	4450	5000	830	1149	A+	202)	1
HO 54 W/840 1)	4050300591582	54	≥80	4450	5000	840	1149	A+	202)	1
HO 54 W/865 1)	4050300591568	54	≥80	4100	4750	865	1149	Α	20 2)	1
HO 54 W/880 1)	4008321070425	54	≥80	4500	4500	880	1149	Α	20	1
HO 80 W/827 1)	4050300646213	80	≥80	6150	7000	827	1449	Α	40	1
HO 80 W/830 1)	4050300591827	80	≥80	6150	7000	830	1449	Α	202)	1
HO 80 W/840 1)	4050300591841	80	≥80	6150	7000	840	1449	Α	202)	1
HO 80 W/865 1)	4050300591803	80	≥80	5700	6650	865	1449	Α	202)	1

¹⁾ Suitable for ECG operation only / Lamp designed for internal luminaire temperatures of 30...40 °C; optimum luminous flux achieved at 35 °C 2) Industrial boxes of 40 available for all lamps except LUMILUX SKYWHITE®.

Product features

- Very good lumen maintenance: 90 % throughout the service lifetime of the lamp
- Long average lifetime: up to 24,000 h (with QUICKTRONIC® ECG)
- Good color rendering group: 1B (Ra: 80...89)
- Dimmable

Product benefits

- Excellent luminous flux
- Up to 20 % more economical than LUMILUX® T8
- Up to 50 % smaller volume than comparable T8 lamps

Areas of application

- Industry
- Public buildings
- Offices
- Tunnels, underpasses
- Car parks
- Outdoor applications only in suitable luminaires

Safety advice

In case of lamp breakage: www.ledvance.com/sustainability



Tubular fluorescent lamps 16 mm, high efficiency, energy saver, with G5 base







Product name	GTIN (EAN)	W	Ra	lm 25°C	Im 35°C		[mm]		4	No.
HE ES 13 W/830 1)	4008321733870	13	≥80	1150	1350	830	549	A+	20	1
HE ES 13 W/840 1)	4008321733894	13	≥80	1150	1350	840	549	A+	20	1
HE ES 13 W/865 1)	4008321733917	13	≥80	1050	1300	865	549	A+	20	1
HE ES 19 W/830 1)	4008321734006	19	≥80	1800	2100	830	849	A+	20	1
HE ES 19 W/840 1)	4008321734020	19	≥80	1800	2100	840	849	A+	20	1
HE ES 19 W/865 1)	4008321734044	19	≥80	1750	2000	865	849	A+	20	1
HE ES 25 W/827 1)	4008321957887	25	≥80	2450	2900	827	1149	A+	20	1
HE ES 25 W/830 1)	4008321957894	25	≥80	2450	2900	830	1149	A+	202)	1
HE ES 25 W/840 1)	4008321957900	25	≥80	2450	2900	840	1149	A+	20 ²⁾	1
HE ES 25 W/865 1)	4008321957917	25	≥80	2260	2750	865	1149	A+	20 ²⁾	1
HE ES 32 W/827 1)	4008321957924	32	≥80	3100	3650	827	1449	A+	20 ²⁾	1
HE ES 32 W/830 1)	4008321957931	32	≥80	3100	3650	830	1449	A+	20 ²⁾	1
HE ES 32 W/840 1)	4008321957948	32	≥80	3100	3650	840	1449	A+	20 ²⁾	1
HE ES 32 W/865 1)	4008321957955	32	≥80	2870	3500	865	1449	A+	202)	1

1) Suitable for ECG operation only / Lamp designed for internal luminaire temperatures of 30...40 °C; optimum luminous flux achieved at 35 °C 2) Can also be supplied in boxes of 20 with sleeves. Industrial boxes of 40 available for all lamps except LUMILUX SKYWHITE*.

Product features

- Luminous efficacy: up to 114 lm/W
- Very good lumen maintenance: 90 % throughout the service lifetime of the lamp
- Long average lifetime: up to 24,000 h (with QUICKTRONIC® ECG)
- Good color rendering group: 1B (R_a: 80...89)
- Dimmable

Product benefits

- Up to 10 % energy savings compared to standard T5 HE LUMILUX® lamps
- Excellent economy and efficiency
- High luminous efficacy

Areas of application

- Public buildings
- Offices
- Shops
- Supermarkets and department stores
- Industry
- Outdoor applications only in suitable luminaires

For more information on QUICKTRONIC® electronic control gears, go to www.ledvance.com/quicktronic

Safety advice




Tubular fluorescent lamps 16 mm, high output, energy saver, with G5 base





Product name	GTIN (EAN)	w	Ra	lm 25°C	lm 35°C		[mm]		a		
	4000001704140		- 00			0.40				No.	
H0 ES 20 W/840 ¹⁾	4008321734143	20	≥80	1650	2000	840	549	A+	20	<u> </u>	_
H0 ES 20 W/865 1)	4008321734167	20	≥80	1600	1900	865	549	A+	20	1	
HO ES 34 W/840 1)	4008321734266	34	≥80	3250	3500	840	849	A+	20	1	
HO ES 34 W/865 1)	4008321734280	34	≥80	3050	3325	865	849	A+	20	1	
H0 ES 45 W/830 1)	4008321515124	45	≥80	4310	4900	830	1449	A+	20 ²⁾	1	_
H0 ES 45 W/840 1)	4008321515148	45	≥80	4310	4900	840	1449	A+	20 ²⁾	1	_
H0 ES 45 W/865 1)	4008321515162	45	≥80	4100	4600	865	1449	A+	20	1	_
H0 ES 50 W/827 1)	4008321515186	50	≥80	4450	5000	827	1149	A+	20 2)	1	_
H0 ES 50 W/830 1)	4008321515209	50	≥80	4450	5000	830	1149	A+	20 ²⁾	1	_
H0 ES 50 W/840 1)	4008321515223	50	≥80	4450	5000	840	1149	A+	20 ²⁾	1	_
H0 ES 50 W/865 1)	4008321515247	50	≥80	4100	4750	865	1149	A+	202)	1	_
H0 ES 73 W/827 1)	4008321515261	73	≥80	6150	7000	827	1449	A+	20 ²⁾	1	_
H0 ES 73 W/830 1)	4008321515285	73	≥80	6150	7000	830	1449	A+	20	1	_
H0 ES 73 W/840 1)	4008321515308	73	≥80	6150	7000	840	1449	A+	20 ²⁾	1	
H0 ES 73 W/865 1)	4008321515322	73	≥80	5700	6650	865	1449	Α	20	1	_
4) 014-61- 4 500	ato di anno de alema difere latera	at tomotopologia		00 40 00	Manager Brown Inc.	a diamental accord	-4.05.00				_



Product features

- Luminous efficacy: up to 96 lm/W
- Very good lumen maintenance: 90 % throughout the service lifetime of the lamp
- Long average lifetime: up to 24,000 h (with QUICKTRONIC® ECG)
- Good color rendering group: 1B (Ra: 80...89)
- Dimmable

Product benefits

- Up to 10 % energy savings compared to standard T5 HO LUMILUX® lamps
- Good economy and efficiency
- High luminous flux

Areas of application

- Industry
- Public buildings
- Offices
- Tunnels, underpasses
- Outdoor applications only in suitable luminaires

For more information on QUICKTRONIC® electronic control gears, go to www.ledvance.com/quicktronic

Safety advice





Tubular fluorescent lamps 16 mm, high efficiency, long life, with G5 base





Product name	GTIN (EAN)	W	Ra	lm 25°C	Im 35°C		[mm]		4	No.
HE XT 35 W/840 1)	4052899028661	35	≥80	3320	3650	840	1449	A+	20	1
HE XT 35 W/865 1)	4052899028685	35	≥80	3050	3500	865	1449	A+	20	1

1) Sultable for ECG operation only / Lamp designed for internal luminaire temperatures of 30...40 °C; optimum luminous flux achieved at 35 °C

Product features

- Luminous efficacy: up to 104 lm/W
- Extremely reliable: long life, low premature failure rate, 90 % luminous flux throughout their life
- Extremely long average lifetime: up to 45,000 h (with QUICKTRONIC® ECG)
- Good color rendering group: 1B (Ra: 80...89)
- Dimmable

Product benefits

- Much lower total cost of ownership, comprising investment, maintenance and relamping costs
- Lower maintenance costs thanks to longer replacement intervals
- Longer service life, so fewer lamps for waste disposal
- Compatible with and easily exchangeable with conventional T5 lamps
- High efficiency

Areas of application

- Offices
- Public buildings
- Industry
- Shops
- Tunnels, underpasses
- Street lighting
- Outdoor applications only in suitable luminaires

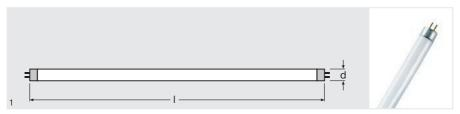
For more information on QUICKTRONIC® electronic control gears, go to www.ledvance.com/quicktronic

Safety advice



Tubular fluorescent lamps 16 mm, high output, long life, with G5 base





GTIN (EAN)	W	Ra	lm 25°C	Im 35°C		[mm]		4	Q No.
4008321958495	49	≥80	4300	4900	830	1449	A+	20	1
4008321958501	49	≥80	4300	4900	840	1449	A+	20	1
4008321958518	49	≥80	4100	4900	865	1449	A+	20	1
4008321958549	54	≥80	4450	5000	830	1149	A+	20	1
4008321958556	54	≥80	4450	5000	840	1149	A+	20	1
4008321958563	54	≥80	4100	5000	865	1149	Α	20	1
4008321958587	80	≥80	6150	7000	830	1449	Α	20	1
4008321958594	80	≥80	6150	7000	840	1449	Α	20	1
4008321958600	80	≥80	5700	6650	865	1449	Α	20	1
	4008321958495 4008321958501 4008321958518 4008321958549 4008321958556 4008321958563 4008321958587 4008321958594	4008321958495 49 4008321958501 49 4008321958518 49 4008321958549 54 4008321958556 54 4008321958563 54 4008321958587 80 4008321958594 80	W Ha 4008321958495 49 ≥80 4008321958501 49 ≥80 4008321958518 49 ≥80 4008321958549 54 ≥80 4008321958556 54 ≥80 4008321958563 54 ≥80 4008321958587 80 ≥80 4008321958594 80 ≥80	W Ha Image: First Control of the property of the pro	W Ha 285°C 385°C 4008321958495 49 ≥80 4300 4900 4008321958501 49 ≥80 4300 4900 4008321958518 49 ≥80 4100 4900 4008321958549 54 ≥80 4450 5000 4008321958556 54 ≥80 4450 5000 4008321958563 54 ≥80 4100 5000 4008321958587 80 ≥80 6150 7000 4008321958594 80 ≥80 6150 7000	W Ha Issect Issect 4008321958495 49 ≥80 4300 4900 830 4008321958501 49 ≥80 4300 4900 840 4008321958518 49 ≥80 4100 4900 865 4008321958549 54 ≥80 4450 5000 830 4008321958556 54 ≥80 4450 5000 840 4008321958563 54 ≥80 4100 5000 865 4008321958587 80 ≥80 6150 7000 830 4008321958594 80 ≥80 6150 7000 840	W Ha 25°C 35°C Imm 4008321958495 49 ≥80 4300 4900 830 1449 4008321958501 49 ≥80 4300 4900 840 1449 4008321958518 49 ≥80 4100 4900 865 1449 4008321958549 54 ≥80 4450 5000 830 1149 4008321958556 54 ≥80 4450 5000 840 1149 4008321958563 54 ≥80 4100 5000 865 1149 4008321958587 80 ≥80 6150 7000 830 1449 4008321958594 80 ≥80 6150 7000 840 1449	W Ha Image: Left of the properties of the pr	4008321958495 49 ≥80 4300 4900 830 1449 A+ 20 4008321958501 49 ≥80 4300 4900 840 1449 A+ 20 4008321958518 49 ≥80 4100 4900 865 1449 A+ 20 4008321958549 54 ≥80 4450 5000 830 1149 A+ 20 4008321958556 54 ≥80 4450 5000 840 1149 A+ 20 4008321958563 54 ≥80 4100 5000 865 1149 A 20 4008321958587 80 ≥80 6150 7000 830 1449 A 20 4008321958594 80 ≥80 6150 7000 840 1449 A 20

¹⁾ Suitable for ECG operation only / Lamp designed for internal luminaire temperatures of 30...40 °C; optimum luminous flux achieved at 35 °C

Product features

- Extremely reliable: long life, low premature failure rate, 90 % luminous flux throughout their life
- Extremely long average lifetime: up to 45,000 h (with QUICKTRONIC® ECG)
- Good color rendering group: 1B (Ra: 80...89)
- Dimmable

Product benefits

- Much lower total cost of ownership, comprising investment, maintenance and relamping costs
- Lower maintenance costs thanks to longer replacement intervals
- Longer service life, so fewer lamps for waste disposal
- Compatible with and easily exchangeable with conventional T5 lamps
- High luminous flux

Areas of application

- Industry
- Tunnels, underpasses
- Outdoor applications only in suitable luminaires

For more information on QUICKTRONIC® electronic control gears, go to www.ledvance.com/quicktronic

Safety advice







Product name	GTIN (EAN)	W	Ra	Im 25°C	Im 35°€		[mm]		4	No.
HO 24 W/940 1)	4008321233028	24	≥90	1400	1570	940	549	Α	10	1
HO 24 W/965 1)	4008321233042	24	≥90	1400	1570	965	549	Α	10	1
HO 49 W/940 1)	4008321234025	49	≥90	3500	3850	940	1449	Α	10	1
HO 49 W/965 1)	4008321233066	49	≥90	3450	3795	965	1449	Α	10	1
HO 54 W/940 1)	4008321233929	54	≥90	3800	4250	940	1149	Α	10	1
HO 54 W/965 1)	4008321233943	54	≥90	3800	4250	965	1149	Α	10	1

¹⁾ Suitable for ECG operation only / Lamp designed for internal luminaire temperatures of 30...40 °C; optimum luminous flux achieved at 35 °C

- Very good color rendering group: 1A (R_a: ≥ 90)
- Very good lumen maintenance: 90 % throughout the service lifetime of the lamp
- Long average lifetime: up to 24,000 h (with QUICKTRONIC® ECG)
- Dimmable

Product benefits

- Excellent color rendering
- Natural colors
- Perfect color matching

Areas of application

- Industry
- Shops
- Supermarkets and department stores
- Ideal where color rendering is an important factor


For more information on QUICKTRONIC® electronic control gears, go to www.ledvance.com/quicktronic

Safety advice









Product name	GTIN (EAN)	W	Im 25°C	Im 35°C		[mm]		a	Q No.
HE CHIP CONTR 28 W/62 1)	4008321233424	28	1650	1830	Yellow	1149	Α	10	1
HO CHIP CONTR 24 W/62 1)	4052899130289	24	1575	1800	Yellow	549	В	40	1
HO CHIP CONTR 39 W/62 1)	4052899130302	39	2790	3150	Yellow	849	В	40	1
HO CHIP CONTR 54 W/62 1)	4008321233400	54	2800	3180	Yellow	1149	В	10	1

¹⁾ Suitable for ECG operation only / Lamp designed for internal luminaire temperatures of 30...40 °C; optimum luminous flux achieved at 35 °C

- Excellent filter at 500 nm
- Long average lifetime: up to 24,000 h (with QUICKTRONIC® ECG)
- Long service lifetime: up to 16,000 h (with QUICKTRONIC® ECG)
- Dimmable

Product benefits

- Excellent UV filter
- The life of the sleeve is the same as the average lamp life

Areas of application

- Microchip fabrication plants
- Where UV and blue components have to be reduced to the absolute minimum
- Industry
- Print shops

Equipment / Accessories

Suitable for operation on electronic and conventional control gears

References / Links

For more information on QUICKTRONIC® electronic control gears, go to www.ledvance.com/quicktronic

Safety advice

Lamps with plastic sleeves, ambient temperature range: -10...+80 $^{\circ}\text{C}$

Lamps with plastic sleeves, maximum shelf life: 5 years at 0...30 $^{\circ}\text{C}$

Lamps with plastic sleeves must be replaced after service lifetime has been reached

In case of lamp breakage: www.ledvance.com/sustainability

Under standard conditions according to IEC (free burning, 25–40 °C ambient temperature), a typical increase of the emitted radiation power in the wavelength range < 500 nm of up to 6 mW/klm per 10,000 hours of operation was determined. This corresponds to approx. 0.2 % of the total emitted radiation power. This increase depends on the operation conditions.

For example, for a T5 HO lamp at 80 °C ambient temperature, an increase of the emitted radiation power in the wavelength range < 500 nm of up to 50 mW/ klm per 10,000 hours of operation can be observed. This corresponds to approx. 1 % of the total emitted radiation power.

For applications in photosensitive areas, routine maintenance is necessary. This must include verification of the amount of short wavelength light emitted, and, if required, lamp replacement.







Product name	GTIN (EAN)	W	Ra	lm 25°C		It max.		4	No.
L 6 W/930	4050300015880	6	≥90	260	930	212	В	25	1
L 8 W/930	4050300015897	8	≥90	380	930	288	Α	25	1
L 13 W/930	4050300015903	13	≥90	680	930	517	В	25	1

- Average lifetime: up to 10,000 h (with QUICKTRONIC® ECG)
- Very good color rendering group: 1A (R_a: ≥ 90)

Product benefits

- Excellent color rendering
- Ideal for cost-effective creative illumination and decoration
- Very good luminous flux maintenance throughout the life of the lamp
- Slim and compact

Areas of application

- Shops
- Supermarkets and department stores
- Public buildings
- Ideal where color rendering is an important factor

References / Links

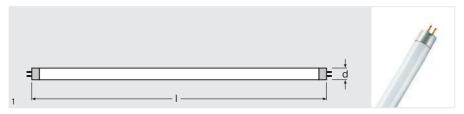
For more information on QUICKTRONIC® electronic control gears, go to www.ledvance.com/quicktronic

Safety advice



Tubular fluorescent lamps 16 mm, short, with G5 base





Product name	GTIN (EAN)	W	Ra	Im 25°C		[mm]		4	No.
L 6 W/830	4008321959874	6	≥80	300	830	212	Α	25	1
L 8 W/827	4050300008943	8	≥80	430	827	288	Α	25	1
L 8 W/830	4008321959881	8	≥80	430	830	288	Α	25	1
L 8 W/840	4050300241623	8	≥80	430	840	288	Α	25	1
L 13 W/827	4050300008967	13	≥80	950	827	517	Α	25	1
L 13 W/830	4008321959898	13	≥80	950	830	517	Α	25	1
L 13 W/840	4050300241647	13	≥80	950	840	517	Α	25	1

Product features

- Good color rendering group: 1B (Ra: 80...89)
- Average lifetime: up to 10,000 h (with QUICKTRONIC® ECG)

Product benefits

- Ideal for cost-effective creative illumination and decoration
- Very good luminous flux maintenance throughout the life of the lamp
- Slim and compact

Areas of application

- Shops
- Supermarkets and department stores
- Public buildings

References / Links

For more information on QUICKTRONIC® electronic control gears, go to www.ledvance.com/quicktronic

Safety advice





Tubular fluorescent lamps 16 mm, short, with G5 base





Product name	GTIN (EAN)	W	Ra	lm 25°C		[mm]		4	No.
L 4 W/640	4050300008875	4	≥60	140	640	136	В	25	1
L 6 W/640	4050300008899	6	≥60	270	640	212	Α	25	1
L 8 W/640	4050300008912	8	≥60	385	640	288	Α	25	1
L 8 W/765	4050300035475	8	≥70	330	765	288	Α	25	1
L 13 W/640	4050300008974	13	≥60	830	640	517	Α	25	1
L 13 W/765	4050300035536	13	≥70	720	765	517	Α	25	1

Product features

 Average lifetime: up to 10,000 h (with QUICKTRONIC® ECG)

Product benefits

- Ideal for cost-effective creative illumination and decoration
- Very good luminous flux maintenance throughout the life of the lamp
- Slim and compact

Areas of application

- Shops
- Supermarkets and department stores
- Public buildings

References / Links

For more information on QUICKTRONIC® electronic control gears, go to www.ledvance.com/quicktronic

Safety advice





Tubular fluorescent lamps 16 mm, short, for emergency lighting, with G5 base





Product name	GTIN (EAN)	W	Ra	Im 25°C		[mm]		a	Q No.
Emergency Lighting 6 W/640	4008321152381	6	≥60	270	640	212	Α	25	1
Emergency Lighting 8 W/640	4050300606644	8	≥60	385	640	288	Α	25	1

Product features

- Suitable for emergency power operation

Product benefits

- Very good luminous flux maintenance throughout the life of the lamp
- Optimized for emergency power operation
- Slim and compact

Areas of application

- Public buildings
- Industry
- Shops
- Supermarkets and department stores

References / Links

For more information on QUICKTRONIC® electronic control gears, go to www.ledvance.com/quicktronic

Safety advice





Tubular fluorescent lamps 16 mm, short, for emergency lighting, with G5 base





Product name	GTIN (EAN)	W	Ra	lm 25°C		[mm]		4	Q No.
Emergency Lighting 6 W/840	4008321325662	6	≥80	320	840	212	Α	25	1
Emergency Lighting 8 W/840	4008321325846	8	≥80	450	840	288	Α	25	1

Product features

- Suitable for emergency power operation
- Good color rendering group: 1B (Ra: 80...89)

Product benefits

- Very good luminous flux maintenance throughout the life of the lamp
- Optimized for emergency power operation
- Slim and compact

Areas of application

- Public buildings
- Industry
- Shops
- Supermarkets and department stores

References / Links

For more information on QUICKTRONIC® electronic control gears, go to www.ledvance.com/quicktronic

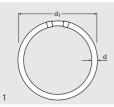
Safety advice





Circular fluorescent lamps 16 mm, with 2GX13 base







Product name	GTIN (EAN)	W	Ra	Im 25°C		Ød1 [mm]		4	No.
FC 22 W/827 1)	4050300646237	22	≥80	1900	827	230	Α	12	1
FC 22 W/830 1)	4050300528489	22	≥80	1900	830	230	Α	12	1
FC 22 W/840 1)	4050300528465	22	≥80	1900	840	230	Α	12	1
FC 22 W/865 1)	4050300528441	22	≥80	1800	865	230	Α	12	1
FC 40 W/827 1)	4050300646251	40	≥80	3400	827	305	A+	12	1
FC 40 W/830 1)	4050300528540	40	≥80	3400	830	305	A+	12	1
FC 40 W/840 1)	4050300528526	40	≥80	3400	840	305	A+	12	1
FC 40 W/865 1)	4050300528502	40	≥80	3300	865	305	A+	12	1
FC 55 W/827 1)	4050300646275	55	≥80	4200	827	305	Α	12	1
FC 55 W/830 1)	4050300528601	55	≥80	4200	830	305	Α	12	1
FC 55 W/840 1)	4050300528588	55	≥80	4200	840	305	Α	12	1
FC 55 W/865 1)	4050300528564	55	≥80	3990	865	305	Α	12	1

¹⁾ Suitable for ECG operation only

Product features

- Good color rendering group: 1B (Ra: 80...89)
- Dimmable (from 100...1 % with QTi DALI/DIM ECG)
- Single-ended round fluorescent lamp
- Tube diameter: 16.0 mm

Product benefits

- Extremely economical
- Good quality of light
- Excellent luminous flux
- Excellent uniform illumination with no shadows
- Good average life (with OSRAM ECG)

Areas of application

- Public buildings
- Offices
- Restaurants
- Industry
- Shops
- Supermarkets and department stores
- _ Hotale

Equipment / Accessories

- Exclusively for operation on electronic control gears

References / Links


For more information on QUICKTRONIC® electronic control gears, go to www.ledvance.com/quicktronic

Safety advice



Tubular fluorescent lamps 26 mm, with G13 base





Product name	GTIN (EAN)	W	Ra	Im 25°C		[mm]		4	No.
L 10 W/827	4050300446165	10	≥80	650	827	470	Α	25	1
L 15 W/827	4050300446042	15	≥80	950	827	438	В	25	1
L 15 W/830	4050300446028	15	≥80	950	830	438	В	25	1
L 15 W/840	4050300446004	15	≥80	950	840	438	В	25	1
L 15 W/865	4050300446189	15	≥80	900	865	438	В	25	1
L 16 W/827	4050300446080	16	≥80	1250	827	720	Α	25	1
L 16 W/830	4008321959065	16	≥80	1250	830	720	Α	25	1
L 16 W/840	4050300446066	16	≥80	1250	840	720	Α	25	1
L 18 W/827	4050300517834	18	≥80	1350	827	590	Α	25	1
L 18 W/830	4050300517810	18	≥80	1350	830	590	Α	25 1)	1
L 18 W/835	4050300447964	18	≥80	1350	835	590	Α	25	1
L 18 W/840	4050300517797	18	≥80	1350	840	590	Α	25 1)	1
L 18 W/865	4050300517773	18	≥80	1300	865	590	Α	25	1
L 18 W/880	4008321027962	18	≥80	1300	880	590	Α	25	1
L 23 W/830	4050300446264	23	≥80	1900	830	970	Α	25	1
L 23 W/840	4050300446240	23	≥80	1900	840	970	Α	25	1
L 30 W/827	4050300518077	30	≥80	2400	827	895	Α	25	1
L 30 W/830	4050300518053	30	≥80	2400	830	895	Α	25	1
L 30 W/840	4050300518039	30	≥80	2400	840	895	Α	25	1
L 30 W/865	4050300518015	30	≥80	2350	865	895	Α	25	1
L 30 W/880	4008321027986	30	≥80	2350	880	895	Α	25	1
L 36 W/827	4050300517919	36	≥80	3350	827	1200	A+	25	1
L 36 W/830	4050300517896	36	≥80	3350	830	1200	A+	25 1)	1
L 36 W/835	4050300447988	36	≥80	3350	835	1200	A+	25	1
L 36 W/840	4050300517872	36	≥80	3350	840	1200	A+	25 ¹⁾	1
L 36 W/865	4050300517858	36	≥80	3250	865	1200	Α	25	1
L 36 W/880	4008321002976	36	≥80	3010	880	1200	Α	25	1
L 38 W/830	4050300518152	38	≥80	3300	830	1047	Α	25	1
L 38 W/840	4050300518138	38	≥80	3300	840	1047	Α	25	1
L 58 W/827	4050300603049	58	≥80	5200	827	1500	Α	25	1
L 58 W/830	4050300517971	58	≥80	5200	830	1500	Α	25 1)	1
L 58 W/835	4050300448008	58	≥80	5200	835	1500	Α	25	1
L 58 W/840	4050300517957	58	≥80	5200	840	1500	Α	25 ¹⁾	1
L 58 W/865	4050300517933	58	≥80	5000	865	1500	Α	25	1
L 58 W/880	4008321002990	58	≥80	4900	880	1500	Α	25	1
L 70 W/835	4008321003911	70	≥80	6200	835	1778	Α	25	1
L 70 W/840	4008321003959	70	≥80	6200	840	1778	Α	25	1

¹⁾ Also available in industrial packs (... IVP) for bulk orders. Contains 30 lamps.



- Very good lumen maintenance: 90 % throughout the service lifetime of the lamp
- Good color rendering group: 1B (Ra. 80...89)
- Dimmable
- Top-quality three-band phosphor: LUMILUX®

Product benefits

- Proven lamp technology
- Good economy thanks to high efficiency
- Available in many different light colors (2,700...8,000 K) for various applications

Areas of application

- Public buildings
- Office lighting
- Industry
- Shops
- Supermarkets and department stores
- Street lighting
- Outdoor applications only in suitable luminaires

References / Links

For more information on QUICKTRONIC® electronic control gears, go to www.ledvance.com/quicktronic


Safety advice





Tubular fluorescent lamps 26 mm, with G13 base, energy saver





Product name	GTIN (EAN)	W	Ra		lm	[mm]		4	No.
L 16 W/830 ES	4008321955791	16	≥80	830	1100	590	Α	25	1
L 16 W/840 ES	4008321955777	16	≥80	840	1100	590	Α	25	1
L 32 W/830 ES	4008321339652	32	≥80	830	2500	1200	Α	25	1
L 32 W/840 ES	4008321339676	32	≥80	840	2500	1200	Α	25	1
L 51 W/830 ES	4008321339713	51	≥80	830	4200	1500	Α	25	1
L 51 W/840 ES	4008321339690	51	≥80	840	4200	1500	Α	25	1

Product features

- Very good lumen maintenance: 90 % throughout the service lifetime of the lamp
- Good color rendering group: 1B (Ra: 80...89)

Product benefits

- Simple direct replacement in existing CCG/LLG systems
- Instant energy savings in existing CCG/LLG systems
- Up to 10 % lower energy consumption on conventional control gear
- Reduction in CO₂ emissions (51 W: 14 kg per year, 70 kg over the life of the lamp – energy mix: 0.5 kg/kWh)
- Energy savings in combination with QTP-OPTIMAL and QT-FIT in new systems

Areas of application

- Public buildings
- Office lighting
- Industry
- Shops
- Supermarkets and department stores

References / Links

For more information on QUICKTRONIC® electronic control gears, go to www.ledvance.com/quicktronic

Safety advice


In case of lamp breakage: www.ledvance.com/sustainability

Not released for dimming operation.



Tubular fluorescent lamps 26 mm, with G13 base, long life





Product name	GTIN (EAN)	W	Ra	lm 25°C		[mm]	4	4	No.
L 18 W/830 XT	4008321209085	18	≥80	1350	830	590	Α	25	1
L 18 W/840 XT	4008321209108	18	≥80	1350	840	590	Α	25	1
L 18 W/865 XT	4008321209122	18	≥80	1250	865	590	Α	25	1
L 36 W/830 XT	4008321209146	36	≥80	3300	830	1200	A+	25	1
L 36 W/840 XT	4008321209160	36	≥80	3300	840	1200	A+	25	1
L 36 W/865 XT	4008321209221	36	≥80	3250	865	1200	Α	25	1
L 58 W/830 XT	4008321209344	58	≥80	5200	830	1500	Α	25	1
L 58 W/840 XT	4008321209320	58	≥80	5200	840	1500	Α	25	1
L 58 W/865 XT	4008321923622	58	≥80	5000	865	1500	Α	25	1

Product features

- Extremely reliable: long life, low premature failure rate, 90 % luminous flux throughout their life
- Service life: up to 42,000 h on preheat ECGs or up to 35,000 h on CCGs
- Good color rendering group: 1B (R_a: 80...89)
- Dimmable (for details, see the Technical Guide)
- Top-quality three-band phosphor: LUMILUX®

Product benefits

- Much lower total cost of ownership (TCO) compared with T8 LUMILUX® lamps
- Service life 2.3 times higher than that of a standard LUMILUX® lamp
- Longer standard lifetime, so fewer lamps for waste disposal

Areas of application

- Installations where relamping would disturbe normal operations
- Street lighting
- Public buildings
- Industry
- Shops
- Supermarkets and department stores
- Outdoor applications only in suitable luminaires

References / Links

For more information on QUICKTRONIC® electronic control gears, go to www.ledvance.com/quicktronic

Safety advice

In case of lamp breakage: www.ledvance.com/sustainability


Luminaire must be cleaned regularly to avoid loss of luminous flux.



9.19

Tubular fluorescent lamps 26 mm, with G13 base, extra long life





Product name	GTIN (EAN)	W	Ra	lm 25°C		[mm]	a	4	No.
L 18 W/830 XXT	4008321923646	18	≥80	1350	830	590	Α	25	1
L 18 W/840 XXT	4008321923660	18	≥80	1350	840	590	Α	25	1
L 18 W/865 XXT	4008321923684	18	≥80	1250	865	590	Α	25	1
L 36 W/830 XXT	4008321923707	36	≥80	3300	830	1200	A+	25	1
L 36 W/840 XXT	4008321923721	36	≥80	3300	840	1200	A+	25	1
L 36 W/865 XXT	4008321923745	36	≥80	3250	865	1200	Α	25	1
L 58 W/830 XXT	4008321923769	58	≥80	5200	830	1500	Α	25	1
L 58 W/840 XXT	4008321923783	58	≥80	5200	840	1500	Α	25	1
L 58 W/865 XXT	4008321923806	58	≥80	5000	865	1500	Α	25	1

Product features

- Extremely reliable: long life, low premature failure rate, 90 % luminous flux throughout their life
- Service life: up to 75,000 h on ECGs or up to 58,000 h on CCGs
- Good color rendering group: 1B (Ra: 80...89)
- Dimmable with suitable ECG (for details, see the Technical Guide)
- Top-quality three-band phosphor: LUMILUX®

Product benefits

- Much lower total cost of ownership (TCO) compared with T8 LUMILUX® lamps
- Service life 4.1 times higher than that of a standard LUMILUX® lamp
- Longer standard lifetime, so fewer lamps for waste disposal

Areas of application

- Installations where relamping would disturbe normal operations
- Street lighting
- Public buildings
- Industry
- Shops
- Supermarkets and department stores
- Outdoor applications only in suitable luminaires

References / Links

For more information on QUICKTRONIC® electronic control gears, go to www.ledvance.com/quicktronic

Safety advice


In case of lamp breakage: www.ledvance.com/sustainability

Luminaire must be cleaned regularly to avoid loss of luminous flux.



Tubular fluorescent lamps 26 mm, with G13 base





Product name	GTIN (EAN)	W	Ra	lm 25°C		[mm]	B 4	4	No.
L 15 W/954	4050300018249	15	≥90	750	954	438	В	25	1
L 16 W/930	4050300242361	16	≥90	950	930	720	В	25	1
L 18 W/930	4050300011264	18	≥90	1100	930	590	В	25	1
L 18 W/940	4050300011257	18	≥90	1200	940	590	В	25	1
L 18 W/954	4050300018256	18	≥90	1150	954	590	В	25	1
L 18 W/965	4008321111371	18	≥90	1150	965	590	В	25	1
L 30 W/930	4050300014432	30	≥90	1920	930	895	В	25	1
L 36 W/930	4050300011318	36	≥90	2700	930	1200	Α	25	1
L 36 W/940	4050300011301	36	≥90	2900	940	1200	Α	25	1
L 36 W/954	4050300018263	36	≥90	2850	954	1200	Α	25	1
L 36 W/954-1	4050300024196	36	≥90	2600	954	970	Α	25	1
L 36 W/965	4008321111395	36	≥90	2850	965	1200	Α	25	1
L 58 W/930	4050300011363	58	≥90	4350	930	1500	Α	25	1
L 58 W/940	4050300011356	58	≥90	4600	940	1500	Α	25	1
L 58 W/954	4050300018270	58	≥90	4550	954	1500	Α	25	1
L 58 W/965	4008321090034	58	≥90	4550	965	1500	Α	25	1

Product features

- Very good color rendering group: 1A (R_a: ≥ 90)
- Long service life: up to 16,000 h (with preheat ECG)
- Dimmable

Product benefits

- Excellent color rendering
- Natural colors
- Available in many different light colors (3,000...6,500 K) for various applications
- High luminous flux

Areas of application

- Ideal where color rendering is an important factor
- Public buildings
- Shops
- Supermarkets and department stores
- Industry

References / Links


For more information on QUICKTRONIC® electronic control gears, go to www.ledvance.com/quicktronic

Safety advice



Tubular fluorescent lamps 26 mm, with G13 base, color-proof





Product name	GTIN (EAN)	W	Ra	lm 25°C		[mm]		4	No.
L 18 W/950	4008321423023	18	98	900	Daylight	590	В	10	1
L 36 W/950	4008321423047	36	98	2150	Daylight	1200	В	10	1
L 58 W/950	4008321423061	58	98	3350	Davlight	1500	В	10	1

Product features

- Meet the application requirements of ISO 3664:2009 (when used in appropriate fixtures)
- Metamerism indices: MVIS ≤ 1.0 and MUV ≤ 1.5

Product benefits

- Accurate chromaticity coordinates
- Stable light-technical and electrical data
- Uniform coating

Areas of application

- Printing industry, graphic workshops, photographic laboratories
- Industrial inspection and color matching facilities
- Industry
- Shops
- Incoming goods inspection

References / Links

For more information on QUICKTRONIC® electronic control gears, go to www.ledvance.com/quicktronic


Safety advice





Tubular fluorescent lamps 26 mm, with G13 base, for animal rearing





Product name	GTIN (EAN)	W	Ra	lm 25°C		[mm]		4	No.
L 18 W/965	4050300270807	18	≥95	1000	BIOLUX	590	В	10	1
L 30 W/965	4050300302461	30	≥95	1600	BIOLUX	895	В	10	1
L 36 W/965	4050300270821	36	≥95	2300	BIOLUX	1200	В	10	1
L 58 W/965	4050300370613	58	≥95	3700	BIOLUX	1500	В	10	1

Product features

Very good color rendering group: 1A (R_a: ≥ 90)

Product benefits

 Emit a daylight white light that gives your animals a sense of natural sunlight

Areas of application

- Excellent for raising small animals

References / Links


For more information on QUICKTRONIC® electronic control gears, go to www.ledvance.com/quicktronic

Safety advice



Tubular fluorescent lamps 26 mm, with G13 base, for plant growing





Product name	GTIN (EAN)	W	Im 25°C		[mm]		4	No.
L 15 W/77	4050300003214	15	400	FLUORA	438	В	10	1
L 18 W/77	4050300004235	18	550	FLUORA	590	В	10	1
L 30 W/77	4050300003238	30	1000	FLUORA	895	В	10	1
L 36 W/77	4050300003184	36	1400	FLUORA	1200	В	10	1
L 58 W/77	4050300004259	58	2250	FLUORA	1500	В	10	1

Product benefits

- Promote photobiological processes in plants
- Promote plant growth

Areas of application

- Wherever there is not enough natural daylight for plants
- Public buildings
- Offices
- Shops
- Supermarkets and department stores
- Restaurants

References / Links

For more information on QUICKTRONIC® electronic control gears, go to www.ledvance.com/quicktronic


Safety advice





Tubular fluorescent lamps 26 mm, with G13 base, colored





Product name	GTIN (EAN)	W	Im 25°C		[mm]		4	No.
L 18 W/60	4050300024219	18	900	Red	590	В	10	1
L 18 W/62	4008321232700	18	970	Yellow	590	В	12	1
L 18 W/66	4050300024226	18	1800	Green	590	A+	10	1
L 18 W/67	4050300024233	18	400	Blue	590	С	10	1
L 30 W/67	4050300366920	30	600	Blue	895	С	10	1
L 36 W/60	4050300024240	36	2400	Red	1200	Α	10	1
L 36 W/62	4008321232724	36	2300	Yellow	1200	В	12	1
L 36 W/66	4050300024257	36	4400	Green	1200	A+	10	1
L 36 W/67	4050300024264	36	900	Blue	1200	С	10	1
L 58 W/60	4050300024271	58	3800	Red	1500	Α	10	1
L 58 W/62	4008321232748	58	4080	Yellow	1500	Α	12	1
L 58 W/66	4050300024288	58	6700	Green	1500	A+	10	1
L 58 W/67	4050300024295	58	1600	Blue	1500	В	10	1

Product features

- Average lifetime: 20,000 h with preheat ECG
- Dimmable

Product benefits

- Ideal for cost-effective creative illumination and decoration
- Uniform light along the entire length of the lamp

Areas of application

- Decorative applications
- Shops
- Supermarkets and department stores
- Restaurants
- Hotels
- Accent lighting

References / Links

For more information on QUICKTRONIC® electronic control gears, go to www.ledvance.com/quicktronic

Safety advice


In case of lamp breakage: www.ledvance.com/sustainability



9.25

Tubular fluorescent lamps 26 mm, with G13 base, for food presentation





Product name	GTIN (EAN)	W	lm 25°C		[mm]		4	No.
L 15 W/76	4050300018287	15	500	NATURA	438	В	10	1
L 18 W/76	4050300010519	18	750	NATURA	590	В	10	1
L 30 W/76	4050300010540	30	1300	NATURA	895	В	10	1
L 36 W/76	4050300010526	36	1800	NATURA	1200	В	10	1
L 36 W/76-1	4050300010557	36	1600	NATURA	970	В	10	1
L 58 W/76	4050300010533	58	2850	NATURA	1500	В	10	1

Product features

- Average lifetime: 20,000 h with preheat ECG

Product benefits

- Specially tailored spectral distribution
- Food looks fresh and appetizing without unduly "beautifying" it

Areas of application

- Bakeries, meat processors, butchers
- Shops
- Supermarkets and department stores
- Especially suitable for the food sector (DIN 10504)

References / Links

For more information on QUICKTRONIC® electronic control gears, go to www.ledvance.com/quicktronic


Safety advice





Tubular fluorescent lamps 26 mm, 1 m, for public transport, with G13 base





Product name	GTIN (EAN)	W	Ra	Im 25°C		[mm]		4	No.
L 36 W/827-1 1)	4050300518114	36	≥80	3100	827	970	Α	25	1
L 36 W/830-1 1)	4008321959058	36	≥80	3100	830	970	Α	25	1
L 36 W/840-1 1)	4050300518091	36	≥80	3100	840	970	Α	25	1

¹⁾ Lamp not intended for general lighting; suitable for applications such as illumination of public transport

Product features

- Very good lumen maintenance: 90 % throughout the service lifetime of the lamp
- Good color rendering group: 1B (R_a: 80...89)
- Dimmable
- Top-quality three-band phosphor: LUMILUX®
- Available with color temperature: 2,700 K, 3,000 K, 4,000 K

Areas of application

- Public transport
- Outdoor applications only in suitable luminaires

Legal advice


These lamps are not intended for general illumination. They are suitable for applications such as illumination of public transport.





Tubular fluorescent lamps 26 mm, with G13 base, shatterproof





Product name	GTIN (EAN)	W	Ra	lm 25°C		[mm]		4	No.
L 18 W/840 SPS	4008321232885	18	≥80	1300	840	590	Α	12	1
L 36 W/840 SPS	4008321232823	36	≥80	3250	840	1200	Α	12	1
L 58 W/840 SPS	4008321232922	58	≥80	5100	840	1500	Α	12	1

Product features

- Good color rendering group: 1B (Ra: 80...89)
- Very good lumen maintenance: 90 % throughout the service lifetime of the lamp
- Dimmable

Product benefits

- Help to prevent contamination in sensitive production areas (e.g. in the food industry)
- Optimal shatter protection thanks to special FEP coating
- Closed end caps allow additional protection beyond requirements of IEC 61549
- The life of the sleeve is the same as the average lamp life
- Support the implementation of the HACCP concepts from production through to presentation

Areas of application

- Industry
- Shops
- Supermarkets and department stores
- Street lighting
- Outdoor applications only in suitable luminaires

Equipment / Accessories

- Suitable for use in open and enclosed luminaires

References / Links

For more information on QUICKTRONIC® electronic control gears, go to www.ledvance.com/quicktronic

Safety advice

Lamps with plastic sleeves, ambient temperature range: -10...+80 $^{\circ}\mathrm{C}$

Lamps with plastic sleeves, maximum shelf life: 5 years at 0...30 $^{\circ}\text{C}$


Lamps with plastic sleeves must be replaced after average lifetime (B50) has been reached





Tubular fluorescent lamps 26 mm, with G13 base, for UV-sensitive applications





Product name	GTIN (EAN)	W	lm 25°C		[mm]		4	No.
L 18 W/62	4008321232700	18	870	Yellow	590	В	12	1
L 36 W/62	4008321232724	36	2050	Yellow	1200	В	12	1
L 58 W/62	4008321232748	58	3650	Yellow	1500	Α	12	1

Product features

- Excellent filter at 500 nm
- Long sleeve life (corresponds to the service life of the lamp: up to 15,000 h with preheat ECG)
- Average lifetime: 20,000 h with preheat ECG

Product benefits

Excellent UV filter

Areas of application

- Microchip fabrication plants
- Where UV and blue components have to be reduced to the absolute minimum
- Industry

Equipment / Accessories

Suitable for use in open and enclosed luminaires

References / Links

For more information on QUICKTRONIC® electronic control gears, go to www.ledvance.com/quicktronic

Safety advice

Lamps with plastic sleeves, ambient temperature range: -10...+80 $^{\circ}\text{C}$

Lamps with plastic sleeves, maximum shelf life: 5 years at 0...30 $^{\circ}\text{C}$

Lamps with plastic sleeves must be replaced after service lifetime has been reached

In case of lamp breakage: www.ledvance.com/sustainability

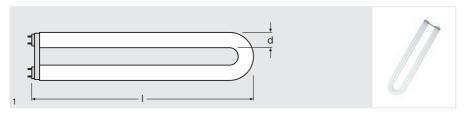
Under standard conditions according to IEC (free burning, 25–40 °C ambient temperature), a typical increase of the emitted radiation power in the wavelength range < 500 nm of up to 3 mW/klm per 10,000 hours of operation was determined. This corresponds to approx. 0.1 % of the total emitted radiation power. This increase depends on the operation conditions.

For example, for a T5 HO lamp at 80 °C ambient temperature, an increase of the emitted radiation power in the wavelength range < 500 nm of up to 50 mW/ klm per 10,000 hours of operation can be observed. This corresponds to approx. 1 % of the total emitted radiation power.

For applications in photosensitive areas, routine maintenance is necessary. This must include verification of the amount of short wavelength light emitted, and, if required, lamp replacement.







Product name	GTIN (EAN)	W	Ra	lm 25°€		[mm]		4	No.
L UK 36 W/830	4008321583048	36	≥80	2800	830	570	Α	12	1
L UK 36 W/840	4008321960702	36	≥80	2800	840	570	A	12	1

- Good color rendering group: 1B (Ra: 80...89)
- Good average lifetime
- Double-ended U-shaped fluorescent lamp
- Suitable for operation on electronic and conventional control gears

Product benefits

- Extremely economical
- Good quality of light
- Excellent luminous flux

Areas of application

- Street lighting, city lighting
- Industry
- Outdoor applications only in suitable luminaires

References / Links

For more information on QUICKTRONIC® electronic control gears, go to www.ledvance.com/quicktronic

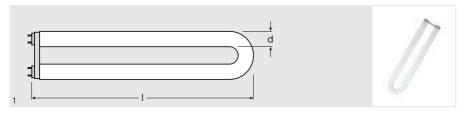
Safety advice





U-shaped fluorescent lamps 26 mm, with 2G13 base





Product name	GTIN (EAN)	W	Ra	25 6		[mm]		4	No.
L U 18 W/830	4008321959904	18	≥80	1350	830	310	Α	24	1
L U 18 W/840	4008321469168	18	≥80	1350	840	310	Α	24	1
L U 36 W/830	4008321959911	36	≥80	3550	830	607	Α	12	1
L U 36 W/840	4008321469182	36	≥80	3350	840	607	Α	12	1
L UK 36 W/840	4008321960702	36	≥80	2800	840	570	Α	12	1
L U 58 W/830	4008321959041	58	≥80	5250	830	765	Α	12	1
L U 58 W/840	4008321469205	58	≥80	5250	840	765	Α	12	1

Product features

- Good color rendering group: 1B (Ra: 80...89)
- Good average lifetime
- Double-ended U-shaped fluorescent lamp

Product benefits

- Extremely economical
- Good quality of light
- Excellent luminous flux

Areas of application

- Street lighting, city lighting
- Industry
- Outdoor applications only in suitable luminaires

Equipment / Accessories

Suitable for operation on electronic and conventional control gears

References / Links

For more information on QUICKTRONIC® electronic control gears, go to www.ledvance.com/quicktronic

Safety advice

In case of lamp breakage: www.ledvance.com/sustainability



9.31

LUMILUX® T9 C

Circular fluorescent lamps 29 mm, with G10q base





Product name	GTIN (EAN)	W	R _a Im 25°C			Ød1 [mm]		4	No.
L 22 W/827	4008321581068	22	≥80	1350	827	216	В	12	1
L 22 W/840	4008321581082	22	≥80	1350	840	216	В	12	1
L 22 W/865	4008321581105	22	≥80	1300	865	216	В	12	1
L 32 W/827	4008321581129	32	≥80	2250	827	305	В	12	1
L 32 W/840	4008321581143	32	≥80	2250	840	305	В	12	1
L 32 W/865	4008321581167	32	≥80	2150	865	305	В	12	1
L 40 W/840	4050300014845	40	≥80	3200	840	406	Α	12	1
L 40 W/865	4008321960139	40	≥80	2950	865	406	Α	12	1

Product features

- Good color rendering group: 1B (Ra: 80...89)
- Good average lifetime
- Single-ended round fluorescent lamp
- Dimmable

Product benefits

- Extremely economical
- Good quality of light
- Excellent luminous flux
- Excellent uniform illumination with no shadows

Areas of application

- Public buildings
- Restaurants
- Industry
- Shops
- Supermarkets and department stores
- Hotels

Equipment / Accessories

Suitable for operation on electronic and conventional control gears

References / Links

For more information on QUICKTRONIC® electronic control gears, go to www.ledvance.com/quicktronic

Safety advice





Tubular fluorescent lamps 7 mm, with W4.3x8.5d base





Product name	GTIN (EAN)	W	Ra		lm	I1 max. [mm]		a	No.
FM 6 W/730	4008321157546	6	≥70	730	330	218	Α	20	1
FM 6 W/740	4008321157577	6	≥70	740	330	218	Α	20	1
FM 8 W/730	4008321157638	8	≥70	730	540	320	Α	20	1
FM 8 W/740	4008321157669	8	≥70	740	540	320	Α	20	1
FM 8 W/760	4008321157690	8	≥70	760	500	320	Α	20	1
FM 11 W/730	4008321157720	11	≥70	730	750	422	Α	20	1
FM 11 W/740	4008321157751	11	≥70	740	750	422	Α	20	1
FM 11 W/760	4008321157782	11	≥70	760	680	422	Α	20	1
FM 13 W/730	4008321157836	13	≥70	730	930	523	Α	20	1
FM 13 W/740	4008321157867	13	≥70	740	930	523	Α	20	1
FM 13 W/760	4008321157898	13	≥70	760	860	523	В	20	1

Product features

- Good average lifetime (with OSRAM ECG)
- Tube diameter: 7.0 mm

Product benefits

- Extremely economical
- Good quality of light
- Excellent luminous flux
- Extra slim and compact fluorescent lamp

Areas of application

- Offices
- Museums
- Shops
- Supermarkets and department stores
- Industry (e.g. furniture industry)
- Restaurants

Equipment / Accessories

- Exclusively for operation on electronic control gears

References / Links

For more information on QUICKTRONIC® electronic control gears, go to www.ledvance.com/quicktronic

Safety advice


In case of lamp breakage: www.ledvance.com/sustainability



9.33

Tubular fluorescent lamps 38 mm, for resonance double-choke circuits, with G13 base





Product name	GTIN (EAN)	W	Ra	Im 25°C		[mm]		7	No.
L SA 20 W/640	4050300018195	20	≥60	1200	640	590	В	25	1
L SA 40 W/640	4050300018331	40	≥60	3000	640	1200	Α	25	1
L SA 65 W/640	4050300018201	65	≥60	4800	740	1500	Α	25	1

Product features

- External ignition strip for improved ignition at low ambient temperatures
- Operation without starter

Product benefits

 Stable and suitable for outdoor lighting or fixtures with little thermal insulation

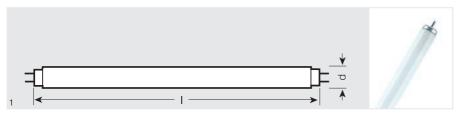
Areas of application

- Street lighting
- Industry
- Outdoor applications only in suitable luminaires

Safety advice







Product name	GTIN (EAN)	W	Ra	lm 25°C		[mm]		4	No.
L XL 20 W/640 1)	4050300014630	20	≥60	940	640	574	В	25	1
L XL 40 W/640 1)	4050300014654	40	≥60	2300	640	1200	В	25	1
L XL 65 W/640 1)	4050300014616	65	≥60	4400	640	1500	В	25	1

¹⁾ For long-life explosion-proof luminaires in type of protection "increased safety"

- Fa6 base for explosion-proof luminaires
- Operation without starter

Product benefits

 Extreme safety, perfect for explosion-proof luminaires

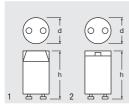
Areas of application

- Industry
- Places with a heightened risk of fire or explosions
- Oil rigg
- Outdoor applications only in suitable luminaires

Safety advice









Product name	GTIN (EAN)	↑h [mm]	a	No.
ST 111 LONGLIFE 1)	4050300270166	40	1200	1
ST 111 LONGLIFE 1)	4050300854045	40	400	1
ST 111 HT LONGLIFE ²⁾	4050300854021	40	400	1
ST 171 SAFETY DEOS 3)	4050300422855	40	1200	2
ST 171 SAFETY DEOS 3)	4050300854106	40	200	2
ST 173 SAFETY DEOS 3)	4050300854120	40	200	2

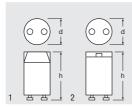
- Temperature range for reliable cut-out: -20...+80 °C





¹⁾ Not suitable for L 70 W 2) Not suitable for L 70 W / Temperature range -20...+100 °C 3) Temperature range for reliable switch-off: -20...+80 °C







Product name	GTIN (EAN)	†h [mm]	6	No.	
ST 151 LONGLIFE	4050300012803	40	1200	1	
ST 151 LONGLIFE	4050300854083	40	400	1	
ST 172 SAFETY DEOS 1)	4050300854069	40	200	2	

¹⁾ Temperature range for reliable switch-off: -20...+80 °C

- Temperature range for reliable cut-out: -20...+80 °C





Starters



		For	For fluorescent lamps								For OSRAM DULUX® L			
Product	GTIN (EAN)	4	10	15	18	22	30	38	36	58	18	36		
reference		6 1	13	16 ⁶⁾	20	W	32	W	40	65	24	W	[mm] No.	
		8	W	W	W		W		W	80	W			
		W								W				

Sinale	circ	uit on	33N	V

ST 111 TRY25 5)	4050300854045	Χ	Χ	Χ	Χ	Χ	Χ	Χ	Χ	Χ	Χ	Χ	40.3	1	25/400
ST 111 GRP ⁵⁾	4050300270166	Χ	Χ	Χ	Χ	Χ	Χ	Χ	Χ	Χ	Χ	Χ	40.3	1	1200
ST 111 HT TRY25 3)5)	4050300854021	Χ	Χ	Χ	Χ	Χ	Χ	Χ	Χ	Χ	Χ	Χ	40.3	1	400
ST 171 TRY25	4050300854106							Χ	Χ	X 1)		Χ	40.3	3	25/200
ST 171 GRP	4050300422855							Χ	Χ	X 1)		Χ	40.3	3	1200
ST 173 TRY25	4050300854120			Χ	Χ	Χ	Χ				Χ		40.3	5	25/200

Series circuit on 230 V_{AC}

ST 151 TRY25	4050300854083	X 2)	X 2) X 2) X ²⁾	X 2) 4)	40.3	2	25/400
ST 151 GRP	4050300012803	X 2)	X 2) X 2) X ²⁾	X 2) 4)	40.3	2	1200
ST 172 TRY25	4050300854069		X2) X ²⁾	X 2) 4)	40.3	4	25/200

1) Except L 65 W/...UK 570 mm L 80 W/... 2) Also for single operation on 110/127 V_{AC} 3) Temperature range -20...+100 °C

Our high-quality starters ST 111 LONGLIFE, ST 151 LONGLIFE, ST 171 SAFETY, ST 172 SAFETY, ST 173 SAFETY

Our starters ignite every time, reliably and quickly. And they are gentle on lamps. Each starter is subjected to strict manufacturing and quality control tests. All starters have a self-extinguishing insulated casing made of Makrolon® and meet the conditions laid down for protection class II.

To ensure reliable ignition we recommend that you also replace the starter when you replace the lamp – except in the case of DEOS® SAFETY.

- Switching lifetime for LONGLIFE and DEOS® SAFETY: from ≥ 10,000 switching operations to ≥ 60,000 switching operations in inductive mode
- 20 % longer lamp lifetime for fluorescent lamps

4) Not suitable for OSRAM DULUX® L and F 24 W in series operation

5) Not suitable for L 70 W 6) 16 W not suitable for series operation

Features and benefits of DEOS® ST 171 SAFETY, DEOS® ST 172 SAFETY and DEOS® ST 173 SAFETY

- DEOS® ST 171 SAFETY, DEOS® ST 172 SAFETY and DEOS® ST 173 SAFETY are safety starters
- DEOS® ST 172 SAFETY is a safety starter for series circuits (tandem circuits)
- DEOS® ST 171 SAFETY, DEOS® ST 172 SAFETY and DEOS® ST 173 SAFETY are designed to operate with conventional control gears (CCGs) and low-loss gears (LLGs)
- They reliably disconnect burnt-out or faulty lamps under inductive or capacitive operating conditions
- They are instantly ready for operation when the red button is pressed in (there must be an audible click)
- The automatic cut-out circuit protects the choke and the starter itself
- Four times the life of conventional starters
- To ensure reliable ignition and operation the DEOS® ST should be replaced after every four lamp replacements
- Temperature range for reliable cut-out: -20...+80 °C



Fluorescent lamps – which light color for which application?

Application	SKY-	Cool Da	aylight	Daylight	Cool White Wh		White	White Warm White			Special
	WHITE®	005	005	054	0.40	0.40	005	000	000	007	light colors
	880 8,000 K	865 6,500 K	965 6,500 K	954 5,400 K	840 4,000 K	940 4,000 K	835 3,500 K	830 3,000 K	930 3,000 K	827 2,700 K	
ff.	1										
View											
_ (S)											
1											
Offices and											
administrative buildings											
Offices, corridors Meeting rooms	•				•		•	•		•	
wiceung rooms	_						Ť	•		•	
Industry, trade and commerce											
Electrical industry		•			•						
Textile industry		•	•	•							
Woodworking industry		•	•	•	•						001.00
Graphics industry, laboratories		•	•	•	•						COLOR prod
Color matching Warehouses, transport depots				•	•						COLOR pro
Traionousos, iransport uspots											
Schools and lecture rooms											
Auditoriums, classrooms,			•								
kindergartens								•		•	
Libraries, reading rooms					•		•	•		•	
Retail outlets								_			ALATUDA®
Food, general Bread and cakes		•			•		•	•		•	NATURA® NATURA®
Refrigerated counters										•	INATURA
and deep freezers	•										NATURA®
Cheese, fruit, vegetables										•	NATURA®
Fish										•	NATURA®
Meat, sausages			•								NATURA®
Textiles, leather goods		•	•	•	•	•	•	•	•	•	
Furniture, carpets							•	•	•	•	
Sporting goods, toys, stationery Photo, watches, jewellery		•	•	•	•	<u> </u>	•	•	<u> </u>		
Cosmetics, hairdressers					•	•	•	•	•	•	
Flowers, greenhouse		•	•	•	•	•			•	•	FLU0RA®
Department stores, supermarkets	•	<u> </u>	•		•	•		•	•	•	1200101
.,,,.,.,.											
Public buildings											
Restaurants, bars, hotels					•		•	•		•	
Theaters, concert halls, foyers										•	
Event rooms											
Event rooms Exhibition halls and trade fairs											
Sports halls and											
multi-purpose halls	•				•		•	•			
Art galleries, museums		•		•	•	•			•		
Hospitals and surgeries											
Consulting and treatment rooms		•	•	•		•					
Hospital wards, waiting rooms	•		•			•			•		
Homes											
Living rooms											
Kitchens, bathrooms,											
hobby rooms, cellars	•			•				•	•		
Outdoor lighting, streets,											
					,						

Light colors and color rendering properties of fluorescent lamps according to EN 12464-1

Kelvin	Name	R _a 6069	R _a 7079	R _a 8089	R _a 9099
2,700 K	INTERNA®			827	
3,000 K	Warm White			830	930
3,500 K	White			835	
4,000 K	Cool White	640		840	940
5,400 K	Daylight				954/950
6,500 K	Cool Daylight		765	865	965
8,000 K	SKYWHITE®			880	

Type designation

International color code:

The first digit stands for color rendering

9 = color rendering R_a 90 to 100

 $8 = color rendering R_a 80 to 89$

7 = color rendering R_a 70 to 79

6 = color rendering R_a 60 to 69

The next digits stand for the light color/color temperature, e.g. for LUMILUX $^{\!\otimes}$

27 = LUMILUX INTERNA® (2,700 K)

30 = LUMILUX® Warm White (3,000 K) 35 = LUMILUX® White (3,500 K)

40 = LUMILUX® Cool White (4,000 K)

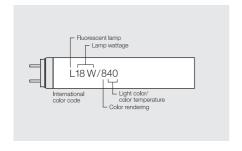
54 = LUMILUX® Daylight (5,400 K)

65 = LUMILUX® Cool Daylight (6,500 K)

80 = LUMILUX SKYWHITE® (8,000 K)

"Old" light color codes in our range

Old		New	Ra	K	
10	Cool Daylight	765	7079	6500	
11	Cool Daylight	865	8089	6500	
12	Daylight	954	9099	5400	
20	Cool White	640	6069	4000	
21	Cool White	840	8089	4000	
22	Cool White	940	9099	4000	
26	White	835	8089	3500	
31	Warm White	830	8089	3000	
32	Warm White	930	9099	3000	
41	INTERNA®	827	8089	2700	





Light colors

The LUMILUX® lamps

In combination with OSRAM ECGs, LUMILUX® fluorescent lamps offer very high efficiency and long reliable life. They are also perfect for combining with daylight dimmer systems and motion sensors. This leads to even greater energy savings.

LUMILUX®

Color 880 LUMILUX SKYWHITE®
Color 865 LUMILUX® Cool Daylight
Color 840 LUMILUX® Cool White
Color 835 LUMILUX® Warm White
Color 830 LUMILUX® Warm White
Color 877 I UMILUX INTERNA®

LUMILUX® colors combine good color rendering and high luminous efficacy in a single lamp.

Major benefits:

- Luminous efficacy of up to 116 lm/W (T5 HE ES)
- Good color rendering according to EN 12464 (R_a: 80...89)

For LUMILUX® light colors, it is best to use electronic control gears as this is the best way to make economic use of the minimal drop in luminous flux. This also applies to LUMILUX® DE LUXE.

LUMILUX® T5 HO, HE (including ES, XT, SPS, CHIP control® and NATURA®) and FC® lamps can only be operated on ECGs.

Color 880 SKYWHITE® contains an increased blue component which is particularly energizing. Ideal for offices and public buildings.

LUMILUX® DE LUXE

Color 965 LUMILUX® DE LUXE Cool Daylight Color 954 LUMILUX® DE LUXE Daylight Color 940 LUMILUX® DE LUXE Cool White Color 930 LUMILUX® DE LUXE Warm White

The LUMILUX® DE LUXE light colors meet the highest demands with regard to very good color rendering (R₈: 90...99) and offer good luminous efficacy at the same time. The daylight color 954 is ideal for print shops, dental surgeries, dental laboratories, slide presentations and clothing stores.

Special light colors

The red component of 76 OSRAM NATURA® is closely matched to other color components. This results in natural color rendering and makes items such as meat, sausages, delicatessen products, vegetables and flowers appear fresh and natural, without being unduly "beautified".

77 FLUORA® has been specially designed for plants and aquariums. Its light has an emphasis at the blue and red ends of the spectrum. It is therefore particularly good at promoting photobiological processes. The result is healthier plants.

965 BIOLUX®

Because of its spectral distribution, the light from OSRAM BIOLUX® lamps is also excellent for raising small animals (birds, fish, reptiles etc.).

Colors 60 Red, 66 Green and 67 Blue are ideal for creating decorative effects and special moods. 62 Yellow contains only a very small proportion of UV-A radiation. This light color is therefore suitable for clean-room production facilities, chip fabrication and lighting with minimal UV.

For spectral power distributions, see pages 9.50 and 9.51.

COLOR proof

For museums and art galleries, dental laboratories, graphic workshops, photographic laboratories, and industrial testing and color matching facilities, light color 950 offers optimum color characteristics. It has a color rendering index of $R_{\rm a}\!=\!98$ at a color temperature of 5.300 K.



How fluorescent lamps work

Fluorescent lamps are low-pressure gas discharge lamps. The glass tube is filled with an inert gas at low pressure and a small quantity of mercury. The glass wall is coated with a phosphor. At the ends of the glass tube are pasted electrodes. When an electrical charge is passed between them, the mercury vapor emits UV radiation. When the UV radiation hits the phosphor, the phosphor emits visible light. The color can be varied for different applications by selecting different phosphor mixes.

Luminous flux and power consumption according to IEC 60081 and EN 50285

The minimum luminous flux of a single lamp is 92 % of the rated luminous flux at 25 °C; the average is 95 % of the rated luminous flux.

B10: B10 is defined as the time when 10 % of the lamps have failed (in standardized operation).

B50: Average life (B50) is defined as the time when 50 % of the lamps have failed (in standardized operation).

Service lifetime: Service lifetime is the mathematical lifetime (maintenance multiplied with the % of failed lamps, e.g. B10) for lamps in an installation after which the installation luminous flux (100 h value) for indoor lighting decreased with 20% (decrease in luminous flux and failed lamps).

Lamp life. The average life and service life of LUMILUX® fluorescent lamps are listed in the table below. Operating the lamps above or below their rated power will reduce their service life.

Burning position. Universal for 26 and 38 mm diameters. When T5 HE and T5 HO lamps are installed in the vertical burning positions, the stamp must be at the bottom; when T5 FC® lamps are installed in the vertical position, the 2GX13 base must be at the bottom. In multi-lamp luminaires, T5 HE or T5 HO lamps must be positioned with the stamps next to one another. The recommended minimum spacing between two T5 lamps is 32 mm for optimum operation (maintenance of the luminous flux/temperature curve).



Lamp life in accordance with IEC 60081

(IEC switching cycle 165 min on, 15 min off)	T8 LUMILUX® special length	T8 LUMILUX® standard length*	T8 LLX DE LUXE	T5 HE	T5 H0	T5 FC LUMILUX®	T5 LLX DE LUXE
Service life on preheat ECG	16,000	18,000	16,000	19,000	19,000	8,000	19,000
Average life on preheat ECG	20,000	20,000	20,000	24,000	24,000	12,000	24,000

Luminous fluxes of T5 fluorescent lamps (16 mm), HE and H0 fluorescent lamps

	880	865	840	830	827
HE 14W	1150	1300	1350	1350	1350
HE 21W	1850	2000	2100	2100	2100
HE 28W	2690	2750	2900	2900	2900
HE 35W	3450	3500	3650	3650	3650
HE 13W ES	-	1300	1350	1350	1350
HE 19W ES	-	2000	2100	2100	2100
HE 25W ES	-	2750	2900	2900	2900
HE 32W ES	-	3500	3650	3650	3650
H0 24W	1750	1900	2000	2000	2000
H0 39W	3150	3325	3500	3500	3500
H0 49W	4610	4600	4900	4900	4900
H0 54W	4500	4750	5000	5000	5000
H0 80W	6400	6650	7000	7000	7000
H0 20W ES	-	1900	2000	2000	2000
H0 34W ES	-	3325	3500	3500	3500
H0 45W ES	-	4600	4900	4900	4900
H0 50W ES	-	4750	5000	5000	5000
H0 73W ES	-	6650	7000	7000	7000

All values for HE and HO at 35 °C

As with all fluorescent lamps, the luminaire efficiency of T5 (16 mm) lamps is calculated at an ambient temperature of 25 °C. In other words, the luminous flux of the lamp measured at 25 °C and the luminous flux of the luminaire measured at 25 °C are used as the basis for calculating the luminaire efficiency. Note that if measurements are taken with gonio-photometers with moving lamps, the high-speed air currents may cause the cool

spot to shift from the stamp end of the lamp. Before the illuminance levels from T5 HE, T5 HO and especially FC® lamps are measured in lighting systems, these lamps must be allowed to stabilize for at least 100 hours. If two lamps are to be operated next to one another, make sure that the stamped ends are on the same side so that the cold spot is not heated.



Temperature dependence

As with fluorescent lamps in general, the rated luminous flux for T5 HE and TE HO fluorescent lamps is specified at 25 °C, and T5 HE and T5 HO achieve their maximum luminous flux at temperatures between 34 and 38 °C. One of the advantages of T5 lamps is therefore an increased luminaire efficiency. T5 FC® circular fluorescent lamps achieve their maximum luminous flux between 25 and 30 °C.

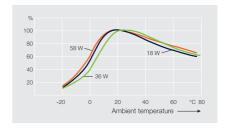
Control gear. In order to operate, each lamp needs a control gear appropriate to its wattage. The control gear not only starts the lamp but also limits the current in the discharge phase. Please note: Fluorescent lamps are guaranteed only if they are operated with approved control gears or with control gears declared to be suitable. Control gears must comply with EN standards. Modern control gears, such as QUICKTRONIC®, enable energy-saving fluorescent lamps to be operated with optimum economy and lighting comfort, see Section 16. Control gears for sale in the European Union must carry the ENEC mark (tested according to IEC 60081). This safeguards the warranty for the lamps under normal conditions.

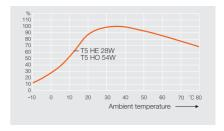
Circuits. See circuit diagrams on page 9.49 and Section 16.

Power supply. Generally 230 V AC. The permissible voltage fluctuations for AC voltage is ±10 %, i.e. 207 V to 253 V. Electronic control gears are considerably less affected by fluctuations in the supply voltage than conventional control gears.

DC operation for emergency lighting systems in accordance with DIN EN 50172 is indicated in the specifications for the electronic control gears.

Accessories. Control gears and holders are available from electrical suppliers. OSRAM compact fluorescent lamps and fluorescent lamps are cadmium-free.







Fluorescent lamp	Ø	Rated lamp current (CCG operation) uncompensated	Lamp voltage UL after ignition (±10 %)	Resistance/ impedance Z (on CCG)	Preheating current IEC 60081	Luminance LF 840, 830, 827	Compensation capacitor ¹) Power factor ≈1 for CCG operation	Series capacitor for CCG Lead-lag circuit ²⁾
(Wattage)	(mm)	(A)	(V)	(Ω)	(mA) 4)	(cd/cm²)	(μF)	(µF/Vc)
4	16	0.17	29	700	205	0.85	2.0	_
6	16	0.16	42	700	205	0.95	2.0	-
8	16	0.145	56	700	205	0.9	2.0	-
10	26	0.17	64	375	220	_	2.0	_
13	16	0.165	95	1070	225	0.8	2.0	-
15	26	0.33	55	165	440	1.0	4.5	-
16	26	0.20	90	450	260	0.8	2.5	_
18	26	0.37	57	155	550	1.0	4.5	2.7/480
18/ U	26	0.37	60	165	550	-	_	-
20/ SA	38	0.37	57	270	550	_	_	-
20/ XL	38	0.38	58	270	-	-	4.5	-
22 C	29	0.37	62	165	600	-	5.0	3.0/480
30	26	0.365	96	265	550	1.2	4.5	2.9/450
32 C	29	0.425	81	190	675	0.9	5.0	3.4/450
36	26	0.43	103	240	650	1.2	4.5	3.4/450
36/ U	26	0.43	108	250	650	-	-	-
36-1	26	0.556	81	145	730	1.3	6.0	4.3/480
38 ³⁾	26	0.43	104	240	650	-	4.5	3.4/450
40 C	29	0.415	108	260	630	-	-	-
40/ SA	38	0.43	103	390	650	-	-	-
40/ XL	38	0.425	109	390	-	-	4.5	-
40/ K	38	0.88	52					
58	26	0.67	110	165	1000	1.5	7.0	5.3/450
58/ U	26	0.67	115	170	1000	-	-	-
65/ SA	38	0.67	110	240	1000	_	_	_
65/ XL	38	0.67	110	240	-	_	_	_

For information on ECGs, see Section 16 (ECGs)

recrimear data						
Fluorescent lamp	Ø	Rated lamp current (ECG operation) 1)	Lamp voltage UL after ignition 1)	System wattage with control gear	Pre-heating current IEC 60081	Luminance
	(mm)	(mA)	(V)	(W)	(mA)	(cd/cm²)
14 (HE)	16	165	86	16.0 ⁴⁾	210	1.7
21 (HE)	16	165	126	24.0 4)	210	1.7
28 (HE), SPS, CHIP control®	16	170	166	32.0 4)	210	1.7
35 (HE)	16	175	205	39.0 4)	210	1.7
13 (HE) ES	16	185	69	15.0 ⁴⁾	210	1.7
19 (HE) ES	16	185	104	22.0 4)	210	1.7
25 (HE) ES	16	180	143	29.0 4)	210	1.7
32 (HE) ES	16	175	184	36.0 4)	210	1.7
24 (H0)	16	295	77	26.0 4)	440	2.5
39 (H0)	16	325	118	41.0 4)	440	2.8
49 (H0) and 49 (H0) XT	16	255	195	53.0 ⁴⁾	330	2.3
54 (H0), 54 (H0) XT, SPS,	16	455	120	58.0 ⁴⁾	720	2.9
CHIP control®						
80 (H0) and 80 (H0) XT	16	530	152	85.0 4)	765	3.2
20 (H0) ES	16	300	64	23.0 4)	440	2.5
34 (H0) ES	16	340	99	37.0 4)	440	2.8
45 (H0) ES	16	265	169	45.0 ⁴⁾	330	2.3
50 (H0) ES	16	485	101	54.0 ⁴⁾	720	3.0
73 /H0) ES	16	555	133	79.0 ⁴⁾	765	3.3
24 (HO CONSTANT)	16	295	77	26.0 4)	440	2.7
39 (HO CONSTANT)	16	325	118	41.0 4)	440	3.1
49 (HO CONSTANT)	16	255	195	53.0 ⁴⁾	330	2.4
54 (HO CONSTANT)	16	455	120	58.0 ⁴⁾	720	3.3
80 (HO CONSTANT)	16	530	152	88.5 ⁴⁾	765	3.6
22 (FC)	16	0.30	70	25.0 ⁵⁾	440	1.7
40 (FC)	16	0.32	126	43.0 ⁵⁾	440	2.1
55 (FC)	16	0.55	101	59.0 ⁵⁾	765	2.6
6 (FM)	7	0.10	51	7.5 ²⁾	120 4)	2.5
8 (FM)	7	0.10	79	11.0 ²⁾	120 4)	2.5
11 (FM)	7	0.10	110	13.0 ³⁾	120 ⁴⁾	2.5

136

0.10



13 (FM)

120 4)

2.5

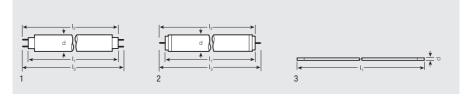
16.0 3)



3

1

1



lt.

218.3 ±1.0

470

437.4

[mm]

[mm]

max. 7

max. 28

max. 28

Tubular fluorescent lamps

7, 16, 26 and 38 mm Ø, G5 base, G13 base, W4.3x8.5d base

W4.3x8.5d

G13

G13

W

6 (FM)

10

15

O (1 141)	** 1.0x0.0a	Z10.0 Z1.0			max. I	0
8 (FM)	W4.3x8.5d	319.9 ±1.0	_	_	max. 7	3
11 (FM)	W4.3x8.5d	421.5 ±1.0	_	_	max. 7	3
13 (FM)	W4.3x8.5d	523.1 ±1.0	-	_	max. 7	3
4	G5	135.9	141.8 ±1.2	150.1	max. 16	1
6	G5	212.1	218 ±1.2	226.3	max. 16	1
8	G5	288.3	294.2 ±1.2	302.5	max. 16	1
13	G5	516.9	522.8 ±1.2	531.1	max. 16	1
14 (HE)	G5	549	554.9 ±1.2	563.2	max. 17	1
21 (HE)	G5	849	854.9 ±1.2	863.2	max. 17	1
24 (H0)	G5	549	554.9 ±1.2	563.2	max. 17	1
28 (HE), 25 (ES)	G5	1149	1154.9 ±1.2	1163.2	max. 17	1
35 (HE), 32 (ES)	G5	1449	1454.9 ±1.2	1463.2	max. 17	1
39 (HO)	G5	849	854.9 ±1.2	863.2	max. 17	1
49 (H0), 49 (H0) XT and 45 (H0) ES	G5	1449	1454.9 ±1.2	1463.2	max. 17	1
54 (H0), 54 (H0) XT and 50 (H0) ES	G5	1149	1154.9 ±1.2	1163.2	max. 17	1
80 (H0), 80 (H0) XT and 73 (H0) ES	G5	1449	1454.9 ±1.2	1463.2	max. 17	1

475.9 ±1.2

443.3 ±1.2

484.2

451.6

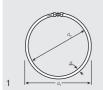
16	G13	720	725.9 ±1.2	734.2	max. 28	1
18, 16 (ES)	G13	589.8	595.7 ±1.2	604	max. 28	1
23	G13	970	975.9 ±1.2	984.2	max. 28	1
30	G13	894.6	900.5 ±1.2	908.8	max. 28	1
36, 32 (ES)	G13	1199.4	1205.3 ±1.2	1213.6	max. 28	1
36-1	G13	970	975.9 ±1.2	984.2	max. 28	1
38	G13	1047	1052.8 ±1.2	1061.2	max. 28	1
58, 51 (ES)	G13	1500	1505.9 ±1.2	1514.2	max. 28	1
70	G13	1763.8	1769.7 ±1.2	1778	max. 28	1
20/ SA	G13	589.8	595.7 ±1.2	604	max. 40.5	1
40/ SA	G13	1199.4	1205.3 ±1.2	1213.6	max. 40.5	1
40 K	G13	589.8	595.7 ±1.2	604	max. 40.5	1
65/ SA	G13	1500	1505.9 ±1.2	1514.2	max. 40.5	1
80	G13	1500	1505.9 ±1.2	1514.2	max. 40.5	1
100	G13	1763.8	1769.7 ±1.2	1778	max. 40.5	1

Fluorescent lamps for starterless operation, 38 mm tube diameter X lamps, Fa6 base

20/ XL	Fa6	574	590.75 ±1.75	611	max. 40.5	2
40/ XL	Fa6	1183.5	1200.25 ±1.75	1220.5	max. 40.5	2
65/ XL	Fa6	1484	1500.85 ±1.75	1521.1	max. 40.5	2

Dimensions for circular and U-shaped fluorescent lamps with tolerances





















Circular T5 FC® fluorescent lamps with 16 mm tube diameter

2GX1	3 base
22	
40	

22	2GX13	225 ±5	192 ±5	16.0	1	
40	2GX13	299 ±6	266 ±6	16.0	1	
55	2GX13	299 ±6	266 ±6	16.0	1	















Ring-shaped fluorescent lamps

22	G10q	215.9	155.6	157.2	29 ±2	2, 3	
32	G10q	304.8	246.1	246.1	29 ±2	2, 3	
40	G10q	406.4	347.7	347.7	29 ±2	2, 3	













U-shaped fluorescent lamps

2G13-92 base

24.0 02 5400					
18 U	2G13-92	310	92.0 ±2	26 ±1	4
36 U	2G13-92	607	92.0 ±2	26 ±1	4
58 U	2G13-92	765	92.0 ±2	26 ±1	4
36 UK	2G13-92	570	92.0 ±2	26 ±1	4



CIRCUIT DIAGRAMS, STARTER OPERATION

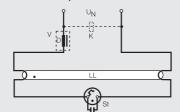


Fig. 1 Single lamp

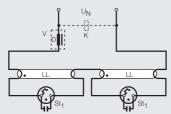


Fig. 2 Series circuit for two lamps 4 W, 6 W, 8 W, 15 W, 18 W, 20 W and 22 W on 220 V_{AC} only with starters ST 151 + ST 172 (see page 9.38)

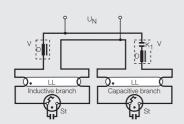


Fig. 3 Lead-lag circuit

STARTERLESS OPERATION

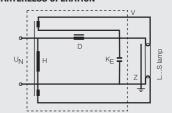


Fig. 4

Quick-start circuit, inductive

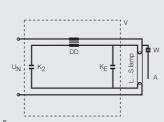
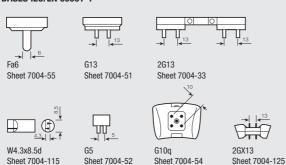


Fig. 5 Semi-resonant circuit

- A = External starting strip
- D = Choke
- DD = Double choke
- H = Heating transformer
- K = Compensation capacitor (if required)
- K₁ = Series capacitor
- K_2 = Capacitor
- K_E = Radio interference capacitor 10 nF
- LL = Fluorescent lamp

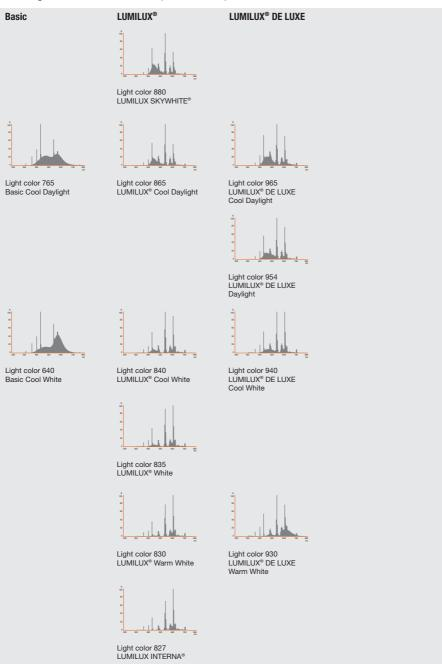
- St = Starter
- St₁ = Starter¹⁾
- U_N = Line voltage V = Control gear
- W = High ohmic resistor
- (built into lamp base)
 Z = Capacitor starting aid
- Prolonged ignition times, especially at low voltage, can be shortened by rotating one of the starters through 180°

BASES IEC/EN 60061-1

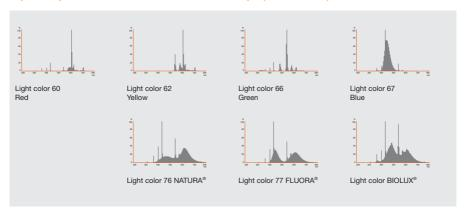


Spectral power distribution of fluorescent lamps (white light)

Visible range from 380 to 780 nm, relative spectral emission per 5 nm.



Spectral power distribution of fluorescent lamps (other colors)







Discharge lamps

POWERBALL HCI®-T	10.02
POWERBALL HCI®-T Excellence	10.03
POWERBALL HCI®-T Shoplight	10.04
POWERBALL HCI®-TC	10.05
POWERBALL HCI®-TC Excellence	10.06
POWERBALL HCI®-TC Shoplight	10.07
POWERBALL HCI®-TS	10.08
POWERBALL HCI®-TS Excellence	10.09
POWERBALL HCI®-TF	10.10
POWERBALL HCI®-E/P	10.11
POWERBALL HCI®-TT SUPER 4Y	10.12
POWERBALL HCI®-TT	10.13
POWERBALL HCI®-ET SUPER 4Y	10.14
POWERBALL HCI®-PAR30	10.15
POWERSTAR HQI®-R	10.16
POWERSTAR HQI®-T G12	10.17
POWERSTAR HQI®-TS Excellence	10.18
POWERSTAR HQI®-TS – Metal halide lamps with quartz technology for enclosed luminaires	10.19
POWERSTAR HQI®-TS – Short arc, no outer bulb for enclosed luminaires	10.20
POWERSTAR HQI®-TS – Long arc, no outer bulb for enclosed luminaires	10.21
POWERSTAR HQI®-T 10002000 W	10.22
POWERSTAR HQI®-T 250400 W	10.23
POWERSTAR HQI®-E/P coated	10.24
POWERSTAR HQI®-E clear	10.25
POWERSTAR HQI®-E coated	10.26
POWERSTAR HQI®-E clear	10.27
POWERSTAR HQI®-E coated	10.28
VIALOX® NAV®-E SUPER 6Y	10.29
VIALOX® NAV®-E SUPER 4Y®	10.30
VIALOX® NAV®-E	10.31
VIALOX® NAV®-E/I	10.32
VIALOX® NAV®-E Plug-in	10.33
VIALOX® NAV®-T SUPER 6Y	10.34
VIALOX® NAV®-T SUPER 4Y®	10.35
VIALOX® NAV®-T	10.36
VIALOX® NAV®-T/I	10.37
VIALOX® NAV®-TS SUPER 4Y®	10.38
VIALOX® NAV®-TS	10.39
PLANTASTAR®-T	10.40
PLANTASTAR®-TS	10.41
Technical data	10.42
Operating instructions	10.50
Circuit diagrams	10.53
Burning positions – Bases	10.54









Product name	GTIN (EAN)	W	lm		Ø [mm]	[mm]	LCL a [mm]		4	Q No.
HCI-T 35 W/830 WDL PB	4008321681850	35	3700 1)	G12	20	100	56	A+	12	1
HCI-T 35 W/942 NDL PB	4008321681898	35	3400 1)	G12	20	100	56	A+	12	1
HCI-T 70 W/830 WDL PB	4008321678430	70	7400 ¹)	G12	20	100	56	A+	12	1
HCI-T 70 W/942 NDL PB	4008321678522	70	6800 ¹⁾	G12	20	100	56	A+	12	1
HCI-T 100 W/830 WDL PB	4008321682963	100	11300 ¹)	G12	20	105	56	A+	12	1
HCI-T 100 W/942 NDL PB	4008321682987	100	10500 ¹)	G12	20	105	56	A+	12	1
HCI-T 150 W/830 WDL PB	4008321682055	150	15100 ¹⁾	G12	25	105	56	A+	12	1
HCI-T 150 W/942 NDL PB	4008321682079	150	14700 1)	G12	25	105	56	A+	12	1

In operation with electronic control gear with 70...400 Hz square-wave current. Operation with magnetic ballast can be less efficient

Product features

- POWERBALL® ceramic technology
- Light colors: warm white (830 WDL), neutral white (942 NDL)
- Average lifetime: 15,000 hours (in operation with ECG with 70...400 Hz square-wave current)
- Average lifetime: 12,000 hours (with magnetic control gear)

Product benefits

- Very high efficiency
- Good to excellent color rendering
- Very good color stability
- UV values significantly below the maximum permitted thresholds according to IEC 61167 thanks to UV filter

- Shop interiors, shop windows
- Shopping arcades
- Foyers, reception areas
- Museums, exhibitions
- Exhibition halls and trade fairs
- Factories and workshops
- Approved only for use in enclosed luminaires
- Outdoor applications only in suitable luminaires











Product name	GTIN (EAN)	W	lm		Ø [mm]	[mm]	LCL a [mm]		4	No.
HCI-T 35 W/930 WDL PB Excellence	4052899238640	35	4200 ²⁾	G12	20	100	56	A+	12	1
HCI-T 35 W/942 NDL PB Excellence 1) 3)	4052899265172	35	3800	G12	20	100	56	A+	12	1
HCI-T 50 W/930 WDL PB Excellence 1)	4052899238763	50	5500	G12	20	100	56	A+	12	1
HCI-T 70 W/930 WDL PB Excellence	4052899238725	70	8500 ²⁾	G12	20	100	56	A+	12	1
HCI-T 70 W/942 NDL PB Excellence 1)	4052899265080	70	7800	G12	20	100	56	A+	12	1

Only for operation with electronic control gear with 70...400 Hz square-wave current 2) in operation with electronic control gear with 70...400 Hz square-wave current. Operation with magnetic ballast can be less efficient

 In preparation; data preliminary

Product features

- POWERBALL® ceramic technology
- Light color: warm white (930 WDL), neutral white (942 NDL)
- Color rendering index R_a: ≥ 90
- Average lifetime: 20,000 hours (in operation with ECG with 70...400 Hz square-wave current)
- HCI-T 35 W/942 NDL: 16,000 hours
- Average lifetime: 15,000 hours (with magnetic control gear)
- HCI-T 50 W as well as HCI-T 35 W/942 and HCI-T 70 W/942 only for operation with ECG with 70...400 Hz square-wave current

Product benefits

- Very high efficiency
- Excellent color rendering
- Very long lifetime
- Very good color stability
- UV values significantly below the maximum permitted thresholds according to IEC 61167 thanks to UV filter

- Shop interiors, shop windows
- Shopping arcades
- Foyers, reception areas
- Museums, exhibitions
- Exhibition halls and trade fairs - Factories and workshops
- Approved only for use in enclosed luminaires
- Outdoor applications only in suitable luminaires











Product name	GTIN (EAN)	W	lm		d [mm]	[mm]	LCL a [mm]		4	Q No.
HCI-T 35 W/930 WDL PB Shoplight	4008321681874	35	31001)	G12	20	100	56	Α	12	1
HCI-T 70 W/930 WDL PB Shoplight	4008321678508	70	6800 ¹⁾	G12	20	100	56	A+	12	1

In operation with electronic control gear with 70...400 Hz square-wave current.
 Operation with magnetic ballast can be less efficient

Product features

- POWERBALL® ceramic technology
- Light color: warm white (930 WDL)
- Average lifetime: 15,000 hours (in operation with ECG with 70...400 Hz square-wave current)
- Average lifetime: 12,000 hours (with magnetic control gear)
- Color rendering index R_a: ≥ 93

Product benefits

- Excellent color rendering
- Excellent rendering of red tones
- Very good color stability
- High efficiency
- UV values significantly below the maximum permitted thresholds according to IEC 61167 thanks to UV filter

- Shop interiors, shop windows
- Museums, exhibitions
- Accent lighting
- Approved only for use in enclosed luminaires
- Outdoor applications only in suitable luminaires











Product name	GTIN (EAN)	W	lm		d [mm]	[mm]	LCL a [mm]		4	Q No.
HCI-TC 20 W/830 WDL PB 1)	4008321683007	20	1700	G8.5	15	81	52	Α	12	1
HCI-TC 35 W/830 WDL PB	4008321681997	35	3700 ²⁾	G8.5	15	81	52	A+	12	1
HCI-TC 35 W/942 NDL PB	4008321682031	35	3500 ²⁾	G8.5	15	81	52	A+	12	1
HCI-TC 70 W/830 WDL PB	4008321681799	70	7200 ²⁾	G8.5	15	81	52	A+	12	1
HCI-TC 70 W/942 NDL PB	4008321681836	70	6800 ²⁾	G8.5	15	81	52	A+	12	1

Only for operation with electronic control gear with 70...400 Hz square-wave current 2) In operation with electronic control gear with 70...400 Hz square-wave current. Operation with magnetic ballast can be less efficient

Product features

- POWERBALL® ceramic technology
- Light colors: warm white (830 WDL), neutral white (942 NDL)
- Average lifetime: 15,000 hours (in operation with ECG with 70...400 Hz square-wave current)
- Average lifetime: 12,000 hours (with magnetic control gear)
- HCI-TC 20 W only for operation with ECG with 70...400 Hz square-wave current

Product benefits

- Very high efficiency
- Good to excellent color rendering
- Very good color stability
- UV values significantly below the maximum permitted thresholds according to IEC 61167 thanks to UV filter

- Shop interiors, shop windows
- Shopping arcades
- Foyers, reception areas
- Museums, exhibitions
- Accent lighting
- Decorative lighting
- Approved only for use in enclosed luminaires
- Outdoor applications only in suitable luminaires





POWERBALL HCI®-TC Excellence Metal halide lamps with ceramic technology for enclosed luminaires







Product name	GTIN (EAN)	W	lm		d [mm]	[mm]	LCL a [mm]		4	Q No.
HCI-TC 35 W/930 WDL PB Excellence	4052899238664	35	4200 2)	G8.5	15	81	52	A+	12	1
HCI-TC 35 W/942 NDL PB Excellence 1) 3)	4052899265196	35	3800	G8.5	15	81	52	A+	12	1
HCI-TC 50 W/930 WDL PB Excellence 1)	4052899238787	50	5400	G8.5	15	81	52	A+	12	1
HCI-TC 70 W/930 WDL PB Excellence	4052899238749	70	8300 ²⁾	G8.5	15	81	52	A+	12	1
HCI-TC 70 W/942 NDL PB Excellence 1)	4052899265103	70	7700	G8.5	15	81	52	A+	12	1

Only for operation with electronic control gear with 70...400 Hz square-wave current 2) In operation with electronic control gear with 70...400 Hz square-wave current. Operation with magnetic ballast can be less efficient

3) in preparation; data preliminary

Product features

- POWERBALL® ceramic technology
- Light color: warm white (930 WDL), neutral white (942 NDL)
- Color rendering index R_a: ≥ 90
- Average lifetime: 20,000 hours (in operation with ECG with 70...400 Hz square-wave current)
- HCI-TC 35 W/942 NDL: 16,000 hours
- Average lifetime: 15,000 hours (with magnetic control gear)
- HCI-TC 50 W as well as HCI-TC 35 W/942 and HCI-TC 70 W/942 only for operation with ECG with 70...400 Hz square-wave current

Product benefits

- Very high efficiency
- Excellent color rendering
- Very long lifetime
- Very good color stability
- UV values significantly below the maximum permitted thresholds according to IEC 61167 thanks to UV filter

- Shop interiors, shop windows
- Shopping arcades
- Foyers, reception areas
- Museums, exhibitions
- Accent lighting
- Decorative lighting
- Approved only for use in enclosed luminaires
- Outdoor applications only in suitable luminaires





POWERBALL HCI®-TC Shoplight Metal halide lamps with ceramic technology for enclosed luminaires







Product name	GTIN (EAN)	W	lm		d [mm]	[mm]	LCL a [mm]		a	Q No.
HCI-TC 35 W/930 WDL PB Shoplight	4008321682017	35	31001)	G8.5	15	81	52	Α	12	1
HCI-TC 70 W/930 WDL PB Shoplight	4008321681812	70	6800 ¹⁾	G8.5	15	81	52	A+	12	1

In operation with electronic control gear with 70...400 Hz square-wave current. Operation with magnetic ballast can be less efficient

Product features

- POWERBALL® ceramic technology
- Light color: warm white (930 WDL)
- Average lifetime: 15,000 hours (in operation with ECG with 70...400 Hz square-wave current)
- Average lifetime: 12,000 hours (with magnetic control gear)
- Color rendering index R_a: ≥ 93

Product benefits

- Excellent color rendering
- Very good rendering of red tones
- Very good color stability
- High efficiency
- UV values significantly below the maximum permitted thresholds according to IEC 61167 thanks to UV filter

- Shop interiors, shop windows
- Museums, exhibitions
- Accent lighting
- Decorative lighting
- Approved only for use in enclosed luminaires
- Outdoor applications only in suitable luminaires











Product name	GTIN (EAN)	W	lm		d [mm]	[mm]	LCL a [mm]		4	No.
HCI-TS 70 W/830 WDL PB	4008321688309	70	7000 1)	RX7s	20	120	60	A+	12	1
HCI-TS 70 W/942 NDL PB	4008321688361	70	6700 ¹)	RX7s	20	120	60	A+	12	1
HCI-TS 150 W/830 WDL PB	4008321679857	150	15000 ¹)	RX7s-24	23	138	69	A+	12	1
HCI-TS 150 W/942 NDL PB	4008321679871	150	14800 1)	RX7s-24	23	138	69	A+	12	1

In operation with electronic control gear with 70...400 Hz square-wave current.
 Operation with magnetic ballast can be less efficient

Product features

- POWERBALL® ceramic technology
- Light colors: warm white (830 WDL), neutral white (942 NDL)
- Average lifetime: 15,000 hours (in operation with ECG with 70...400 Hz square-wave current)
- Average lifetime: 12,000 hours (with magnetic control gear)

Product benefits

- Very high efficiency
- Good to excellent color rendering
- Very good color stability
- UV values significantly below the maximum permitted thresholds to according IEC 61167 thanks to UV filter

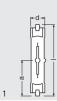
- Shopping arcades
- Foyers, reception areas
- Museums, exhibitions
- Exhibition halls and trade fairs
- Factories and workshops
- Buildings, monuments, bridges
- Approved only for use in enclosed luminaires
- Outdoor applications only in suitable luminaires





POWERBALL HCI®-TS Excellence Metal halide lamps with ceramic technology for enclosed luminaires







Product name	GTIN (EAN)	W	lm		d [mm]	[mm]	LCL a [mm]		7	Q No.
HCI-TS 70 W/930 WDL PB Excellence	4052899262737	70	79002)	RX7s	22	120	60	A+	12	1
HCI-TS 70 W/942	4052899951174	70	7300	RX7s	22	120	60	A+	12	1

Only for operation with electronic control gear with 70...400 Hz square-wave current pl no operation with electronic control gear with 70...400 Hz square-wave current. Operation with magnetic ballast can be less efficient

Product features

- POWERBALL® ceramic technology
- Light color: warm white (930 WDL)
- Color rendering index R_a: ≥ 90
- Average lifetime: 20,000 hours (in operation with ECG with 70...400 Hz square-wave current)
- Average lifetime: 15,000 hours (with magnetic control gear)

Product benefits

- Very high efficiency
- Excellent color rendering
- Very long lifetime
- Very good color stability
- UV values significantly below the maximum permitted thresholds according to IEC 61167 thanks to UV filter

- Shopping arcades
- Foyers, reception areas
- Museums, exhibitions
- Exhibition halls and trade fairs
- Factories and workshops
- Buildings, monuments, bridges
- Approved only for use in enclosed luminaires
- Outdoor applications only in suitable luminaires











Product name	GTIN (EAN)	W	lm		d [mm]	[mm]	LCL a [mm]		7	Q No.
HCI-TF 20 W/830 WDL PB 1)	4008321683045	20	1700	GU6.5	13	57	30	Α	12	1
HCI-TF 35 W/930 WDI_PB 1)	4008321683021	35	3600	GU6.5	13	57	30	A+	12	1

1) Only for operation with electronic control gear with 70...400 Hz square-wave current

Product features

- POWERBALL® ceramic technology
- Light color: warm white (830 WDL, 930 WDL)
- Average lifetime: 15,000 hours
- Only for operation with ECG with 70...400 Hz square-wave current
- Twist and Lock base

Product benefits

- High efficiency
- Good to excellent color rendering
- Very good color stability
- Easy relamping thanks to Twist and Lock base
- UV values significantly below the maximum permitted thresholds according to IEC 61167 thanks to UV filter

- Shop interiors, shop windows
- Shopping arcades
- Foyers, reception areas
- Museums, exhibitions
- Accent lighting
- Decorative lighting
- Approved only for use in enclosed luminaires
- Outdoor applications only in suitable luminaires





Metal halide lamps for open and enclosed luminaires







Product name	GTIN (EAN)	W	lm		Ø [mm]	[mm]		4	No.
HCI-E/P 35 W/830 WDL PB coated	4008321692801	35	3500	E27	54	138	A+	12	1
HCI-E/P 50 W/830 WDL PB coated	4008321338488	50	4000	E27	54	138	A	12	1
HCI-E/P 70 W/830 WDL PB coated	4008321692825	70	7200	E27	54	138	A+	12	1
HCI-E/P 100 W/830 WDL PB coated	4008321692849	100	10000	E27	54	138	A+	12	1
HCI-E/P 150 W/830 WDL PB coated	4008321692863	150	15000	E27	54	138	A+	12	1

Product features

- POWERBALL® ceramic technology
- Light color: warm white (830 WDL)
- Average lifetime: 12,000 hours
- From April 2017 on: with extended lifetime, the products remain compliant with EU Regulation 245/2009

Product benefits

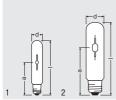
- Very high efficiency
- Simple lamp installation/replacement in open luminaires
- Good color rendering
- Very good color stability
- UV values significantly below the maximum permitted thresholds according to IEC 61167 thanks to UV filter

- Shop interiors, shop windows
- Shopping arcades
- Foyers, reception areas
- Museums, exhibitions
- Exhibition halls and trade fairs
- Streets
- Pedestrian zones, public squares
- Parks and gardens
- Suitable for use in open and enclosed luminaires
- Outdoor applications only in suitable luminaires











Product name	GTIN (EAN)	W	lm		d [mm]	[mm]	LCL a [mm]		4	Q No.
HCI-TT 35 W/830 SUPER 4Y	4052899378377	35	4200	E27	36	155	102	A+	12	1
HCI-TT 50 W/830 SUPER 4Y	4052899378353	50	6100	E27	36	156	102	A+	12	1
HCI-TT 70 W/830 SUPER 4Y	4052899378339	70	8000	E27	36	156	102	A+	12	1
HCI-TT 100 W/830 SUPER 4Y	4052899108097	100	12000	E40	47	210	132	A+	12	2
HCI-TT 150 W/830 SUPER 4Y	4052899925014	150	17300	E40	47	210	132	A+	12	2
HCI-TT 250 W/830 SUPER 4Y	4052899081826	250	32000	E40	47	226	158	A+	12	2

Product features

- White light due to POWERBALL® ceramic technology
- Light color: warm white (830 WDL)
- Extended service lifetime: 4 years (at approx.
 11 h/day)
- Very high luminous efficacy: up to 125 lm/W
- Lamp survival factor: 95 % after 16,000 hours burning time
- Average lifetime: up to 24,000 hours
- ErP-compliant according to EU Regulation 245/2009

Product benefits

- Up to 15 % higher lumen maintenance factor compared to HCI-TT standard lamps
- Up to 30 % higher luminous efficacy for lamps ≤ 100
 W (compared to NAV®-T Super 4Y/6Y)
- Good color rendering
- Operation in existing HPS installations possible, as ignition voltage of IEC 60662 is met
- Energy savings of up to 70 % when replacing inefficient mercury vapor lamps (HQL)
- Dimmable on conventional control gears and electronic control gears
- Optimum energy efficiency on POWERTRONIC® PTo 3DIM ECGs
- UV values significantly below the maximum permitted thresholds according to IEC 61167 thanks to UV filter

Areas of application

- Streets
- Outdoor lighting
- Industrial installations
- Exhibition halls and trade fairs
- Approved only for use in enclosed luminaires
- Outdoor applications only in suitable luminaires

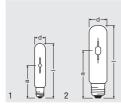
Safety advice

Where possible, use a timer igniter (switch-off time of at least 15 minutes). Otherwise, switch off the luminaire for at least 15 minutes if a brief interruption has occurred to the mains voltage supply.











Product name	GTIN (EAN)	W	lm		d [mm]	[mm]	LCL a [mm]		4	No.
HCI-TT 70 W/942 NDL PB	4052899378315	70	6850	E27	36	155	102	A+	12	1
HCI-TT 100 W/842 NDL PB	4052899184077	100	9500	E40	47	210	132	A+	12	2
HCI-TT 150 W/942 NDL PB	4008321689016	150	15600	E40	47	210	132	A+	12	2
HCI-TT 250 W/942 NDL PB	4008321688996	250	26100	E40	47	226	158	A+	12	2

Product features

- White light due to POWERBALL® ceramic technology
- Light color: neutral white (942 NDL)
- Lamp survival factor: 95 % after 12,000 hours burning time

Product benefits

- Very long lifetime
- High luminous efficacy
- Very good color rendering
- Operation in existing HPS installations possible, as ignition voltage of IEC 60662 is met
- Energy savings of up to 70 % when replacing inefficient mercury vapor lamps (HQL)
- Dimmable on conventional control gears and electronic control gears
- Optimum energy efficiency on POWERTRONIC® PTo 3DIM ECGs
- UV values significantly below the maximum permitted thresholds according to IEC 61167 thanks to UV filter

Areas of application

- Streets
- Outdoor lighting
- Industrial installations
- Exhibition halls and trade fairs
- Approved only for use in enclosed luminaires
- Outdoor applications only in suitable luminaires

Safety advice

Where possible, use a timer igniter (switch-off time of at least 15 minutes). Otherwise, switch off the luminaire for at least 15 minutes if a brief interruption has occurred to the mains voltage supply.











Product name	GTIN (EAN)	W	lm		d [mm]	[mm]	a	4	No.
HCI-ET 35 W/830 SUPER 4Y	4052899924994	35	4200	E27	71	156	A+	24	1
HCI-ET 50 W/830 SUPER 4Y	4052899108073	50	6100	E27	71	156	A+	24	1
HCI-ET 70 W/830 SUPER 4Y	4052899044753	70	7900	E27	71	156	A+	24	1

Product features

- White light due to POWERBALL® ceramic technology
- Light color: warm white (830 WDL)
- Extended service lifetime: 4 years (at approx. 11 h/day)
- Very high luminous efficacy: up to 110 lm/W
- Lamp survival factor: 95 % after 16,000 hours burning time
- Average lifetime: up to 24,000 hours
- ErP-compliant according to EU Regulation 245/2009

Product benefits

- Up to 15 % higher lumen maintenance factor compared to HCI-ET standard lamps
- Up to 30 % higher luminous efficacy for lamps
 ≤ 100 W (compared to NAV®-T Super 4Y/6Y)
- Good color rendering
- Operation in existing HPS installations possible, as ignition voltage of IEC 60662 is met
- Energy savings of up to 70 % when replacing inefficient mercury vapor lamps (HQL)
- Dimmable on conventional control gears and electronic control gears
- Optimum energy efficiency on POWERTRONIC® PTo 3DIM ECGs
- UV values significantly below the maximum permitted thresholds according to IEC 61167 thanks to UV filter

Areas of application

- Streets
- Outdoor lighting
- Industrial installations
- Exhibition halls and trade fairs
- Approved only for use in enclosed luminaires
- Outdoor applications only in suitable luminaires

Safety advice

Where possible, use a timer igniter (switch-off time of at least 15 minutes). Otherwise, switch off the luminaire for at least 15 minutes if a brief interruption has occurred to the mains voltage supply.



Metal halide lamps for open and enclosed luminaires







Product name	GTIN (EAN)	W	cd			d [mm]	[mm]		4	No.
HCI-PAR30 35 W/830 WDL PB SP	4008321970831	35	45000	10	E27	97	125	Α	6	1
HCI-PAR30 35 W/830 WDL PB FL	4008321970855	35	8000	30	E27	97	125	А	6	1
HCI-PAR30 70 W/930 WDL PB SP	4052899950900	70	60000	10	E27	97	125	A	6	1
HCI-PAR30 70 W/930 WDL PB FL	4052899950924	70	12000	30	E27	97	125	Α	6	1

Product features

- POWERBALL® ceramic technology
- Integrated reflector
- Light colors: warm white (830 WDL, 930 WDL)
- Average lifetime: 15,000 hours

Product benefits

- Very high efficiency
- Simple lamp installation/replacement in open luminaires
- Optimum emission
- Good to excellent color rendering
- Very good color stability
- UV values significantly below the maximum permitted thresholds according to IEC 61167 thanks to UV filter

- Shop interiors, shop windows
- Shopping arcades
- Museums, exhibitions
- Industry
- Parks and gardens
- Buildings, monuments, bridges
- Suitable for use in open and enclosed luminaires
- Outdoor applications only in suitable luminaires

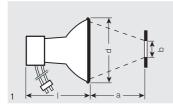




POWERSTAR HQI®-R

Metal halide lamps with quartz technology for enclosed luminaires









Product name

GTIN (EAN)

4008321691262 150





1850¹⁾











HQI-R 150 W/NDL/F0

Product features

- POWERSTAR® quartz technology
- Light color: neutral white (NDL)
- Average lifetime: 9,000 hours

Product benefits

- For compact optical systems with high efficiency
- Optimum adjustment
- Low thermal load on the light guide
- Long lifetime
- Simple relamping
- UV values significantly below the maximum permitted thresholds according to IEC 61167 thanks to UV filter

- Light guide systems
- Approved only for use in enclosed luminaires
- Outdoor applications only in suitable luminaires











Product name	GTIN (EAN)	W	lm		d [mm]	[mm]	LCL a [mm]		4	No.
HQI-T 70 W/WDL	4008321974341	70	5300	G12	25	84	56	Α	12	1
HQI-T 70 W/NDL UVS	4008321974327	70	5800	G12	25	84	56	Α	12	1
HQI-T 150 W/WDL UVS	4008321974389	150	13000	G12	25	84	56	A+	12	1
HQI-T 150 W/NDL UVS	4008321974365	150	13000	G12	25	84	56	A+	12	1

Product features

- POWERSTAR® quartz technology
- Light colors: warm white (WDL), neutral white (NDL)
- Average lifetime: 9,000 hours

Product benefits

- High efficiency
- Good to excellent color rendering
- UV values significantly below the maximum permitted thresholds according to IEC 61167 thanks to UV filter

- Shopping arcades
- Exhibition halls and trade fairs
- Factories and workshops
- Pedestrian zones, public squares
- Buildings, monuments, bridges
- Approved only for use in enclosed luminaires
- Outdoor applications only in suitable luminaires











Product name	GTIN (EAN)	W	lm		d [mm]	[mm]	LCL a [mm]		4	No.
HQI-TS 70 W/WDL	4008321678300	70	5925	RX7s	19	117	57	Α	12	1
HQI-TS 70 W/NDL	4008321678324	70	6500	RX7s	19	117	57	Α	12	1
HQI-TS 70 W/D	4008321678348	70	6200	RX7s	19	117	57	Α	12	1
HQI-TS 70 W/CD	4008321624758	70	5530	RX7s	19	117	57	Α	12	1
HQI-TS 150 W/WDL	4008321678362	150	12000	RX7s-24	23	135	66	Α	12	1
HQI-TS 150 W/NDL	4008321678386	150	12500	RX7s-24	23	135	66	Α	12	1
HQI-TS 150 W/D	4008321678409	150	13000	RX7s-24	23	135	66	A+	12	1
HQI-TS 150 W/CD	4008321624789	150	12500	RX7s-24	23	135	66	Α	12	1

Product features

- POWERSTAR® quartz technology
- Light colors: warm white (WDL), neutral white (NDL), daylight (D), cool daylight (CD)
- Average lifetime: 12,000 hours

Product benefits

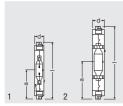
- High efficiency
- Uniform distribution of light
- Good to excellent color rendering
- Long lifetime
- Hot restrike capable
- UV values significantly below the maximum permitted thresholds according to IEC 61167 thanks to UV filter

- Shop interiors, shop windows
- Shopping arcades
- Foyers, reception areas
- Buildings, monuments, bridges
- Museums, exhibitions
- Exhibition halls and trade fairs
- Pedestrian zones, public squares
- Parks and gardens
- Approved only for use in enclosed luminaires
- Outdoor applications only in suitable luminaires











Product name	GTIN (EAN)	W	lm		d [mm]	[mm]	LCL a [mm]		4	No.
HQI-TS 250 W/WDL	4008321689177	250	22000	Fc2	25	162	81	A+	12	1
HQI-TS 250 W/NDL UVS	4008321766878	250	20000	Fc2	25	162	81	Α	12	1
HQI-TS 250 W/D UVS	4008321689139	250	21500	Fc2	25	162	81	A+	12	1
HQI-TS 400 W/NDL 1)	4008321689214	400	36000	Fc2	33	206	103	A+	12	2
HQI-TS 400 W/D 2)	4008321689191	400	35000	Fc2	33	206	103	Α	12	2

Operate only with NAV® control gear
 With NAV® control gear

Product features

- POWERSTAR® quartz technology
- Light colors: warm white (WDL), neutral white (NDL), daylight (D)

Product benefits

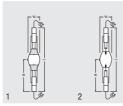
- High efficiency
- Uniform distribution of light
- Good to excellent color rendering
- Long lifetime
- Hot restrike capable
- UV values significantly below the maximum permitted thresholds according to IEC 61167 thanks to UV filter

- Foyers, reception areas
- Factory and hall lighting with low-cost installations
- Exhibition halls and trade fairs
- Sports halls and multi-purpose halls
- Pedestrian zones, public squares
- Parks and gardens
- Buildings, monuments, bridges
- Approved only for use in enclosed luminaires
- Outdoor applications only in suitable luminaires











Product name	GTIN (EAN)	W	lm		d [mm]	[mm]	LCL a [mm]		4	No.
HQI-TS 1000 W/NDL/S UVS	4008321591944	1000	90000	K12s-36	41	187	93	A+	10	1
HQI-TS 1000 W/D/S PRO	4008321525475	1000	90000	K12s-36	41	187	93	A+	10	1
HQI-TS 2000 W/NDL/S	4008321525499	2000	222000	K12s-36	41	187	93	A+	10	1
HQI-TS 2000 W/D/S	4050300271682	2000	210000	K12s-36	41	187	93	A+	10	2
HQI-TS 2000 W/D/S/HF1)	4008321338310	2000	230000	K12s-36	41	187	93	A+	10	2
HQI-TS 1000W/D/S ECG ²⁾	4052899320635	1000	117000	K12s-36	41	187	93	A+	10	2
HQI-TS 2000 W/D/S ECG 3)	4052899173743	2000	228000	K12s-36	41	187	93	A+	10	2

Product features

- POWERSTAR® quartz technology
- Light colors: neutral white (NDL), daylight (D)

Product benefits

- High efficiency
- Good to excellent color rendering
- Excellent color stability
- Small loss of luminous flux over the life of the lamp
- Hot restrike capable
- Compact dimensions for small spotlights
- Good positioning thanks to K12s base

- Sports stadiums and floodlight systems
- Sports halls and multi-purpose halls
- Airports
- Solar simulation, material testing
- Approved only for use in enclosed luminaires
- Outdoor applications only in suitable luminaires





¹⁾ Only with 12.2 A control gear 2) Operation on suitable 1200 W ECG only (Schiederwerk PVG 12-20 and ignitor KZG 12-8 or KZG 20-8) 3) Operation on suitable 2000 W ECG only (Schiederwerk PVG 12-20 and ignitor KZG 12-8 or KZG 20-8)

Long arc, no outer bulb for enclosed luminaires







Product name	GTIN (EAN)	W	lm		d [mm]	[mm]	LCL a [mm]		4	No.
HQI-TS 2000 W/N/L	4008321530660	2000	230000	K12s-36	40	274	137	A+	10	1

Product features

POWERSTAR® quartz technology

Product benefits

- Very high efficiency
- Very high luminous flux
- Long lifetime
- May be operated on conventional igniters and control gear
- Ideal for compact floodlights
- Good positioning thanks to K12s base

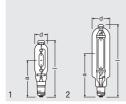
- Sports stadiums and floodlight systems
- Industrial installations
- Airports
- Docks and port facilities
- Marshaling yards, container transshipment facilities
- Approved only for use in enclosed luminaires
- Outdoor applications only in suitable luminaires





POWERSTAR HQI®-T 1000...2000 W Metal halide lamps for enclosed luminaires







Product name	GTIN (EAN)	W	Im		d [mm]	[mm]	LCL a [mm]		4	No.
HQI-T 1000 W/D	4008321527035	1000	85000	E40	76	345	220	Α	6	1
HQI-T 1000 W/N	4008321528285	1000	110000	E40	76	345	220	A+	6	1
HQI-T 2000 W/N/E SUPER	4008321979063	2000	245000	E40	100	430	265	A+	4	2
HQI-T 2000 W/N/SN SUPER 1)	4008321979087	2000	240000	E40	100	430	265	A+	4	2
HQI-T 2000 W/N 230 V 1)	4008321979100	2000	190000	E40	100	430	265	A+	4	2
HQI-T 2000 W/D	4008321526809	2000	180000	E40	100	430	265	A+	4	2
HQI-T 2000 W/N/I ²⁾	4008321665379	2000	200000	E40	100	430	265	A+	4	2
HQI-T 2000 W/D/I ²⁾	4008321527011	2000	180000	E40	100	430	265	Α	4	2

¹⁾ Lamp ignites at an ignition voltage of 0.9...1.3 kVs; lamps must not be operated with 4...5 kV igniters 2) Operation without external igniter

Product features

- POWERSTAR® quartz technology
- Light colors: neutral white (N), daylight (D)

Product benefits

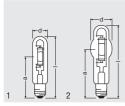
- Output of up to 2,000 W
- High efficiency
- E40 screw base for simple lamp handling
- Long lifetime
- UV values significantly below the maximum permitted thresholds according to IEC 61167 thanks to UV filter

- Factories and workshops
- Sports halls and multi-purpose halls
- Industrial installations
- Airports
- Docks and port facilities
- Marshaling yards, container transshipment facilities
- Approved only for use in enclosed luminaires
- Outdoor applications only in suitable luminaires











Product name	GTIN (EAN)	W	lm		d [mm]	[mm]	LCL a [mm]		4	No.
HQI-T 250 W/D PRO	4008321677846	250	19000	E40	46	226	150	Α	12	1
HQI-T 250 W/N/SI ¹⁾	4050300444604	250	19000	E40	57	248	160	Α	10	1
HQI-T 250 W/N PLUS 3)	4052899196919	250	22500	E40	46	248	150	Α	12	1
HQI-BT 400 W/D PRO 2)	4008321677860	400	34000	E40	62	285	175	Α	12	2
HQI-BT 400 W/N PLUS 2) 3)	4008321792341	400	40000	E40	62	273	175	A+	12	2
HQI-T 400 W/N ²⁾	4008321526786	400	40000	E40	46	273	175	A+	12	1
HQI-T 400 W/N/SI 1)	4050300376431	400	33000	E40	57	248	160	Α	10	1

¹⁾ With HOI^a control gear / Lamp ignites at an ignition voltage of 0.9...1.3 kV/s; lamps must not be operated with 4...5 kV/igniters 2) With NAI^a control gear 3) in preparation

Product features

- POWERSTAR® quartz technology
- Light colors: neutral white (N), daylight (D)

Product benefits

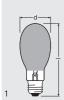
- Output of up to 400 W
- High efficiency
- Long lifetime
- E40 screw base for simple lamp handling
- UV values significantly below the maximum permitted thresholds according to IEC 61167 thanks to UV filter

- Factories and workshops
- Sports halls and multi-purpose halls
- Industrial installations
- Docks and port facilities
- Marshaling yards, container transshipment facilities
- Buildings, monuments, bridges
- Approved only for use in enclosed luminaires
- Outdoor applications only in suitable luminaires











Product name	GTIN (EAN)	W	lm		d [mm]	[mm]	B Q	4	No.	
HQI-E/P 250 W/D CO	4008321677921	250	17000	E40	91	226	Α	12	1	
HQI-E/P 400 W/D CO 1)	4008321677945	400	32000	E40	122	290	Α	12	1	

1) With NAV® control gear

Product features

- POWERSTAR® quartz technology
- Light color: daylight (D)
- Average lifetime: 9,000 hours (HQI-E/P 250 W/D)
- Average lifetime: 16,000 hours (HQI-E/P 400 W/D)

Product benefits

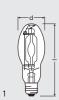
- High efficiency
- Simple lamp installation/replacement in open luminaires
- Good to excellent color rendering
- UV values significantly below the maximum permitted thresholds according to IEC 61167 thanks to UV filter

- Shopping arcades
- Conference rooms, auditoriums, libraries
- Factories and workshops
- Exhibition halls and trade fairs
- Rail stations, overground and underground
- Pedestrian zones, public squares
- Suitable for use in open and enclosed luminaires
- Outdoor applications only in suitable luminaires











Product name	GTIN (EAN)	Im		d [mm]	[mm]	LCL a [mm]		4	No.
HQI-E 70 W/WDL CL	4050300397788	5200	E27	55	141	89	Α	20	1
HQI-E 70 W/NDL CL	4050300397825	5500	E27	55	141	89	Α	20	1
HQI-E 100 W/WDL CL	4050300351537	8500	E27	55	141	89	Α	20	1
HQI-E 100 W/NDL CL	4050300345871	8400	E27	55	141	89	Α	20	1
HQI-E 150 W/WDL CL	4050300433974	12900	E27	55	141	89	A+	20	1
HQI-E 150 W/NDL CL	4050300434018	12500	E27	55	141	89	Α	20	1

Product benefits

- E27 screw base for simple lamp handling
- Different light colors

Benefits of OSRAM UV filter technology

- Reduced material stress within the luminaire
- The UV filter on the lamp complies with the requirements of IEC 61167

- Shopping arcades
- Conference rooms, auditoriums, libraries
- Factories and workshops
- Exhibition halls and trade fairs
- Pedestrian zones, public squares
- Outdoor applications only in suitable luminaires











Product name	GTIN (EAN)	W	lm		Ø d [mm]	[mm]		4	Q No.
HQI-E 70 W/WDL CO	4050300397801	70	4700	E27	55	141	Α	20	1
HQI-E 70 W/NDL CO	4050300397849	70	5100	E27	55	141	Α	20	1
HQI-E 100 W/WDL CO	4050300351551	100	7900	E27	55	141	Α	20	1
HQI-E 100 W/NDL CO	4050300345833	100	7700	E27	55	141	Α	20	1
HQI-E 150 W/WDL CO	4050300433998	150	11000	E27	55	141	Α	20	1
HQI-E 150 W/NDL CO	4050300434032	150	11000	E27	55	141	Α	20	1

Product benefits

- E27 or E40 screw base for simple lamp handling
- Different light colors

Benefits of OSRAM UV filter technology

- Reduced material load within the luminaire
- The UV filter on the lamp complies with the requirements of IEC 61167

Areas of application

- Shopping arcades
- Conference rooms, auditoriums, libraries
- Factories and workshops
- Exhibition halls and trade fairs
- Rail stations, overground and underground
- Pedestrian zones, public squares
- Outdoor applications only in suitable luminaires

Safety advice

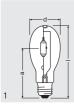
NAV® 100 W chokes and HQI® 150 W igniters are suitable for operating HQI®-E 100 W lamps.





POWERSTAR HQI®-E clear Metal halide lamps with quartz technology for enclosed luminaires







Product name	GTIN (EAN)	W	lm		d [mm]	[mm]	LCL a [mm]		4	No.
HQI-E 400 W/N CL1)	4008321526700	400	42000	E40	120	290	198	A+	12	1
43.0460 41406 4.1										

1) With NAV® control gear

Product features

- POWERSTAR® quartz technology
- Light color: neutral white (N)

Product benefits

- Long lifetime
- E40 screw base for simple lamp handling
- UV values significantly below the maximum permitted thresholds according to IEC 61167 thanks to UV filter

- Factories and workshops
- Exhibition halls and trade fairs
- Sports halls and multi-purpose halls
- Approved only for use in enclosed luminaires
- Outdoor applications only in suitable luminaires













Product name	GTIN (EAN)	W	lm		d [mm]	[mm]		4	No.
HQI-E 250 W/N/SI CO 1)	4050300444628	250	20500	E40	90	216	Α	6	1
HQI-E 250 W/D PRO	4008321677907	250	18000	E40	90	226	Α	12	1
HQI-E 250W/N PLUS 3)	4052899197527	250	22500	E40	89	220	Α	12	1
HQI-E 400 W/N/SI CO 1)	4008321302342	400	36500	E40	118	297	A+	6	1
HQI-E 400 W/N CO ²⁾	4008321526724	400	40000	E40	120	290	A+	12	1
HQI-E 400 W/D PRO 2)	4008321677884	400	34000	E40	120	290	Α	12	1
HQI-E 400W/N PLUS 2) 3)	4008321792389	400	40000	E40	120	290	A+	12	1
HQI-E 1000 W/N	4008321528261	1000	100000	E40	165	380	A+	6	2

¹⁾ Lamp ignites at an ignition voltage of 0.9...1.3 kVs; lamps must not be operated with 4...5 kV igniters 2) With NAV® control gear 3) in preparation

Product features

- POWERSTAR® quartz technology
- Light colors: neutral white (NDL), daylight (D)

Product benefits

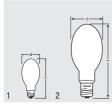
- Long lifetime
- Good to excellent color rendering
- E40 screw base for simple lamp handling
- UV values significantly below the maximum permitted thresholds according to IEC 61167 thanks to UV filter

- Factories and workshops
- Exhibition halls and trade fairs
- Sports halls and multi-purpose halls
- Approved only for use in enclosed luminaires
- Outdoor applications only in suitable luminaires











Product name	GTIN (EAN)	W	lm		d [mm]	[mm]		4	Q No.
NAV-E 50 W SUPER 6Y 1)	4052899925052	50	4000	E27	71	156	Α	24	1
NAV-E 70 W SUPER 6Y 1)	4008321843128	70	6300	E27	71	156	A+	24	1
NAV-E 100 W SUPER 6Y 1)	4008321843142	100	10400	E40	76	183	A+	12	2
NAV-E 150 W SUPER 6Y 1)	4055462154491	150	17000	E40	75	210	A+	12	2
NAV-E 250 W SUPER 6Y 1)	4052899179325	250	31600	E40	91	226	A+	12	2
NAV-E 400 W SUPER 6Y 1)	4052899179349	400	56500	E40	22	290	A++	12	2

¹⁾ Important: Before replacing NAV® standard lamps in existing installations, check that the igniters are suitable

Product features

- Lamp survival factor: 95 % after 24,000 hours burning time
- Very long average lifetime: up to 48,000 hours
- Lamp maintenance factor: ≥ 80 % after
 24,000 hours burning time (according to DIN 13201)
- Extended service lifetime: 6 years (at approx. 11 h/day)
- ErP-compliant according to EU Regulation 245/2009

Product benefits

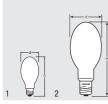
- Very long lifetime
- Very high luminous efficacy
- Up to 50 % longer lifetime than lamps of NAV® SUPER 4Y® family
- Very good luminous flux maintenance throughout the life of the lamp
- Energy savings of up to 50 % when replacing inefficient mercury vapor lamps (HQL)
- Optimum energy efficiency on POWERTRONIC® PTo 3DIM ECGs
- Dimmable on conventional control gears and electronic control gears

- Streets
- Outdoor lighting
- Industrial installations
- Suitable for use in open and enclosed luminaires
- Outdoor applications only in suitable luminaires











Product name	GTIN (EAN)	W	lm		d [mm]	[mm]	B 4	4	No.
NAV-E 50 W SUPER 4Y 1)	4008321356024	50	4000	E27	71	156	Α	24	1
NAV-E 70 W SUPER 4Y 1)	4008321356048	70	6600	E27	71	156	A+	24	1
NAV-E 100 W SUPER 4Y 1)	4050300015774	100	10400	E40	76	183	A+	12	2
NAV-E 150 W SUPER 4Y 1)	4052899418226	150	17000	E40	75	210	A+	12	2
NAV-E 250 W SUPER 4Y 1)	4050300024387	250	31600	E40	91	226	A+	12	2
NAV-E 400 W SUPER 4Y 1)	4050300024394	400	56500	E40	122	290	A++	12	2

1) Important: Before replacing NAV® standard lamps in existing installations, check that the igniters are suitable

Product features

- Lamp survival factor: 95 % after 16,000 hours burning time
- Average lifetime: up to 32,000 hours
- Lamp maintenance factor: ≥ 80 % after 16,000 hours burning time (according to DIN 13201)
- ErP-compliant according to EU Regulation 245/2009
- Service lifetime: 4 years (at approx. 11 h/day)

Product benefits

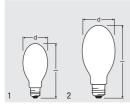
- Long lifetime
- Very high luminous efficacy
- Very good luminous flux maintenance throughout the life of the lamp
- Energy savings of up to 50 % when replacing inefficient mercury vapor lamps (HQL)
- Optimum energy efficiency on POWERTRONIC® PTo 3DIM FCGs
- Dimmable on conventional control gears and electronic control gears

- Streets
- Outdoor lighting
- Industrial installations
- Suitable for use in open and enclosed luminaires
- Outdoor applications only in suitable luminaires











Product name	GTIN (EAN)	W	Im		d [mm]	[mm]		4	No.
NAV-E 50 W/E E27 1)	4050300015750	50	3600	E27	71	156	Α	24	1
NAV-E 70 W/E E27 1)	4050300015767	70	5900	E27	71	156	Α	24	1
NAV-E 1000 W E40 1)	4050300015644	1000	130000	E40	165	355	A+	6	2

¹⁾ ErP-compliant according to EU Regulation 245/2009

Product features

- Service lifetime: 3 years (at approx. 11 h/day)
- Average lifetime: up to 24,000 hours

Product benefits

- High luminous efficacy

- Streets
- Outdoor lighting
- Industrial installations
- Suitable for use in open and enclosed luminaires
- Outdoor applications only in suitable luminaires





High-pressure sodium vapor lamps with internal igniter







Product name	GTIN (EAN)	W	lm		Ø [mm]	[mm]	a	4	No.
NAV-E 50 W/I E27 1)	4050300015583	50	3600	E27	71	156	Α	24	1
NAV-E 70 W/I E27 1)	4050300015590	70	5900	E27	71	156	Α	24	1

Operate only with NAV® control gear.
 No igniter required

Product features

- Service lifetime: 3 years (at approx. 11 h/day)
- Average lifetime: up to 24,000 hours
- ErP-compliant according to EU Regulation 245/2009

Product benefits

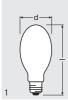
- High luminous efficacy

- Streets
- Outdoor lighting
- Industrial installations
- Suitable for use in open and enclosed luminaires
- Outdoor applications only in suitable luminaires











Product name	GTIN (EAN)	W	lm		d [mm]	[mm]	B 4	4	₩ No.
NAV-E 68 W E27 1)	4008321345462	68	5600	E27	71	156	Α	24	1

1) ErP-compliant according to EU Regulation 245/2009

Product benefits

 No modifications to existing luminaire components required

Areas of application

- Streets
- Outdoor lighting
- Industrial installations
- Luminaires that use HQL® 80 W mercury vapor lamps
- Suitable for use in open and enclosed luminaires
- Outdoor applications only in suitable luminaires

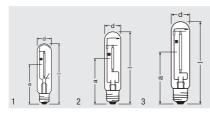
Safety advice

Control gear must be suitable for the higher operating current of the NAV® Plug-in lamps. The maximum permissible winding temperature as defined in VDE and IEC specifications must not be exceeded. In case of doubt, consult the manufacturer of the luminaire or control gear.











Product name	GTIN (EAN)	W	lm		d [mm]	[mm]	LCL a [mm]		3	No.
NAV-T 50 W SUPER 6Y 1)	4052899415393	50	4200	E27	36	156	104	Α	12	1
NAV-T 70 W SUPER 6Y 1)	4052899415430	70	6600	E27	36	156	104	A+	12	1
NAV-T 100 W SUPER 6Y 1)	4008321843081	100	10700	E40	47	210	132	A+	12	2
NAV-T 150 W SUPER 6Y 1)	4008321843104	150	17500	E40	47	210	132	A+	12	3
NAV-T 250 W SUPER 6Y 1)	4052899047129	250	33200	E40	47	257	158	A+	12	3
NAV-T 400 W SUPER 6Y 1)	4052899047143	400	56500	E40	47	285	175	A++	12	3
NAV-T 600 W SUPER 6Y 1)	4052899095878	600	90000	E40	47	285	175	A++	12	3

¹⁾ Important: Before replacing NAV® standard lamps in existing installations, check that the igniters are suitable

Product features

- Lamp survival factor: 95 % after 24,000 hours burning time
- Very long average lifetime: up to 48,000 hours
- Lamp maintenance factor: ≥ 80 % after 24,000 hours burning time (according to DIN 13201)
- 24,000 hours burning time (according to DIN 1320Extended service lifetime: 6 years (at approx.
- 11 h/day)ErP-compliant according to EU Regulation 245/2009

Product benefits

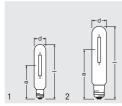
- Very long lifetime
- Very high luminous efficacy
- Up to 50 % longer lifetime than lamps of NAV® SUPER 4Y® family
- Very good luminous flux maintenance throughout the life of the lamp
- Energy savings of up to 50 % when replacing inefficient mercury vapor lamps (HQL)
- Optimum energy efficiency on POWERTRONIC® PTo 3DIM ECGs
- Dimmable on conventional control gears and electronic control gears

- Streets
- Outdoor lighting
- Industrial installations
- Suitable for use in open and enclosed luminaires
- Outdoor applications only in suitable luminaires











Product name	GTIN (EAN)	W	lm		d [mm]	[mm]	LCL a [mm]		4	No.
NAV-T 50 W SUPER 4Y 1)	4052899415379	50	4200	E27	36	156	104	Α	12	1
NAV-T 70 W SUPER 4Y 1)	4052899415416	70	6600	E27	36	156	104	A+	12	1
NAV-T 100 W SUPER 4Y 1)	4050300015743	100	10700	E40	47	210	132	A+	12	2
NAV-T 150 W SUPER 4Y 1)	4050300024400	150	17500	E40	47	210	132	A+	12	2
NAV-T 250 W SUPER 4Y 1)	4050300024417	250	33200	E40	47	257	158	A+	12	2
NAV-T 400 W SUPER 4Y 1)	4050300281179	400	56500	E40	47	285	175	A++	12	2
NAV-T 600 W SUPER 4Y 1)	4050300275772	600	90000	E40	47	285	175	A++	12	2

¹⁾ Important: Before replacing NAV® standard lamps in existing installations, check that the igniters are suitable

Product features

- Lamp survival factor: 95 % after 16,000 hours burning time
- Average lifetime: up to 32,000 hours
- Lamp maintenance factor: ≥ 80 % after
 16,000 hours burning time (according to DIN 13201)
- Service lifetime: 4 years (at approx. 11 h/day)
- ErP-compliant according to EU Regulation 245/2009

Product benefits

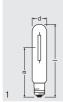
- Long lifetime
- Very high luminous efficacy
- Very good luminous flux maintenance throughout the life of the lamp
- Energy savings of up to 50 % when replacing inefficient mercury vapor lamps (HQL)
- Optimum energy efficiency on POWERTRONIC® PTo 3DIM ECGs
- Dimmable on conventional control gears and electronic control gears

- Streets
- Outdoor lighting
- Industrial installations
- Suitable for use in open and enclosed luminaires
- Outdoor applications only in suitable luminaires











Product name	GTIN (EAN)	W	lm		d [mm]	[mm]	LCL a [mm]		a	No.
NAV-T 1000 W E40 1)	4050300251417	1000	130000	E40	66	360	240	A++	12	1

1) ErP-compliant according to EU Regulation 245/2009

Product features

- Service lifetime: 3 years (at approx. 11 h/day)
- Average lifetime: up to 20,000 hours

Product benefits

- High luminous efficacy

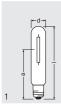
- Streets
- Outdoor lighting
- Industrial installations
- Suitable for use in open and enclosed luminaires
- Outdoor applications only in suitable luminaires





High-pressure sodium vapor lamps with internal igniter







Product name	GTIN (EAN)	W	Im		d [mm]	[mm]	LCL a [mm]		4	No.
NAV-T 1000 W/I 400 V E40 1)	4050300287171	1000	140000	E40	65	390	236	A++	12	1

1) No igniter required

Product features

- ErP-compliant according to EU Regulation 245/2009
- Service lifetime: 3 years (at approx. 11 h/day)
- Average lifetime: up to 20,000 hours

Product benefits

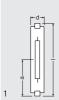
- High luminous efficacy

- Streets
- Outdoor lighting
- Industrial installations
- Suitable for use in open and enclosed luminaires
- Outdoor applications only in suitable luminaires











Product name	GTIN (EAN)	W	lm		d [mm]	[mm]	LCL a [mm]		4	No.
NAV-TS 70 W SUPER 4Y	4050300024301	70	6600	RX7s	20	120	60	A+	12	1
NAV-TS 150 W SUPER 4Y	4050300281667	150	15000	RX7s-24	23	138	69	A+	12	1

Product features

- Lamp survival factor: 95 % after 16,000 hours burning time
- ErP-compliant according to EU Regulation 245/2009

Product benefits

- Long lifetime
- Very high luminous efficacy
- Very good luminous flux maintenance throughout the life of the lamp
- Optimum energy efficiency on POWERTRONIC® PTo 3DIM ECGs
- Dimmable on conventional control gears and electronic control gears

- Industrial installations
- Car parks, courtyards
- Buildings, monuments, bridges
- Suitable for use in open and enclosed luminaires
- Outdoor applications only in suitable luminaires











Product name	GTIN (EAN)	W	lm		d [mm]	[mm]	LCL a [mm]		4	No.
NAV-TS 250 W FC2	4050300015705	250	28000	Fc2	23	206	103	A+	12	1
NAV-TS 400 W FC2	4050300015712	400	49000	Fc2	23	206	103	A+	12	1

Product features

- Lamp survival factor: 95 % after 12,000 hours burning time
- ErP-compliant according to EU Regulation 245/2009

Product benefits

- High luminous efficacy

- Industrial installations
- Car parks, courtyards
- Buildings, monuments, bridges
- Suitable for use in open and enclosed luminaires
- Outdoor applications only in suitable luminaires











Product name	GTIN (EAN)	W		₩ /w		d [mm]	[mm]	LCL a [mm]	4	No.
PLANTASTAR 250 W E40	4008321240620	250	420	1.6	E40	47	257	158	12	1
PLANTASTAR 400 W E40	4050300620084	400	725	1.7	E40	47	285	175	12	1
PLANTASTAR 600 W 400 V E40	4008321284303	600	1150	1.8	E40	47	285	175	12	1
PLANTASTAR 600 W 230 V E40	4050300620107	600	1100	1.73	E40	47	285	175	12	1

Product features

- Average lifetime: 12,000 hours
- Provides light for the photosynthesis in plants
- Photon flux: > 90 % after 12,000 hours
- High-pressure sodium vapor lamp especially for greenhouse lighting

Product benefits

- Shorter production times
- Control over blossoming

- Greenhouses
- Suitable for growth of fruit due to emission of photosynthesis-optimized light
- Application only in suitable luminaires











Product name	GTIN (EAN)	W	**	₩ /w		d [mm]	LCL a [mm]	4	No.
PLANTASTAR 1000 W 1)	4008321530356	1000	1900	1.9	K12x30s	38	195	6	1
PLANTASTAR 1000 W PLUS ²⁾	4052899351998	1000	1980	1.98	K12x30s	38	195	6	1

Operation on high-frequency ECG only
 Operation on high-frequency ECG only / In preparation

Product features

- Lifetime (B10): up to 10,000 hours
- Provides light for the photosynthesis in plants
- Photon flux: 90 % after 10,000 hours
- High-pressure sodium vapor lamp especially for greenhouse lighting

Product benefits

- Shorter production times
- Control over blossoming

- Greenhouses
- Suitable for growth of fruit due to emission of photosynthesis-optimized light
- Application only in suitable luminaires





POWERBALL HCI®-T

Product name	Α	W_{κ}	≠ KK	Circuit diagram	lm	lm/W	Ra	K	5)
HCI-T 35 W/830 WDL PB	0.52	39.00 1)	6 ²⁾	2/3	3700 ³⁾	95 ³⁾	85	3000	Any
HCI-T 35 W/942 NDL PB	0.53	39.001)	6 ²⁾	2/3	3400 ³⁾	87 ³⁾	91	4200	Any
HCI-T 70 W/830 WDL PB	0.96	73.00 ¹⁾	12 ²⁾	2/3	7400 ³⁾	101 ³⁾	89	3000	Any
HCI-T 70 W/942 NDL PB	0.99	73.00 ¹⁾	12 ²⁾	2/3	6800 ³⁾	93 ³⁾	95	4200	Any
HCI-T 100 W/830 WDL PB	1.22	100.00 ¹⁾	12 ²⁾	2/3	11300 ³⁾	103 ³⁾	86	3000	Any
HCI-T 100 W/942 NDL PB	1.23	100.001)	12 ²⁾	2/3	10500 ³⁾	108 ³⁾	95	4200	Any
HCI-T 150 W/830 WDL PB	1.80	147.00 1)	20 2)	2/3	15100 ³⁾	103 ³⁾	89	3000	Any
HCI-T 150 W/942 NDL PB	1.85	147.00 ¹⁾	20 2)	2/3	14700 ³⁾	100 ³⁾	95	4200	Any

¹⁾ In operation with electronic control gear with 70...400 Hz square-wave current

POWERBALL HCI®-T Excellence

Product name	Α	W _K	÷ ĸĸ	Circuit diagram	lm	Im/W	Ra	K	7)
HCI-T 35 W/930 WDL PB Excellence	0.45	39.00 5)	62)	2/3	4200 ³⁾	1084)	90	3000	Any
HCI-T 35 W/942 NDL PB Excellence 1) 8)	0.50	39.00	_ 2)	3	3800	97	93	4200	Any
HCI-T 50 W/930 WDL PB Excellence 1)	0.56	50.00	_ 2)	3	5500	110	90	3000	Any
HCI-T 70 W/930 WDL PB Excellence	0.87	73.00 5)	12 ²⁾	2/3	8500 ³⁾	116 ⁴⁾	90	3000	Any
HCI-T 70 W/942 NDI PB Excellence 1)	0.87	73.00	_ 2)	3	7800	107	93	4200	Anv

POWERBALL HCI®-T Shoplight

Product name	Α	W_{κ}	≠ KK	Circuit diagram	lm	lm/W	Ra	K	5)
HCI-T 35 W/930 WDL PB Shoplight	0.52	39.00 1)	62)	2/3	31003)	793)	93	3000	Any
HCI-T 70 W/930 WDL PB Shoplight	0.98	73.00 1)	12 ²⁾	2/3	6800 ³⁾	93 ³⁾	93	3000	Any

¹⁾ In operation with electronic control gear with 70...400 Hz square-wave current

POWERBALL HCI®-TC

Product name	Α	W _K	≠ KK	Circuit diagram	Im	lm/w	Ra	K	7)
HCI-TC 20 W/830 WDL PB 1)	0.23	20.00	- 3)	3	1700	85	83	3000	Any
HCI-TC 35 W/830 WDL PB	0.52	39.00 ²⁾	6 4)	2/3	3700 ⁵⁾	95 ⁵⁾	85	3000	Any
HCI-TC 35 W/942 NDL PB	0.53	39.00 ²⁾	6 4)	2/3	3500 5)	90 5)	90	4200	Any
HCI-TC 70 W/830 WDL PB	0.95	73.00 ²⁾	124)	2/3	7200 5)	99 5)	89	3000	Any
HCI-TC 70 W/942 NDI PB	1 00	73 00 2)	124)	2/3	6800 ⁵⁾	935)	96	4200	Anv

¹⁾ Only for operation with electronic control gear with 70... 400 Hz square-wave current 2) In operation with electronic control gear with 70... 400 Hz square-wave current 3) For operation on electronic control gear no compensation capacitor necessary 4) At rated voltage and cost $\wp \ge 0.9$

²⁾ At rated voltage and cos φ ≥ 0,9
3) In operation with electronic control gear with 70...400 Hz square-wave current. Operation with magnetic ballast can be less efficient

Circuit diagrams, see page 10.53
 See operating instructions: "Photometric and electrical data"

¹⁾ Only for operation with electronic control gear with 70... 400 Hz square-wave current 2) At rated voltage and cos $\gamma \geq 0.9$ 3 for operation on electronic control gear no compensation capacitor necessary 4) in operation with electronic control gear with 70... 400 Hz square-wave current. Operation with magnetic ballistic can be less efficient.

⁵⁾ In operation with electronic control gear with 70...400 Hz square-wave current. 6) Circuit diagrams, see page 10.53 '7) See operating instructions: "Photometric and electrical data" 8) In preparation; data preliminary

Circuit diagrams, see page 10.53
 See operating instructions: "Photometric and electrical data"

⁵⁾ In operation with electronic control gear with 70...400 Hz square-wave current. Operation with magnetic ballast can be less efficient 5) Circuit diagrams, see page 10.53 7) See operating instructions: "Photometric and electrical data"

Product name	Α	W_{κ}	≠ ĸĸ	Circuit 6) diagram	lm	lm/W	Ra	K	7)
HCI-TC 35 W/930 WDL PB Excellence	0.45	39.005)	6 ²⁾	2/3	42004)	1084)	90	3000	Any
HCI-TC 35 W/942 NDL PB Excellence 1) 8)	0.50	39.00	_ 3)	3	3800	97	93	4200	Any
HCI-TC 50 W/930 WDL PB Excellence 1)	0.56	50.00	_ 3)	3	5400	108	90	3000	Any
HCI-TC 70 W/930 WDL PB Excellence	0.85	73.00 5)	12 ²⁾	2/3	8300 4)	114 ⁴⁾	90	3000	Any
HCI-TC 70 W/942 NDL PB Excellence 1)	0.87	73.00	_ 3)	3	7700	105	93	4200	Any

¹⁾ In operation with electronic control gear with 70...400 Hz square-wave current

POWERBALL HCI®-TC Shoplight

Product name	Α	W_{κ}	≑ KK	Circuit diagram	lm	lm/W	Ra	K	5)
HCI-TC 35 W/930 WDL PB Shoplight	0.53	39.001)	62)	2/3	31003)	79 ³⁾	93	3000	Any
HCI-TC 70 W/930 WDL PB Shoplight	0.97	73.001)	12 ²⁾	2/3	6800 ³⁾	933)	94	3000	Any

POWERBALL HCI®-TS

Product name	Α	W_{κ}	≠ KK	Circuit diagram	lm	lm/W	Ra	K	5)
HCI-TS 70 W/830 WDL PB	0.95	73.00 ¹⁾	122)	2/3	7000 ³⁾	96 ³⁾	88	3000	p45
HCI-TS 70 W/942 NDL PB	0.94	73.00 1)	12 ²⁾	2/3	6700 ³⁾	92 ³⁾	94	4200	p45
HCI-TS 150 W/830 WDL PB	1.77	147.00 ¹⁾	202)	2/3	15000 ³⁾	102³)	89	3000	p45
HCI-TS 150 W/942 NDL PB	1.80	147.00 1)	202)	2/3	14800 ³⁾	101 ³⁾	96	4200	p45

¹⁾ In operation with electronic control gear with 70...400 Hz square-wave current 2) At rated voltage and cos $\phi_2 \ge 0.9$ 3) In operation with electronic control gear with 70...400 Hz square-wave current.

POWERBALL HCI®-TS Excellence

Product name	Α	W_{κ}	≠ ĸĸ	Circuit 6) diagram	lm	lm/w	Ra	K	7)
HCI-TS 70 W/930 WDL PB Excellence	0.95	73.002)	12 ³⁾	2/3	7900 ⁵⁾	108	90	3000	p45
HCI-TS 70 W/942 NDL PB Excellence 1)	0.83	73 00	4)	3	7300	100	93	4200	n45

¹⁾ Only for operation with electronic control gear with 70...400 Hz square-wave current 2) in operation with electronic control gear with 70...400 Hz square-wave current 3) At rated voltage and cos $\phi \geq 0.9$ 3 At rated voltage and cos $\phi \geq 0.9$ 4) For operation on electronic control gear no compensation capacitor necessary

POWERBALL HCI®-TF

Product name	Α	W_{κ}	≠ ĸĸ	Circuit diagram	lm	Im/W	Ra	K	4)	
HCI-TF 20 W/830 WDL PB 1)	0.20	20.00	- 2)	3	1700	85	89	3000	Any	
HCI-TF 35 W/930 WDL PB 1)	0.40	39.00	_ 2)	3	3600	92	90	3000	Any	

¹⁾ Only for operation with electronic control gear with 70...400 Hz square-wave current 2) For operation on electronic control gear no compensation capacitor necessary

in operation with electronic control gear with 70...400 Hz square-wave current.
 It rated voltage and osc p = 0.9 gar no compensation capacitor necessary.
 For operation on electronic control gear with 70...400 Hz square-wave current. Operation with magnetic ballast can be less efficient.

⁵⁾ In operation with low-frequency square wave electronic ballast, 70...400 Hz. 6) Circuit diagrams, see page 10.53 7) See operating instructions: "Photometric and electrical data" 8) in preparation; data preliminary

¹⁾ in operation with electronic control gear with 70...400 Hz square-wave current 2) At rated voltage and cos $\phi \geq 0.9$ 3) in operation with electronic control gear with 70...400 Hz square-wave current. Operation with magnetic ballast can be less efficient

Circuit diagrams, see page 10.53
 See operating instructions: "Photometric and electrical data"

Operation with magnetic ballast can be less efficient

Circuit diagrams, see page 10.53
 See operating instructions: "Photometric and electrical data"

⁵⁾ In operation with electronic control gear with 70... 400 Hz square-wave current. Operation with magnetic ballast can be less efficient 6) Circuit diagrams, see page 10.53 7) See operating instructions: "Photometric and electrical data"

Circuit diagrams, see page 10.53
 See operating instructions: "Photometric and electrical data"

Product name	Α	W_{κ}	≠ KK	Circuit diagram	lm	lm/W	Ra	K	3)
HCI-E/P 35 W/830 WDL PB coated	0.50	38.00	6 ¹⁾	2/3	3500	92	84	3150	Any
HCI-E/P 50 W/830 WDL PB coated	0.76	53.00	10 ¹⁾	2/3	4000	75	85	3000	Any
HCI-E/P 70 W/830 WDL PB coated	0.98	73.00	12 ¹⁾	2/3	7200	99	88	3000	Any
HCI-E/P 100 W/830 WDL PB coated	1.00	97.00	12 ¹⁾	2/3	10000	103	85	2900	Any
HCI-E/P 150 W/830 WDL PB coated	1.80	147.00	201)	2/3	15000	102	88	3000	Any

At rated voltage and cos φ ≥ 0,9
 Circuit diagrams, see page 10.53

POWERBALL HCI®-TT SUPER 4Y

Product name	Α	W_{κ}	≑ KK	Circuit diagram	lm	lm/w	Ra	K	3)
HCI-TT 35 W/830 SUPER 4Y	0.50	39.70	6 ¹⁾	2/3	4200	105	≥80	3200	Any
HCI-TT 50 W/830 SUPER 4Y	0.75	56.00	10 ¹⁾	2/3	6100	109	≥80	3000	Any
HCI-TT 70 W/830 SUPER 4Y	1.00	75.00	12 ¹⁾	2/3	8000	107	≥80	3000	Any
HCI-TT 100 W/830 SUPER 4Y	1.20	100.00	12 ¹⁾	2/3	12000	120	≥80	3000	Any
HCI-TT 150 W/830 SUPER 4Y	1.80	148.00	201)	2/3	17300	117	≥80	3000	Any
HCI-TT 250 W/830 SUPER 4Y	3.00	256.00	32 ¹⁾	2/3	32000	125	≥80	3000	Any

¹⁾ At rated voltage and cos φ ≥ 0,9 2) Circuit diagrams, see page 10.53

POWERBALL HCI®-TT

Product name	Α	W_{κ}	≑ ĸĸ	Circuit diagram	lm	lm/W	Ra	K	(a)	
HCI-TT 70 W/942 NDL PB	0.93	75.00	121)	2/3	6850	91	≥90	3880	Any	
HCI-TT 100 W/842 NDL PB	1.18	98.00	12 ¹⁾	2/3	9500	97	≥80	4200	Any	
HCI-TT 150 W/942 NDL PB	1.80	146.00	201)	2/3	15600	107	≥90	4090	Any	
HCI-TT 250 W/942 NDL PB	2.80	261.00	32 ¹⁾	2/3	26100	100	≥90	4240	Any	Т

At rated voltage and cos φ ≥ 0,9
 Circuit diagrams, see page 10.53

POWERBALL HCI®-ET SUPER 4Y

Product name	Α	W_{κ}	≠ KK	Circuit diagram	lm	lm/W	Ra	K	3)
HCI-ET 35 W/830 SUPER 4Y	0.45	40.00	61)	2/3	4200	105	≥80	3000	Any
HCI-ET 50 W/830 SUPER 4Y	0.75	56.00	10 ¹⁾	2/3	6100	109	≥80	3000	Any
HCI-ET 70 W/830 SUPER 4Y	0.95	74.00	12 ¹⁾	2/3	7900	107	≥80	3000	Any

¹⁾ At rated voltage and cos φ ≥ 0,9 2) Circuit diagrams, see page 10.53

POWERBALL HCI®-PAR30

Product name	Α	W_{κ}	≠ ĸĸ	Circuit diagram	cd	Ra	K	3)
HCI-PAR30 35 W/830 WDL PB SP	0.53	39.00	6 1)	2/3	45000	85	3000	Any
HCI-PAR30 35 W/830 WDL PB FL	0.53	39.00	6 1)	2/3	8000	85	3000	Any
HCI-PAR30 70 W/930 WDL PB SP	0.98	72.00	12¹)	2/3	60000	90	3000	Any
HCI-PAR30 70 W/930 WDL PB FL	0.98	72.00	12 ¹⁾	2/3	12000	90	3000	Any

¹⁾ At rated voltage and cos φ ≥ 0,9 2) Circuit diagrams, see page 10.53

³⁾ See operating instructions: "Photometric and electrical data"

Product name	Α	W_{κ}	≠ ĸĸ	Circuit diagram	cd	Ra	K	3)
HQI-R 150 W/NDL/F0	1.80	150.00	201)	2/3	1100	85	4200	p15

¹⁾ At rated voltage and cos $\phi \geq 0.9$ 2) Circuit diagrams, see page 10.53

POWERSTAR HQI®-T G12

Product name	Α	W_{κ}	≑ KK	Circuit 3) diagram	lm	lm/W	Ra	K	4)
HQI-T 70 W/WDL	0.95	75.00	12 ¹⁾	2/3	5300	71	73	3075	Any 2)
HQI-T 70 W/NDL UVS	0.90	73.00	12¹)	2/3	5800	77	80	4200	Any 2)
HQI-T 150 W/WDL UVS	1.80	150.00	201)	2/3	13000	87	77	3000	Any 2)
HQI-T 150 W/NDL UVS	1.80	150.00	201)	2/3	13000	87	85	4200	Any 2)

POWERSTAR HQI®-TS Excellence

Product name	Α	W_{κ}	≠ KK	Circuit diagram	lm	lm/W	Ra	K	3)
HQI-TS 70 W/WDL	0.95	78.00	121)	2/3	5925	76	67	3300	p45
HQI-TS 70 W/NDL	0.95	78.00	12 ¹⁾	2/3	6500	83	78	4200	p45
HQI-TS 70 W/D	0.95	78.00	12 1)	2/3	6200	75	75	5350	p45
HQI-TS 70 W/CD	1.00	75.00	12 1)	2/3	5530	74	76	6500	p45
HQI-TS 150 W/WDL	1.80	150.00	20 1)	2/3	12000	80	70	3100	p45
HQI-TS 150 W/NDL	1.80	150.00	20 1)	2/3	12500	83	80	4200	p45
HQI-TS 150 W/D	1.80	150.00	20 1)	2/3	13000	86	81	5450	p45
HQI-TS 150 W/CD	1.80	150.00	20 1)	2/3	12500	83	81	6500	p45

At rated voltage and cos φ ≥ 0,9
 Circuit diagrams, see page 10.53

POWERSTAR HQI®-TS

Product name	Α	W_{κ}	≠ KK	Circuit diagram	lm	lm/w	Ra	K	5)
HQI-TS 250 W/WDL	2.80	250.00	323)	2	22000	88	80	3200	p45
HQI-TS 250 W/NDL UVS	3.00	250.00	32 ³⁾	2	20000	82	88	4200	p45
HQI-TS 250 W/D UVS	3.00	250.00	32 ³⁾	2	21500	82	93	5500	p45
HQI-TS 400 W/NDL ¹⁾	4.10	410.00	45 ³⁾	2	36000	90	85	4200	p45
HQI-TS 400 W/D 2)	4.00	400.00	45 ³⁾	2	35000	90	93	5500	p45

¹⁾ Operate only with NAV® control gear 2) With NAV® control gear 3) At rated voltage and cos $\phi \geq 0.9$

POWERSTAR HQI®-TS

Product name	Α	W_{κ}	≑ KK	Circuit diagram	lm	Im/W	Ra	K	6)
HQI-TS 1000 W/NDL/S UVS	9.70	1000.00	85 4)	2	90000	90	85	4400	p15
HQI-TS 1000 W/D/S PRO	9.60	1000.00	85 ⁴⁾	2	90000	90	85	6100	p15
HQI-TS 2000 W/NDL/S	11.30	1930.00	60 4)	2	222000	115	90	4650	p15
HQI-TS 2000 W/D/S	11.30	1950.00	60 4)	2	210000	108	83	6100	p15
HQI-TS 2000 W/D/S/HF 1)	12.20	2060.00	70 4)	2	230000	112	83	6200	p15
HQI-TS 1000 W/D/S ECG	9.30	1200.00		3	117000	98	90	5900	p15
HQI-TS 2000 W/D/S ECG 3)	11.20	2080.00		3	228000	110	85	6300	p15

³⁾ See operating instructions: "Photometric and electrical data"

¹⁾ At rated voltage and cos $\phi \ge 0.9$ 2) Burning position. In horizontal burning position of lamp, base pins must be positioned in such a way that they form a horizontal plane Circuit diagrams, see page 10.53
 See operating instructions: "Photometric and electrical data"

³⁾ See operating instructions: "Photometric and electrical data"

Circuit diagrams, see page 10.53
 See operating instructions: "Photometric and electrical data"

¹⁾ Only with 1.2.2 A control gear
2) Operation on suitable 1200 W ECG only (Schiederwerk PVG 12-20 and ignitor KZG 12-8 or KZG 20-8)
3) Operation on suitable 2000 W ECG only (Schiederwerk PVG 12-20 and ignitor KZG 12-8 or KZG 20-8)
6) See operating instructions: "Photometric and electrical data"

Product name	Α	W_{κ}	≠ ĸĸ	Circuit diagram	lm	lm/W	Ra	K	3)
HQI-TS 2000 W/N/L	10.40	2150.00	60 ¹⁾	2	230000	107	65	4100	p15

¹⁾ At rated voltage and cos φ ≥ 0,9 2) Circuit diagrams, see page 10.53

POWERSTAR HQI®-T 1000...2000 W

Product name	Α	W_{κ}	≑ ĸĸ	Circuit diagram	lm	lm/W	Ra	K	5)
HQI-T 1000 W/D	8.60	1000.00	85 ³⁾	2	85000	86	81	7250	p30
HQI-T 1000 W/N	9.00	1050.00	85 ³⁾	2	110000	104	64	3350	p30
HQI-T 2000 W/N/E SUPER	9.60	1980.00	37 ³⁾	2	245000	110	63	4550	p60
HQI-T 2000 W/N/SN SUPER 1)	9.90	2030.00	37 ³⁾	2	240000	96	63	4550	p60
HQI-T 2000 W/N 230 V 1)	18.80	2040.00	125 ³⁾	2	190000	93	60	4150	p30
HQI-T 2000 W/D	10.30	2100.00	85 ³⁾	2	180000	86	80	7250	p30
HQI-T 2000 W/N/I ²⁾	8.90	1950.00	37 ³⁾	1	200000	103	60	4300	p30
HQI-T 2000 W/D/I ²⁾	10.10	2110.00	60 ³⁾	1	180000	88	83	7450	p30

¹⁾ Lamp ignites at an ignition voltage of 0.9...1.3 kVs; lamps must not be operated with $4\dots 5$ kV igniters 2) Operation without external igniter

POWERSTAR HQI®-T

Product name	Α	W_{κ}	≠ KK	Circuit diagram	lm	lm/W	Ra	K	7)
HQI-T 250 W/D PRO	3.00	250.00	323)	2	19000	76	92	5500	Any 4)
HQI-T 250 W/N/SI 1)	2.10	250.00	32 ³⁾	2	19000	76	65	4500	Any
HQI-T 250 W/N PLUS 5)	2.60	270.00	32	2	22500	83	65	3800	p45
HQI-BT 400 W/D PRO 2)	4.00	420.00	45 ³⁾	2	34000	81	92	5500	Any
HQI-BT 400 W/N PLUS 2) 5)	4.00	420.00	45	2	40000	95	65	3800	p45
HQI-T 400 W/N ²⁾	3.90	448.00	45 3)	2	40000	90	62	3700	p45
HQI-T 400 W/N/SI ¹⁾	3.42	400.00	45 ³⁾	2	33000	82	65	4100	Any

¹⁾ With HOI® control gear / Lamp ignites at an ignition voltage of 0.9...1.3 kVs; lamps must not be operated with 4...5 kV igniters 2) With NAV® control gear 3) At rated voltage and $\cos \phi \geq 0.9$

POWERSTAR HQI®-E/P coated

Product name	Α	W_{κ}	≠ KK	Circuit 3) diagram	lm	lm/w	Ra	K	4)
HQI-E/P 250 W/D CO	3.00	250.00	32 2)	2	17000	68	90	5300	Any
HQI-E/P 400 W/D CO 1)	4.00	420.00	45 ²⁾	2	32000	76	90	5100	Any

With NAV[®] control gear
 At rated voltage and cos φ ≥ 0,9

POWERSTAR HQI®-E clear

Product name	Α	W_{κ}	≑ ĸĸ	Circuit diagram	lm	lm/W	Ra	K	3)
HQI-E 70 W/WDL CL	0.90	70.00	121)	2	5200	74	75	3000	Any
HQI-E 70 W/NDL CL	0.90	70.00	12 ¹⁾	2	5500	79	80	4200	Any
HQI-E 100 W/WDL CL	1.10	100.00	16 ¹⁾	2	8500	85	75	3200	Any
HQI-E 100 W/NDL CL	1.10	100.00	16 ¹⁾	2	8400	84	82	4200	Any
HQI-E 150 W/WDL CL	1.80	150.00	201)	2	12900	86	75	3000	Any
HQI-E 150 W/NDL CL	1.80	150.00	201)	2	12500	83	88	4200	Any

¹⁾ At rated voltage and cos φ ≥ 0,9 2) Circuit diagrams, see page 10.53

³⁾ See operating instructions: "Photometric and electrical data"

³⁾ At rated voltage and $\cos \phi \ge 0.9$ 4) Circuit diagrams, see page 10.53 5) See operating instructions: "Photometric and electrical data"

⁴⁾ Color shifts possible in base-down burning position
5) in preparation
6) Circuit diagrams, see page 10.53
7) See operating instructions: "Photometric and electrical data"

Circuit diagrams, see page 10.53
 See operating instructions: "Photometric and electrical data"

³⁾ See operating instructions: "Photometric and electrical data"

Product name	Α	W_{κ}	≠ KK	Circuit diagram	lm	lm/W	Ra	K	3)
HQI-E 70 W/WDL CO	0.90	70.00	12 ¹⁾	2	4700	67	75	2900	Any
HQI-E 70 W/NDL CO	0.90	70.00	12 ¹⁾	2	5100	73	82	4000	Any
HQI-E 100 W/WDL CO	1.10	100.00	16 ¹⁾	2	7900	79	75	3000	Any
HQI-E 100 W/NDL CO	1.10	100.00	16 1)	2	7700	77	82	4000	Any
HQI-E 150 W/WDL CO	1.80	150.00	20 1)	2	11000	73	75	2900	Any
HQI-E 150 W/NDL CO	1.80	150.00	201)	2	11000	73	88	4000	Any

¹⁾ At rated voltage and cos φ ≥ 0,9 2) Circuit diagrams, see page 10.53

3) See operating instructions: "Photometric and electrical data"

POWERSTAR HQI®-E clear

Product name	Α	W_{κ}	≑ ĸĸ	Circuit diagram	lm	lm/w	Ra	K	4)
HQI-E 400 W/N CL1)	3.80	442.00	45 ²⁾	2	42000	93	62	4000	h45
 With NAV® control gear At rated voltage and cos φ ≥ 0,9 				3) Circuit dia 4) See opera	grams, see pag ting instruction	je 10.53 s: "Photometric	and electrical	data"	

POWERSTAR HOI®-E coated

Product name	Α	W_{κ}	≑ ĸĸ	Circuit diagram	lm	lm/W	Ra	K	7)
HQI-E 250 W/N/SI CO 1)	2.10	250.00	32 ³⁾	2	20500	82	70	3800	Any
HQI-E 250 W/D PRO	3.00	250.00	323)	2	18000	72	92	5200	Any 4)
HQI-E 250 W/N PLUS 5)	2.60	270.00	32	2	22500	83	65	3800	h45
HQI-E 400 W/N/SI CO 1)	3.40	400.00	45 3)	2	36500	91	70	3900	Any
HQI-E 400 W/N CO 2)	3.80	444.00	45 ³⁾	2	40000	91	62	3800	h45
HQI-E 400 W/D PRO 2)	4.00	420.00	45 ³⁾	2	34000	82	92	5200	Any
HQI-E 400 W/N PLUS 2) 5)	4.00	420.00	45	2	40000	95	65	3800	h45
HQI-E 1000 W/N	9.50	1060.00	85 ³⁾	2	100000	94	62	3700	h45

¹⁾ Lamp ignities at an ignition voltage of 0.9...1.3 kVs; lamps must not be operated with 4...5 kV ignitiers 2) With NAVE control gear 3) At rated voltage and $\cos\phi \geq 0.9$

VIALOX® NAV®-E SUPER 6Y

Product name	Α	W_{κ}	≑ KK	Circuit diagram	lm	lm/W	Ra	K	4)
NAV-E 50 W SUPER 6Y 1)	0.75	52.00	10 ²⁾	2/3	4000	77	≤25	2000	Any
NAV-E 70 W SUPER 6Y 1)	0.98	70.00	12 ²⁾	2/3	6300	90	≤25	2000	Any
NAV-E 100 W SUPER 6Y 1)	1.20	100.00	12 ²⁾	2/3	10400	104	≤25	2000	Any
NAV-E 150 W SUPER 6Y 1)	1.80	152.00	202)	2/3	17000	112	≤25	2000	Any
NAV-E 250 W SUPER 6Y 1)	2.95	255.00	32 2)	2/3	31600	124	≤25	2000	Any
NAV-E 400 W SUPER 6Y 1)	4.42	410.00	45 ²⁾	2	56500	138	≤25	2000	Any

¹⁾ Important: Before replacing NAV® standard lamps in existing installations, check that the igniters are suitable 2) At rated voltage and $\cos\phi \geq 0.9$

VIALOX® NAV®-E SUPER 4Y®

Product name	Α	W_{κ}	≠ KK	Circuit diagram	lm	lm/W	Ra	K	4)
NAV-E 50 W SUPER 4Y 1)	0.75	52.00	10 ²⁾	2/3	4000	77	≤25	2000	Any
NAV-E 70 W SUPER 4Y 1)	0.98	71.00	12 ²⁾	2/3	6600	90	≤25	2000	Any
NAV-E 100 W SUPER 4Y 1)	1.20	100.00	12 ²⁾	2/3	10400	104	≤25	2000	Any
NAV-E 150 W SUPER 4Y 1)	1.80	152.00	202)	2/3	17000	112	≤25	2000	Any
NAV-E 250 W SUPER 4Y 1)	2.95	255.00	32 ²⁾	2/3	31600	124	≤25	2000	Any
NAV-E 400 W SUPER 4Y 1)	4.42	410.00	45 ²⁾	2	56500	138	≤25	2000	Any

¹⁾ Important: Before replacing NAV® standard lamps in existing installations, check that the igniters are suitable 2) At rated voltage and cos $\phi \ge 0.9$

Circuit diagrams, see page 10.53
 See operating instructions: "Photometric and electrical data"

⁴⁾ Color shifts possible in base-down burning position

⁴⁾ controlling position of the control of the contr

Circuit diagrams, see page 10.53
 See operating instructions: "Photometric and electrical data"

Circuit diagrams, see page 10.53
 See operating instructions: "Photometric and electrical data"

Product name	Α	W_{κ}	≠ ĸĸ	Circuit diagram	lm	lm/W	Ra	K	4)
NAV-E 50 W/E E27 1)	0.77	50.00	10 ²⁾	2/3	3600	72	≤25	2000	Any
NAV-E 70 W/E E27 1)	0.98	70.00	12 ²⁾	2/3	5900	84	≤25	2000	Any
NAV-E 1000 W E40 1)	10.30	1000.00	100 ²⁾	2	130000	128	≤25	2000	Any

¹⁾ ErP-compliant according to EU Regulation 245/2009 2) At rated voltage and cos $\phi \geq 0.9$

VIALOX® NAV®-E/I

Product name	Α	W_{κ}	≠ ĸĸ	Circuit diagram	lm	lm/W	Ra	K	4)
NAV-E 50 W/I E27 1)	0.77	50.00	10 ²⁾	1	3600	72	≤25	2000	Any
NAV-E 70 W/I E27 1)	0.98	70.00	12 ²⁾	1	5900	84	≤25	2000	Any

¹⁾ Operate only with NAV® control gear. No igniter required 2) At rated voltage and $\cos \phi \ge 0.9$

VIALOX® NAV®-E Plug-in

Product name	Α	W_{κ}	≠ KK	Circuit diagram	lm	lm/W	Ra	K	4)	
NAV-E 68 W E27 1)	0.85	68.00	8 2)	1	5600	82	≤25	2000	Any	

¹⁾ ErP-compliant according to EU Regulation 245/2009 2) At rated voltage and $\cos \phi \ge 0.9$

VIALOX® NAV®-T SUPER 6Y

Product name	Α	W_{κ}	≑ KK	Circuit diagram	lm	lm/W	Ra	K	4)
NAV-T 50 W SUPER 6Y 1)	0.75	52.00	10 ²⁾	2/3	4200	81	≤25	2000	Any
NAV-T 70 W SUPER 6Y 1)	0.97	71.00	12 ²⁾	2/3	6600	93	≤25	2000	Any
NAV-T 100 W SUPER 6Y 1)	1.20	100.00	12 ²⁾	2/3	10700	107	≤25	2000	Any
NAV-T 150 W SUPER 6Y 1)	1.80	152.00	20 2)	2/3	17500	115	≤25	2000	Any
NAV-T 250 W SUPER 6Y 1)	2.95	255.00	32 ²⁾	2/3	33200	130	≤25	2000	Any
NAV-T 400 W SUPER 6Y 1)	4.52	400.00	45 ²⁾	2	56500	141	≤25	2000	Any
NAV-T 600 W SUPER 6Y 1)	6.06	600.00	65 ²⁾	2	90000	150	≤25	2000	Any

¹⁾ Important: Before replacing NAV® standard lamps in existing installations, check that the igniters are suitable 2) At rated voltage and $\cos\phi \geq 0.9$

VIALOX® NAV®-T SUPER 4Y®

Product name	Α	W_{κ}	≠ KK	Circuit diagram	lm	lm/W	Ra	K	4)
NAV-T 50 W SUPER 4Y 1)	0.75	52.00	102)	2/3	4200	81	≤25	2000	Any
NAV-T 70 W SUPER 4Y 1)	0.97	71.00	12 ²⁾	2/3	6600	93	≤25	2000	Any
NAV-T 100 W SUPER 4Y 1)	1.20	100.00	12 ²⁾	2/3	10700	107	≤25	2000	Any
NAV-T 150 W SUPER 4Y 1)	1.80	152.00	20 2)	2/3	17500	115	≤25	2000	Any
NAV-T 250 W SUPER 4Y 1)	2.95	255.00	32 2)	2/3	33200	130	≤25	2000	Any
NAV-T 400 W SUPER 4Y 1)	4.52	400.00	45 ²⁾	2	56500	141	≤25	2000	Any
NAV-T 600 W SUPER 4Y 1)	6.06	600.00	65 ²⁾	2	90000	150	≤25	2000	Any

¹⁾ Important: Before replacing NAV® standard lamps in existing installations, check that the igniters are suitable 2) At rated voltage and $\cos \phi \ge 0.9$

Circuit diagrams, see page 10.53
 See operating instructions: "Photometric and electrical data"

Circuit diagrams, see page 10.53
 See operating instructions: "Photometric and electrical data"

Circuit diagrams, see page 10.53
 See operating instructions: "Photometric and electrical data"

Circuit diagrams, see page 10.53
 See operating instructions: "Photometric and electrical data"

Circuit diagrams, see page 10.53
 See operating instructions: "Photometric and electrical data"

VIALOX® NAV®-T

Product name	Α	W _K	≑ KK	Circuit diagram	lm	lm/w	Ra	K	4)
NAV-T 1000 W E40 1)	10.60	960.00	100 ²⁾	2	130000	135	≤25	2000	Any

1) ErP-compliant according to EU Regulation 245/2009 2) At rated voltage and $\cos \phi \ge 0.9$

Circuit diagrams, see page 10.53
 See operating instructions: "Photometric and electrical data"

VIALOX® NAV®-T/I

Product name		Α	W_{κ}	≑ ĸĸ	Circuit diagram	lm	Im/W	Ra	K	(A)	
NAV-T 1000 W/	I 400 V E40 1)	10.60	1000.00	100 ²⁾	1	140000	140	≤25	2000	Any	

No igniter required
 At rated voltage and cos φ ≥ 0,9

Circuit diagrams, see page 10.53
 See operating instructions: "Photometric and electrical data"

VIALOX® NAV®-TS SUPER 4Y®

Product name	Α	W_{κ}	≑ ĸĸ	Circuit diagram	lm	lm/W	Ra	K	3)
NAV-TS 70 W SUPER 4Y	0.98	70.00	121)	2/3	6600	94	≤25	2000	p45
NAV-TS 150 W SUPER 4Y	1.80	150.00	201)	2/3	15000	100	≤25	2000	p45

At rated voltage and cos φ ≥ 0,9
 Circuit diagrams, see page 10.53

3) See operating instructions: "Photometric and electrical data"

VIALOX® NAV®-TS

Product name	Α	W_{κ}	≠ KK	Circuit diagram	lm	lm/W	Ra	K	3)
NAV-TS 250 W FC2	3.00	250.00	32 1)	2/3	28000	112	≤25	2000	p45
NAV-TS 400 W FC2	4.45	400.00	45 1)	2/3	49000	123	≤25	2000	p45

At rated voltage and cos φ ≥ 0,9
 Circuit diagrams, see page 10.53

3) See operating instructions: "Photometric and electrical data"

PLANTASTAR®-T

Product name	Α	W_{κ}	≠ KK	Circuit 4) diagram	lm	lm/W	Ra	K	5)	
PLANTASTAR 250 W E40	2.95	255.00	32 1)	2	420 ²⁾	1,6 ³⁾	20	2000	Any	
PLANTASTAR 400 W E40	4.52	400.00	45 1)	2	725 ²⁾	1,73)	25	2000	Any	Т
PLANTASTAR 600 W 400 V E40	3.44	620.00	65 1)	2	1150 ²⁾	1,8 ³⁾	25	2000	Any	Т
PLANTASTAR 600 W 230 V E40	6.06	600.00	65 1)	2	1100 ²⁾	1,8 ³⁾	25	2000	Any	

1) At rated voltage and cos $\phi \geq 0.9$ 2) Photon flux µmol/s 3) Photon efficacy µmol/s/w

Circuit diagrams, see page 10.53
 See operating instructions: "Photometric and electrical data"

PLANTASTAR®-TS

Product name	Α	W_{κ}	Circuit diagram	lm	lm/W	Ra	K	6)	
PLANTASTAR 1000 W 1)	4.20	1000.00	3	1900 ³⁾	1,904)	25	2000	Horizontal	
PLANTASTAR 1000 W PLUS 2)	4 20	1000 00	3	19803)	1.984)	25	2000	Horizontal	_

1) Operation on high-frequency ECG only 2) Operation on high-frequency ECG only / In preparation 3) Photon flux µmol/s

Photon efficacy µmol/s/w
 Circuit diagrams, see page 10.53
 See operating instructions: "Photometric and electrical data"

Power supply

Suitable control gears are required to operate the lamps. These may be electromagnetic ballasts (also called conventional control gears (CCGs) or chokes) or electronic control gears (ECGs). For chokes, the tap provided for the available supply voltage (usually 230 V AC at 50 Hz) must be used. If a different supply voltage is used, control gears with appropriate taps designed for these voltages must be used.

Photometric and electrical data

All stated electrical and photometric data are specific values after aging the lamps for 100 hours and are valid for operation on reference equipment (IEC 60923) under laboratory conditions. For lamps that are only released for operation on ECGs, the values are valid for operation on square-wave electronic control gears (IEC 61167) under laboratory conditions.

For HCI® lamps, the specified values relate to the horizontal burning position for TS-, TT-, and ET-types. and to the base-up burning position for all other types, unless indicated otherwise. For HQI® lamps, the specified values apply to the horizontal burning position for T-types > 150 W and TS-types and to the base-up burning position for T-types ≤ 150 W unless indicated otherwise. NAV® lamps are all measured in the horizontal burning position. In other burning positions, there may be considerable differences in the measured values, particularly the luminous flux, color temperature and lamp life.

The luminous flux is virtually unaffected by the ambient temperature outside the luminaire. At low ambient temperatures down to around -50 °C, special igniters are needed.

All POWERSTAR® HQI®-TS ... and VIALOX® NAV®-TS ... lamps achieve their rated data at relatively high ambient temperatures, such as those in typical luminaires or luminaire simulators.

Detailed information on luminaire simulators for determining lamp data for HQI®-TS and HCI®-TS can be found in IEC 61167, Annex B.6. NAV®-TS ... lamps should be treated similarly.

The lamp survival factor (LSF) states the percentage of lamps that still function after a given period of time.

The lamp lumen maintenance factor (LLMF) states the percentage of luminous flux compared to the value at 100 h still left at a given time.

Permitted line voltage deviation

The permitted line voltage deviation for operation on electromagnetic ballasts for HCI®, HQI® and NAV® is ± 3 %. Sudden fluctuations in the line voltage of more than ± 10 % may cause the lamps to go out. If the deviation from the rated supply voltage (230 V or 400 V) is permanent without an adjusted choke tap, high intensity discharge lamps may exhibit changes in chromaticity and luminous flux. Lamp life may also be reduced. Electronic control gears such as POWERTRONIC® PTi, PT-FIT or PTo are immune to alterations in supply voltage to a large extent and provide a constant lamp wattage over a wide range of input voltage.

Safety

OSRAM high intensity discharge lamps meet the safety requirements defined in IEC 62035 and IEC 61167.

Because of their high operating pressure, the following lamps may only be used in fully enclosed luminaires designed to take them. In the rare case that a discharge vessel shatters, the luminaire must be able to retain all the hot pieces of ceramic or glass throughout its life. This relates to the following lamps:

- All HCI®-T and HQI®-T lamps

- All HCI®-TC lamps
- All HCI®-TF lamps
- All HCI®-TS and HQI®-TS lamps
- All HCI®-TT and HCI®-ET lamps
- All HQI®-E lamps
- HQI®-R 150 W/NDL lamps

The following lamps are suitable for open luminaires:

- All HCI®-E/P and HCI®-PAR lamps
- All HQI®-E/P lamps

Operating lamps with a damaged outer bulb is dangerous and therefore not permitted. At the end of their lives. sodium high-pressure lamps and metal halide lamps can exhibit a "rectification" effect. This is not a manufacturerspecific effect. Because of the excessive DC components when operated on electromagnetic ballasts, the lamp control gears (choke, transformers and/or starters) may be overloaded. To meet the requirements of IEC 62035, therefore, suitable protective measures must be taken to ensure that safety is maintained under these conditions. This applies also to control gears with the option of power reduction. NAV® Plug-in lamps have been developed specially as substitutes for mercury vapor lamps in existing luminaires and are therefore not affected. The chokes and pf correction capacitors generally needed for operating discharge lamps may, under certain conditions, create oscillating circuits. These circuits may then produce excessive currents and voltages, which in turn can destroy the control gears, capacitors and lamps. Such resonance phenomena must be avoided by appropriate circuits and fuses.

Lamp operation

Operating high intensity discharge lamps for short periods in combination with frequent on/off switching will shorten their life. The lamps should be operated for at least 3 hours and should remain off for at least 30 minutes. This applies in particular to HQI® ≥ 1000 W. NAV® lamps are not suitable for short on/off cycles but should burn for at least 5 minutes. In low-temperature applications down to -50 °C, only HCI®, HQI® and NAV® lamps designed for operation with an external ignitor are suitable. Such applications call for special (heatable) igniters such as MZN 400 SU-LT from BAG Turgi (for lamps from 100 to 400 W) and similar igniters from other manufacturers.



Operating instructions

Luminaire design

Luminaires must comply with design according to the EN 60598 standard (thermal characteristics and fuse protection). HQI® 1000 W to 2000 W lamps should be held without applying pressure or by means of a lamp support close to the crown end. The same applies to NAV®-T 1000 W lamps in the horizontal burning position. When designing the luminaire (specifically the reflector), care has to be taken that, in particular, no radiation must be reflected onto the sensitive parts of the lamp. This may cause thermal overloads, which in turn will generally lead to premature failure. For a detailed description and instructions on how to avoid problems, see the brochure entitled "Metal halide lamps. Instructions for use and application" at www.ledvance.com/hid-knowledge.

Control gears

HCI®, HQI®, NAV®:

- Control gears:
 - < 220 V high-reactance transformer
 - ≥ 220 V choke (according to IEC 61347) Electronic control gear (ECG)

For HCI®, HQI® and NAV® lamps, control gears with suitable overload protection should be used (see: Safety).

 Igniters: HCI[®], HQI[®] and NAV[®] lamps also need an appropriate igniter.

Exceptions:

- HQI®-T 2000/N
- HQI®-T 2000/D/I

tion, see: Restarting.

- NAV®-E 50/I
- NAV®-E 70/I
 NAV®-E 68
- NAV® SUPER lamps in particular require igniters with a higher ignition energy. With suitable igniters or operating equipment, some specific HCl®, HQl® and NAV® lamps can be instantly restarted while hot. For more informa-

For the permissible distances between the lamp and the control gear, check the information provided by the equipment manufacturer.

Start-up current

HCI®, HQI®, NAV®:

Depending on the control gear used, the start-up current may be up to twice as high as the operating current.

Circuit protection

Fuses for HCl®, HQl® and NAV® lamps must be slowacting. If fuse wire is used, it should be rated for twice the rated lamp current. If MCBs are provided, they should comply with characteristic "C".

Holders

The holders used must be capable of withstanding the high voltages that occur during ignition and hot restrikes. Suitable high-voltage holders can be ordered from lampholder manufacturers. Lamp holders with retention device are recommended for outdoor applications to prevent them coming loose (IEC 60238).

Power factors

(without compensation)

- HCI® and HQI®: cos φ 0.5 to 0.7
- NAV®: With chokes cos φ 0.5

For PFC capacitors according to requirements and application, check the manufacturer's specifications. For recommended compensation capacitor values for single compensation, see pages 10.42 to 10.49.

Power reduction

HQI® lamps must not be operated at reduced wattage as this may result in strong color shifts, poorer maintenance and shorter lamp life.

The dimming of HCI® POWERBALL® lamps on the POWERTRONIC® PTo is permitted. Dimming, however, leads to a change in the photometric parameters, lamp efficiency drops and the color rendering decreases. Especially due to the shift in color, dimming seems to be less suitable for indoor lighting.

Dimming of NAV® lamps (with exception of lamps with internal ignition unit) is permissible on POWERTRONIC® PTo.

NAV® lamps (with exception of lamps with internal ignition unit) as well as HCl®-TT and HCl®-ET can be operated at the next lower choke impedance with reduced power. Where dimming is permitted, the lifetime of the lamps remains unchanged. Further details regarding dimming can be found at www.ledvance.com under Products.

Operating instructions

Switch-on

HCI®: Full luminous flux after approx. 1 to 3

minutes. Starting current approx. 40 % to 90 % higher – depending on lamp type

and control gear

HQI®: Full luminous flux after approx. 2 to 4

minutes. Starting current approx. 40 % to 90 % higher – depending on lamp type

and control gear

NAV®: Full luminous flux after approx. 6 to 10

minutes depending on lamp type and control gear. Starting current approx.

25 % higher

Restarting

HCI®, HQI®, NAV®:

Depending on the type, these lamps need a little time (0.25 to 15 minutes) to cool down before they can be restarted because the necessary ignition voltage would initially be higher than the supply voltage or, in the case of HCl $^{\rm P}$, HQl $^{\rm P}$ and NAV $^{\rm P}$, above the ignition voltage of the igniter. The use of a timer igniter is recommended because these ignitors do not permanently provide ignition pulses during the cooldown of the lamp and thus prevent overheating. The devices pause after every short ignition attempt and shut down entirely after longer unsuccessful ignition (earliest shutdown after 15 min).

Instant restarting is possible with suitable igniters for the following lamps:

HQI®-TS Excellence

HQI®-TS

NAV®-TS

Depending on the lamp type, the necessary restrike voltage is 25 to 60 kVs.

Radio interference

Except during ignition, radio interference does not normally occur with high pressure lamps. Capacitors must not be connected in parallel to the high-pressure lamp. The requirements of DIN EN 50160 must be met.

Color shifts

HCI® and HQI® lamps may show color shifts from lamp to lamp. These shifts may be due to external influences such as the line voltage, control gear, burning position or luminaire design.

End of life

High intensity discharge lamps (HCI®, HQI® and NAV®) can be considered to have reached the end of their life if:

- there is a marked change in their color or
- there is a significant loss of brightness or
- the lamp no longer ignites or
- the lamp periodically goes out and comes on again. To protect the control gears and to avoid unnecessary radio interference, HCI®, HQI® and NAV® lamps must be replaced as soon as they reach the end of their life.

Guarantee

A warranty for high intensity discharge lamps can only be given if the prescribed operating conditions are observed; that is in particular if the maximum permissible lamp temperatures are not exceeded and the lamps are operated only on appropriate control gears. In addition, the specified lifetimes apply only to operation in luminaires that do not reflect radiation back onto the lamp (see paragraph "Luminaire design" on page 10.51).



Circuit diagrams

These circuit diagrams refer to the lamps listed on pages 10.42 to 10.49







D = Choke

KK = Compensation capacitor

_ = Lamp

L = Line conductor (phase)

LH = High-voltage terminal

N = Neutral line

U_N = Line voltage

Z = Igniter (install close to the lamp)

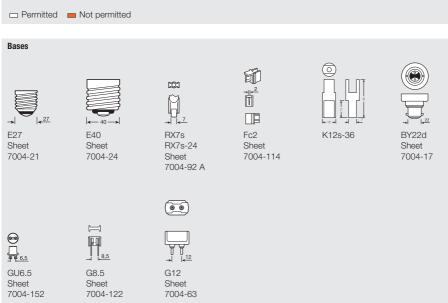
ZL = Ignition line (for screw bases link to base contact in the holder) For single-phase supplies, the choke must be connected to the live lead.

The right igniter for the particular lamp type must be used to ensure reliable and safe ignition. For POWERTRONIC® electronic control gear for HCl®, HQl® and NAV® high intensity discharge lamps, see Section 16.

Chokes, lampholders, capacitors, high-reactance transformers and igniters are available from electrical suppliers.



Burning positions - Bases









Compact fluorescent lamps with integrated control gear

OSRAM DULUX® INTELLIGENT FACILITY	11.02
OSRAM DULUX® INTELLIGENT LONGLIFE	11.03
OSRAM DULUX® INTELLIGENT SENSOR	11.04
OSRAM DULUX® STICK	11.05
OSRAM DULUX® TWIST	11.06
OSRAM DULUX® CIRCOLUX	11.07
OSRAM DULUX® CLASSIC A	11.08
OSRAM DULUX® CLASSIC B	11.09
OSRAM DULUX® CLASSIC P	11.10
OSRAM DULUX® GLOBE	11.11
Spectral power distribution of OSRAM DULUX® lamps with integrated control gear	11.12
light colors and color rendering properties according to EN 12464-1/DIN 5035	
or OSRAM DULUX® lamps with integrated control gear	11.12
Bases IEC/EN 60061-1	11.12



OSRAM DULUX® INTELLIGENT FACILITY







Product name	GTIN (EAN)		W	V	lm	K	t[h]
DINT FCY 14W/827 220-240V E27	400832198679	95	14	220240	0 800	2700	20000
DINT FCY 18W/827 220-240V E27	400832198680)1	18	220240	1050	2700	20000
Product name	Q ₁		L b	[mm] I		a	Q No.
DINT FCY 14W/827 220-240V E27	1000000	E27	45	126	Α	10	1
DINT FCY 18W/827 220-240V E27	1000000	E27	45	5 140	Α	10	2

Also available in LUMILUX® Cool White (840) on request

Product features

- Extremely high number of switching cycles: up to 1,000,000
- Extremely long average lifetime: 20,000 h (20 years at 2.7 h per day)
- Quick Light: 60 % light output in <20 s (<30 s for 10W product)
- Can be used in Direct Current systems: 176...310 V DC
- Very broad ambient temperature range: -30...+50 °C

Product benefits

- Extremely durable due to extremely high switching
- Much longer relamping intervals (compared with the standard reference product)
- Variable use at Direct Current and Alternating
- Extremely fast lumen ramp-up thanks to Quick Light Technology

Areas of application

- Where the lamps need to last a long time or have to withstand frequent on/off switching
- Installations with automatic disconnection circuits (e.g. in stairwells)
- Emergency lighting
- Hard-to-reach holders
- Wherever light is required quickly
- Hotels, restaurants, facility management
- Outdoor use in enclosed and ventilated luminaires only

Safety advice

In case of lamp breakage: www.ledvance.com/sustainability

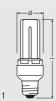
Not for use with external dimmers or electronic switches.





OSRAM DULUX® INTELLIGENT LONGLIFE Very durable compact fluorescent integrated, stick shape







Product name	GTIN (EAN)	W	٧	lm	K	t[h]
DINT LL 11W/827 220-240V E27	4008321986764	11	220240	620	2700	20000
DINT LL 14W/827 220-240V E27	4008321986542	14	220240	820	2700	20000
DINT LL 18W/827 220-240V E27	4008321986559	18	220240	1140	2700	20000
DINT LL 22W/827 220-240V E27	4008321986566	22	220240	1440	2700	20000
DINT LL 30W/827 220-240V E27	4008321986771	30	220240	2000	2700	20000





Product name			d [mm]	[mm]		4	No.
DINT LL 11W/827 220-240V E27	500000	E27	45	120	Α	10	1
DINT LL 14W/827 220-240V E27	500000	E27	45	131	Α	10	1
DINT LL 18W/827 220-240V E27	500000	E27	45	148	Α	10	1
DINT LL 22W/827 220-240V E27	500000	E27	58	176	Α	10	1
DINT LL 30W/827 220-240V E27	500000	E27	58	195	Α	10	1

Also available in LUMILUX® Cool White (840) on request

Product features

- Extremely long average lifetime: 20,000 h (20 years at 2.7 h per day)
- Very high number of switching cycles: 500,000
- Quick Light: 60 % light output in ≤20 s
- Very broad ambient temperature range: -30...+50 °C

Product benefits

- Very durable due to high switching resistance
- Much longer relamping intervals (compared with the standard reference product)
- Extremely fast lumen ramp-up thanks to Quick Light Technology

Areas of application

- Hotels, restaurants, facility management
- Hard-to-reach holders
- General illumination
- Wherever light is required quickly
- Outdoor use in enclosed and ventilated luminaires only

Safety advice

In case of lamp breakage: www.ledvance.com/sustainability

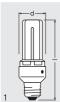
Not for use with external dimmers or electronic switches.





OSRAM DULUX® INTELLIGENT SENSOR Compact fluorescent integrated with daylight sensor









Product name

GTIN (EAN)

4008321987082

W 15









Product name

30000













Product features

Integrated daylight sensor

DINT SENSOR 15W/827 220-240V E27

- Automatically switches on at dusk and off again at
- Good quality of light; color rendering index R_s: ≥80; constant chromaticity

Product benefits

- Energy-saving lighting solution because of automatic switch-off at daylight
- Safety through automatic switch-on at darkness
- Intelligent microprocessor technology
- Unaffected by interference light
- Low maintenance effort
- Light sensors detect daylight on the basis of the spectral distribution

Areas of application

- Wherever constant lighting is necessary at night
- Outdoor applications only
- Outdoor use in enclosed and ventilated luminaires only

Safety advice

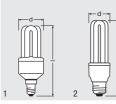
In case of lamp breakage: www.ledvance.com/sustainability





Compact fluorescent integrated, stick shape







Product name	GTIN (EAN)	V	1	V	lm	K	t[h]
DULUX STICK 8W/827 220-240V E14 1)	4052899921344	. 8		220240	430	2700	10000
DULUX STICK 8W/827 220-240V E27 1)	4052899921337	8		220240	430	2700	10000
DULUX STICK 11W/827 220-240V E141)	4008321989840	11		220240	600	2700	10000
DULUX STICK 11W/827 220-240V E27 1)	4008321363794	- 11		220240	600	2700	10000
DULUX STICK 15W/827 220-240V E27 1) 2)	4008321363824	15		220240	900	2700	10000
DULUX STICK 20W/827 220-240V E27 1)	4008321363855	20		220240	1170	2700	10000
DULUX STICK 23W/827220-240V E27 1)	4008321986863	23		220240	1400	2700	10000
Product name			Ø [mm]	I [mm]		4	No.
DULUX STICK 8W/827 220-240V E14 1)	10000	E14	41	116	Α	10	1
DULUX STICK 8W/827 220-240V E27 1)	10000	E27	41	114	Α	10	2
DULUX STICK 11W/827 220-240V E141)	10000	E14	41	126	Α	10	1
DULUX STICK 11W/827 220-240V E27 1)	10000	E27	41	124	Α	10	2
DULUX STICK 15W/827 220-240V E27 1) 2)	10000	E27	41	145	Α	10	2
DULUX STICK 20W/827 220-240V E27 1)	10000	E27	49	161	Α	10	2

E27

1) Also available in LUMILUX® Cool White (840) and Cool Daylight (865) on request 2) Also available with B22d on request

10000

DULUX STICK 23W/827220-240V E27 1)

Product features

- Good quality of light; color rendering index R_a: ≥80; constant chromaticity
- Average life: 10,000 h
- Available in 3 light colors: 827, 865 and 840

Product benefits

- Excellent price/performance ratio
- Great variety of light colors

Areas of application

49

- High-quality domestic and professional environments

10

2

- Wherever light is required quickly

176

- General illumination
- Outdoor use in enclosed and ventilated luminaires only

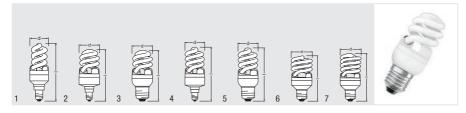
Safety advice

In case of lamp breakage: www.ledvance.com/sustainability









Product name	GTIN (EAN)	W	V	lm	K	t [h]
DULUX TWIST 9W/827 220-240V E14 1)	4008321511034	9	220240	430	2700	10000
DULUX TWIST 12W/827 220-240V E14 ²⁾	4008321605955	12	220240	650	2700	10000
DULUX TWIST 12W/827 220-240V E27 ²⁾	4008321605924	12	220240	650	2700	10000
DULUX TWIST 15W/827 220-240V E14	4052899915732	15	220240	900	2700	10000
DULUX TWIST 15W/827 220-240V E27 2) 3)	4008321605986	15	220240	900	2700	10000
DULUX TWIST 20W/827 220-240V E27 2) 3)	4008321606013	20	220240	1300	2700	10000
DULUX TWIST 23W/827 220-240V E27 2) 3)	4008321606044	23	220240	1600	2700	10000
Product name				B 4		No.
	10000 E14	d	mm] [mm]	A	10	
name		33	mm] [mm]			
name DULUX TWIST 9W/827 220-240V E14 1)	10000 E14	33 41	mm] [mm] 102	A	10	No. 1
name DULUX TWIST 9W/827 220-240V E14 1) DULUX TWIST 12W/827 220-240V E14 2)	10000 E14 10000 E14	33 41 41	102 106	A A	10	No. 1 2
DULUX TWIST 9W/827 220-240V E14 ¹⁾ DULUX TWIST 12W/827 220-240V E14 ²⁾ DULUX TWIST 12W/827 220-240V E27 ²⁾	10000 E14 10000 E14 10000 E27	33 41 41 41	102 106 102	A A A	10 10 10	No. 1 2 3
DULUX TWIST 9W/827 220-240V E14 ¹⁾ DULUX TWIST 12W/827 220-240V E14 ²⁾ DULUX TWIST 12W/827 220-240V E27 ²⁾ DULUX TWIST 15W/827 220-240V E14	10000 E14 10000 E14 10000 E27 10000 E14	33 41 41 41 41	102 106 102 110 110 110	A A A A	10 10 10 10	No. 1 2 3 4

- Good quality of light; color rendering index R_a: ≥80; constant chromaticity
- Average life: 10,000 h
- Available in 3 light colors: 827, 865 and 840

Product benefits

- Very compact CFLi shape with high efficiency
- Low maintenance effort
- Higher luminous efficacy compared to other energysaving lamp shapes

Areas of application

- Wherever compact and efficient lamps are needed
- High-quality domestic and professional environments
- General illumination
- Wherever light is required quickly
- Outdoor use in enclosed and ventilated luminaires only

Safety advice

In case of lamp breakage: www.ledvance.com/sustainability

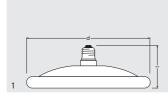




Also available in LUMILUX® Cool White (840) on request
 Also available in LUMILUX® Cool White (840) and Cool Daylight (865) on request
 Also available with B22d on request

OSRAM DULUX® CIRCOLUX Compact fluorescent integrated, circular shape







Product name DUL CIRCOLUX 24W/827 220-240VE27	GTIN (EAN) 4008321662224	W	22	V	Im	K 2700	t [h]	Quick
Product name			d [mm]	[mm]	B 4	4	No.	
DUL CIRCOLUX 24W/827 220-240VE27	8000 E	27	231	82	A	4	1	

Also available in LUMILUX® Cool White (840) on request

Product features

- Quick Light: 60 % light output in ≤20 s
- Good quality of light; color rendering index R_a: ≥80; constant chromaticity

Product benefits

- Excellent luminous flux
- Attractive lamp appearance
- Extremely fast lumen ramp-up thanks to Quick Light Technology

Areas of application

- High-quality domestic and professional environments
- Large shades and pendant luminaires
- Low-profile wall and ceiling luminaires
- General illumination
- Wherever light is required quickly
- Outdoor use in enclosed and ventilated luminaires only

Safety advice

In case of lamp breakage: www.ledvance.com/sustainability

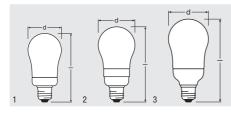




OSRAM DULUX® CLASSIC A

Compact fluorescent integrated, classic bulb shape







Product name	GTIN (EAN)	W		V	lm	K	t [h]
DULUX CLA 11W/827 220-240V E27	400832194259	93 11	22	20240	550	2700	10000
DULUX CLA 15W/827 220-240V E27	400832194261	16 15	2	20240	820	2700	10000
DULUX CLA 20W/827 220-240V E27	400832195470	01 20	2	20240	1120	2700	10000
Product name			d [mm]	[mm]		4	No.
	30000	E 27		122	A	10	
name			d [mm]				

Product features

- Good quality of light; color rendering index R_a: ≥80; constant chromaticity
- Frosted outer bulb

Product benefits

- Attractive lamp appearance
- Ideal for decorative and free-burning applications
- Can be easily fitted instead of ordinary light bulbs

Areas of application

- Attractive shape, therefore also suitable for open luminaires
- General illumination
- High-quality domestic and professional environments
- Outdoor use in enclosed and ventilated luminaires only

Safety advice

In case of lamp breakage: www.ledvance.com/sustainability



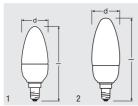


OSRAM DULUX® CLASSIC B

Compact fluorescent integrated, candle shape









Product name	GTIN (EAN)	W	V	lm	K	t[h]
DULUX CLB 6W/827 220-240V E14	405289901	11519	6	220240	235	2700	10000
DULUX CLB 9W/827 220-240V E14	400832137	74899	9	220240	430	2700	10000
Product name			d [mm]	[mm]		4	Q No.
DULUX CLB 6W/827 220-240V E14	30000	E14	40	108	Α	10	1
DULUX CLB 9W/827 220-240V E14	30000	E14	40	121	Α	10	2

Product features

- Good quality of light; color rendering index R_a: ≥80; constant chromaticity
- Frosted outer bulb

Product benefits

- Attractive lamp appearance
- Ideal for decorative and free-burning applications
- Can be easily fitted instead of ordinary light bulbs
- Ideal in particular for small designer luminaires

Areas of application

- Attractive shape, therefore also suitable for open luminaires
- General illumination
- High-quality domestic and professional environments
- Outdoor use in enclosed and ventilated luminaires only

Safety advice

In case of lamp breakage: www.ledvance.com/sustainability

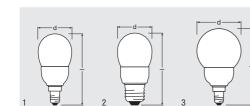




OSRAM DULUX® CLASSIC P

Compact fluorescent integrated, mini bullet shape







Product name	GTIN (EAN)	W] [٧	lm	K	t [h]
DULUX CL P 6W/827 220-240V E14	40083216663	21 6	2:	20240	235	2700	10000
DULUX CL P 6W/827 220-240V E27	40083216663	07 6	2:	20240	235	2700	10000
DULUX CL P 9W/827 220-240V E14	40083219864	50 9	2:	20240	430	2700	10000
DULUX CL P 9W/827 220-240V E27	40083219864	43 9	2:	20240	430	2700	10000
Product							
name			d [mm]	[mm]		4	No.
	30000	E14		97	A	10	No. 1
name			d [mm]				No. 1
name DULUX CL P 6W/827 220-240V E14	30000	E14	d [mm]	97	A	10	No. 1

Product features

- Good quality of light; color rendering index R_a: ≥80; constant chromaticity
- Frosted outer bulb

Product benefits

- Attractive lamp appearance
- Ideal for decorative and free-burning applications
- Extremely small dimensions
- Ideal in particular for small designer luminaires
- Can be easily fitted instead of ordinary light bulbs

Areas of application

- Attractive shape, therefore also suitable for open luminaires
- General illumination
- High-quality domestic and professional environments
- Outdoor use in enclosed and ventilated luminaires only

Safety advice

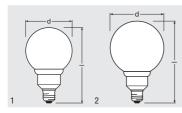
In case of lamp breakage: www.ledvance.com/sustainability





Compact fluorescent integrated, globe shape







Product name	GTIN (EAN)		W	V	lm	K	t[h]
DULUX GL 15W/827 220-240V E27	40528992071	27	15	2202	40 820	2700	10000
DULUX GL 20W/827 220-240V E27	40528992073	01	20	2202	40 1120	2700	10000
Product name			d [m		I anm]	a	Q No.
DULUX GL 15W/827 220-240V E27	30000	E27	96	15	i8 A	10	1
DULUX GL 20W/827 220-240V E27	30000	E27	121	18	34 A	10	2

Also available in LUMILUX® Cool Daylight (865) on request

Product features

- Good quality of light; color rendering index R_a: ≥80; constant chromaticity
- Frosted outer bulb

Product benefits

- Attractive lamp appearance
- Ideal for decorative and free-burning applications
- Can be easily fitted instead of ordinary light bulbs

Areas of application

- General illumination
- High-quality domestic and professional environments
- Outdoor use in enclosed and ventilated luminaires only

Safety advice

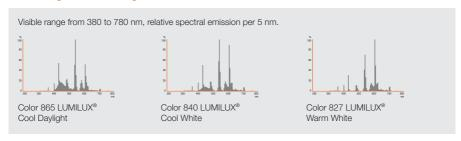
In case of lamp breakage:

www.ledvance.com/sustainability







Spectral power distribution of OSRAM DULUX® lamps with integrated control gear



Light colors and color rendering properties according to EN 12464-1/DIN 5035 for OSRAM DULUX® lamps with integrated control gear



Bases IEC/EN 60061-1









Compact fluorescent lamps without integrated control gear

OSRAM DULUX® T PLUS	12.02
OSRAM DULLUX® T/E PLUS	12.03
OSRAM DULUX® T/E CONSTANT	12.05
OSRAM DULUX® D	12.06
OSRAM DULUX® D/E	12.08
OSRAM DULUX® S	12.10
OSRAM DULUX® S/E	12.12
OSRAM DULUX® L LUMILUX®	12.13
OSRAM DULUX® L LUMILUX® DE LUXE	12.15
OSRAM DULUX® L SP	12.16
OSRAM DULUX® L HE®	12.17
OSRAM DULUX® L XT	12.18
OSRAM DULUX® F	12.19
OSRAM CFL SQUARE® 2 pins	12.20
OSRAM CFL SQUARE® 4 pins	12.21
Technical data	12.22
Spectral power distribution of OSRAM DULUX® pin-base lamps	12.24
Light colors and color rendering properties according to EN 12464-1/DIN 5035 for OSRAM DULUX® pin-base lamps	12.25
Circuit diagrams for conventional control gears	12.26
Bases IEC/EN 60061-1	12.27



OSRAM DULUX® T PLUS CFLni, 3 tubes, with 2-pin base for CCG operation







Product name	GTIN (EAN)		W			lm 25°C
DULUX T PLUS 13 W/830	4050300446	929	13	LUMILUX Warm White	GX24d-1	900
DULUX T PLUS 13 W/840	4050300446	905	13	LUMILUX Cool White	GX24d-1	900
DULUX T PLUS 18 W/827 1)	4050300333	502	18	LUMILUX INTERNA	GX24d-2	1200
DULUX T PLUS 18 W/830 1)	4050300333	489	18	LUMILUX Warm White	GX24d-2	1200
DULUX T PLUS 18 W/840 1)	4050300333	465	18	LUMILUX Cool White	GX24d-2	1200
DULUX T PLUS 26 W/827	4050300342	085	26	LUMILUX INTERNA	GX24d-3	1800
DULUX T PLUS 26 W/830	4050300342	061	26	LUMILUX Warm White	GX24d-3	1800
DULUX T PLUS 26 W/840	4050300342	047	26	LUMILUX Cool White	GX24d-3	1800
Product name	Ra	[mm]		a	No.	
DULUX T PLUS 13 W/830	8089	90	Α	10	1	
DULUX T PLUS 13 W/840	8089	90	А	10	1	
DULUX T PLUS 18 W/827 1)	8089	101	В	10	1	
DULUX T PLUS 18 W/830 1)	8089	101	В	10	1	
DULUX T PLUS 18 W/840 1)	8089	101	В	10	1	
DULUX T PLUS 26 W/827	8089	116	А	10	1	
DULUX T PLUS 26 W/830	8089	116	Α	10	1	
DULUX T PLUS 26 W/840	8089	116	Α	10	1	

¹⁾ Suitable only for operation with 0.22 A control gears

Product features

- Average life: 10,000 h
- Color rendering index R_a: 80...89
- Short and compact pin-base lamp with triple-turn
 tubes.
- Single-ended two-pin plug-in GX24d base

Product benefits

- Very economical
- Good quality of light
- Excellent luminous flux
- Long service life
- Improved maintenance

Areas of application

- Offices, public buildings
- Shops
- Supermarkets and department stores
- Hotels, restaurants
- Industrial lighting
- Outdoor applications only in suitable luminaires

Equipment / Accessories

- Suitable for operation on conventional control gears
- Suitable for 0.22 A control gears only (DULUX® T 18 W PLUS)

Safety advice





OSRAM DULUX® T/E PLUS CFLni, 3 tubes, with 4-pin base for ECG operation







Product name	GTIN (EAN)	W				Im 25°C
DULUX T/E PLUS 13 W/827	405030044700	1 13	LUMILUX IN	TERNA	GX24q-1	900
DULUX T/E PLUS 13 W/830	405030044698	1 13	LUMILUX W	arm White	GX24q-1	900
DULUX T/E PLUS 13 W/840	405030044696	7 13	LUMILUX Co	ool White	GX24q-1	900
DULUX T/E PLUS 18 W/827 1)	405030034226	9 18	LUMILUX IN	TERNA	GX24q-2	1200
DULUX T/E PLUS 18 W/830 1)	405030034224	5 18	LUMILUX W	arm White	GX24q-2	1200
DULUX T/E PLUS 18 W/840 1)	405030034222	1 18	LUMILUX Co	ool White	GX24q-2	1200
DULUX T/E PLUS 26 W/827 1)	405030034232	0 26	LUMILUX IN	TERNA	GX24q-3	1800
DULUX T/E PLUS 26 W/830 1)	405030034230	6 26	LUMILUX W	arm White	GX24q-3	1800
DULUX T/E PLUS 26 W/840 1)	405030034228	3 26	LUMILUX Co	ool White	GX24q-3	1800
DULUX T/E PLUS 32 W/827 1)	405030034860	5 32	LUMILUX IN	TERNA	GX24q-3	2400
DULUX T/E PLUS 32 W/830 1)	405030034858	2 32	LUMILUX W	arm White	GX24q-3	2400
DULUX T/E PLUS 32 W/840 1)	405030034856	8 32	LUMILUX Co	ool White	GX24q-3	2400
DULUX T/E PLUS 42 W/827 1)	405030042566	5 42	LUMILUX IN	TERNA	GX24q-4	3200
DULUX T/E PLUS 42 W/830 1)	405030042564	1 42	LUMILUX W	arm White	GX24q-4	3200
DULUX T/E PLUS 42 W/840 1)	405030042562	7 42	LUMILUX Co	ool White	GX24q-4	3200
Product name	Ra	I1 max. [mm]		3	No.	
DULUX T/E PLUS 13 W/827	8089	90	Α	10	1	
DULUX T/E PLUS 13 W/830	8089	90	Α	10	1	
DULUX T/E PLUS 13 W/840	8089	90	Α	10	1	
DULUX T/E PLUS 18 W/827 1)	8089	101	Α	10	1	
DULUX T/E PLUS 18 W/830 1)	8089	101	Α	10	1	
DULUX T/E PLUS 18 W/840 1)	8089	101	Α	10	1	
DULUX T/E PLUS 26 W/827 1)	8089	116	Α	10	1	
DULUX T/E PLUS 26 W/830 1)	8089	116	Α	10	1	
DULUX T/E PLUS 26 W/840 1)	8089	116	Α	10	1	
DULUX T/E PLUS 32 W/827 1)	8089	132	Α	10	1	



DULUX T/E PLUS 32 W/830 $^{1)}$

DULUX T/E PLUS 32 W/840 1)

DULUX T/E PLUS 42 W/827 1)

DULUX T/E PLUS 42 W/830 1)

DULUX T/E PLUS 42 W/840 1)

80...89

80...89

80...89

80...89

80...89

132

132

153

153

153

Α

Α

Α

Α

10

10

10

10

10

1

1

1







- Average life: 20,000 h (with QUICKTRONIC®)
- Color rendering index Ra: 80...89
- Dimmable (3...100 %)
- Short and compact pin-base lamp with triple-turn tubes
- Single-ended four-pin plug-in GX24q base with shortened base casing

Product benefits

- Extremely economical
- Good quality of light
- Excellent luminous flux
- Long service life
- Improved maintenance

Areas of application

- Offices, public buildings
- Shops
- Supermarkets and department stores
- Hotels, restaurants
- Industrial lighting
- Outdoor applications only in suitable luminaires

Equipment / Accessories

- Suitable for operation on electronic control gears

References / Links

For more information on QUICKTRONIC® electronic control gears, go to www.ledvance.com/quicktronic

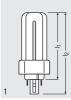
Safety advice





OSRAM DULUX® T/E CONSTANT CFLni, 3 tubes, with 4-pin base for ECG operation, CONSTANT







Product name	GTIN (EAN)	W				Im 25°C
DULUX T/E CONSTANT 26 W/830 1)	4050300425467	26	LUMILUX	Warm White	GX24q-3	1800
DULUX T/E CONSTANT 26 W/840 1)	4050300425443	26	LUMILUX	Cool White	GX24q-3	1800
DULUX T/E CONSTANT 32 W/830 2)	4050300425528	32	LUMILUX	Warm White	GX24q-3	2400
DULUX T/E CONSTANT 32 W/840 2)	4050300425504	32	LUMILUX	Cool White	GX24q-3	2400
DULUX T/E CONSTANT 42 W/830 2)	4050300425580	42	LUMILUX	Warm White	GX24q-4	3200
DULUX T/E CONSTANT 42 W/840 2)	4050300425566	42	LUMILUX	Cool White	GX24q-4	3200
Product name	Ka ∗	1 max. [mm]		a	No.	
	H _a		A	10		
name	8089 1	[mm]				
name DULUX T/E CONSTANT 26 W/830 1)	8089 1 8089 1	12	A	10		
name DULUX T/E CONSTANT 26 W/830 ¹⁾ DULUX T/E CONSTANT 26 W/840 ¹⁾	8089 1 8089 1 8089 1	12 12	A A	10		
DULUX T/E CONSTANT 26 W/830 ¹⁾ DULUX T/E CONSTANT 26 W/840 ¹⁾ DULUX T/E CONSTANT 32 W/830 ²⁾	8089 1 8089 1 8089 1 8089 1	12 12 28	A A A	10 10 10		

Available on request / For ECG operation only
 For ECG operation only

Product features

- Average life: 20,000 h (with QUICKTRONIC®)
- Color rendering index R_a: 80...89
- Luminous flux > 90 % in a temperature range from +10...+70 °C
- Dimmable (3...100 %)
- Short and compact pin-base lamp with triple-turn tubes
- Single-ended four-pin plug-in GX24q base with shortened base casing

Product benefits

- Very economical
- Excellent luminous flux at high and low ambient temperatures
- Good quality of light
- Long service life
- Improved maintenance

Areas of application

- Street and city lighting
- Industrial lighting
- Hot luminaires
- Locations with special thermal requirements
- Outdoor applications only in suitable luminaires

Equipment / Accessories

Suitable for operation on electronic control gears

References / Links

For more information on QUICKTRONIC® electronic control gears, go to www.ledvance.com/quicktronic

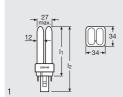
Safety advice





OSRAM DULUX® D CFLni, 2 tubes, with 2-pin base for CCG operation







Product name	GTIN (EAN)	W				Im 25°C
DULUX D 10 W/827	405030000811	0 10	LUMILU	IX INTERNA	G24d-1	600
DULUX D 10 W/830	405030002568	1 10	LUMILU	X Warm White	G24d-1	600
DULUX D 10 W/840	405030001059	5 10	LUMILU	IX Cool White	G24d-1	600
DULUX D 13 W/827	405030000812	7 13	LUMILU	IX INTERNA	G24d-1	900
DULUX D 13 W/830	405030002569	8 13	LUMILU	X Warm White	G24d-1	900
DULUX D 13 W/840	405030001062	5 13	LUMILU	IX Cool White	G24d-1	900
DULUX D 13 W/865	405030048710	6 13	LUMILU	IX Cool Daylight	G24d-1	855
DULUX D 18 W/827 1)	405030001146	2 18	LUMILU	IX INTERNA	G24d-2	1200
DULUX D 18 W/830 1)	405030002570	4 18	LUMILU	X Warm White	G24d-2	1200
DULUX D 18 W/840 1)	405030001205	6 18	LUMILU	IX Cool White	G24d-2	1200
DULUX D 18 W/865 1)	405030048712	0 18	LUMILU	IX Cool Daylight	G24d-2	1140
DULUX D 26 W/827	405030001191	2 26	LUMILU	IX INTERNA	G24d-3	1800
DULUX D 26 W/830	405030002571	1 26	LUMILU	X Warm White	G24d-3	1800
DULUX D 26 W/840	405030001204	9 26	LUMILU	IX Cool White	G24d-3	1800
DULUX D 26 W/865	405030048698	7 26	LUMILU	IX Cool Daylight	G24d-3	1710
Product name	Ra	[mm]	B 4	a	Q No.	
	R _a	+	B	10	No.	
name		[mm]			No.	
name DULUX D 10 W/827	8089	[mm] 87	В	10	No. 1	
DULUX D 10 W/827 DULUX D 10 W/830	8089 8089	87 87	B B	10	No. 1	
DULUX D 10 W/827 DULUX D 10 W/830 DULUX D 10 W/840	8089 8089 8089	87 87 87	B B B	10 10 10	No. 1 1 1	
DULUX D 10 W/827 DULUX D 10 W/830 DULUX D 10 W/840 DULUX D 13 W/827	8089 8089 8089 8089	87 87 87 115	B B B	10 10 10 10	1 1 1 1	
DULUX D 10 W/827 DULUX D 10 W/830 DULUX D 10 W/840 DULUX D 13 W/827 DULUX D 13 W/830	8089 8089 8089 8089 8089	87 87 87 115 115	B B B A A	10 10 10 10 10	1 1 1 1 1 1	
DULUX D 10 W/827 DULUX D 10 W/830 DULUX D 10 W/840 DULUX D 13 W/827 DULUX D 13 W/830 DULUX D 13 W/840	8089 8089 8089 8089 8089 8089	87 87 87 115 115 115	B B B A A	10 10 10 10 10 10	No. 1 1 1 1 1 1 1 1 1 1 1	
DULUX D 10 W/827 DULUX D 10 W/830 DULUX D 10 W/840 DULUX D 13 W/827 DULUX D 13 W/830 DULUX D 13 W/830 DULUX D 13 W/840 DULUX D 13 W/865	8089 8089 8089 8089 8089 8089	87 87 87 115 115 115	B B B A A A	10 10 10 10 10 10 10	No. 1 1 1 1 1 1 1 1 1 1 1 1 1 1 1 1 1	
DULUX D 10 W/827 DULUX D 10 W/830 DULUX D 10 W/840 DULUX D 13 W/827 DULUX D 13 W/830 DULUX D 13 W/830 DULUX D 13 W/865 DULUX D 18 W/827 1)	8089 8089 8089 8089 8089 8089 8089	87 87 115 115 115 115 115	B B B A A A A B	10 10 10 10 10 10 10 10	No. 1 1 1 1 1 1 1 1 1 1 1 1 1 1 1 1 1 1 1	
DULUX D 10 W/827 DULUX D 10 W/830 DULUX D 10 W/840 DULUX D 13 W/827 DULUX D 13 W/830 DULUX D 13 W/840 DULUX D 13 W/865 DULUX D 18 W/827 1) DULUX D 18 W/830 1)	8089 8089 8089 8089 8089 8089 8089 8089	87 87 87 115 115 115 115 1130	B B A A A B B B B	10 10 10 10 10 10 10 10 10	No. 1 1 1 1 1 1 1 1 1 1 1 1 1 1 1 1 1 1 1	
DULUX D 10 W/827 DULUX D 10 W/830 DULUX D 10 W/840 DULUX D 13 W/827 DULUX D 13 W/827 DULUX D 13 W/830 DULUX D 13 W/840 DULUX D 13 W/865 DULUX D 18 W/827 1) DULUX D 18 W/830 1) DULUX D 18 W/840 1)	8089 8089 8089 8089 8089 8089 8089 8089 8089	87 87 87 115 115 115 115 115 130 130	B B B A A A B B B B B B	10 10 10 10 10 10 10 10 10 10	No. 1 1 1 1 1 1 1 1 1 1 1 1 1 1 1 1 1 1 1	
DULUX D 10 W/827 DULUX D 10 W/830 DULUX D 10 W/840 DULUX D 13 W/827 DULUX D 13 W/827 DULUX D 13 W/840 DULUX D 13 W/840 DULUX D 13 W/865 DULUX D 18 W/827 10 DULUX D 18 W/830 11 DULUX D 18 W/840 11 DULUX D 18 W/865 11	8089 8089 8089 8089 8089 8089 8089 8089 8089	87 87 87 115 115 115 115 115 130 130	B B B A A A B B B B B B B	10 10 10 10 10 10 10 10 10 10 10	No. 1 1 1 1 1 1 1 1 1 1 1 1 1 1 1 1 1 1 1	
DULUX D 10 W/827 DULUX D 10 W/830 DULUX D 10 W/840 DULUX D 13 W/827 DULUX D 13 W/827 DULUX D 13 W/830 DULUX D 13 W/840 DULUX D 13 W/865 DULUX D 18 W/827 DULUX D 18 W/827 DULUX D 18 W/865 DULUX D 18 W/865	8089 8089 8089 8089 8089 8089 8089 8089 8089 8089	87 87 87 115 115 115 115 115 130 130 130 130	B B B A A A A B B B B B A A A A A A A A	10 10 10 10 10 10 10 10 10 10 10 10	No.] 1 1 1 1 1 1 1 1 1 1 1 1 1	







- Average life: 10,000 h
- Color rendering index R_a: 80...89
- Short and compact pin-base lamp with double-turn tubes
- Single-ended two-pin plug-in G24d base

Product benefits

- Extremely economical
- Good quality of light
- Excellent luminous flux
- Long service life
- Improved maintenance

Areas of application

- Offices, public buildings
- Shops
- Supermarkets and department stores
- Hotels, restaurants
- Industry
- Outdoor applications only in suitable luminaires

Equipment / Accessories

- Suitable for operation on conventional control gears

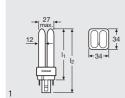
Safety advice





OSRAM DULUX® D/E CFLni, 2 tubes, with 4-pin base for ECG operation







Product name	GTIN (EAN)		W				Im 25°€	
DULUX D/E 10 W/827	405030001212	4	10	LUMILUX INTER	RNA	G24q-1	600	
DULUX D/E 10 W/830	405030041943	5	10	LUMILUX Warm	White	G24q-1	600	
DULUX D/E 10 W/840	405030001758	7	10	LUMILUX Cool V	Vhite	G24q-1	600	
DULUX D/E 13 W/827	405030001213	1	13	LUMILUX INTER	RNA	G24q-1	900	
DULUX D/E 13 W/830	405030038905	9	13	LUMILUX Warm	White	G24q-1	900	
DULUX D/E 13 W/840	405030001759	4	13	LUMILUX Cool V	Vhite	G24q-1	900	
DULUX D/E 18 W/827	405030001214	8	18	LUMILUX INTER	RNA	G24q-2	1200	
DULUX D/E 18 W/830	405030032721	1	18	LUMILUX Warm	White	G24q-2	1200	
DULUX D/E 18 W/840	405030001761	7	18	LUMILUX Cool V	Vhite	G24q-2	1200	
DULUX D/E 18 W/865	405030056494	4	18	LUMILUX Cool [Daylight	G24q-2	1140	
DULUX D/E 26 W/827	405030001223	0	26	LUMILUX INTER	RNA	G24q-3	1800	
DULUX D/E 26 W/830	405030032723	5	26	LUMILUX Warm	White	G24q-3	1800	
DULUX D/E 26 W/840	405030002030	3	26	LUMILUX Cool V	Vhite	G24q-3	1800	
DULUX D/E 26 W/865	400832118587	7	26	LUMILUX Cool [Daylight	G24q-3	1710	
Product name	Ra	[mm]		4	7	No.		
	R _a		A		10	No. 1		
name		[mm]	_			No.		
name DULUX D/E 10 W/827	8089	[mm] 87	A	1	10	<u>No.</u> 1		
name DULUX D/E 10 W/827 DULUX D/E 10 W/830	8089 8089	87 87	A A	1	10	No. 1		
DULUX D/E 10 W/827 DULUX D/E 10 W/830 DULUX D/E 10 W/840	8089 8089 8089	87 87 87	A A A	1 1 1	10 10 10	No. 1 1 1		
DULUX D/E 10 W/827 DULUX D/E 10 W/830 DULUX D/E 10 W/840 DULUX D/E 13 W/827	8089 8089 8089 8089	87 87 87 115	A A A	1 1 1	10 10 10	1 1 1 1		
DULUX D/E 10 W/827 DULUX D/E 10 W/830 DULUX D/E 10 W/840 DULUX D/E 13 W/827 DULUX D/E 13 W/830	8089 8089 8089 8089 8089	87 87 87 115 115	A A A	1 1 1	10 10 10 10	No. 1 1 1 1 1 1 1		
DULUX D/E 10 W/827 DULUX D/E 10 W/830 DULUX D/E 10 W/840 DULUX D/E 13 W/827 DULUX D/E 13 W/830 DULUX D/E 13 W/840	8089 8089 8089 8089 8089 8089	87 87 87 115 115	A A A A	1 1 1	10 10 10 10 10	1 1 1 1 1 1		
DULUX D/E 10 W/827 DULUX D/E 10 W/830 DULUX D/E 10 W/840 DULUX D/E 13 W/827 DULUX D/E 13 W/830 DULUX D/E 13 W/840 DULUX D/E 18 W/827	8089 8089 8089 8089 8089 8089 8089	87 87 87 115 115 115 130	A A A A A	1 1 1 1	10 10 10 10 10 10	No. 1 1 1 1 1 1 1 1 1 1 1 1 1		
DULUX D/E 10 W/827 DULUX D/E 10 W/830 DULUX D/E 10 W/840 DULUX D/E 13 W/827 DULUX D/E 13 W/830 DULUX D/E 13 W/840 DULUX D/E 18 W/827 DULUX D/E 18 W/827 DULUX D/E 18 W/830	8089 8089 8089 8089 8089 8089 8089	87 87 87 115 115 115 130	A A A A A A	1 1 1 1 1 1 1 1	10 10 10 10 10 10 10	No.] 1 1 1 1 1 1 1 1 1 1 1 1 1		
DULUX D/E 10 W/827 DULUX D/E 10 W/830 DULUX D/E 10 W/840 DULUX D/E 13 W/827 DULUX D/E 13 W/830 DULUX D/E 13 W/840 DULUX D/E 18 W/827 DULUX D/E 18 W/830 DULUX D/E 18 W/830 DULUX D/E 18 W/830	8089 8089 8089 8089 8089 8089 8089 8089	87 87 87 115 115 115 130 130	A A A A A A A		10 10 10 10 10 10 10 10	No. 1 1 1 1 1 1 1 1 1 1 1 1 1 1 1 1 1 1 1		
DULUX D/E 10 W/827 DULUX D/E 10 W/830 DULUX D/E 10 W/840 DULUX D/E 13 W/827 DULUX D/E 13 W/827 DULUX D/E 13 W/840 DULUX D/E 13 W/840 DULUX D/E 18 W/840 DULUX D/E 18 W/830 DULUX D/E 18 W/840 DULUX D/E 18 W/840 DULUX D/E 18 W/846	8089 8089 8089 8089 8089 8089 8089 8089 8089	87 87 87 115 115 115 130 130 130	A A A A A		10 10 10 10 10 10 10 10 10	No. 1 1 1 1 1 1 1 1 1 1 1 1 1 1 1 1 1 1 1		
DULUX D/E 10 W/827 DULUX D/E 10 W/830 DULUX D/E 10 W/840 DULUX D/E 13 W/827 DULUX D/E 13 W/827 DULUX D/E 13 W/840 DULUX D/E 18 W/840 DULUX D/E 18 W/827 DULUX D/E 18 W/830 DULUX D/E 18 W/840 DULUX D/E 18 W/865	8089 8089 8089 8089 8089 8089 8089 8089 8089 8089	87 87 87 115 115 115 130 130 130 149	A A A A A A A		10 10 10 10 10 10 10 10 10 10	No. 1 1 1 1 1 1 1 1 1 1 1 1 1 1 1 1 1 1 1		





- Average life: 20,000 h (with QUICKTRONIC®)
- Color rendering index Ra: 80...89
- Dimmable (3...100 %)
- Short and compact pin-base lamp with double-turn tubes
- Single-ended four-pin plug-in G24q base
- Operates on battery, solar and AC power with suitable electronic control gear

Product benefits

- Extremely economical
- Good quality of light
- Excellent luminous flux
- Long service life
- Improved maintenance

Areas of application

- Offices, public buildings
- Shops
- Supermarkets and department stores
- Hotels, restaurants
- Industry
- Outdoor applications only in suitable luminaires

Equipment / Accessories

- Suitable for operation on electronic control gears

References / Links

For more information on QUICKTRONIC® electronic control gears, go to www.ledvance.com/quicktronic

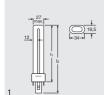
Safety advice





OSRAM DULUX® S Short CFLni, with 2-pin base for CCG operation







Product name	GTIN (EAN)		W				Im 25°C
DULUX S 5 W/827	4050300006	130	5	LUMILUX	INTERNA	G23	250
DULUX S 5 W/840	4050300010	564	5	LUMILUX	Cool White	G23	250
DULUX S 7 W/827	4050300005	997	7	LUMILUX	INTERNA	G23	400
DULUX S 7 W/827	4050300006	086	7	LUMILUX	INTERNA	G23	400
DULUX S 7 W/830	4050300025	735	7	LUMILUX	Warm White	G23	400
DULUX S 7 W/840	4050300010	571	7	LUMILUX	Cool White	G23	400
DULUX S 9 W/827	4050300006	000	9	LUMILUX	INTERNA	G23	600
DULUX S 9 W/830	4050300025	742	9	LUMILUX	Warm White	G23	600
DULUX S 9 W/840	4050300010	588	9	LUMILUX	Cool White	G23	600
DULUX S 11 W/827	4050300006	017	11	LUMILUX	INTERNA	G23	900
DULUX S 11 W/830	4050300025	759	11	LUMILUX	Warm White	G23	900
DULUX S 11 W/840	4050300010	618	11	LUMILUX	Cool White	G23	900
Product name	Ra	I1 max. [mm]			3	No.	
	R _a			B	10	No. 1	
name		[mm]				No. 1	
name DULUX S 5 W/827	8089	[mm] 85		В	10	No. 1	
DULUX S 5 W/827 DULUX S 5 W/840	8089 8089	85 85		B B	10	No. 1	
Name DULUX \$ 5 W/827 DULUX \$ 5 W/840 DULUX \$ 7 W/827	8089 8089 8089	85 85 114		B B B	10 10 10	No.] 1 1 1	
DULUX S 5 W/827 DULUX S 5 W/840 DULUX S 7 W/827 DULUX S 7 W/827	8089 8089 8089 8089	85 85 114 114		B B B	10 10 10 10	1 1 1 1	
DULUX S 5 W/827 DULUX S 5 W/840 DULUX S 7 W/827 DULUX S 7 W/827 DULUX S 7 W/827	8089 8089 8089 8089	85 85 114 114 114		B B B B	10 10 10 10 10 ¹⁾	1 1 1 1 1	
DULUX S 5 W/827 DULUX S 5 W/840 DULUX S 7 W/827 DULUX S 7 W/827 DULUX S 7 W/820 DULUX S 7 W/830 DULUX S 7 W/840	8089 8089 8089 8089 8089	85 85 114 114 114 114		B B B B B B	10 10 10 10 10 ¹⁾ 10	No. 1 1 1 1 1 1 1 1 1 1 1	
DULUX S 5 W/827 DULUX S 5 W/840 DULUX S 7 W/827 DULUX S 7 W/827 DULUX S 7 W/830 DULUX S 7 W/840 DULUX S 9 W/827	8089 8089 8089 8089 8089 8089	85 85 114 114 114 114 114		B B B B B	10 10 10 10 10 ¹⁾ 10 10	No. 1 1 1 1 1 1 1 1 1 1 1 1 1 1 1 1	
DULUX S 5 W/827 DULUX S 5 W/840 DULUX S 7 W/827 DULUX S 7 W/827 DULUX S 7 W/830 DULUX S 7 W/840 DULUX S 9 W/827 DULUX S 9 W/827	8089 8089 8089 8089 8089 8089 8089	85 85 114 114 114 114 114 144 144		B B B B A A	10 10 10 10 10 10 10 10 10	No. 1 1 1 1 1 1 1 1 1 1 1 1 1 1 1 1 1 1 1	
DULUX S 5 W/827 DULUX S 5 W/840 DULUX S 7 W/827 DULUX S 7 W/827 DULUX S 7 W/830 DULUX S 7 W/840 DULUX S 9 W/827 DULUX S 9 W/827 DULUX S 9 W/830 DULUX S 9 W/840	8089 8089 8089 8089 8089 8089 8089 8089	85 85 114 114 114 114 114 144 144		B B B B A A A	10 10 10 10 10 10 10 10 10 10 10 10 10 1	No. 1 1 1 1 1 1 1 1 1 1 1 1 1 1 1 1 1 1 1	







- Average life: 10,000 h
- Color rendering index $R_{\rm a}$ for lamps with white light: 80...89
- Also available in red, green and blue
- Short and compact pin-base lamp with single-turn tubes
- Single-ended two-pin plug-in G23 base

Product benefits

- Extremely economical
- Good quality of light
- Extremely low profile
- Long service life
- Improved maintenance

Areas of application

- Ideal for cost-effective creative illumination and decoration
- Offices, public buildings
- Shops
- Supermarkets and department stores
- Hotels, restaurants
- Outdoor applications only in suitable luminaires

Equipment / Accessories

- Suitable for operation on conventional control gears





OSRAM DULUX® S/E Short CFLni, with 4-pin base for ECG operation







Product name	GTIN (EAN)	W				Im 25°C
DULUX S/E 7 W/827 1)	405030001764	3 7	LUMILUX	(INTERNA	2G7	400
DULUX S/E 7 W/830 1)	405030059198	3 7	LUMILU	Warm White	2G7	400
DULUX S/E 7 W/840 1)	405030002016	7 7	LUMILU	Cool White	2G7	400
DULUX S/E 9 W/827 1)	405030001765	5 9	LUMILU	(INTERNA	2G7	600
DULUX S/E 9 W/830 1)	4050300589398	8 9	LUMILU	(Warm White	2G7	600
DULUX S/E 9 W/840 1)	405030002017	4 9	LUMILUX	Cool White	2G7	600
DULUX S/E 11 W/827 1)	405030001766	2 11	LUMILU	(INTERNA	2G7	900
DULUX S/E 11 W/830 1)	405030058937	4 11	LUMILU	(Warm White	2G7	900
DULUX S/E 11 W/840 1)	405030002018	1 11	LUMILU	Cool White	2G7	900
Product name	Ra	[mm]		4	No.	
DULUX S/E 7 W/827 1)	8089	114	Α	10	1	
DULUX S/E 7 W/830 1)	8089	114	Α	10	1	
DULUX S/E 7 W/840 1)	8089	114	Α	10	1	
DULUX S/E 9 W/827 1)	8089	144	Α	10	1	
DULLIN O/F O M/OOO 1)	8089	144	Α	10	1	
DULUX S/E 9 W/830 1)	0009					
DULUX S/E 9 W/840 1)	8089	144	Α	10	1	
			A A	10 10	1	
OULUX S/E 9 W/840 1)	8089	144			1 1 1	

1) For ECG operation only

Product features

- Average life: 20,000 h (with QUICKTRONIC®)
- Color rendering index Ra: 80...89
- Dimmable (3...100 %)
- Short and compact pin-base lamp with single-turn tubes
- Single-ended four-pin plug-in 2G7 base
- Operates on battery, solar and AC power with suitable electronic control gear

Product benefits

- Extremely economical
- Good quality of light
- Improved maintenance
- Low power consumption (7 W, 9 W, 11 W)
- Long service life
- Extremely low profile

Areas of application

- Offices, public buildings
- Shops
- Supermarkets and department stores
- Hotels, restaurants
- Outdoor applications only in suitable luminaires

Equipment / Accessories

- Suitable for operation on electronic control gears

References / Links

For more information on QUICKTRONIC® electronic control gears, go to www.ledvance.com/quicktronic

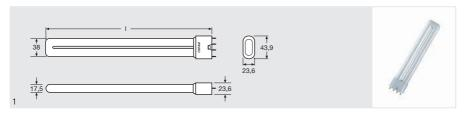
Safety advice





OSRAM DULUX® L LUMILUX® CFLni, with 4-pin 2G11 base for ECG/CCG operation





Product name	GTIN (EAN)	W			Im 25°C
DULUX L 18 W/827 2G11 1)	4050300010748	18	LUMILUX INTERNA	2G11	1200
DULUX L 18 W/830 2G11 1)	4050300010731	18	LUMILUX Warm White	2G11	1200
DULUX L 18 W/840 2G11 1)	4050300010724	18	LUMILUX Cool White	2G11	1200
DULUX L 24 W/827 2G11 1)	4050300010779	24	LUMILUX INTERNA	2G11	1800
DULUX L 24 W/830 2G11 1)	4050300010762	24	LUMILUX Warm White	2G11	1800
DULUX L 24 W/840 2G11 1)	4050300010755	24	LUMILUX Cool White	2G11	1800
DULUX L 36 W/827 2G11 1)	4050300010809	36	LUMILUX INTERNA	2G11	2900
DULUX L 36 W/830 2G11 1)	4050300010793	36	LUMILUX Warm White	2G11	2900
DULUX L 36 W/835 2G11 1)	4050300295930	36	LUMILUX White	2G11	2900
DULUX L 36 W/840 2G11 1)	4050300010786	36	LUMILUX Cool White	2G11	2900
DULUX L 36 W/865 2G11 1)	4050300328263	36	LUMILUX Cool Daylight	2G11	2750
DULUX L 40 W/830 2G11 2)	4050300298894	40	LUMILUX Warm White	2G11	3500
DULUX L 40 W/840 2G11 2)	4050300279909	40	LUMILUX Cool White	2G11	3500
DULUX L 40 W/865 2G11 2)	4050300592008	40	LUMILUX Cool Daylight	2G11	3325
DULUX L 55 W/827 2G11 2)	4050300315881	55	LUMILUX INTERNA	2G11	4800
DULUX L 55 W/830 2G11 2)	4050300298917	55	LUMILUX Warm White	2G11	4800
DULUX L 55 W/835 2G11 2)	4050300295978	55	LUMILUX White	2G11	4800
DULUX L 55 W/840 2G11 2)	4050300295879	55	LUMILUX Cool White	2G11	4800
DULUX L 55 W/865 2G11 2)	4050300553900	55	LUMILUX Cool Daylight	2G11	4550
DULUX L 80 W/830 2G11 2)	4050300665467	80	LUMILUX Warm White	2G11	6500
DULUX L 80 W/840 2G11 2)	4050300665481	80	LUMILUX Cool White	2G11	6500





1) For ECG and CCG operation 2) For ECG operation only

Product features

- Short and compact pin-base lamp with double-turn tubes
- Single-ended four-pin plug-in 2G11 base
- Dimmable (1...100 % with QUICKTRONIC® QTi DALI/DIM)
- Color rendering index Ra: 80...89
- Average life: 20,000 h (with QUICKTRONIC®)
- Operates on battery, solar and AC power with suitable electronic control gear

Product benefits

- Very economical
- Outstanding luminous flux
- Outstanding luminous efficiency
- Long service life
- Less than half as long as tubular fluorescent lamps
- Improved maintenance

Areas of application

- Offices, public buildings
- Shops
- Supermarkets and department stores
- Hotels, restaurants
- Industry
- Outdoor applications only in suitable luminaires

Equipment / Accessories

- Suitable for standard control gears and starters
- Suitable for operation on electronic and conventional control gears

References / Links

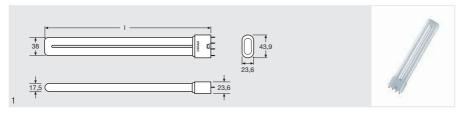
For more information on QUICKTRONIC® electronic control gears, go to www.ledvance.com/quicktronic





OSRAM DULUX® L LUMILUX® DE LUXE CFLni, with 4-pin 2G11 base for ECG/CCG operation, high color rendering





Product name	GTIN (EAN)	W				Im 25°C
DULUX L 36 W/930 2G11 1)	4050300018393	36	LUMILUX DE	LUXE Warm White	2G11	2350
DULUX L 36 W/954 2G11 1)	4050300018461	36	LUMILUX DE	LUXE Daylight	2G11	2350
DULUX L 55 W/930 2G11 2)	4050300370705	55	LUMILUX DE	LUXE Warm White	2G11	4000
DULUX L 55 W/954 2G11 2)	4050300321400	55	LUMILUX DE	LUXE Daylight	2G11	4000
Product name	Ra	[mm]		a	No.	
		1 [mm]	A	10		
name	≥90					
name DULUX L 36 W/930 2G11 ¹⁾	≥90 4 ≥90 4	411	A	10		

¹⁾ For ECG and CCG operation 2) For ECG operation only

Product features

- Short and compact pin-base lamp with double-turn tubes
- Single-ended four-pin plug-in 2G11 base
- Color rendering index R_a: ≥ 90
- Average life: 20,000 h (with QUICKTRONIC®)

Product benefits

- Very economical and efficient
- Good quality of light
- Outstanding luminous efficiency
- Long service life
- Improved maintenance

Areas of application

- Offices, public buildings
- Shops
- Supermarkets and department stores
- Hotels, restaurants
- Industry
- Outdoor applications only in suitable luminaires

Equipment / Accessories

 Suitable for operation on electronic and conventional control gears

References / Links

For more information on QUICKTRONIC® electronic control gears, go to www.ledvance.com/quicktronic

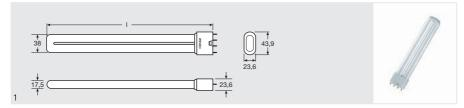
Safety advice





CFLni, with 4-pin 2G11 base for ECG/CCG operation, for low temperatures





Product name	GTIN (EAN)	W				Im 25°C
DULUX L SP 18 W/830 2G11	4050300300276	3 18	LUMILUX V	Warm White	2G11	1200
DULUX L SP 18 W/840 2G11	4008321280497	7 18	LUMILUX (Cool White	2G11	1200
DULUX L SP 24 W/830 2G11	4050300300238	3 24	LUMILUX V	Varm White	2G11	1800
DULUX L SP 24 W/840 2G11	4008321280510) 24	LUMILUX (Cool White	2G11	1800
Product name	Ra	[mm]	B. Ø	a	No.	
	R _a	1 [mm] 209	B 4	10		
name						
name DULUX L SP 18 W/830 2G11	8089	209	A	10		

Product features

- Short and compact pin-base lamp with double-turn tubes
- Single-ended four-pin plug-in 2G11 base
- Average life: 20,000 h (with QUICKTRONIC®)
- Color rendering index R_a: 80...89

Product benefits

- Very economical
- Optimum luminous flux at low ambient temperatures (+5 °C)
- Good quality of light
- Long service life

Areas of application

- Street and city lighting
- Industry
- Applications with special thermal requirements
- Outdoor applications only in suitable luminaires

Equipment / Accessories

 Suitable for operation on electronic and conventional control gears

References / Links

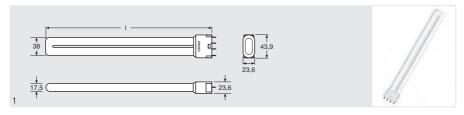
For more information on QUICKTRONIC® electronic control gears, go to www.ledvance.com/quicktronic

Safety advice









Product name	GTIN (EAN)	W			lm 25°C	Im 35°C
DULUX L HE 26 W/840 2GX11 1)	4008321508713	3 26	LUMILUX	Cool White	2470	2600
DULUX L HE 28 W/830 2GX11 1)	400832129671	9 28	LUMILUX	Warm White	2700	2800
DULUX L HE 28 W/840 2GX11 1)	400832129675	7 28	LUMILUX	Cool White	2700	2800
Product name	Ra	[mm]		8	No.	
DULUX L HE 26 W/840 2GX11 1)	8089	533	A+	10	1	
DULUX L HE 28 W/830 2GX11 1)	8089	565	A+	10	1	
DULUX L HE 28 W/840 2GX11 1)	8089	565	A+	10	1	

¹⁾ For ECG operation only

- Short and compact pin-base lamp with double-turn tubes
- Single-ended four-pin plug-in 2GX11 base
- Luminous efficacy: 100 lm/W (at ambient temperature 35 °C)
- Long average life: 20,000 h (with QUICKTRONIC®)
- Dimmable (1...100 %)
- Color rendering index Ra: 80...89

Product benefits

- A new generation of highly efficient and costeffective luminaires can now be created
- Very good luminous flux
- Good quality of light
- Optimized for indoor lighting, max. luminous flux at ambient temperature 35 °C
- Improved maintenance

Areas of application

- Direct and indirect lighting
- Shops
- Hotels, restaurants
- Industry, trade and commerce
- Offices, public buildings
- Industry
- Outdoor applications only in suitable luminaires

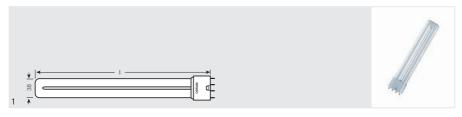
Equipment / Accessories

Suitable for operation on electronic control gears









Product name	GTIN (EAN)	W				Im 25°C
DULUX L XT 18 W/840 2G11 1)	4008321507594	18	LUMILUX	Cool White	2G11	1200
DULUX L XT 24 W/840 2G11 1)	4008321507631	24	LUMILUX	Cool White	2G11	1800
DULUX L XT 36 W/840 2G11 1)	4008321507679	36	LUMILUX	Cool White	2G11	2900
Product name	Ra	nm]		4	No.	
	R _a		A	10	No. 1	
name		7			No. 1	

¹⁾ For ECG and CCG operation 2) For ECG operation only

- Short and compact pin-base lamp with double-turn tubes
- Single-ended four-pin plug-in 2G11 base
- Average life: 36,000 h (with QUICKTRONIC®)
- Color rendering index R_a: 80...89
- Dimmable (1...100 %)

Product benefits

- Extremely economical
- Low total cost of ownership
- Excellent luminous flux
- Good quality of light
- Improved maintenance

Areas of application

- Direct and indirect lighting
- Street and city lighting
- Offices, public buildings
- Shops
- Supermarkets and department stores
- Hotels, restaurants
- Industry
- Outdoor applications only in suitable luminaires

References / Links

For more information on QUICKTRONIC® electronic control gears, go to www.ledvance.com/quicktronic

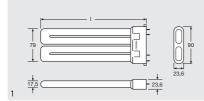
Safety advice





Flat CFLni, 2 tubes, with 4-pin base for ECG/CCG operation







Product name	GTIN (EAN)	W				Im 25°C
DULUX F 18 W/830 2G10	4050300333540	18	LUMILU	X Warm White	2G10	1100
DULUX F 18 W/840 2G10	4050300333526	3 18	LUMILU	X Cool White	2G10	1100
DULUX F 24 W/827 2G10	4050300333625	5 24	LUMILU	X INTERNA	2G10	1700
DULUX F 24 W/830 2G10	4050300333601	24	LUMILU	X Warm White	2G10	1700
DULUX F 24 W/840 2G10	4050300333588	3 24	LUMILU	X Cool White	2G10	1700
DULUX F 36 W/827 2G10	4050300312187	7 36	LUMILU	X INTERNA	2G10	2800
DULUX F 36 W/830 2G10	4050300299051	36	LUMILU	X Cool White	2G10	2800
DULUX F 36 W/840 2G10	4050300299037	7 36	LUMILU	X Cool White	2G10	2800
Product name	Ra	[mm]		4	No.	
DULUX F 18 W/830 2G10	8089	122	Α	10	1	
DULUX F 18 W/840 2G10	8089	122	A	10	1	
DULUX F 24 W/827 2G10	8089	165	Α	10	1	
DULUX F 24 W/830 2G10	8089	165	Α	10	1	
DULUX F 24 W/840 2G10	8089	165	Α	10	1	
DULUX F 36 W/827 2G10	8089	217	Α	10	1	
DULUX F 36 W/830 2G10	8089	217	Α	10	1	
DULUX F 36 W/840 2G10	8089	217	A	10	1	

Product features

- Short and compact pin-base lamp with double-turn tubes
- Single-ended four-pin plug-in 2G10 base
- Average life: 10,000 h
- Color rendering index Ra: 80...89

Product benefits

- Very economical
- Good quality of light
- Excellent luminous efficiency
- Extremely low profile
- Long service life

Areas of application

- Offices, public buildings
- Shops
- Supermarkets and department stores
- Hotels, restaurants
- Industry
- Outdoor applications only in suitable luminaires

Equipment / Accessories

Suitable for operation on electronic and conventional control gears

References / Links

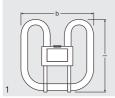
For more information on QUICKTRONIC® electronic control gears, go to www.ledvance.com/quicktronic

Safety advice











Product name	GTIN (EAN)	W				Im 25°C
CFL SQUARE 16 W/827 GR8	405030081685	2 16	LUMILUX	INTERNA	GR8	1050
CFL SQUARE 16 W/835 GR8	405030081683	8 16	LUMILUX	White	GR8	1050
CFL SQUARE 28 W/827 GR8	4050300816913	3 28	LUMILUX	INTERNA	GR8	2050
CFL SQUARE 28 W/835 GR8	405030081693	7 28	LUMILUX	White	GR8	2050
Product name	Ra	[mm]		a	No.	
CFL SQUARE 16 W/827 GR8	8089	138 1)	В	20	1	
CFL SQUARE 16 W/835 GR8	8089	138 ¹)	В	20	1	
CFL SQUARE 28 W/827 GR8	8089	205 1)	Α	20	1	
CFL SQUARE 28 W/835 GR8	8089	205 1)	Α	20	1	

¹⁾ Maximum

- Single-ended two-pin plug-in GR8 base
- Short and compact pin-base lamp with double-turn tubes
- Color rendering index R_a: 80...89

Product benefits

- Square shape provides uniform distribution of light
- No shadows at either end and no dark patches
- Extremely low profile
- Very economical
- Good quality of light
- Long service life

Areas of application

- Low-profile wall and ceiling luminaires
- Public buildings, reception areas, offices, corridors, etc.
- Shops
- Supermarkets and department stores
- Hotels, restaurants
- Industry
- Outdoor applications only in suitable luminaires

Equipment / Accessories

- Suitable for operation on conventional control gears

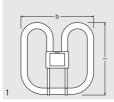
Safety advice





OSRAM CFL SQUARE® 4 pins Square CFLni with 4-pin GR10q base for ECG/CCG operation







Product name	GTIN (EAN)	W				Im 25°C
CFL SQUARE 16 W/827 GR10Q	405030081689	90 16	LUMILUX	X INTERNA	GR10q	1050
CFL SQUARE 16 W/835 GR10Q	405030081687	76 16	LUMILUX	X White	GR10q	1050
CFL SQUARE 28 W/827 GR10Q	405030081695	51 28	LUMILUX	X INTERNA	GR10q	2050
CFL SQUARE 28 W/835 GR10Q	405030081698	32 28	LUMILUX	X White	GR10q	2050
CFL SQUARE 38 W/827 GR10Q	405030081700	02 38	LUMILUX	X INTERNA	GR10q	2700
CFL SQUARE 38 W/835 GR10Q	405030081702	26 38	LUMILUX	X White	GR10q	2700
Product name	Ra	[mm]		4	No.	
CFL SQUARE 16 W/827 GR10Q	8089	138 ¹)	Α	20	1	
CFL SQUARE 16 W/835 GR10Q	8089	138 ¹)	Α	20	1	
CFL SQUARE 28 W/827 GR10Q	8089	205 1)	Α	20	1	
CFL SQUARE 28 W/835 GR10Q	8089	205 1)	Α	20	1	
CFL SQUARE 28 W/835 GR10Q CFL SQUARE 38 W/827 GR10Q	8089 8089	205 ¹⁾	A A	20 20	1 1	

1) Maximum

Product features

- Short and compact pin-base lamp with double-turn tubes
- Single-ended four-pin plug-in GR10q base
- Color rendering index Ra: 80...89

Product benefits

- Square shape provides uniform distribution of light
- No shadows at either end and no dark patches
- Very economical
- Extremely low profile
- Good quality of light
- Long service life

Areas of application

- Low-profile wall and ceiling luminaires
- Public buildings, reception areas, offices, corridors, etc.
- Shops
- Supermarkets and department stores
- Hotels, restaurants
- Outdoor applications only in suitable luminaires

Equipment / Accessories

Suitable for operation on electronic and conventional control gears

References / Links

For more information on QUICKTRONIC® electronic control gears, go to www.ledvance.com/quicktronic

Safety advice





Technical data

Lamp OSRAM DULUX® Wattage	Lamp voltag at 50/60 Hz V	ge at HF mode V	Lamp curre at 50/60 Hz mA	nt at HF mode mA	System wattage ECG mode* W	Lumi- nance cd/cm ² LF 827, 830, 840	PF correction Parallel capac- itor ¹⁾ CCG mode 230 V/50 Hz µF	Series capac- itor ²⁾ CCG mode
CFL SQUARE 16	103	84	195	180	_	_	2.0	_
CFL SQUARE 28	108	95	320	260	_	_	3.0	_
CFL SQUARE 38	110	97	430	355	_	-	4.5	_
DULUX S 5	35	_	180	-	_	2.5	2.2	_
DULUX S 7	47	_	175	_	_	2.6	2.1	
DULUX S 9	60	_	170	_	_	2.8	2.0	_
DULUX S 11	91	_	155	_	_	2.7	1.7	_
DULUX D 10	64	_	190	_	_	4.0	2.2	
DULUX D 13	91	_	175	_	_	4.0	1.8	_
DULUX D 18	100	_	220	_	_	4.5	2.2	1.7
DULUX D 26	105	_	325	_	_	5.5	3.2	2.5
DULUX T 13	91	_	175	_	_	4.2	1.8	1.4
DULUX T 18	100	_	225	_	_	4.7	2.3	1.7
DULUX T 26	105	_	325	_	_	6.0	3.3	2.5
DULUX S/E 7	_	37	_	175	9	2.6	_	_
DULUX S/E 9	_	48	_	170	12	2.8	_	_
DULUX S/E 11	_	75	_	150	14	2.7	_	_
DULUX D/E 10	_	51	_	190	12	4.0	_	_
DULUX D/E 13	_	77	_	165	14	4.0	_	_
DULUX D/E 18 ³⁾	_	80	_	210	20	4.5	_	
DULUX D/E 26 ³⁾	_	80	_	300	28	5.5	_	_
DULUX T/E 13	_	77	_	165	14	4.2	_	_
DULUX T/E 18	_	80	_	210	20	4.7	_	
DULUX T/E 26 ⁴⁾	_	80	_	300	28	6.0	_	_
DULUX T/E 32 ³⁾⁴⁾	_	100	_	320	35	6.5	_	_
DULUX T/E 42 ³⁾⁴⁾	_	135	_	320	46	7.0	_	_
DULUX L 18 ³⁾⁵⁾	58	50	375	320	19	2.1	4.2	2.7
DULUX L 24 ³⁾⁵⁾	87	75	345	300	27	2.1	3.6	2.7
DULUX L 36 ³⁾⁵⁾	106	90	435	360	39	2.8	4.4	3.4
DULUX L 40 ⁴⁾	-	126	_	320	45	2.3	_	_
DULUX L 55 ³⁾⁴⁾	_	101	_	550	61	3.2	_	_
DULUX L 80 ⁴⁾	_	145	_	555	86	3.2	_	_
DULUX L DE LUXE 36	106	90	435	360	39	2.3	4.4	3.4
DULUX L DE LUXE 55	-	101	_	550	61	2.7	_	_
DULUX L HE 26 W	_	157	_	170	30	**	-	_
DULUX L HE 28 W	_	147	_	190	31	1.9	_	_
DULUX F 18	58	50	375	320	19	2.4	4.2	2.7
DULUX F 24	87	75	345	300	27	2.5	3.6	2.7
DULUX F 36	106	90	435	360	39	3.0	4.4	3.4



^{*}EGG also available in two-lamp version
** Under clarification
For QUICKTRONIC* electronic control gears, see Section 16
For detailed technical information, see the "Technical Guides"

¹⁾ Design for cos phi = 0.95, dielectric strength of the capacitors 250 V_{acc} capacitance tolerance ±10 % 2) To maintain the specified operating and preheating values, close-tolerance capacitors (±2 %) and series reactors (±2 %) are noticed for series compensation. Check the product ranges of leading manufacturers | Dielectric strength of the capacitors 450 V AC

Technical data

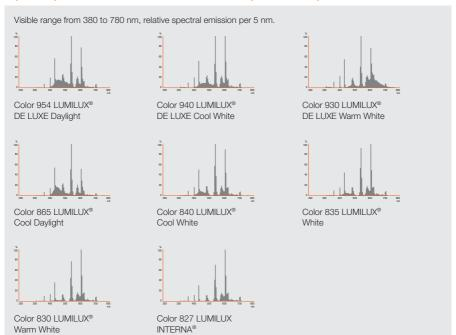
Lamp		I max.	IEC	I1 max.	I2 max.	IEC
Wattage		[mm]	I max. [mm]	[mm]	[mm]	It max. [mm]
	_					
	Base	Length	Length acc.	Length	Length	Length acc.
		I max.	to IEC I max.	I₁ max.	l ₂ max.	to IEC I ₁ max.
DULUX S 5	G23	_	_	85	108	85
DULUX S 7	G23	_	_	114	137	115
DULUX S 9	G23	_	_	144	167	145
DULUX S 11	G23	_	_	214	237	215
DULUX S/E 7	2G7	114	115	_	_	_
DULUX S/E 9	2G7	144	145	-	-	_
DULUX S/E 11	2G7	214	215	-	-	_
DULUX D 10	G24d-1	_	_	87	110	95
DULUX D 13	G24d-1	-	-	115	138	130
DULUX D 18	G24d-2	_	_	130	153	140
DULUX D 26	G24d-3	-	-	149	172	160
DULUX D/E 10	G24q-1	_	_	87	103	95
DULUX D/E 13	G24q-1	-	-	115	131	130
DULUX D/E 18 ¹⁾	G24q-2	-	-	130	146	140
DULUX D/E 26 ¹⁾	G24q-3	_	-	149	165	160
DULUX T PLUS 13	GX24d-1	-	-	90	113	90
DULUX T PLUS 18	GX24d-2	_	_	101	124	110
DULUX T PLUS 26	GX24d-3	_	-	116	139	130
DULUX T/E PLUS 13	GX24q-1	_	_	90	106	90
DULUX T/E PLUS 18	GX24q-2	_	_	101	117	110
DULUX T/E PLUS 26	GX24q-3	_	-	116	132	130
DULUX T/E PLUS 32 ²⁾	GX24q-3	_	_	132	148	145
DULUX T/E PLUS 42 ²⁾	GX24q-4	-	-	153	169	155
DULUX T/E CONSTANT 26	GX24q-3	_	_	112	128	130
DULUX T/E CONSTANT 32	GX24q-3	_	_	128	144	145
DULUX T/E CONSTANT 42	GX24q-4	_	_	149	165	155
DULUX L 18 ¹⁾	2G11	217	225	_	_	
DULUX L 24 ¹⁾	2G11	317	320	_	_	
DULUX L 36 ¹⁾	2G11	411	415	-	_	
DULUX L 40 ³⁾	2G11	533	535	_	_	
DULUX L 55 ¹⁾³⁾	2G11	533	535	-	-	
DULUX L 80 ³⁾	2G11	565	565	_	_	
DULUX L SP 18	2G11	209	225	-	-	_
DULUX L SP 24	2G11	309	320	-	-	
DULUX L HE 26	2GX11	533	u.c.	_	_	
DULUX L HE 28	2GX11	565	565	-	-	
DULUX F 18	2G10	122	122	_	_	
DULUX F 24	2G10	165	165	_	_	
DULUX F 36	2G10	217	217	_	_	_

	A in mm	B in mm	C in mm	D in mm	E in mm	F in mm	G in mm
CFL SQUARE 16	max. 138.0	max. 141.0	max. 9.9	max. 4.5	max. 42.0	max. 33.0	57.0
CFL SQUARE 28	max. 205.0	max. 207.0	max. 9.9	max. 4.5	max. 42.0	max. 33.0	93.0
CEL CULIABE 38	may 205.0	may 207 0	may 0.0	may 15	may 42 ft	max 33 U	03.0

For details of the geometry and diagram, see "CFLni Technical Guide"



Spectral power distribution of OSRAM DULUX® pin-base lamps





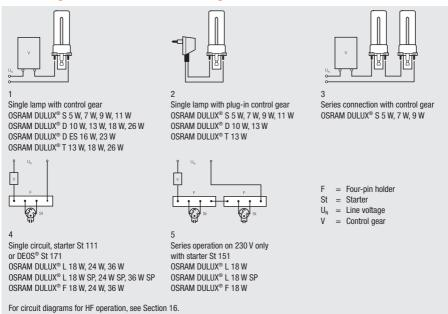
Light colors and color rendering properties according to EN 12464-1/DIN 5035 for OSRAM DULUX® pin-base lamps

1 A	954 LUMILUX® DE LUXE	940 LUMILUX® DE LUXE	930 LUMILUX® DE LUXE
R _a 90 99	Daylight	Cool White	Warm White
	5400 K	4000 K	3000 K
1 B	865 LUMILUX®	840 LUMILUX®	835 LUMILUX®
Ra 80 89	Cool Daylight	Cool White	White
	6500 K	4000 K	3500 K
			830 LUMILUX® Warm White
			3000 K
			827 LUMILUX INTERNA®
			2700 K
	R _a 90 99	R _e 90 99 Daylight 5400 K 1 B 865 LUMILUX® R _e 80 89 Cool Daylight	R _o 90 99 Daylight Cool White 5400 K 4000 K 1 B 865 LUMILUX® 840 LUMILUX® R _o 80 89 Cool Daylight Cool White

For an explanation of light colors, see page 9.40 ff.

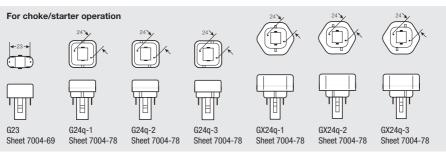


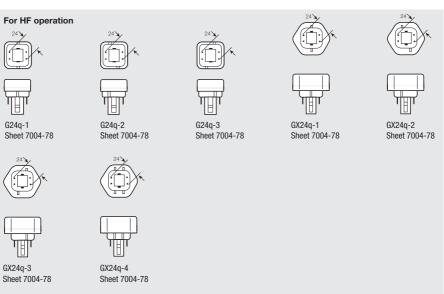
Circuit diagrams for conventional control gears

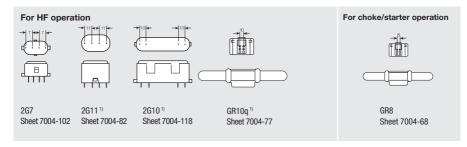




Bases IEC/EN 60061-1







1) Also for choke/starter operation





Halogen lamps

HALOGEN CLASSIC A	13.02
HALOGEN CLASSIC B	13.03
HALOGEN CLASSIC BW	13.04
HALOGEN CLASSIC P	13.05
HALOGEN CLASSIC R50	13.06
HALOGEN CLASSIC R63	13.07
HALOLUX® T	13.08
HALOLUX CERAM®	13.09
HALOPIN® PRO	13.10
HALOPIN® OVEN	13.11
DECOPIN®	13.12
OSRAM HALOPAR® PRO	13.13
OSRAM HALOPAR® 16 GU10/GZ10	13.14
OSRAM HALOPAR® 16 E14	13.15
OSRAM HALOPAR® 20 GU10	13.16
OSRAM HALOPAR® 20 E27	13.17
OSRAM HALOPAR® 30	13.18
OSRAM HALOPAR® 38	13.19
HALOLINE® PRO	13.20
HALOLINE® Standard	13.21
HALOSTAR® PRO	13.22
HALOSTAR STARLITE®	13.23
HALOSTAR® Standard	13.24
HALOSTAR® 24 V	13.25
halostar® oven	13.26
HALOSPOT® 111 PRO	13.27
HALOSPOT® 111	13.28
HALOSPOT® 70	13.29
HALOSPOT® 48	13.30
DECOSTAR® 51 PRO	13.31
DECOSTAR® 51 TITAN	13.32
DECOSTAR® 35 TITAN	13.33
DECOSTAR® 51 ALU	13.34
DECOSTAR® 51 COOL BLUE®	13.35
DECOSTAR® 51S Standard	13.36
DECOSTAR® 35	13.37
Bases IEC/EN 60061-1	13.38







Product name	GTIN (EAN)	W	٧	lm		d [mm]	[mm]	t[h]		4	No.
HAL CL A 20 W 230 V E27	4008321927163	20	230	235	E27	55	97	2000	D	20	1
HAL CL A 30 W 230 V E27	4008321211828	30	230	405	E27	55	97	2000	D	20	1
HAL CL A 46 W 230 V E27	4008321212078	46	230	700	E27	55	97	2000	D	20	1
HAL CL A 57 W 230 V E27	4008321927187	57	230	915	E27	55	97	2000	D	20	1
HAL CL A 77 W 230 V E27	4008321927200	77	230	1320	E27	55	97	2000	D	20	1
HAL CL A 116 W 230 V E27	4008321928153	116	230	2135	E27	55	97	2000	D	20	1

Product features

- Average life: 2,000 hours
- 100 % dimmable
- Perfect color rendering (Ra: 100)

Product benefits

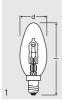
- Simple direct replacement for conventional incandescent lamps
- The same pleasant quality of light as that of an incandescent lamp
- Instant 100 % light, no warm-up time
- Contains no mercury
- UV filter

- General illumination
- Mood lighting
- Entrance lighting
- Restaurants, hotels and similar prestigious applications





Halogen lamps, classic mini-candle shape





Product name	GTIN (EAN)	W	٧	lm		d [mm]	[mm]	t [h]		4	No.
HAL CL B 20 W 230 V E14	4008321927286	20	230	235	E14	35	104	2000	D	20	1
HAL CL B 30 W 230 V E14	4008321212153	30	230	405	E14	35	104	2000	D	20	1
HAL CL B 46 W 230 V E14	4008321927309	46	230	700	E14	35	104	2000	D	20	1

Product features

- Average life: 2,000 hours
- 100 % dimmable
- Perfect color rendering (Ra: 100)

Product benefits

- Simple direct replacement for conventional incandescent lamps
- The same pleasant quality of light as that of an incandescent lamp
- Instant 100 % light, no warm-up time
- Contains no mercury
- UV filter

- General illumination
- Dining table lighting
- Entrance lighting
- Restaurants, hotels and similar prestigious applications





Halogen lamps, classic wound mini-candle shape





Product name	GTIN (EAN)	W	٧	lm		d [mm]	[mm]	t [h]		4	Q No.
HAL CL BW 30 W 230 V E14	4008321927385	30	230	405	E14	35	104	2000	D	20	1
HAL CL BW 46 W 230 V E14	4008321984906	46	230	700	E14	35	104	2000	D	20	1

Product features

- Average life: 2,000 hours
- 100 % dimmable
- Perfect color rendering (Ra: 100)

Product benefits

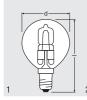
- Simple direct replacement for conventional incandescent lamps
- The same pleasant quality of light as that of an incandescent lamp
- Instant 100 % light, no warm-up time
- Contains no mercury
- UV filter

- General illumination
- Dining table lighting
- Entrance lighting
- Mood lighting
- Restaurants, hotels and similar prestigious applications





Halogen lamps, classic mini-ball shape







Product name	GTIN (EAN)	W	٧	Im		d [mm]	[mm]	t [h]		4	Q No.
HAL CL P 20 W 230 V E14	4008321927446	20	230	235	E14	45	77	2000	D	20	1
HAL CL P 20 W 230 V E27	4008321927569	20	230	235	E27	45	74	2000	D	20	2
HAL CL P 30 W 230 V E14	4008321927460	30	230	405	E14	45	77	2000	D	20	1
HAL CL P 30 W 230 V E27	4008321927583	30	230	405	E27	45	74	2000	D	20	2
HAL CL P 46 W 230 V E14	4008321927484	46	230	700	E14	45	77	2000	D	20	1
HAL CL P 46 W 230 V E27	4008321927606	46	230	700	E27	45	74	2000	D	20	2

Product features

- Average life: 2,000 hours
- 100 % dimmable
- Perfect color rendering (Ra: 100)

Product benefits

- Simple direct replacement for conventional incandescent lamps
- The same pleasant quality of light as that of an incandescent lamp
- Instant 100 % light, no warm-up time
- Contains no mercury
- UV filter

- General illumination
- Mood lighting
- Entrance lighting
- Mirror lighting





Halogen lamps with 50 mm reflector for accent lighting





Product name	GTIN (EAN)	W	٧	lm	ß		d [mm]	[mm]		4	No.
HAL CL R50 30 W 230 V E14 1)	4008321212115	30	230	170	30	E14	50	85	D	20	1
HAL CL R50 46 W 230 V E14 1)	4008321984869	46	230	290	30	E14	50	85	D	20	1
HAL CL R50 20 W 230 V E14 1)	4008321984852	20	230	90	30	E14	50	85	D	20	1

¹⁾ Banned from 1.9.2016 as per EU phase-out plan

Product features

- Average life: 2,000 hours
- 100 % dimmable
- Perfect color rendering (Ra: 100)

Product benefits

- Simple direct replacement for conventional incandescent lamps
- The same pleasant quality of light as that of an incandescent lamp
- Instant 100 % light, no warm-up time
- Contains no mercury
- UV filter

Areas of application

- General illumination
- Accent lighting
- Mood lighting
- Entrance lighting
- Restaurants, hotels and similar prestigious applications

References / Links





Halogen lamps with 63 mm reflector for accent lighting





Product name	GTIN (EAN)	W	٧	Im	\triangle		d [mm]	[mm]	4	4	₩ No.
HAL CL R63 30 W 230 V E27 1)	4008321670953	30	230	180	30	E27	63.5	102	D	20	1
HAL CL R63 46 W 230 V E27 1)	4008321212139	46	230	300	30	E27	63.5	102	D	20	1

¹⁾ Banned from 1.9.2016 as per EU phase-out plan

Product features

- Average life: 2,000 hours
- 100 % dimmable
- Perfect color rendering (Ra: 100)

Product benefits

- Simple direct replacement for conventional incandescent lamps
- The same pleasant quality of light as that of an incandescent lamp
- Instant 100 % light, no warm-up time
- Contains no mercury
- UV filter

Areas of application

- General illumination
- Accent lighting
- Mood lighting
- Entrance lighting
- Restaurants, hotels and similar prestigious applications

References / Links





HALOLUX® T

Halogen lamps for refrigerators







Product name	GTIN (EAN)	W	V	lm		d [mm]	[mm]	K		7	No.
HALOLUX T 25 W 230 V E14	4050300500942	25	230	260	E14	26	80	2700	D	15	1
HALOLUX T 40 W 230 V E14	4050300363707	40	230	490	E14	26	80	2700	D	15	1
HALOLUX T 60 W 230 V E14	4050300331638	60	230	820	E14	26	80	2800	D	15	1



Product features

- Average life: 2,000 hours
- 100 % dimmable

Product benefits

- Compact dimensions
- UV filter
- Contains no mercury

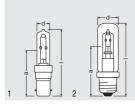
Areas of application

- Domestic refrigerators





Compact halogen lamps for use in narrow luminaires





Product name	GTIN (EAN)	W	٧	lm		d [mm]	[mm]	K		a	₩ No.
HALOLUX CERAM 40 W 230 V B15D	4008321393319	40	230	590	B15d	13	67	2700	D	12	1
HALOLUX CERAM 60 W 230 V B15D	4008321393708	60	230	980	B15d	13	67	2800	D	12	1
HALOLUX CERAM 60 W 230 V B15D	4008321393722	60	230	980	B15d	13	80	2800	D	12	1
HALOLUX CERAM 70 W 230 V B15D	4008321393746	70	230	1180	B15d	13	80	2800	D	12	1
HALOLUX CERAM 100 W 230 V B15D	4008321393760	100	230	1800	B15d	13	86	2900	D	12	1
HALOLUX CERAM 150 W 230 V B15D	4008321393784	150	230	2870	B15d	13	86	2900	D	12	1
HALOLUX CERAM 205 W 230 V B15D	4008321393807	205	230	4200	B15d	15	98	3000	D	12	1
HALOLUX CERAM 70 W 230 V E27	4008321393821	70	230	1180	E27	32	105	2800	D	12	2
HALOLUX CERAM 100 W 230 V E27	4008321393845	100	230	1800	E27	32	105	2900	D	12	2
HALOLUX CERAM 150 W 230 V E27	4008321393869	150	230	2870	E27	32	105	2900	D	12	2
HALOLUX CERAM 205 W 230 V E27	4008321393883	205	230	4200	E27	32	105	3000	D	12	2

Product features

- 100 % dimmable
- Average life: 2,000 hours
- Available in higher wattages of up to 205 W

Product benefits

- More compact dimensions than ordinary light bulbs
- The same pleasant quality of light as that of an incandescent lamp
- No transformer required
- UV filter
- Contains no mercury

- General illumination
- Mood lighting
- Dining table lighting
- Lighting for reading
- Restaurants, hotels and similar prestigious applications





Halogen lamps with G9 base





Product name	GTIN (EAN)	W	V	lm		d [mm]	[mm]	K		4	No.
HALOPIN PRO 20 W 230 V G9	4008321945273	20	230	235	G9	14	43	2700	D	20	1
HALOPIN PRO 33 W 230 V G9	4008321208668	33	230	460	G9	14	43	2700	D	20	1
HALOPIN PRO 48 W 230 V G9	4008321945334	48	230	740	G9	14	43	2800	D	20	1
HALOPIN PRO 60 W 230 V G9	4008321945372	60	230	980	G9	14	51	2800	D	20	1

Product features

- Average life: 2,000 hours
- Dimmable
- Color rendering index R_a: 100

Product benefits

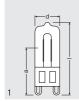
- Brilliant accent lighting
- Incredibly small dimensions for revolutionary new luminaire designs
- Robust filament design thanks to innovative, unique bulb pinch technology
- Approved for use in open luminaires (according to IEC 60598-1)
- UV filter
- Complies with IEC 60432-2 thanks to integrated fuse function
- Lower thermal output (compared with the standard reference product)
- The lamp shuts down reliably
- Contains no mercury

- General illumination
- Workplace lighting
- Lighting for reading
- Dining table lightingMirror lighting
- Accent lighting
- Mood lighting





HALOPIN® OVEN Halogen oven lamps





Product name	GTIN (EAN)	W	٧	lm		d [mm]	[mm]	K		6	No.	
HALOPIN OVEN 25 W 230 V G9	4008321703552	25	230	260	G9	14	43	2700	D	20	1	
HALOPIN OVEN 40 W 230 V G9	4008321703576	40	230	490	G9	14	43	2700	D	20	1	



- 1111 - 1111

Product features

- Average life: 2,000 hours

Areas of application

- Baking ovens

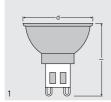
Product benefits

- Optimum halogen content for high temperatures
- Contains no mercury





Small-size halogen lamps with aluminum reflector





Product name	GTIN (EAN)	W	٧		d [mm]	[mm]		4	No.
DECOPIN 40 W 220240 V 40° G9 1)	4008321907189	40	230	G9	41.5	43	D	20	1

1) Banned from 1.9.2016 as per EU phase-out plan

Product features

- Average life: 2,000 hours
- 100 % dimmable
- Color temperature: 2,700 K
- Color rendering index R_a: 100

Product benefits

- Brilliant accent light
- Incredibly small dimensions for revolutionary new luminaire designs
- Elegant aluminum reflector with optimized faceting
- Robust filament design thanks to innovative, unique bulb pinch technology
- Approved for use in open luminaires (according to IEC 60598-1)
- UV filter
- Complies with IEC 60432-2 thanks to integrated fuse function
- The lamp shuts down reliably
- Contains no mercury

Areas of application

- General illumination
- Workplace lighting
- Lighting for reading
- Mirror lighting
- Accent lighting

References / Links





Halogen lamps with parabolic reflector





Product name	GTIN (EAN)	W	٧	lm	cd	ß	d [mm]	[mm]		a	No.
HALOPAR PRO 30 W 230 V 30° GU10 1)	4008321927767	30	230	200	570	30	51	53	D	20	1
HALOPAR PRO 40 W 230 V 30° GU10 1)	4008321208767	42	230	300	900	30	51	53	D	20	1

¹⁾ Not suitable for outdoor use or damp conditions / Banned from 1.9.2016 as per EU phase-out plan

Product features

- Average life: 2,000 hours
- Dimmable
- Color rendering index Ra: 100
- Base: GU10

Product benefits

- Brilliant accent lighting
- With whole glass reflector for brilliant lighting effects
- Approved for use in open luminaires (according to IEC 60598-1)
- Robust filament design thanks to innovative, unique bulb pinch technology
- UV filter
- Drastically reduced thermal load in the luminaire thanks to aluminum-coated reflector
- Complies with IEC 60432-2 thanks to integrated fuse function
- Contains no mercury

Areas of application

- General illumination
- Kitchen lighting
- Dining table lighting
- Mirror lighting
- Object lighting
- Shops
- Restaurants, hotels and similar prestigious applications

References / Links





Halogen lamps with parabolic reflector PAR16, with GU10/GZ10 base





Product name	GTIN (EAN)	W	٧	lm	cd	ß	d [mm]	[mm]		a	Q No.
HALOPAR 16 20 W 230 V 35° GU10 1)	4008321279057	20	230	100	230	35	51	55	D	20	1
HALOPAR 16 35 W 230 V 35° GU10 1)	4050300727165	35	230	230	570	35	51	55	D	20	1
HALOPAR 16 50 W 230 V 35° GU10 1)	4050300580111	50	230	350	900	35	51	55	D	20	1
HALOPAR 16 50 W 230 V 35° GZ10 1)	4050300501857	50	230	300	900	35	51	55	D	20	1

¹⁾ Not suitable for outdoor use or damp conditions / Banned from 1.9.2016 as per EU phase-out plan

Product features

- Average life: 2,000 hours
- 100 % dimmable
- Color rendering index Ra: 100
- Base: GU10, GZ10

Product benefits

- Brilliant accent light
- With whole glass reflector for brilliant lighting effects
- Approved for use in open luminaires (according to IEC 60598-1)
- No transformer required
- UV filter
- Innovative bulb pinch technology for the burner
- Complies with IEC 60432-2 thanks to integrated fuse function
- Contains no mercury

Areas of application

- General illumination
- Shops
- Restaurants, hotels and similar prestigious applications

References / Links





Halogen lamps with parabolic reflector PAR16, with E14 screw base





Р	rod	uct
n	am	e

GTIN (EAN)

4050300938479 40







lm

250







50.7





HALOPAR 16 40 W 230 V 35° E14 1)

1) Not suitable for outdoor use or damp conditions / Banned from 1.9.2016 as per EU phase-out plan

Product features

- Average life: 2,000 hours
- 100 % dimmable
- Perfect color rendering (Ra: 100)
- Color temperature: 2,700 K

Product benefits

- Brilliant accent light
- With whole glass reflector for brilliant lighting effects
- Instant 100 % light, no warm-up time
- Approved for use in open luminaires (according to IEC 60598-1)
- Contains no mercury
- UV filter

Areas of application

- General illumination
- Dining table lighting
- Object lighting
- Accent lighting
- Shops
- Restaurants, hotels and similar prestigious applications

References / Links





Halogen lamps with parabolic reflector PAR20, with GU10 base





Product
name

GTIN (EAN)

4050300856971 75

















HALOPAR 20 75 W 230 V 30° GU10 1)

1) Not suitable for outdoor use or damp conditions / Banned from 1.9.2016 as per EU phase-out plan

Product features

- Average life: 2,000 hours
- 100 % dimmable
- Color rendering index R_a: 100
- Color temperature: 2,800 K

Product benefits

- Brilliant accent light
- With whole glass reflector for brilliant lighting effects
- Approved for use in open luminaires (according to IEC 60598-1)
- No transformer required
- UV filter
- Robust filament design thanks to innovative, unique bulb pinch technology
- Complies with IEC 60432-2 thanks to integrated fuse function
- Contains no mercury

Areas of application

- General illumination
- Shops
- Restaurants, hotels and similar prestigious applications

References / Links





Halogen lamps with parabolic reflector PAR20, with E27 screw base





Product name	GTIN (EAN)	W	٧	lm	cd	ß		d [mm]	B Q	4	No.
HALOPAR 20 50 W 230 V 10° E27 1)	4050300406800	50	230	350	3000	10	E27	64.5	D	15	1
HALOPAR 20 50 W 230 V 10° E27 1)	4050300406848	50	230	350	3200	10	E27	64.5	D	15	1
HALOPAR 20 50 W 230 V 30° E27 1)	4050300406824	50	230	350	1000	30	E27	64.5	D	15	1
HALOPAR 20 50 W 230 V 30° E27 1)	4050300406862	50	230	350	1100	30	E27	64.5	D	15	1

¹⁾ Not suitable for outdoor use or damp conditions / Banned from 1.9.2016 as per EU phase-out plan

Product features

- Average life: 2,000 hours
- 100 % dimmable
- Perfect color rendering (Ra: 100)
- Color temperature: 2,800 K

Product benefits

- Brilliant accent light
- With whole glass reflector for brilliant lighting effects
- Instant 100 % light, no warm-up time
- Approved for use in open luminaires (according to IEC 60598-1)
- Contains no mercury
- UV filter

Areas of application

- General illumination
- Kitchen lighting
- Dining table lighting
- Object lighting
- Accent lighting
- Shops
- Restaurants, hotels and similar prestigious applications

References / Links





Halogen lamps with parabolic reflector PAR30, with screw base





Product name	GTIN (EAN)	W	٧	lm	cd	ß		d [mm]		4	No.
HALOPAR 30 75 W 230 V 10° E27 1)	4050300338460	75	230	650	6900	10	E27	97	D	15	1
HALOPAR 30 75 W 230 V 30° E27 1)	4050300338484	75	230	650	2200	30	E27	97	D	15	1
HALOPAR 30 75 W 230 V 30° E27 1)	4050300338507	75	230	670	2400	30	E27	97	D	15	1

¹⁾ Not suitable for outdoor use or damp conditions / Banned from 1.9.2016 as per EU phase-out plan

Product features

- Average life: 2,000 hours
- 100 % dimmable
- Perfect color rendering (Ra: 100)
- Color temperature: 2,900 K

Product benefits

- Brilliant accent light
- With whole glass reflector for brilliant lighting effects
- Instant 100 % light, no warm-up time
- Approved for use in open luminaires (according to IEC 60598-1)
- Contains no mercury
- UV filter

Areas of application

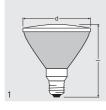
- General illumination
- Workplace lighting
- Kitchen lighting
- Object lighting
- Accent lighting
- Shops
- Restaurants, hotels and similar prestigious applications

References / Links





Halogen lamps with parabolic reflector PAR38, with screw base





Product name	GTIN (EAN)	W	V	lm	cd	ß	Ø d [mm]	[mm]		4	No.
HALOPAR 38 50 W 240 V 30° E27 1)	4008321380364	50	220240	400	1200	30	123	139	D	12	1
HALOPAR 38 75 W 240 V 12° E27 1)	4008321380401	75	220240	620	7200	12	123	139	D	12	1
HALOPAR 38 75 W 240 V 30° E27 1)	4008321380340	75	220240	580	2400	30	123	139	D	12	1
HALOPAR 38 100 W 240 V 30° E27 1)	4008321372062	100	220240	900	3100	30	123	134	D	12	1

¹⁾ Banned from 1.9.2016 as per EU phase-out plan

Product features

- Average life: 2,000 hours
- 100 % dimmable
- Perfect color rendering (Ra: 100)
- Base: E27

Product benefits

- With whole glass reflector for brilliant lighting effects
- Instant 100 % light, no warm-up time
- Approved for use in open luminaires (according to IEC 60598-1)
- Suitable for outdoor applications in approved luminaires
- Contains no mercury
- UV filter

Areas of application

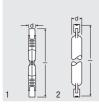
- General illumination
- Object lighting
- Accent lighting

References / Links





Double-ended halogen lamps with tube base





Product name	GTIN (EAN)	W	٧	lm		d [mm]	[mm]	K		4	No.
HALOLINE PRO 48 W 230 V R7S ¹⁾	4008321977595	48	230	750	R7s	12	74.9	2800	С	20	1
HALOLINE PRO 80 W 230 V R7S ¹⁾	4008321928078	80	230	1400	R7s	12	74.9	2950	D	20	1
HALOLINE PRO 120 W 230 V R7S ¹⁾	4008321928092	120	230	2200	R7s	12	74.9	2950	С	20	2
HALOLINE PRO 120 W 230 V R7S ¹⁾	4008321977670	120	230	2200	R7s	12	114.2	2900	D	20	2
HALOLINE PRO 160 W 230 V R7S ¹⁾	4008321977755	160	230	3100	R7s	12	114.2	2900	С	20	2
HALOLINE PRO 230 W 230 V R7S ¹⁾	4008321207692	230	230	5000	R7s	12	114.2	2950	С	20	2
HALOLINE PRO 400 W 230 V R7S ¹⁾	4008321207715	400	230	8750	R7s	12	114.2	3000	С	20	2

¹⁾ Fuse protection with indicated values recommended according to IEC 60357, EN 60357 / For outdoor applications and operation in damp locations, special approved fixtures are required / Technical and light values are subject to change

Product features

- Average life: 2,000 hours
- Dimmable
- Color rendering index Ra: 100

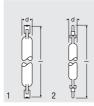
Product benefits

- Brilliant accent lighting
- Direct replacement for standard tubular halogen lamps
- Significantly lower CO₂ emissions compared to standard version
- Lower thermal output (compared with the standard reference product)
- No transformer required
- Contains no mercury

- General illumination
- Entrance lighting
- Pathway lighting
- Outdoor applications only in suitable luminaires
- Traffic areas
- Shops
- Restaurants, hotels and similar prestigious applications
- Offices, public buildings
- Ideal for emphasizing and accentuating the structure of a room









Product name	GTIN (EAN)	W	V	lm		d [mm]	[mm]	A		4	No.
HALOLINE 750 W 230 V R7S 1)	4050300004167	750	230	16500	R7s	12	185.7	6.3	С	12	1
HALOLINE 1000 W 230 V R7S 1)	4050300004174	1000	230	22000	R7s	12	185.7	6.3	С	12	1
HALOLINE 1500 W 230 V R7S 1)	4050300004181	1500	230	33000	R7s	12	250.7	10	С	12	1
HALOLINE 2000 W 230 V FA4 1)	4050300004198	2000	230	44000	Fa4	12	327.4	10	С	12	2
HALOLINE 2000 W 230 V R7S 1)	4050300004204	2000	230	44000	R7s	12	327.4	10	С	12	1

¹⁾ Fuse protection with indicated values recommended according to IEC 60357, EN 60357 / For outdoor applications and operation in damp locations, special approved fixtures are required

Product features

- Average life: 2,000 hours
- 100 % dimmable
- Color rendering index R_a: 100
- Color temperature: 3,000 K
- Burning position: p15

Product benefits

- Brilliant accent light
- No transformer required
- Contains no mercury

- Ideal for emphasizing and accentuating buildings
- General illumination
- Entrance lighting
- Pathway lighting
- Garden lighting
- Traffic areas
- Shops
- Restaurants, hotels and similar prestigious applications
- Outdoor applications only in suitable luminaires





Low-voltage halogen lamps with pin base





Product name	GTIN (EAN)	W	٧	lm		d [mm]	[mm]	K		4	₩ No.
HALOSTAR PRO 7 W 12 V G4	4008321963192	7	12	105	G4	10	33	2800	В	40	1
HALOSTAR PRO 14 W 12 V G4	4008321317964	14	12	240	G4	10	33	2800	В	40	1
HALOSTAR PRO 25 W 12 V GY6.35	4050300987262	25	12	500	GY6.35	12	44	2800	В	40	1
HALOSTAR PRO 35 W 12 V GY6.35	4050300615905	35	12	860	GY6.35	12	44	2900	В	40	1
HALOSTAR PRO 50 W 12 V GY6.35	4050300615936	50	12	1180	GY6.35	12	44	3000	В	40	1
HALOSTAR PRO 60 W 12 V GY6.35	4050300785400	60	12	1650	GY6.35	12	44	3000	В	40	1

Product features

- Average life: 4,000 hours
- 100 % dimmable
- Color rendering index Ra: 100
- IRC technology

Product benefits

- Brilliant accent lighting
- Significantly lower CO₂ emissions compared to standard version
- High luminous efficacy compared with standard lamps
- Incredibly small dimensions for revolutionary new luminaire designs
- Approved for use in open luminaires (according to IEC 60598-1)
- UV filter
- Contains no mercury

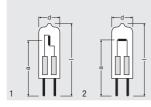
- General illumination
- Kitchen lighting
- Lighting for reading
- Entrance lighting
- Shops
- Restaurants, hotels and similar prestigious applications
- Offices, public buildings
- Outdoor applications only in suitable luminaires





HALOSTAR STARLITE®

Low-voltage halogen lamps with pin base





Product name	GTIN (EAN)	W	٧	lm		d [mm]	[mm]	K		4	No.
HALOSTAR STARLITE 10 W 6 V G4	4050300335131	10	6	110	G4	10	33	2700	С	40	1
HALOSTAR STARLITE 5 W 12 V G4	4050300335032	5	12	55	G4	10	33	2700	В	40	2
HALOSTAR STARLITE 10 W 12 V G4	4050300335087	10	12	130	G4	10	33	2800	С	40	1
HALOSTAR STARLITE 20 W 12 V G4	4050300335162	20	12	300	G4	10	33	2800	С	40	1
HALOSTAR STARLITE 20 W 12 V GY6.35	4050300328171	20	12	290	GY6.35	12	44	2800	С	40	1
HALOSTAR STARLITE 35 W 12 V GY6.35	4050300017426	35	12	580	GY6.35	12	44	2900	С	40	1
HALOSTAR STARLITE 50 W 12 V GY6.35	4050300328201	50	12	900	GY6.35	12	44	3000	С	40	1
HALOSTAR STARLITE 75 W 12 V GY6.35	4050300490151	75	12	1450	GY6.35	12	44	3000	С	40	1
HALOSTAR STARLITE 90 W 12 V GY6.35	4050300490182	90	12	1800	GY6.35	12	44	3000	С	40	1

Product features

- Average life: 4,000 hours
- 100 % dimmable
- Color rendering index Ra: 100

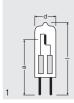
Product benefits

- Brilliant accent light
- Incredibly small dimensions for revolutionary new luminaire designs
- Approved for use in open luminaires (according to IEC 60598-1)
- Axial filament for optimum directional light
- Special pins for corrosion protection
- UV filter
- Contains no mercury

- General illumination
- Entrance lightingAccent lighting
- Lighting for reading
- Garden lighting
- Shops
- Restaurants, hotels and similar prestigious applications
- Offices, public buildings
- Outdoor applications only in suitable luminaires









Product name	GTIN (EAN)	W	٧	lm		d [mm]	[mm]	K		4	Q No.
HALOSTAR 10 W 12 V G4	4050300010717	10	12	140	G4	10	33	2800	С	40	1
HALOSTAR 20 W 12 V G4	4050300003924	20	12	320	G4	10	33	2800	С	40	1
HALOSTAR 35 W 12 V GY6.35	4050300364629	35	12	630	GY6.35	12	44	2900	С	40	1
HALOSTAR 50 W 12 V GY6.35	4050300324432	50	12	910	GY6.35	12	44	3000	С	40	1

Product features

- Average life: 2,000 hours
- 100 % dimmable
- Color rendering index R_a: 100

Product benefits

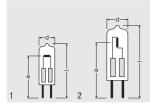
- Brilliant accent light
- Incredibly small dimensions for revolutionary new luminaire designs
- Approved for use in open luminaires (according to IEC 60598-1)
- UV filter
- Contains no mercury

- General illumination
- Kitchen lighting
- Mirror lighting
- Lighting for reading
- Entrance lighting
- Shops
- Restaurants, hotels and similar prestigious applications
- Offices, public buildings





Low-voltage halogen lamps with pin base (24 V)





Product name	GTIN (EAN)	W	V	lm		t [h]	d [mm]	[mm]		a	No.
HALOSTAR 24 V 20 W 24 V G4 ¹⁾	4050300335513	20	24	320	G4	2000	10	33	С	40	1
HALOSTAR 24 V 50 W 24 V GY6.35 1)	4050300335544	50	24	900	GY6.35	2000	12	44	С	40	2
HALOSTAR 24 V 100 W 24 V GY6.35 1)	4050300335667	100	24	2200	GY6.35	2000	12	44	С	40	2
HALOSTAR 24 V 150 W 24 V GY6.35 1)	4050300335698	150	24	3200	GY6.35	2000	12	44	D	40	2

¹⁾ Quick-acting miniature fuse needed according to EN 60432-3

Product features

 Color temperature: 2,900 K (20 W), 3,000 K (50 W/100 W/150 W)

Product benefits

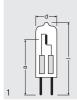
- Base pins are tempered to protect them against corrosion
- Axial filament ensures optimum directional light
- High illuminance level
- Contains no mercury





HALOSTAR® OVEN

Low-voltage halogen lamps with pin base for oven lighting







Product name	GTIN (EAN)	W	V	lm		t[h]	d [mm]	[mm]	Q	4	Q No.
HALOSTAR OVEN 5 W 12 V G4 1)	4050300308029	5	12	60	G4	1000 ²⁾	10	33	В	40	1
HALOSTAR OVEN 10 W 12 V G4 1)	4050300308081	10	12	140	G4	2000 2)	10	33	С	40	1
HALOSTAR OVEN 20 W 12 V G4 1)	4050300308050	20	12	320	G4	2000 2)	10	33	С	40	1

1) Heat-resistant up to 300 °C / Lamps suitable for ovens with high-temperature self-cleaning (Lamps must be switched off! Max. ambient temperature 450 °C) / For use in shielded luminaires only 2) Average (flespan at room temperature, higher temperature can reduce the lifespan

Product benefits

- Two to three times the luminous efficiency of conventional oven lighting
- Optimum halogen content for high temperatures
- Tempered pins for reliable contact at high temperatures
- Suitable for pyrolysis (permissible ambient temperature 450 °C)
- Contains no mercury

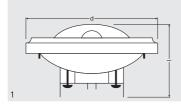
Areas of application

- Baking ovens





Halogen spot lamps with 111 mm aluminum reflector





Product name	GTIN (EAN)	W	V	lm	cd	ß		[mm]		4	No.
HALOSPOT 111 PRO 35 W 12 V 6° G53 ¹⁾	4050300656823	35	12	440	22500	6	G53	57	В	6	1
HALOSPOT 111 PRO 35 W 12 V 24° G53 1)	4050300656847	35	12	440	4200	24	G53	67	В	6	1
HALOSPOT 111 PRO 50 W 12 V 6° G53 1)	4050300656861	50	12	650	33000	6	G53	67	В	6	1
HALOSPOT 111 PRO 50 W 12 V 24° G53 1)	4050300656885	50	12	650	5500	24	G53	67	В	6	1
HALOSPOT 111 PRO 50 W 12 V 40° G53 1)	4008321909237	50	12	650	2000	40	G53	67	В	6	1
HALOSPOT 111 PRO 60 W 12 V 6° G53 1)	4050300786070	60	12	870	42000	6	G53	67	В	6	1
HALOSPOT 111 PRO 60 W 12 V 24° G53 1)	4050300786094	60	12	870	7000	24	G53	67	В	6	1
HALOSPOT 111 PRO 60 W 12 V 40° G53 1)	4008321909251	60	12	870	2800	40	G53	67	В	6	1

¹⁾ If connectors are used, an additional holder is required at the rim of the reflector / May produce noise in combination with some dimmers. Recommended solution: Use OSRAM HTI DALI 150/230-240 DIM with OSRAM DALI MCU

Product features

- Average life: 4,000 hours
- 100 % dimmable
- Color rendering index R_a: 100
- Color temperature: 2,900 K (35 W), 3,000 K (50 W/60 W)
- Diameter: 111 mm
- IRC technology

Product benefits

- Brilliant accent lighting
- Significantly lower CO₂ emissions compared to standard version
- Cap for reduced glare and ease of handling
- Approved for use in open luminaires (according to IEC 60598-1)
- UV filter
- Drastically reduced thermal load in the luminaire thanks to aluminum-coated reflector
- Contains no mercury

Areas of application

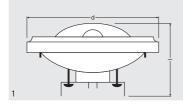
- General illumination
- Entrance lighting
- Shops
- Restaurants, hotels and similar prestigious applications
- Offices, public buildings

References / Links





Halogen spot lamps with 111 mm aluminum reflector





Product name	GTIN (EAN)	W	٧	lm	cd	ß		[mm]		4	₩ No.
HALOSPOT 111 35 W 6 V 4° G53 1)	4050300011141	35	6	320	30000	4	G53	67	С	6	1
HALOSPOT 111 35 W 12 V 4° G53 1)	4050300335728	35	12	320	30000	4	G53	67	С	6	1
HALOSPOT 111 35 W 12 V 24° G53 1)	4050300335766	35	12	320	2500	24	G53	67	С	6	1
HALOSPOT 111 50 W 12 V 4° G53 1)	4050300011165	50	12	510	40000	4	G53	67	С	6	1
HALOSPOT 111 50 W 12 V 6° G53 1)	4050300011752	50	12	510	17000	6	G53	67	С	6	1
HALOSPOT 111 50 W 12 V 24° G53 1)	4050300011769	50	12	510	4000	24	G53	67	С	6	1
HALOSPOT 111 50 W 12 V 40° G53 1)	4008321909213	50	12	510	1400	40	G53	67	С	6	1
HALOSPOT 111 75 W 12 V 6° G53 1)	4050300011776	75	12	850	30000	6	G53	67	С	6	1
HALOSPOT 111 75 W 12 V 24° G53 1)	4050300011783	75	12	850	5300	24	G53	67	С	6	1
HALOSPOT 111 75 W 12 V 40° G53 1)	4050300011790	75	12	850	2000	40	G53	67	С	6	1
HALOSPOT 111 100 W 12 V 6° G53 ¹)	4050300358604	100	12	1200	48000	6	G53	67	С	6	1
HALOSPOT 111 100 W 12 V 24° G53 ¹⁾	4050300358628	100	12	1200	8500	24	G53	67	С	6	1
HALOSPOT 111 100 W 12 V 40° G53 ¹⁾	4050300358642	100	12	1200	2800	40	G53	67	С	6	1

1) If connectors are used, an additional holder is required at the rim of the reflector / May produce noise in combination with some dimmers. Recommended solution: Use OSRAM HTI DALI 150/230-240 DIM with OSRAM DALI MCU

Product features

- Average life: 4,000 hours
- 100 % dimmable
- Color rendering index R_a: 100
- Color temperature: 3,000 K (35 W), 2,900 K (50 W/75 W/100 W)
- Diameter: 111 mm

Product benefits

- Brilliant accent light
- Cap for reduced glare and ease of handling
- Burner with axial filament for optimum distribution of light
- Approved for use in open luminaires (according to IEC 60598-1)
- UV filter
- Drastically reduced thermal load in the luminaire thanks to aluminum-coated reflector
- Contains no mercury

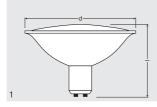
Areas of application

- General illumination
- Shops
- Restaurants, hotels and similar prestigious applications
- Offices, public buildings
- Entrance lighting

References / Links



Halogen spot lamps with 70 mm aluminum reflector





Product name	GTIN (EAN)	W	٧	lm	cd	ß		[mm]		4	No.
HALOSPOT 70 20 W 12 V 8° BA15D 1)	4050300010656	20	12	150	7700	8	BA15d	50	С	10	1
HALOSPOT 70 20 W 12 V 24° BA15D	4050300011110	20	12	150	900	24	BA15d	50	С	10	1
HALOSPOT 70 50 W 12 V 8° BA15D 1)	4050300011158	50	12	510	12500	8	BA15d	50	С	10	1
HALOSPOT 70 50 W 12 V 24° BA15D	4050300004020	50	12	510	2600	24	BA15d	50	С	10	1

¹⁾ Phase-out September 2016. Successor after sellout will be the FL version.

Product features

- Average life: 4,000 hours
- 100 % dimmable
- Color rendering index Ra: 100
- Color temperature: 3,000 K
- Diameter: 70 mm

Product benefits

- Brilliant accent light
- Cap for reduced glare and ease of handling
- Excellent distribution of light thanks to facetted reflector
- Approved for use in open luminaires (according to IEC 60598-1)
- UV filter
- Drastically reduced thermal load in the luminaire thanks to aluminum-coated reflector
- Contains no mercury

Areas of application

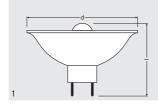
- General illumination
- Shops
- Restaurants, hotels and similar prestigious
- applications
- Offices, public buildings

References / Links





Halogen spot lamps with 48 mm aluminum reflector





Product name	GTIN (EAN)	W	٧	lm	cd	ß		[mm]		4	No.
HALOSPOT 48 20 W 12 V 8° GY4	4050300003962	20	12	150	3100	8	GY4	38	С	10	1
HALOSPOT 48 20 W 24 V 8° GY4 1)	4050300003979	20	24	205	3100	8	GY4	38	С	10	1

1) Phase-out September 2016.

Product features

- Average life: 4,000 hours (12 V)
- Color temperature: 2,800 K
- 100 % dimmable
- Color rendering index R_a: 100
- Diameter: 48 mm

Product benefits

- Brilliant accent light
- Cap for reduced glare and ease of handling
- Excellent distribution of light thanks to facetted reflector
- Approved for use in open luminaires (according to IEC 60598-1)
- ÜV filter
- Drastically reduced thermal load in the luminaire thanks to aluminum-coated reflector
- Contains no mercury

Areas of application

- General illumination
- Shops
- Restaurants, hotels and similar prestigious applications
- Offices, public buildings

References / Links





Halogen dichroic reflector lamps with 51 mm diameter





Product name	GTIN (EAN)	W	V	lm	cd	ß		[mm]		4	No.
DECOSTAR 51 PRO 14 W 12 V 10° GU5.3	4008321945020	14	12	180	2800	10	GU5.3	46	В	20	1
DECOSTAR 51 PRO 14 W 12 V 36° GU5.3	4008321945044	14	12	180	480	36	GU5.3	46	В	20	1
DECOSTAR 51 PRO 20 W 12 V 10° GU5.3	4050300620169	20	12	300	5500	10	GU5.3	46	В	20	1
DECOSTAR 51 PRO 20 W 12 V 24° GU5.3	4050300620183	20	12	300	2000	24	GU5.3	46	В	20	1
DECOSTAR 51 PRO 20 W 12 V 36° GU5.3	4050300620206	20	12	300	1000	36	GU5.3	46	В	20	1
DECOSTAR 51 PRO 20 W 12 V 60° GU5.3	4050300620220	20	12	300	450	60	GU5.3	46	В	20	1
DECOSTAR 51 PRO 35 W 12 V 10° GU5.3	4050300516592	35	12	620	11000	10	GU5.3	46	В	20	1
DECOSTAR 51 PRO 35 W 12 V 24° GU5.3	4050300516615	35	12	620	4100	24	GU5.3	46	В	20	1
DECOSTAR 51 PRO 35 W 12 V 36° GU5.3	4050300516639	35	12	620	2200	36	GU5.3	46	В	20	1
DECOSTAR 51 PRO 35 W 12 V 60° GU5.3	4050300516653	35	12	620	1050	60	GU5.3	46	В	20	1
DECOSTAR 51 PRO 50 W 12 V 10° GU5.3	4050300516677	50	12	870	15000	10	GU5.3	46	В	20	1
DECOSTAR 51 PRO 50 W 12 V 24° GU5.3	4050300516691	50	12	870	5300	24	GU5.3	46	В	20	1
DECOSTAR 51 PRO 50 W 12 V 36° GU5.3	4050300516714	50	12	870	2850	36	GU5.3	46	В	20	1
DECOSTAR 51 PRO 50 W 12 V 60° GU5.3	4050300516738	50	12	870	1450	60	GU5.3	46	В	20	1

Product features

- Average life: 5,000 hours
- 100 % dimmable
- Color rendering index R_a: 100
- Color temperature: 3,000 K
- Diameter: 51 mm
- Deco cover
- IRC technology

Product benefits

- Brilliant accent lighting
- Significantly lower CO₂ emissions compared to standard version
- Constant luminous intensity and constant color location throughout the lifetime
- Approved for use in open luminaires (according to IEC 60598-1)

- UV filter
- Contains no mercury

Areas of application

- General illumination
- Kitchen lighting
- Dining table lighting
- Mirror lighting
- Workplace lighting
- Shops
- Restaurants, hotels and similar prestigious applications

References / Links





Halogen dichroic reflector lamps with 51 mm diameter





Product name	GTIN (EAN)	W	٧	lm	cd	ß		[mm]	Q	a	No.
DECOSTAR 51 TITAN 20 W 12 V 10° GU5.3	4050300428635	20	12	250	5000	10	GU5.3	46	В	20	1
DECOSTAR 51 TITAN 20 W 12 V 36° GU5.3	4050300428659	20	12	250	780	36	GU5.3	46	В	20	1
DECOSTAR 51 TITAN 20 W 12 V 60° GU5.3	4050300428673	20	12	250	350	60	GU5.3	46	В	20	1
DECOSTAR 51 TITAN 35 W 12 V 10° GU5.3	4050300428697	35	12	550	9500	10	GU5.3	46	В	20	1
DECOSTAR 51 TITAN 35 W 12 V 24° GU5.3	4050300476414	35	12	550	3100	24	GU5.3	46	В	20	1
DECOSTAR 51 TITAN 35 W 12 V 36° GU5.3	4050300428710	35	12	550	1500	36	GU5.3	46	В	20	1
DECOSTAR 51 TITAN 35 W 12 V 60° GU5.3	4050300428734	35	12	550	700	60	GU5.3	46	В	20	1
DECOSTAR 51 TITAN 50 W 12 V 10° GU5.3	4050300428758	50	12	770	12500	10	GU5.3	46	В	20	1
DECOSTAR 51 TITAN 50 W 12 V 24° GU5.3	4050300465708	50	12	770	4400	24	GU5.3	46	В	20	1
DECOSTAR 51 TITAN 50 W 12 V 36° GU5.3	4050300428772	50	12	770	2200	36	GU5.3	46	В	20	1
DECOSTAR 51 TITAN 50 W 12 V 60° GU5.3	4050300428796	50	12	770	1100	60	GU5.3	46	В	20	1

Product features

- Average life: 4,000 hours
- 100 % dimmable
- Color rendering index Ra: 100
- Color temperature: 3,000 K
- Diameter: 51 mm
- Deco cover

Product benefits

- Brilliant accent light
- Dichroic reflector reduces the heat in the light beam by up to 66 %
- Constant luminous intensity and constant color location throughout the lifetime
- Approved for use in open luminaires (according to IEC 60598-1)
- UV filter
- Contains no mercury

Areas of application

- General illumination
- Shops
- Restaurants, hotels and similar prestigious applications
- Offices, public buildings

References / Links





Halogen dichroic reflector lamps with 35 mm diameter





Product name	GTIN (EAN)	W	V	Im	cd	Å		[mm]		4	No.
DECOSTAR 35 TITAN 20 W 12 V 10° GU4	4050300529301	20	12	220	3500	10	GU4	40	В	10	1
DECOSTAR 35 TITAN 20 W 12 V 36° GU4	4050300529325	20	12	220	700	36	GU4	40	В	10	1
DECOSTAR 35 TITAN 35 W 12 V 10° GU4	4050300529349	35	12	480	6200	10	GU4	40	В	10	1
DECOSTAR 35 TITAN 35 W 12 V 36° GU4	4050300529363	35	12	480	1400	36	GU4	40	В	10	1

Product features

- Average life: 4,000 hours
- 100 % dimmable
- Color rendering index R_a: 100
- Color temperature: 3,000 K
- Diameter: 35 mm
- Deco cover

Product benefits

- Brilliant accent light
- Dichroic reflector reduces the heat in the light beam by up to 66 %
- Constant luminous intensity and constant color location throughout the lifetime
- Approved for use in open luminaires (according to IEC 60598-1)
- UV filter
- Contains no mercury

Areas of application

- General illumination
- Shops
- Restaurants, hotels and similar prestigious applications
- Offices, public buildings

References / Links





Halogen aluminum-coated glass reflector lamps with 51 mm diameter





Product name	GTIN (EAN)	W	٧	lm	cd	ß		[mm]		4	Q No.
DECOSTAR 51 ALU 20 W 12 V 36° GU5.3	4050300428819	20	12	205	510	36	GU5.3	46	С	20	1
DECOSTAR 51 ALU 35 W 12 V 36° GU5.3	4050300428833	35	12	430	1100	36	GU5.3	46	С	20	1
DECOSTAR 51 ALU 50 W 12 V 36° GU5.3	4050300428857	50	12	675	1500	36	GU5.3	46	С	20	1

Product features

- Average life: 4,000 hours
- 100 % dimmable
- Color rendering index R_a: 100
- Color temperature: 2,800 K (20 W), 2,900 K (35 W), 2,950 K (50 W)
- Diameter: 51 mm

Product benefits

- Brilliant accent light
- No light can escape through the back of the reflector
- Approved for use in open luminaires (according to IEC 60598-1)
- UV filter
- Aluminum-coated reflector without a shield reduces the thermal load in the luminaire
- Reduced thermal load: ~60 % compared with aluminum-coated reflectors with shield
- Reduced thermal load: ~80 % compared with dichroic reflectors with shield
- Contains no mercury

Areas of application

- General illumination
- Shops
- Restaurants, hotels and similar prestigious applications
- Offices, public buildings

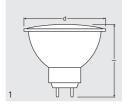
References / Links





DECOSTAR® 51 COOL BLUE®

Halogen dichroic reflector lamps with 51 mm diameter





Product name

GTIN (EAN)

4050300816661 50





680















Product features

DECOSTAR CB 50 W

12 V 36° GU5.3

- Average life: 4,000 hours
- 100 % dimmable
- Color rendering index R_a: 95
- Color temperature: 4,500 K
- Diameter: 51 mm
- Coated deco cover for bluish white light

Product benefits

- Brilliant accent light
- Dichroic reflector reduces the heat in the light beam by up to 66 %
- Approved for use in open luminaires (according to IEC 60598-1)
- UV filter
- Contains no mercury

Areas of application

- Shops selling jewellery, glassware or ceramic goods

References / Links





Halogen dichroic reflector lamps with 51 mm diameter





Product name	GTIN (EAN)	W	٧	lm	cd	ß		[mm]		a	No.
DECOSTAR 51S 20 W 12 V 36° GU5.3	4050300272511	20	12	210	480	36	GU5.3	46	С	20	1
DECOSTAR 51S 35 W 12 V 36° GU5.3	4050300272634	35	12	430	1000	36	GU5.3	46	С	20	1
DECOSTAR 51S 50 W 12 V 36° GU5.3	4050300272795	50	12	680	1450	36	GU5.3	46	С	20	1

Product features

- Average life: 4,000 hours
- 100 % dimmable
- Color rendering index R_a: 100
- Color temperature: 3,000 K (20 W), 2,900 K (35 W), 2,950 K (50 W)
- Diameter: 51 mm
- Deco cover

Product benefits

- Brilliant accent light
- Dichroic reflector reduces the heat in the light beam by up to 66 %
- Approved for use in open luminaires (according to IEC 60598-1)
- UV filter
- Contains no mercury

Areas of application

- General illumination
- Entrance lighting
- Workplace lighting
- Kitchen lighting
- Mirror lighting
- Object lighting

References / Links





Halogen dichroic reflector lamps with 35 mm diameter





Product name	GTIN (EAN)	W	٧	lm	cd	ß		[mm]		a	₩ No.
DECOSTAR 35 10 W 12 V 36° GU4	4050300443935	10	12	90	300	36	GU4	40	С	10	1
DECOSTAR 35 20 W 12 V 36° GU4	4050300346168	20	12	205	580	36	GU4	40	С	10	1
DECOSTAR 35 35 W 12 V 36° GU4	4050300346229	35	12	430	1000	36	GU4	40	С	10	1

Product features

- Average life: 4,000 hours
- 100 % dimmable
- Color rendering index R_a: 100
- Color temperature: 2,800 K (10 W/20 W), 2,900 K (35 W)
- Diameter: 35 mm
- Deco cover

Product benefits

- Brilliant accent light
- Dichroic reflector reduces the heat in the light beam by up to 66 %
- Approved for use in open luminaires (according to IEC 60598-1)
- UV filter
- Contains no mercury

Areas of application

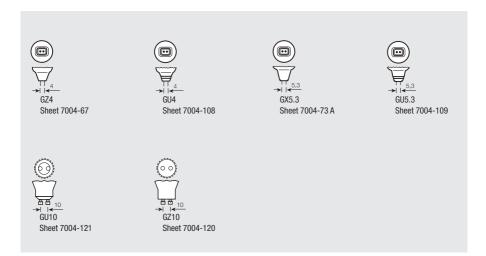
- General illumination
- Workplace lighting
- Kitchen lighting
- Mirror lighting
- Object lighting
- Shops
- Restaurants, hotels and similar prestigious applications

References / Links









Note

Operate halogen lamps for outdoor applications and damp locations only in luminaires approved for the purpose.

All the line voltage halogen lamps shown are rated for the European line voltage of 230 $\rm V.$

Other types are available on request. For an extended range for non-EU countries, go to www.ledvance.com

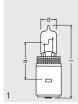




Display and signal lamps

Low-voltage halogen longlife lamps for 10 V systems, road traffic	14.02
Low-voltage halogen lamps, road traffic	14.03
SIRIUS® – Low-voltage halogen lamps with dichroic reflector, road traffic	14.04
Low-voltage over-pressure lamps for 10 V systems, road traffic	14.05
Low-voltage over-pressure longlife lamps for 10 V systems, road traffic	14.06
Low-voltage over-pressure single-coil lamps for 40 V systems, road traffic	14.07
Low-voltage over-pressure dual-coil lamps for 40 V systems, road traffic	14.08
High-voltage krypton lamps, road traffic	14.09
High-voltage krypton longlife lamps, road traffic	14.10
Standard high-voltage lamps, road traffic	14.10
Standard high-voltage longlife lamps, road traffic	14.11
Low-voltage over-pressure single-coil lamps, railway	14.11
Low-voltage over-pressure dual-coil lamps, railway	14.12
Bases IEC/EN 60061-1	14.13









Product name	GTIN (EAN)	W	V	lm	LCL a [mm]	d [mm]	[mm]	(4	No.
SIG 64032	4008321037725	20	10.5	270	31 1)	12.5	65	s105 ²⁾	200	1
SIG 64033	4008321037732	30	10.5	400	31 ¹⁾	12.5	65	s105 ²⁾	200	1



Distance from the coil to the lug of base
 Only the permissible burning position may be used, otherwise the lamp will fail prematurely

Product features

 Approx. lifetime: 16,000 h (related to entire period of lamp in signal system)

Product benefits

- Enable a two-year lamp replacement cycle
- Max. premature failure rate: 2 % (related to lamp failures only)
- Reduced maintenance cost of signal equipment due to long lamp lifetime
- Use in existing standard-compliant installations without upgrades or adjustments

Areas of application

- Road traffic signalling systems

Operating instructions

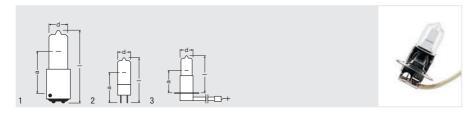
All halogen signal lamps operate at high temperature and pressure. They may therefore only be operated in signal equipment/luminaires specially designed for the purpose. Make sure that the lamps are protected against moisture during operation and in particular during relamping. When installing a new lamp, handle it by its protective cardboard sleeve.

Legal advice

Correspond to DIN 49842 part 1 and 3, and to DIN 67527-1







Product name	GTIN (EAN)	W	TEST	t [h]	lm	d [mm]	[mm]	LCL a [mm]	4	No.	
SIG 62165 1)	4008321037718	50	10	2000	820	11.5	50	26 ³⁾	100	1	'
SIG 64016	4050300837741	50	12	4000	900	12	44	30 ³⁾	100	2	Τ.
SIG 64014 ²⁾	4050300222509	50	10	2000	950	11.5	42	18 ⁴⁾	100	3	
SIG 64015	4050300217543	50	10	8000	750	11.5	42	184)	100	3	
SIG 64012/1	4008321033260	20	12	2000	320	9	31	19.5 ³⁾	40	2	





- Available on request
 Particularly suitable for use in fiber-optic traffic signals
 Distance from the coil to the top of base
 Distance from the coil to the lug of base

Product benefits

- Low-voltage halogen lamps, therefore particularly high luminous flux
- Almost point-like light source for optimum focusing
- Virtually constant luminous flux throughout the life of the lamp
- Extremely long life compared to conventional lamps

Areas of application

- Road traffic signalling systems

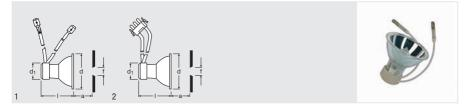
Operating instructions

All halogen signal lamps operate at high temperature and pressure. They may therefore only be operated in signal equipment/luminaires specially designed for the purpose. Make sure that the lamps are protected against moisture during operation and in particular during relamping. When installing a new lamp, handle it by its protective cardboard sleeve.





Low-voltage halogen lamps with dichroic reflector, road traffic





Product name	GTIN (EAN)	W	V TEST	t[h]	d [mm]	Ød1 [mm]	[mm]	$\left[\begin{array}{c} a \end{array}\right]$	4	Q No.
SIG 64002	4050300246505	20	12	2000 2)	51	24.5	46.5	42	10	1
SIG 64002/B ¹⁾	4050300324562	20	12	2000 2)	51	24.5	46.5	42	10	2
SIG 64004	4050300245225	50	10	2000 2)	51	24.5	46.5	42	10	1
SIG 64005	4050300282060	50	10	6000 ²⁾	51	24.5	46.5	42	10	1

For rail signals
 Average lifespan at test voltage/current

Product features

 Connecting cables equipped with contacts/insulation widely resistant to corrosion and heat

Product benefits

- Fixed adjustment of halogen tube to reflector provides high luminous intensity
- Nearly constant luminous intensity due to high-quality reflector coating
- Very long life due to the halogen tube

Areas of application

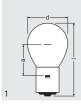
- Road and rail traffic signals

Safety advice

All halogen signal lamps operate at high temperature and pressure. They may therefore only be operated in signal equipment/luminaires specially designed for the purpose. Make sure that the lamps are protected against moisture during operation and in particular during relamping.









Product name	GTIN (EAN)	W	TEST	lm	d [mm]	[mm]	LCL a [mm]		4	No.	(
SIG 1227	4008321903990	22	10.5	270	36	67	31 ¹⁾	s1352)	200	1	Y
SIG 1238	4008321904003	30	10.5	400	36	67	31 ¹⁾	s135 ²⁾	200	1	



Product benefits

- Much higher luminous efficacy than high-voltage signal lamps
- Clearly improved lamp quality due to higher gas pressure and inert gas filling
- Lead to reduced power consumption of the signal installation
- High resistance against shock and vibration compared to high-voltage lamps
- Max. premature failure rate: 2 % up to 4,400 h (related to lamp failures only)
- Retrofit for 230 V systems (replace lamp and reflector and install transformator)

Areas of application

- Road traffic signalling systems

Safety advice

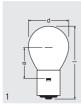
Use only in signal equipment/luminaires that are specially designed for the purpose.

Protect the lamps against moisture during operation and installation.





¹⁾ Distance from the coil to the lug of base
2) Lamps with transverse filament should only be inclined perpendicularly to the filament plane / Only the permissible burning position may be used, otherwise the lamp will fall prematurely







Product name	GTIN (EAN)	W	V	lm	d [mm]	[mm]	LCL a [mm]		4	Q No.
SIG 1227 LL	4008321037695	22	10.5	270	36	67	31 ¹⁾	s1352)	200	1
SIG 1238 LL	4008321037701	30	10.5	400	36	67	31 ¹⁾	s135 ²⁾	200	1



1) Distance from the coil to the lug of base
2) Lamps with transverse filament should only be inclined perpendicularly to the filament plane / Only the permissible burning position may be used, otherwise the lamp will fail prematurely

Product features

- Maintenance intervals of up to one year possible (depending on installation)

Product benefits

- Increased lamp life compared to existing low-voltage signal lamps
- Max. premature failure rate: 2 % up to 8,000 h (related to lamp failures only)
- Exchange of existing low-voltage high-pressure lamps possible without adjustment
- Retrofit for 230 V systems (replace lamp and reflector and install transformator)

Areas of application

- Road traffic signalling systems

Safety advice

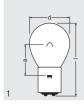
Use only in signal equipment/luminaires that are specially designed for the purpose.

Protect the lamps against moisture during operation and installation.





Low-voltage over-pressure single-coil lamps for 40 V systems, road traffic





Product name	GTIN (EAN)	W	TEST	lm	d [mm]	[mm]	LCL a [mm]		4	No.	(
SIG 1462	4050300832326	40	40	500	36	67	31 ¹⁾	s1352)	100	1	V
SIG 1470	4050300832289	60	40	720	36	67	31 ¹⁾	s1352)	100	1	



Product features

- Long average lamp lifetime: 8,000 h
- Maintenance intervals of up to four months possible (depending on installation)

Product benefits

- Max. premature failure rate: 2 % up to 3,000 h (related to lamp failures only)

Areas of application

- Road traffic signalling systems

Safety advice

Use only in signal equipment/luminaires that are specially designed for the purpose.

Protect the lamps against moisture during operation and installation.

Legal advice

Correspond to DIN 49842 part 1 and 3





¹⁾ Distance from the coil to the lug of base
2) Lamps with transverse filaments should only be inclined perpendicularly to the filament plane / Only the permissible burning position may be used, otherwise the lamp will fall prematurely







Product name SIG 1463 GTIN (EAN)



















1) Distance from the coil to the lug of base 2) Lamps with transverse filaments should only be inclined perpendicularly to the filament plane / Only the permissible burning position may be used, otherwise the lamp will fail prematurely

lm

Product features

- Dual-coil lamps for higher operation safety of the signalling system
- Long average lamp lifetime: 8,000 h (for main filament only)
- Maintenance intervals of up to four months possible (depending on installation)

Product benefits

- Simple changeover to the secondary filament possible when main filament fails
- Max. premature failure rate: 2 % up to 3,000 h (related to lamp failures only)

Areas of application

- Road traffic signalling systems

Safety advice

Use only in signal equipment/luminaires that are specially designed for the purpose.

Protect the lamps against moisture during operation and installation.

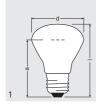
Legal advice

Correspond to DIN 49842 part 1 and 3





High-voltage krypton lamps, road traffic





Product
name
SIG 1543

GTIN (EAN)





















4008321044365 1) Distance from the coil to the top of base 2) Only the permissible burning position may be used, otherwise the lamp will fail prematurely

Product features

- Lamp base resistant to corrosion
- Long average lamp lifetime: 8,000 h
- Maintenance intervals of up to four months possible (depending on installation)

Product benefits

- Excellent optical efficiency thanks to a small cradle
- High luminous efficacy from krypton as filler gas
- Max. premature failure rate: 2 % up to 3.000 h (related to lamp failures only)
- High resistance to shock and vibration thanks to nine supports for the filament

Areas of application

- Road traffic signalling systems

Safety advice

Use only in signal equipment/luminaires that are specially designed for the purpose.

Protect the lamps against moisture during operation and installation.

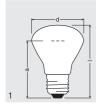
Legal advice

Correspond to DIN 49842 part 1 and 3

Meet luminous intensity requirements of DIN 67527-1/ EN 12368 (depending on installation)











Product name	GTIN (EAN)	W	V TEST	lm	d [mm]	[mm]	LCL a [mm]		4	No.
SIG 1541 LL	4008321044327	60	235	380	62	91	69 1)	s1052)	100	1
SIG 1543 LL	4008321044389	75	235	540	62	91	69 1)	s105 ²⁾	100	1
SIG 1546 LL	4008321044358	100	235	780	62	100	79 1)	s1052)	100	1

Product features

- Long average lamp lifetime: 14,000 h
- Maintenance intervals of up to one year possible (depending on installation)

Product benefits

- Increased lifetime compared to existing high-voltage krypton signal lamps
- Fit existing high-voltage signal installations without upgrades or adjustments
- Max. premature failure rate: 2 % up to 6,000 h (related to lamp failures only)

Areas of application

- Road traffic signalling systems

Safety advice

Use only in signal equipment/luminaires that are specially designed for the purpose.

Protect the lamps against moisture during operation and installation.

Legal advice

Meet luminous intensity requirements of DIN EN 12368 (depending on installation)

Standard high-voltage lamps, road traffic







Product name	GTIN (EAN)	W	V TEST	lm	d [mm]	I [mm]	LCL a [mm]		4	Q No.
SIG 1534 1)	4050300984339	40	235	230	62	107	69 ²⁾	s1353)	100	1
Not for new designs Distance from the coil to the top of base Only the permissible burning position may be used, otherwise the lamp will fail prematurely										



Areas of application

- Road traffic signalling systems

Safety advice

Use only in signal equipment/luminaires that are specially designed for the purpose.

Protect the lamps against moisture during operation and installation.



¹⁾ Distance from the coil to the top of base 2) Only the permissible burning position may be used, otherwise the lamp will fail prematurely

Standard high-voltage longlife lamps, road traffic





Product

name

4008321044396

GTIN (EAN)

W 40

V TEST 235

lm

200















Not for new designs
 Distance from the coil to the top of base
 Only the permissible burning position may be used, otherwise the lamp will fail prematurely

Areas of application

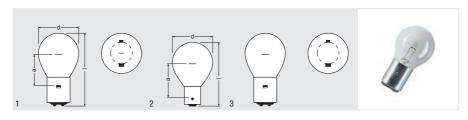
Road traffic signalling systems

Safety advice

Use only in signal equipment/luminaires that are specially designed for the purpose.

Protect the lamps against moisture during operation and installation.

Low-voltage over-pressure single-coil lamps, railway



Product name	GTIN (EAN)	W	V TEST	t[h]	lm	d [mm]	[mm]	LCL a [mm]	4	Q No.
SIG 1206 1)	4050300832869	6	12	600 ²⁾	55	36	67	29.6 ³⁾	100	1
SIG 1220 1)	4050300831596	20	12	20002)	280	36	65	30 ³⁾	100	3
SIG 1260 1)	4050300832036	20	10	6000 ²⁾	240	36	62	33.5 ³⁾	100	2

Available on request / Not for new designs
 Average lifespan at test voltage/current
 Distance from the coil to the lug of base

Product benefits

- Narrow geometrical tolerances for safe operation of the signal installation
- Exact light center position for optimum adjustment in the signal equipment
- Long lamp lifetime for efficient operation of signalling systems

- High reliability to avoid expensive delays to train schedules

Areas of application

Railway traffic signalling systems

Safety advice

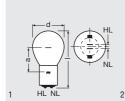
Use only in signal equipment/luminaires that are specially designed for the purpose.

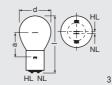
Protect the lamps against moisture during operation and installation

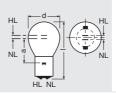






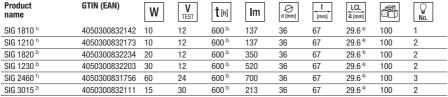












¹⁾ Available on request / Not for new designs

Product features

- Dual-coil lamps for higher operation safety of the signalling system

Product benefits

- Second filament takes over when the main filament
- Various wattages matched to specific needs of the relevant optical systems

Areas of application

Railway traffic signalling systems

Safety advice

Use only in signal equipment/luminaires that are specially designed for the purpose.

Protect the lamps against moisture during operation and installation.






Available on request
 Available on request
 Available on request
 Average lifespan at test voltage/current
 Distance from the coil to the lug of base

PK22s Sheet 7004-47 Holder standard: Sheet 7005-47







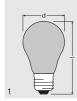
General lighting service lamps

DECOR COLOR A	15.02
SPECIAL OVEN T	15.03
SPECIAL OVEN P	15.03
SPECIAL T/FRIDGE	15.04
Rases IEC/EN 60061-1	15.05



DECOR COLOR A

Colored incandescent lamps, classic bulb shape





Product name	GTIN (EAN)	W	٧		d [mm]	[mm]	Q	4	No.
DECOR A ORANGE 11 W 240 V E27	4008321545916	11	240	E27	55	96	E	35	1
DECOR A GREEN 11 W 240 V E27	4008321545893	11	240	E27	55	96	Е	35	1
DECOR A RED 11 W 240 V E27	4008321545824	11	240	E27	55	96	Е	35	1
DECOR A BLUE 11 W 240 V E27	4008321545862	11	240	E27	55	96	Е	35	1
DECOR A YELLOW 11 W 240 V E27	4008321480910	11	240	E27	55	96	E	35	1

Product features

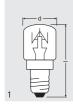
- Color: orange, blue, green, red or yellow





SPECIAL OVEN T

Incandescent lamps, tubular shape, for oven lighting



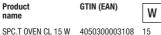


₩ No.

Product name

230 V E14

GTIN (EAN)

















Product features

- Ambient temperature: up to 300 °C

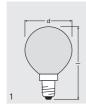
Areas of application

- Domestic baking ovens



SPECIAL OVEN P

Incandescent lamps, classic mini-ball shape, for oven lighting





Product name

240 V E14

GTIN (EAN)



٧ 240

lm 400















Product features

- Ambient temperature: up to 300 °C

Areas of application

- Domestic baking ovens

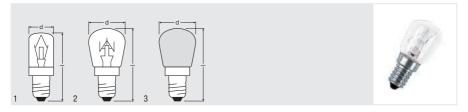




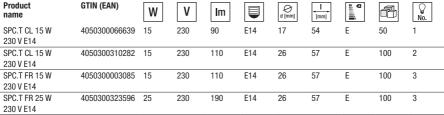


SPECIAL T/FRIDGE

Incandescent lamps, tubular shape, for fridge lighting







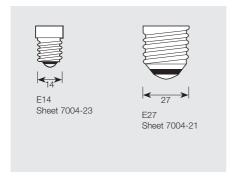
Areas of application

- Domestic refrigerators
- Sewing machines





Bases IEC/EN 60061-1





Electronic control gears

Electronic control gears from OSRAM – innovative technology for energy-efficient lighting	16.02
QUICKTRONIC®	16.04
OSRAM always has the right control gear for you	16.06
QUICKTRONIC® INTELLIGENT DALI DIM – ECG dimmable for T5/16 mm lamps	16.08
QUICKTRONIC® INTELLIGENT DALI DIM – ECG dimmable for T8/26 mm lamps	16.12
QUICKTRONIC® INTELLIGENT DALI DIM – ECG dimmable for CFL	16.14
QUICKTRONIC® INTELLIGENT DIM – ECG dimmable 110 V for T5/16 mm lamps	16.16
QUICKTRONIC® INTELLIGENT DIM – ECG dimmable 110 V for T8/26 mm lamps	16.19
QUICKTRONIC® INTELLIGENT DIM – ECG dimmable 110 V for CFL	16.20
QUICKTRONIC® DIM – ECG dimmable 110 V for T8/26mm lamps	16.22
QUICKTRONIC® INTELLIGENT – ECG for T5/16 mm lamps	16.23
QUICKTRONIC® PROFESSIONAL – ECG for T5/16 mm lamps	16.27
QUICKTRONIC® FQ® – ECG for T5/16 mm lamps	16.29
QUICKTRONIC® PROFESSIONAL OPTIMAL – ECG for CFL, T5/16 mm and T8/26 mm lamps	16.30
QUICKTRONIC® FIT 5 – ECG for T5/16 mm lamps	16.32
QUICKTRONIC® FIT 5/8 – ECG for T5/16 mm and T8/26 mm lamps	16.34
QUICKTRONIC® FIT 8 – ECG for T8/26 mm lamps	16.36
QUICKTRONIC® QTz8 – ECG for T8/26 mm lamps	16.38
QUICKTRONIC® PROFESSIONAL – ECG for DULUX® L and DULUX® F lamps	16.39
QUICKTRONIC® PROFESSIONAL – ECG for T5/16 mm – circular lamps	16.41
QUICKTRONIC® MULTIWATT – ECG for CFL	16.42
QUICKTRONIC® ECONOMIC – ECG for CFL	16.44
QUICKTRONIC® PROFESSIONAL – ECG for CFL	16.46
POWERTRONIC®	16.47

POWERTRONIC® OUTDOOR PTo – ECG for HID lamps, for outdoor lighting	16.48
POWERTRONIC® INTELLIGENT PTi S – ECG for HID lamps, for installation in luminaires	16.49
POWERTRONIC® INTELLIGENT PTi I – ECG for HID lamps, with cable clamp	16.50
POWERTRONIC® PT-FIT S – ECG for HID lamps, for installation in luminaires	16.51
POWERTRONIC® PT-FIT I – ECG for HID lamps, with cable clamp	16.52
POWERTRONIC® GREENHOUSE PTg – ECG for horticultural lighting	16.53
EBN-OS – Inrush current limiter for POWERTRONIC® ECG	16.54
HALOTRONIC®	16.55
HALOTRONIC® HTi – Dimmable electronic transformers for low-voltage halogen lamps	16.56
HALOTRONIC® PROFESSIONAL HTL – Electronic transformers for low-voltage halogen lamps	16.57
HALOTRONIC® COMPACT – HTM, HTN – Electronic transformers for low-voltage halogen lamps	16.58
ET-PARROT® – Electronic transformers for low-voltage halogen lamps	16.59
HALOTRONIC® – Dimmer modules	16.60
ECG mountings – protection housings	16.61
ECG mountings – cable clamps	16.62
Summary of lamp/ECG combinations	16.63
Installation and operating instructions	16.95
Wiring diagrams for dimmable (DALI) ECGs	16.106
Wiring diagrams for dimmable (110 V) ECGs	16.107
Wiring diagrams for non-dimmable (T5) ECGs	16.108
Wiring diagrams for non-dimmable (T8) ECGs	16.110
Wiring diagrams for non-dimmable (CFL) ECGs	16.111



Electronic control gears from OSRAM – innovative technology for energy-efficient lighting

A perfect combination

You can expect more than just components. You can expect a perfect system. As one of the world's leading suppliers in the lighting sector, OSRAM provides you with perfectly matched components: high-quality ECGs and lamps.

Your benefits

- Lamps and ECGs from a single source
- Maximum reliability in system operation
- Only one point of contact in all matters relating to lighting

High reliability today and in the future

Opting for ECGs from ORSAM is always the right decision – customers across the globe appreciate the reliability of our products as well as being able to save time and money. The highly reliable temperature and lifespan specifications from OSRAM are particularly valued, with only minimal occurrences of failure even in thermally critical situations.

Your benefits

- Compliance with current regulations and, in certain cases, conformity with planned regulations
- Maximum energy efficiency in lighting solutions
- The use of standard protocols enhanced by globally unique features
- State-of-the-art technology
- OSRAM's proven quality, reliability and guarantee







Philological Library

Quality as part of a system – from one source OSRAM's guarantee for electronic control gears and selected light sources – extract from guarantee terms and conditions





Electronic control gears	Electronic control gears
Guarantee Level 1 OSRAM guarantee	Guarantee Level 2 OSRAM guarantee
OSRAM offers a full 3-year guarantee on products from the series:	OSRAM offers a full 5-year guarantee on products from the series:
POWERTRONIC® PTg HALOTRONIC® PARROT	QUICKTRONIC® DALI dimmable QUICKTRONIC® 110 V dimmable QUICKTRONIC® 1110 V dimmable QUICKTRONIC® INTELLIGENT QUICKTRONIC® PROFESSIONAL QUICKTRONIC® FIT POWERTRONIC® (PTI, PTo, PT-FIT) HALOTRONIC® PROFESSIONAL (HTI, HTL, HTM, HTN)
The guarantee starts with commissioning of the corresponding electronic control gears (ECGs) from OSRAM and ends no later than 42 months after the OSRAM product was manufactured.	The guarantee starts with commissioning of the corresponding electronic control gears (ECGs) from OSRAM and ends no later than 66 months after the OSRAM product was manufactured.
Registration is <u>not</u> required. For <u>each</u> product from the above-specified series that fails due to a material or manufacturing defect, a replacement or credit note will be provided as part of the guarantee service.	Registration is <u>not</u> required. For <u>each</u> product from the above-specified series that fails due to a material or manufacturing defect, a replacement or credit note will be provided as part of the guarantee service.
* The full conditions and details of guarantee level 1 can be found on the Internet at www.ledvance.com/guarantee	* The full conditions and details of guarantee level 2 can be found on the Internet at www.ledvance.com/guarantee



QUICKTRONIC®

QUICKTRONIC® INTELLIGENT dimmable QTi (DALI)...DIM

QTi dimmable - DALI or 1...10 V interface

The current generation of dimmable QUICKTRONIC® IN-TELLIGENT control gears with DALI (Digital Addressable Lighting Interface) or 1...10 V interface (QTi DALI/DIM):

- Automatic lamp detection by intelligent multilamp operation and use of a large number of different lamps
 - → Flexible luminaires and reduction of number of ECG types

Highest level of energy efficiency. Particularly low standby consumption for OSRAM DALI ECGs.

- Energy Efficiency Index EEI = A1 BAT
- Very low standby consumption:
 - · QTi DALI 1x, 2x: 0.2 W (AC and DC operation)
- · QTi DALI 3x, 4x: < 0.5 W (AC and DC operation)
- Switching and dimming has no influence on lamp lifespan
- Optimum preheating at any dimming setting
- Dimming range: 1...100 % luminous flux

Outstanding flexibility and quality. Amalgam and longlife lamps.



- Dimming to 1 % with T5/T5 CONSTANT, T5 Energy Saver and T5 XT Longlife lamps
- Large number of additional ECG/lamp combinations (OSRAM DULUX® L...HE, XT)
- Up to 100,000 h service life at T_c = 65 °C, at max.
 10 % failure
- Suitable for luminaires with protection class I
- Optimized lamp hot start within 0.5 s
- OSRAM CFL and T5 CONSTANT lamps: dimming in outdoor applications possible
- Maximum efficiency of OSRAM dimming ECGs of up to 94 % thanks to high-efficiency components and temperature-dependent cut-off. For dimmer settings > 80 % disconnection of electrode heating
 - → Additional energy savings of up to 4 W (depending on type)



 CORRIDOR FUNCTION for direct connection of the ECG to standard motion sensors (or free configuration)



Touch DIM® operation for up to 20 DALI ECGs

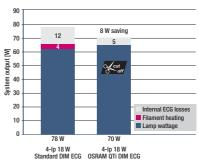


 Fit for SMART GRID for feedback of mains power input and lamp operating hours



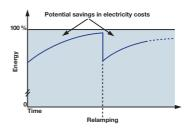
 Fit for Emergency function (configurable automatic detection of emergency light operation via ECG)

QTi DIM electronic control gears from OSRAM are renowned for their optimized system efficiency



Values related to the same luminous flux (Ballast Lumen Factor) (BLF) for all QTi ${\sf DIM}=1.0$

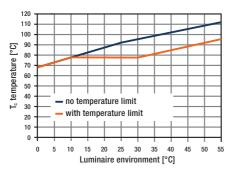
Adjustment of the planning factor (0.8) thanks to the use of dimmable ECGs saves an additional 10 % in electricity costs



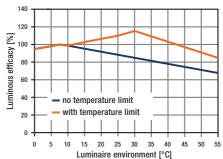
With a 2x HO 49 W luminaire, at an electricity price of 0.10 €/kWh, 20 € are additionally saved over its lamp life-span merely with the planning factor adjustment (0.8): 10 % of 110 W x 18,000 h x 0.10 €/kWh = 20 €/luminaire in 4 years. This adjustment can be via the building management system or a light sensor.



Temperature modification regulation with QTi DALI ECG



- Effective temperature protection via intelligent power reduction at high T_c temperatures
 - → Simplifies safety accreditation for hot luminaires

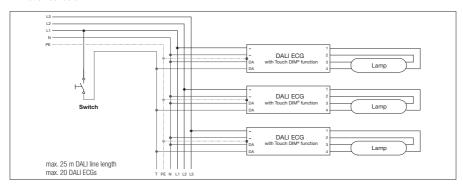


The benefits are a significant increase of luminous efficacy (lm/W) of hot luminaires and reduced thermal load for luminaire components

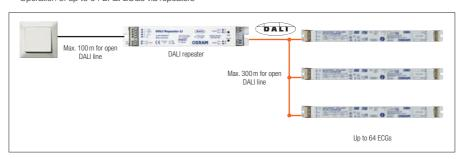
- End of Life (EoL) disconnection in line with Test 2 (asymmetric power test)
- DALI standard in accordance with IEC 60929 and IEC 62386

OTi DALI DIM - DALI or Touch DIM® in one unit

 Touch DIM® – dimming without dimmers via the direct connection of standard push-buttons or standard motion sensors



Operation of up to 64 DALI ECGs via repeaters





OSRAM always has the right control gear for you

For T5/Ø16 mm and T8/Ø26 mm fluorescent lamps

QUICKTRONIC® INTELLIGENT QTi

Thanks to intelligent lamp detection, over 50 % fewer ECG types and greater flexibility for lighting systems. Up to three lighting levels provided with only one luminaire.

- Up to 100,000 h lifespan*
- Suitable for luminaires with protection class I and II







QUICKTRONIC® PROFESSIONAL QTP5

- 2nd generation (GII) of the durable 100,000 h preheat start ECG*
- Also for protection class II luminaires

- QUICKTRONIC® PROFESSIONAL QTP-OPTIMAL

- For T5, T8 and DULUX® lamps
- 3rd generation of the durable 100,000 h preheat start QTP ECG*
- Also for protection class II luminaires
- Only 4 ECG types instead of 16, giving greater flexibility in luminaire production and warehousing as well as simplified assembly due to uniform geometry and wiring

- QUICKTRONIC® QTP-FC, QTP-M and QT-M

- The compact control units for filigree T5 ring lamps

- QUICKTRONIC® QT-FIT 5/8

- The reliable 50,000 h preheat start ECG**
- For T5 or T8 lamps
- Especially energy-saving together with motion sensors

- QUICKTRONIC® QT-FIT8

- Especially energy-saving together with motion sensors





- QUICKTRONIC® QTz8

- For T8 lamps
- Simple ECG for semi-professional applications







For compact fluorescent lamps

QUICKTRONIC® MULTIWATT-QTP-M and QT-M

The universal hot restrike ECGs for up to 18 different lamps (OSRAM DULUX® L, F, D/E, T/E, ...) from 18 to 42 W

- QUICKTRONIC® PROFESSIONAL QTP-DL

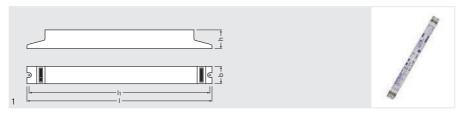
For OSRAM DULUX® L and F from 18 to 55 W and QTP-D/E, T/E for OSRAM DULUX® T/E, D/E and S/E from 9 to 42 W

- QUICKTRONIC® ECONOMIC

The electronic alternative to the LLCG – for OSRAM DULUX® S/E, D/E, T/E, T5, T8 from 4 to 26 W



QUICKTRONIC® INTELLIGENT DALI DIM – ECG dimmable for T5/16 mm lamps



Product name	GTIN (EAN)	-	lm	Α	W system	λ	Ta	ŬV minmax.
QTi DALI 1X14/24 DIM	4050300870380	1xHE 14	1x1200	0.07	15	0.95	+10+50	154276
		1xHE 14 SLS	1x1200	0.07	15	0.95	+15+50	
		1xH0 24	1x1750	0.11	25	0.98	+10+50	
		1xH0 24 CONSTANT	1x1900	0.11	25	0.98	+10+50	
		1xFC 22	1x1750	0.11	25	0.98	+10+50	
		1xDL 24	1x1600	0.11	25	0.98	+10+50	
		1xDF 24	1x1700	0.11	25	0.98	+10+50	
QTi DALI 1X21/39 DIM	4050300870366	1xHE 21	1x1900	0.11	23	0.95	+10+50	154276
		1xHE 21 SLS	1x1900	0.11	23	0.96	+15+50	
		1xH0 39	1x3100	0.18	42	0.98	+10+50	
		1xH0 39 SLS	1x3100	0.18	41	0.98	+15+50	
		1xH0 39 CONSTANT	1x3400	0.18	42	0.98	+10+50	
		1xFC 40	1x3100	0.18	42	0.98	+10+50	
		1xL 70	1x6200	0.29	70	0.99	-10+50	
		1xDL 22 HE	1x2000	0.11	23	0.95	+10+50	
		1xDL 40	1x3500	0.18	42	0.98	+10+50	
		1xDL 40 CONSTANT	1x3500	0.18	42	0.98	+10+50	
QTi DALI 1X28/54 DIM	4050300870809	1xHE 28	1x2600	0.14	30	0.97	+10+50	154276
		1xHE 28 SLS	1x2600	0.14	30	0.97	+15+50	
		1xH0 50 ES	1x4800	0.26	59	0.99	+10+50	
		1xH0 54	1x4450	0.26	59	0.99	+10+50	
		1xH0 54 SLS	1x4450	0.26	59	0.99	+15+50	
		1xH0 54 CONSTANT	1x4850	0.26	59	0.99	+10+50	
		1xH0 54 XT	1x4450	0.26	59	0.99	+10+50	
		1xFC 55	1x4450	0.26	59	0.99	+10+50	
		1xDL 26 HE	1x2700	0.14	30	0.97	+10+50	
		1xDL 28 HE	1x2700	0.14	30	0.97	+10+50	
		1xDL 55	1x4800	0.26	59	0.99	+10+50	
		1xDL 55 CONSTANT	1x4800	0.26	59	0.99	+10+50	
		1xDL 55 XT	1x4800	0.26	59	0.99	+10+50	
QTi DALI 1X35/49/80 DIM	4050300870342	1xHE 35	1x3300	0.17	38	0.95	+10+50	154276
		1xHE 35 XT	1x3300	0.17	38	0.95	+10+50	
		1xH0 45 ES	1x4600	0.24	53	0.98	+10+50	
		1xH0 49	1x4300	0.24	53	0.98	+10+50	
		1xH0 49 CONSTANT	1x4450	0.24	53	0.98	+10+50	
		1xH0 73 ES	1x6650	0.39	88	0.99	+10+50	
		1xH0 80	1x6150	0.39	88	0.99	+10+50	
		1xH0 80 CONSTANT	1x6800	0.39	88	0.99	+10+50	
		1xH0 80 XT	1x6150	0.39	88	0.99	+10+50	
		1xDL 80	1x6000	0.40	88	0.99	+10+50	
		1xDL 80 CONSTANT	1x6000	0.40	88	0.99	+10+50	



Dundrink	CTINI (FANI)			_	_			_
Product name	GTIN (EAN)	. -•	lm	Α	SYSTEM	λ	T _a	Ŭ V minmax.
QTi DALI 2X14/24 DIM	4050300870861	2xHE 14	2x1200	0.14	31	0.95	+10+50	154276
		2xHE 14 SLS	2x1200	0.14	31	0.95	+15+50	
		2xH0 24	2x1750	0.22	49	0.98	+10+50	
		2xH0 24 CONSTANT	2x1900	0.22	49	0.98	+10+50	
		2xFC 22	2x1750	0.22	49	0.98	+10+50	
		2xDL 24	2x1800	0.22	49	0.98	+10+50	
		2xDF 24	2x1700	0.22	49	0.98	+10+50	
QTi DALI 2X21/39 DIM	4050300870489	2xHE 21	2x1900	0.21	45	0.95	+10+50	154276
		2xHE 21 SLS	2x1900	0.21	45	0.96	+15+50	
		2xH0 39	2x3100	0.36	82	0.98	+10+50	
		2xH0 39 SLS	2x3100	0.36	82	0.98	+15+50	
		2xH0 39 CONSTANT	2x3400	0.36	82	0.98	+10+50	
		2xFC 40	2x3100	0.36	82	0.98	+10+50	
		2xL 70	2x6200	0.56	128	0.99	-10+50	
		2xDL 22 HE	2x2000	0.21	45	0.95	+10+50	
		2xDL 40	2x3500	0.36	82	0.97	+10+50	
		2xDL 40 CONSTANT	2x3500	0.36	82	0.97	+10+50	
QTi DALI 2X28/54 DIM	4050300870502	2xHE 28	2x2600	0.27	60	0.97	+10+50	154276
		2xHE 28 SLS	2x2600	0.27	60	0.97	+15+50	
		2xH0 50 ES	2x4800	0.51	115	0.99	+10+50	
		2xH0 54	2x4450	0.51	115	0.99	+10+50	
		2xH0 54 SLS	2x4450	0.51	115	0.99	+15+50	
		2xH0 54 CONSTANT	2x4850	0.51	115	0.99	+10+50	
		2xH0 54 XT	2x4450	0.51	115	0.99	+10+50	
		2xFC 55	2x4450	0.51	115	0.99	+10+50	
		2xDL 26 HE	2x2700	0.27	60	0.97	+10+50	
		2xDL 28 HE	2x2700	0.27	60	0.97	+10+50	
		2xDL 55	2x4800	0.51	115	0.99	+10+50	
	,	2xDL 55 CONSTANT	2x4800	0.51	115	0.99	+10+50	
		2xDL 55 XT	2x4800	0.51	115	0.99	+10+50	
QTi DALI 2X35/49 DIM	4050300870465	2xHE 35	2x3300	0.33	75	0.98	+10+50	154276
		2xHE 35 XT	2x3300	0.33	75	0.98	+10+50	
		2xH0 49	2x4300	0.45	104	0.99	+10+50	
		2xH0 49 CONSTANT	2x4450	0.45	104	0.99	+10+50	
QTi DALI 2X35/49/80 DIM	4050300870441	2xHE 35	2x3300	0.34	74	0.98	+10+50	154276
		2xHE 35 XT	2x3300	0.34	74	0.98	+10+50	
		2xH0 45 ES	2x4600	0.45	101	0.97	+10+50	
		2xH0 49	2x4300	0.46	101	0.99	+10+50	
		2xH0 49 CONSTANT	2x4450	0.46	101	0.99	+10+50	
		2xH0 73 ES	2x6400	0.72	165	0.99	+10+50	
		2xH0 80	2x6150	0.74	165	0.99	+10+50	
		2xH0 80 CONSTANT	2x6800	0.74	165	0.99	+10+50	
		2xH0 80 XT	2x6150	0.74	165	0.99	+10+50	
		2xDL 80	2x6000	0.74	165	0.99	+10+50	
		2xDL 80 CONSTANT	2x6000	0.74	165	0.99	+10+50	
QTi DALI 3X14/24 DIM	4008321069955	3xHE 14	3x1200	0.20	45	0.97	+10+50	154276
		3xH0 24	3x1750	0.32	73	0.99	+10+50	
		3xH0 24 CONSTANT	3x1900	0.32	73	0.99	+10+50	
		3xFC 22	3x1750	0.32	73	0.99	+10+50	
		3xDL 24	3x1800	0.32	73	0.99	+10+50	
		3xDF 24	3x1700	0.32	73	0.99	+10+50	
QTi DALI 4X14/24 DIM	4008321070036	4xHE 14	4x1200	0.27	60	0.97	+10+50	154276
		4xH0 24	4x1750	0.43	98	0.99	+10+50	
		4xH0 24 CONSTANT	4x1900	0.43	98	0.99	+10+50	
		4xFC 22	4x1750	0.43	98	0.99	+10+50	
		4xDL 24	4x1800	0.43	98	0.99	+10+50	
		4xDF 24	4x1700	0.43	98	0.99	+10+50	



Product name	kHz ECG	CONTROL	[mm]	b [mm]	h [mm]	1 mm]	4	Q No.
QTi DALI 1X14/24 DIM	53120	DALI / Touch DIM / Touch DIM Sensor	360	30	21	350	20	1
QTi DALI 1X21/39 DIM	44120	DALI / Touch DIM / Touch DIM Sensor	360	30	21	350	20	1
QTi DALI 1X28/54 DIM	44120	DALI / Touch DIM / Touch DIM Sensor	360	30	21	350	20	1
QTi DALI 1X35/49/80 DIM	44120	DALI / Touch DIM / Touch DIM Sensor	360	30	21	350	20	1
QTi DALI 2X14/24 DIM	53120	DALI / Touch DIM / Touch DIM Sensor	423	30	21	415	20	1
QTi DALI 2X21/39 DIM	44120	DALI / Touch DIM / Touch DIM Sensor	423	30	21	415	20	1
QTi DALI 2X28/54 DIM	44120	DALI / Touch DIM / Touch DIM Sensor	423	30	21	415	20	1
QTi DALI 2X35/49 DIM	44120	DALI / Touch DIM / Touch DIM Sensor	423	30	21	415	20	1
QTi DALI 2X35/49/80 DIM	44120	DALI / Touch DIM / Touch DIM Sensor	423	30	21	415	20	1
QTi DALI 3X14/24 DIM	40100	DALI / Touch DIM / Touch DIM Sensor	360	40	21	350	20	1
QTi DALI 4X14/24 DIM	40100	DALI / Touch DIM / Touch DIM Sensor	360	40	21	350	20	1



- Corridor function for direct connection of ECG to common motion sensor
- Corridor function with pre-programmed light program
- Touch DIM® function for free parameterization of light value and turn-on time
- Fit for SMART GRID for feedback of consumed mains power and lamp operating hours
- Fit for Emergency function for automatic detection of emergency lighting by ECG
- Very low standby power consumption: < 0.2 W (A1 BAT)
- Lifetime: > 100,000 h (for T = 65 °C at T_c)
- Very high number of switching cycles: up to 300,000
- Dimming range: 1...100 % (3...100 % with compact fluorescent lamp)
- POWER2LAMP function for optimal matching of ECG power to lamp during lamp lifetime
- Line frequency: 0 Hz, 50...60 Hz, rectified AC

Product benefits

- Easy integration in luminaire thanks to same dimensions like DALI GI ECG
- Touch DIM® function for easy and inexpensive dimming of several ECGs
- Same luminous flux with direct and alternating current
- Dimming of amalgam lamps without flickering or reduced lifespan
- Automatic restart after lamp replacement
- No new approvals required

DALI product features

- Control via the DALI interface
- Compliance with the DALI standard according to IEC 60929 and IEC 62386
- Control input protected against overvoltage and polarity reversal (OSRAM ECG)

Touch DIM® and Touch DIM® Sensor function

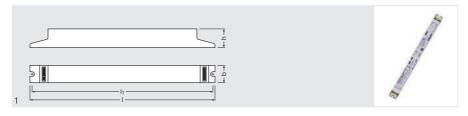
- Manual dimming without controller and with standard switches
- Including memory function (double click) and soft start

- Suitable for use in emergency lighting systems as per EN 50172/DIN VDE 0108-100
- Installation in emergency lighting systems according to IEC 61347-2-3, appendix J
- Industry
- Open-plan offices, corridors and storage rooms
- Public buildings
- Sports halls and factories
- Strip lighting
- Shop lighting
- Suitable for luminaires of protection class I





QUICKTRONIC® INTELLIGENT DALI DIM – ECG dimmable for T8/26 mm lamps



Product name	GTIN (EAN)	.	lm	Α	W system	λ	Ta	Ŭ V minmax.
QTi DALI 1X18 DIM	4050300870403	1xL 18	1x1350	0.08	18	0.97	-20+50	154276
		1xL 18 XT	1x1350	0.08	18	0.97	-20+50	
		1xL 18 XXT	1x1350	0.08	18	0.97	-20+50	
		1xDL 18	1x1200	0.08	18	0.97	+10+50	
		1xDF 18	1x1100	0.08	18	0.97	+10+50	
QTi DALI 1X36 DIM	4050300870427	1xL 30	1x2250	0.16	36	0.98	+10+50	154276
		1xL 32 C	1x2300	0.16	36	0.98	+10+50	
		1xL 36 -1	1x2700	0.16	36	0.98	+10+50	
		1xL 36 XT	1x3300	0.16	36	0.98	+10+50	
		1xL 36 XXT	1x3300	0.16	36	0.98	-20+50	
		1xL 36	1x3300	0.16	36	0.98	-20+50	
		1xL 38	1x3300	0.16	36	0.98	+10+50	
		1xDL 36	1x2900	0.16	36	0.97	+10+50	
		1xDL 36 XT	1x2900	0.16	36	0.97	+10+50	
		1xDF 36	1x2900	0.16	36	0.97	+10+50	
QTi DALI 1X58 DIM	4050300870823	1xL 58	1x5000	0.25	56	0.99	+10+50	154276
		1xL 58 XT	1x5000	0.25	56	0.99	-20+50	
		1xL 58 XXT	1x5000	0.25	56	0.99	-20+50	
QTi DALI 2X18 DIM	4050300870526	2xL 18	2x1350	0.16	37	0.97	-20+50	154276
		2xL 18 XT	2x1350	0.16	37	0.97	-20+50	
		2xL 18 XXT	2x1350	0.16	37	0.97	-20+50	
		2xDL 18	2x1200	0.16	37	0.97	+10+50	
		2xDF 18	2x1100	0.16	37	0.97	+10+50	
QTi DALI 2X36 DIM	4050300870885	2xL 30	2x2250	0.31	69	0.98	+10+50	154276
		2xL 32 C	2x2300	0.31	69	0.98	+10+50	
		2xL 36 -1	2x2700	0.31	69	0.98	+10+50	
		2xL 36 XT	2x3300	0.31	37	0.98	+10+50	
		2xL 36 XXT	2x3300	0.31	37	0.98	-20+50	
		2xL 36	2x3300	0.30	69	0.98	-20+50	
		2xL 38	2x3300	0.31	69	0.98	+10+50	
		2xDL 36	2x2900	0.31	69	0.98	+10+50	
		2xDL 36 XT	2x2900	0.31	69	0.98	+10+50	
		2xDF 36	2x2900	0.31	69	0.98	+10+50	
QTi DALI 2X58 DIM	4050300870847	2xL 58	2x5000	0.47	108	0.99	-20+50	154276
		2xL 58 XT	2x5000	0.47	108	0.99	-20+50	
		2xL 58 XXT	2x5000	0.47	108	0.99	-20+50	
QTi DALI 3X18 DIM	4008321069979	3xL 18	3x1350	0.24	54	0.98	-20+50	154276
		3xL 18 XT	3x1350	0.24	54	0.98	-20+50	
		3xL 18 XXT	3x1350	0.24	54	0.98	-20+50	
		3xDL 18	3x1200	0.24	54	0.98	+10+50	
		3xDF 18	3x1100	0.24	54	0.98	+10+50	
QTi DALI 4X18 DIM	4008321070050	4xL 18	4x1350	0.31	69	0.98	-20+50	154276
		4xL 18 XT	4x1350	0.31	69	0.98	-20+50	
		4xL 18 XXT	4x1350	0.31	69	0.98	-20+50	
		4xDL 18	4x1200	0.31	69	0.98	+10+50	
		4xDF 18	4x1100	0.31	69	0.98	+10+50	



Product name	kHz ECG	CONTROL	[mm]	b [mm]	h [mm]	I1 [mm]	4	Q No.
QTi DALI 1X18 DIM	51120	DALI / Touch DIM / Touch DIM Sensor	360	30	21	350	20	1
QTi DALI 1X36 DIM	48120	DALI / Touch DIM / Touch DIM Sensor	360	30	21	350	20	1
QTi DALI 1X58 DIM	46120	DALI / Touch DIM / Touch DIM Sensor	360	30	21	350	20	1
QTi DALI 2X18 DIM	51120	DALI / Touch DIM / Touch DIM Sensor	423	30	21	415	20	1
QTi DALI 2X36 DIM	48120	DALI / Touch DIM / Touch DIM Sensor	423	30	21	415	20	1
QTi DALI 2X58 DIM	46120	DALI / Touch DIM / Touch DIM Sensor	423	30	21	415	20	1
QTi DALI 3X18 DIM	40100	DALI / Touch DIM / Touch DIM Sensor	360	40	21	350	20	1
QTi DALI 4X18 DIM	40100	DALI / Touch DIM / Touch DIM Sensor	360	40	21	350	20	1

- Corridor function for direct connection of ECG to common motion sensor
- Corridor function with pre-programmed light program
- Touch DIM® function for free parameterization of light value and turn-on time
- Fit for SMART GRID for feedback of consumed mains power and lamp operating hours
- Fit for Emergency function for automatic detection of emergency lighting by ECG
- Very low standby power consumption: < 0.2 W (A1 BAT)
- Lifetime: > 100,000 h (for T = 65 °C at T_c)
- Very high number of switching cycles: up to 300,000
- Dimming range: 1...100 % (3...100 % with compact fluorescent lamp)
- POWER2LAMP function for optimal matching of ECG power to lamp during lamp lifetime
- Line frequency: 0 Hz, 50...60 Hz, rectified AC

Product benefits

- Easy integration in luminaire thanks to same dimensions like DALI GI ECG
- Touch DIM® function for easy and inexpensive dimming of several ECGs
- Same luminous flux with direct and alternating current
- Dimming of amalgam lamps without flickering or reduced lifespan
- Automatic restart after lamp replacement
- No new approvals required

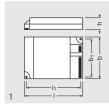
DALI product features

- Control via the DALI interface
- Compliance with the DALI standard according to IEC 60929 and IEC 62386
- Control input protected against overvoltage and polarity reversal (OSRAM ECG)

- Suitable for use in emergency lighting systems as per EN 50172/DIN VDE 0108-100
- Installation in emergency lighting systems according to IEC 61347-2-3, appendix J
- Industry
- Open-plan offices, corridors and storage rooms
- Public buildings
- Sports halls and factories
- Strip lighting
- Suitable for luminaires of protection class I



QUICKTRONIC® INTELLIGENT DALI DIM – ECG dimmable for CFL





QTi DALI-T/E 1x1857 DIM ¹⁾	40083210	60808	1xDL	24				SYSTEM	$ \lambda $	Ta	minm	30C-
				24		1x1200	0.12	26	0.96	+10+50	154.	276
			1xDL	40		1x3500	0.20	45	0.98	+10+50		
			1xDD/	Æ 18		1x1200	0.09	20	0.95	+10+50		
			1xDD	Æ 26		1x1800	0.13	29	0.97	+10+50		
			1xDT/	E 18		1x1200	0.09	20	0.95	+10+50		
			1xDT/	E 26		1x1800	0.13	29	0.97	+10+50		
			1xDT/	E 26 CONS	TANT	1x1800	0.13	29	0.97	+10+50		
			1xDT/	E 32		1x2400	0.16	36	0.98	+10+50		
			1xDT/	E 32 CONS	TANT	1x2400	0.16	36	0.98	+10+50		
			1xDT/	E 32 XT		1x2400	0.16	36	0.98	+10+50		
			1xDT/	E 42		1x3200	0.21	47	0.99	+10+50		
			1xDT/	E 42 CONS	TANT	1x3200	0.21	47	0.99	+10+50		
			1xFC			1x1800	0.12	26	0.96	+10+50		
			1xFC	40		1x3200	0.20	45	0.98	+10+50		
QTi DALI-T/E 2X1842 DIM 1)	40083210	60822	2xDL	24		2x1200	0.22	51	0.97	+10+50	154.	276
			2xDL			2x3500	0.38	87	0.99	+10+50		
			2xDD/	Æ 18		2x1200	0.17	38	0.95	+10+50		
			2xDD/			2x1800	0.25	56	0.98	+10+50		
			2xDT/			2x1200	0.17	38	0.95	+10+50		
			2xDT/			2x1800	0.25	56	0.98	+10+50		
				E 26 CONS	TANT	2x1800	0.25	56	0.98	+10+50		
			2xDT/			2x2400	0.30	69	0.99	+10+50		
				E 32 CONS	TANT	2x2400	0.30	69	0.99	+10+50		
				E 32 XT		2x2400	0.30	69	0.99	+10+50		
			2xDT/			2x3200	0.39	90	0.99	+10+50		
				E 42 CONS	TANT	2x3200	0.39	90	0.99	+10+50		
			2xFC			2x1800	0.22	51	0.97	+10+50		
			2xFC	40		2x3200	0.38	87	0.99	+10+50		
Product name	kHz ECG	CONTROL		[mm]	b [mm]		h [mm]	lı [mm	ì	<u>b</u> 1 [mm]	7	Q No.
QTi DALI-T/E 1x1857 DIM ¹⁾	42130	DALI / DIM / T	Touch ensor	123	79		3	129			20	1
QTi DALI-T/E 2X1842 DIM ¹⁾	42130	DALI / DIM / DIM Se	Touch	123	79	3	3	129		67 2	20	1

1) Optional cable clamp, see page 16.62



- Corridor function for direct connection of ECG to common motion sensor
- Corridor function with pre-programmed light program
- Touch DIM® function for free parameterization of light value and turn-on time
- Fit for SMART GRID for feedback of consumed mains power and lamp operating hours
- Fit for Emergency function for automatic detection of emergency lighting by ECG
- Very low standby power consumption: < 0.2 W (A1 BAT)
- Lifetime: > 100,000 h (for T = 65 °C at T_c)
- Very high number of switching cycles: up to 300,000
- Dimming range: 1...100 % (3...100 % with compact fluorescent lamp)
- POWER2LAMP function for optimal matching of ECG power to lamp during lamp lifetime
- Line frequency: 0 Hz, 50...60 Hz, rectified AC

Product benefits

 Easy integration in luminaire thanks to same dimensions like DALI GI ECG

DALI product features

- Control via the DALI interface
- Compliance with the DALI standard according to IEC 60929 and IEC 62386
- Control input protected against overvoltage and polarity reversal (OSRAM ECG)

Touch DIM® and Touch DIM® Sensor function

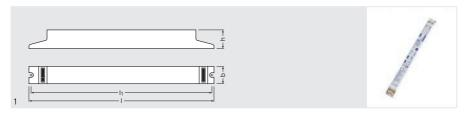
- Manual dimming without controller and with standard switches
- Including memory function (double click) and soft start

- Suitable for use in emergency lighting systems as per EN 50172/DIN VDE 0108-100
- Installation in emergency lighting systems according to IEC 61347-2-3, appendix J
- Open-plan offices, corridors and storage rooms
- Public buildings
- Suitable for luminaires of protection class I





QUICKTRONIC® INTELLIGENT DIM – ECG dimmable 1...10 V for T5/16 mm lamps



Product name	GTIN (EAN)	-	lm	Α	W SYSTEM	λ	Ta	U V
QTi 1X14/24 DIM	4050300870922	1xHE 14	1x1200	0.07	15	0.96	+10+50	154276
		1xHE 14 SLS	1x1200	0.07	15	0.95	+15+50	
		1xH0 24	1x1750	0.11	26	0.98	+10+50	
		1xH0 24 CONSTANT	1x1900	0.11	26	0.98	+10+50	
		1xFC 22	1x1750	0.11	25	0.98	+10+50	
		1xDL 24	1x1800	0.11	25	0.98	+10+50	
		1xDF 24	1x1700	0.11	25	0.98	+10+50	
QTi 1X21/39 DIM	4050300870564	1xHE 21	1x1900	0.11	23	0.96	+10+50	154276
		1xHE 21 SLS	1x1900	0.11	23	0.96	+15+50	
		1xH0 39	1x3100	0.18	42	0.98	+10+50	
		1xH0 39 SLS	1x3100	0.18	41	0.98	+15+50	
		1xH0 39 CONSTANT	1x3400	0.18	42	0.98	+10+50	
		1xFC 40	1x3100	0.18	42	0.98	+10+50	
		1xDL 22 HE	1x2000	0.11	23	0.95	-20+50	
		1xDL 40 CONSTANT	1x3500	0.18	42	0.98	+10+50	
		1xDL 40	1x3500	0.18	42	0.98	+10+50	
QTi 1X28/54 DIM	4050300870588	1xHE 28	1x2600	0.14	30	0.97	+10+50	154276
		1xHE 28 SLS	1x2600	0.14	30	0.97	+15+50	
		1xH0 50 ES	1x4800	0.26	59	0.99	+10+50	
		1xH0 54	1x4450	0.26	59	0.99	+10+50	
		1xH0 54 SLS	1x4450	0.26	59	0.99	+15+50	
		1xH0 54 XT	1x4450	0.26	59	0.99	+10+50	
		1xH0 54 CONSTANT	1x4850	0.26	59	0.99	+10+50	
		1xFC 55	1x4450	0.26	59	0.99	+10+50	
		1xDL 26 HE	1x2700	0.14	30	0.97	-20+50	
		1xDL 28 HE	1x2800	0.14	30	0.97	+10+50	
		1xDL 55	1x4800	0.26	59	0.99	+10+50	
		1xDL 55 XT	1x4800	0.26	59	0.99	+10+50	
		1xDL 55 CONSTANT	1x4800	0.26	59	0.99	+10+50	
QTi 1X35/49/80 DIM	4050300870540	1xHE 35	1x3300	0.17	38	0.96	+10+50	154276
		1xHE 35 XT	1x3300	0.17	38	0.96	+10+50	
		1xH0 45 ES	1x4600	0.24	53	0.98	+10+50	
		1xH0 49	1x4300	0.24	53	0.98	+10+50	
		1xH0 49 CONSTANT	1x4450	0.24	53	0.98	+10+50	
		1xH0 73 ES	1x6650	0.39	88	0.99	+10+50	
		1xH0 80	1x6150	0.39	88	0.99	+10+50	
		1xH0 80 XT	1x6150	0.39	88	0.99	+10+50	
		1xH0 80 CONSTANT	1x6800	0.39	88	0.99	+10+50	
	-	1xDL 80	1x6000	0.40	88	0.99	+10+50	
		1xDL 80 CONSTANT	1x6000	0.40	88	0.99	+10+50	



Product name	GTIN (EAN)	*	lm	Α	W SYSTEM	λ	Ta	Ŭ V minmax
QTi 2X14/24 DIM	4050300870946	2xHE 14	2x1200	0.14	31	0.96	+10+50	154276
		2xHE 14 SLS	2x1200	0.14	31	0.95	+15+50	
		2xH0 24	2x1750	0.22	50	0.96	+10+50	
		2xH0 24 CONSTANT	2x1900	0.22	50	0.96	+10+50	
		2xFC 22	2x1750	0.22	49	0.98	+10+50	
		2xDL 24	2x1800	0.22	49	0.98	+10+50	
		2xDF 24	2x1700	0.22	49	0.98	+10+50	
QTi 2X21/39	4050300870694	2xHE 21	2x1900	0.21	45	0.96	+10+50	154276
		2xHE 21 SLS	2x1900	0.21	45	0.96	+15+50	
		2xH0 39	2x3100	0.36	82	0.96	+10+50	
		2xH0 39 SLS	2x3100	0.36	80	0.98	+15+50	
		2xH0 39 CONSTANT	2x3400	0.36	82	0.96	+10+50	
		2xFC 40	2x3100	0.36	82	0.98	+10+50	
		2xDL 22 HE	2x2000	0.21	45	0.95	-20+50	
		2xDL 40	2x3500	0.36	82	0.97	+10+50	
		2xDL 40 CONSTANT	2x3500	0.36	82	0.97	+10+50	
QTi 2X28/54 DIM	4050300870717	2xHE 28	2x2600	0.27	60	0.97	+10+50	154276
		2xH0 54	2x4450	0.51	115	0.98	+10+50	
		2xH0 54 CONSTANT	2x4850	0.51	115	0.98	+10+50	
		2xFC 55	2x4450	0.51	115	0.99	+10+50	
		2xDL 26 HE	2x2700	0.27	60	0.97	-20+50	
		2xDL 28 HE	2x2800	0.27	60	0.97	+10+50	
		2xDL 55	2x4800	0.51	115	0.99	+10+50	
		2xDL 55 CONSTANT	2x4800	0.51	115	0.99	+10+50	
QTi 2X35/49 DIM	4050300870670	2xHE 35	2x3300	0.33	75	0.95	+10+50	154276
		2xHE 35 XT	2x3300	0.33	75	0.95	+10+50	
		2xH0 49	2x4300	0.45	104	0.97	+10+50	
		2xH0 49 CONSTANT	2x4450	0.45	104	0.97	+10+50	
QTi 2X35/49/80 DIM	4050300870984	2xHE 35	2x3300	0.34	74	0.95	+10+50	154276
		2xHE 35 XT	2x3300	0.34	74	0.95	+10+50	
		2xH0 45 ES	2x4600	0.45	101	0.97	+10+50	
		2xH0 49	2x4300	0.46	103	0.97	+10+50	
		2xH0 49 CONSTANT	2x4450	0.46	103	0.97	+10+50	
-		2xH0 73 ES	2x6400	0.72	165	0.99	+10+50	
		2xH0 80	2x6150	0.74	165	0.99	+10+50	
		2xH0 80 XT	2x6150	0.74	165	0.99	+10+50	
		2xH0 80 CONSTANT	2x6800	0.74	165	0.99	+10+50	
		2xDL 80	2x6000	0.74	165	0.99	+10+50	
		2xDL 80 CONSTANT	2x6000	0.74	165	0.99	+10+50	
QTi 3X14/24 DIM	4008321069719	3xHE 14	3x1200	0.20	45	0.97	+10+50	154276
		3xH0 24	3x1750	0.32	74	0.99	+10+50	
		3xH0 24 CONSTANT	3x1900	0.32	74	0.99	+10+50	
		3xFC 22	3x1750	0.32	73	0.99	+10+50	
		3xDL 24	3x1800	0.32	73	0.99	+10+50	
		3xDF 24	3x1700	0.32	74	0.99	+10+50	
Product name	kHz ECG	30LI I → → I I→) m]	h [mm]	[mm]			
QTi 1X14/24 DIM		10 V 360 30		21	350	-	20 1	
QTi 1X21/39 DIM		10 V 360 30		21	350		20 1	
QTi 1X28/54 DIM		10 V 360 30		21	350		20 1	
QTi 1X35/49/80 DIM		10 V 360 30		21	350		20 1	
QTi 2X14/24 DIM		10 V 423 30		21	415		20 1	
QTi 2X21/39		10 V 423 30		21	415		20 1	
QTi 2X28/54 DIM		10 V 423 30		21	415		20 1	
QTi 2X35/49 DIM		10 V 423 30		21	415		20 1	
QTi 2X35/49/80 DIM		10 V 423 30		21	415		20 1	
QTi 3X14/24 DIM		10 V 423 30		21	350		20 1	
GIT OATT/LY DIW	τυιυυ I	10 000 40			330		-U I	



- Control via 1...10 V interface
- Supply voltage: 220...240 V
- Line frequency: 0 Hz 50 Hz 60 Hz
- Line voltage: 198...264 V
- Dimming range: 1...100 % luminous flux
- Lamp start: within 0.6 s
- Lifetime: > 100.000 h (for T = 65 °C at T_c)
- Automatic shutdown of defective lamps and at end of life (EoL T.2)
- Energy Efficiency Index EEI: A1 BAT
- Overtemperature protection: Thermal management at high T_c temperatures
- Safety according to EN 61347-2-3
- Lamp operation according to EN 60929
- RI suppression according to
- EN 55015:2006+A1:2007+A2:2009/CISPR 15
- Line harmonics according to EN 61000-3-2
- Immunity according to EN 61547

Product benefits

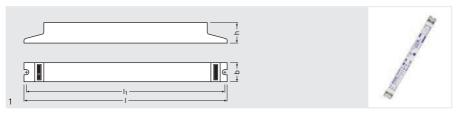
- Same luminous flux with direct and alternating current
- Perfect lamp start for applications with motion sensors
- Dimming of amalgam lamps without flickering or reduced lifespan
- Very high efficiency thanks to cut-off technology
- Automatic restart after lamp replacement
- ECGs comply with MINERGIE standard due to very low standby consumption
- Configurable emergency power characteristics

- Suitable for emergency installations
- Industry
- Open-plan offices, corridors and storage rooms
- Public buildings
- Suitable for luminaires of protection class I





QUICKTRONIC® INTELLIGENT DIM -ECG dimmable 1...10 V for T8/26 mm lamps



Product name	GTIN (EAN)		- -	lm	Α	W	λ	T a	Ū V min⊸max.
QTi 3X18 DIM	400832106	9931	3xL 18	3x1350	0.24	54	0.98	-20+50	154276
			3xL 18 XT	3x1350	0.24	54	0.98	-20+50	
			3xL 18 XXT	3x1350	0.24	54	0.98	-20+50	
			3xDL 18	3x1200	0.24	54	0.98	+10+50	
			3xDF 18	3x1100	0.24	54	0.98	+10+50	
QTi 4X18 DIM	400832107	0012	4xL 18	4x1350	0.31	69	0.98	-20+50	154276
			4xL 18 XT	4x1350	0.31	69	0.98	-20+50	
			4xL 18 XXT	4x1350	0.31	69	0.98	-20+50	
			4xDL 18	4x1200	0.31	69	0.98	+10+50	
			4xDF 18	4x1100	0.31	69	0.98	+10+50	
Product name	kHz ecg	CONTROL	[mm]	b [mm]	h [mm]	[mm]	•	No.	
QTi 3X18 DIM	40100	110 V	360	40	21	350		20 1	
QTi 4X18 DIM	40100	110 V	360	40	21	350		20 1	

Product features

- Control via 1...10 V interface
- Supply voltage: 220...240 V
- Line frequency: 0 Hz 50 Hz 60 Hz
- Line voltage: 198...264 V
- Dimming range: 1...100 % luminous flux
- Lamp start: within 0.6 s
- Lifetime: > 100,000 h (for T = 65 °C at T_c)
- Automatic shutdown of defective lamps and at end of life (EoL T.2)
- Energy Efficiency Index EEI: A1 BAT
- Overtemperature protection: Thermal management at high T_c temperatures
- Safety according to EN 61347-2-3
- Lamp operation according to EN 60929
- RI suppression according to
- EN 55015:2006+A1:2007+A2:2009/CISPR 15
- Line harmonics according to EN 61000-3-2
- Immunity according to EN 61547

Product benefits

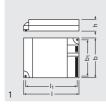
- Same luminous flux with direct and alternating current
- Perfect lamp start for applications with motion
- Dimming of amalgam lamps without flickering or reduced lifespan
- Very high efficiency thanks to cut-off technology
- Automatic restart after lamp replacement
- ECGs comply with MINERGIE standard due to very low standby consumption
- Configurable emergency power characteristics
- Control via the 1...10 V interface

- Suitable for use in emergency lighting systems as per EN 50172/DIN VDE 0108-100
- Installation in emergency lighting systems according to IEC 61347-2-3, appendix J
- Industry
- Open-plan offices, corridors and storage rooms
- Public buildings
- Suitable for luminaires of protection class I





QUICKTRONIC® INTELLIGENT DIM – ECG dimmable 1...10 V for CFL





Product name	GTIN (EAN)		- -		lm	Α	W system	λ	Ta	U V
QTi-T/E 1x18-57 DIM 1)	400832106	0860	1xDD/E 18		1x1200	0.09	20	0.95	+10+50	154276
			1xDD/E 26		1x1800	0.13	29	0.97	+10+50	
			1xDT/E 18		1x1200	0.09	20	0.95	+10+50	
			1xDT/E 26		1x1800	0.13	29	0.97	+10+50	
			1xDT/E 26 COI	NSTANT	1x1800	0.13	29	0.97	+10+50	
			1xDT/E 32		1x2400	0.16	36	0.98	+10+50	
			1xDT/E 32 COI	NSTANT	1x2400	0.16	36	0.98	+10+50	
			1xDT/E 32 XT		1x2400	0.16	36	0.98	+10+50	
			1xDT/E 42		1x3200	0.21	47	0.99	+10+50	
			1xDT/E 42 COI	NSTANT	1x3200	0.21	47	0.99	+10+50	
			1xFC 22		1x1750	0.12	26	0.96	+10+50	
			1xFC 40		1x3200	0.20	45	0.98	+10+50	
QTi-T/E 2x18-42 DIM 1)	400832106	0846	2xDD/E 18		2x1200	0.17	38	0.95	+10+50	154276
			2xDD/E 26		2x1800	0.25	56	0.98	+10+50	
			2xDT/E 18		2x1200	0.17	38	0.95	+10+50	
			2xDT/E 26		2x1800	0.25	56	0.98	+10+50	
			2xDT/E 26 COI	NSTANT	2x1800	0.25	56	0.98	+10+50	
			2xDT/E 32		2x2400	0.30	69	0.99	+10+50	
			2xDT/E 32 COI	NSTANT	2x2400	0.30	69	0.99	+10+50	
			2xDT/E 32 XT		2x2400	0.30	69	0.99	+10+50	
			2xDT/E 42		2x3200	0.39	90	0.99	+10+50	
			2xDT/E 42 COI	NSTANT	2x3200	0.39	90	0.99	+10+50	
			2xFC 22		2x1750	0.22	51	0.97	+10+50	
			2xFC 40		2x3200	0.38	87	0.99	+10+50	
Product name	kHz ECG	CONTROL	[mm]	b [mm]		h [mm]	I1 (mm	1	<u>b1</u> [mm]	No.
QTi-T/E 1x18-57 DIM 1)	42140	110 V	123	79	3	33	111		67 2	.0 1
QTi-T/E 2x18-42 DIM 1)	42140	110 V	123	79	3	33	111		67 2	.0 1

¹⁾ Optional cable clamp, see page 16.62

 \sim

- Control via 1...10 V interface
- Supply voltage: 220...240 V
- Line frequency: 0 Hz 50 Hz 60 Hz
- Line voltage: 198...264 V
- Dimming range: 3...100 % luminous flux
- Lamp start: within 0.6 s
- Lifetime: > 100,000 h (for T = 65 °C at T_c)
- Automatic shutdown of defective lamps and at end of life (EoL T.2)
- Energy Efficiency Index EEI: A1 BAT
- Overtemperature protection: Thermal management at high T_c temperatures
- Safety according to EN 61347-2-3
- Lamp operation according to EN 60929
- RI suppression according to
- EN 55015:2006+A1:2007+A2:2009/CISPR 15
- Line harmonics according to EN 61000-3-2
- Immunity according to EN 61547

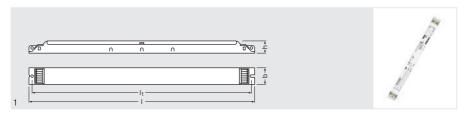
Product benefits

- Same luminous flux with direct and alternating current
- Perfect lamp start for applications with motion sensors
- Dimming of amalgam lamps without flickering or reduced lifespan
- Very high efficiency thanks to cut-off technology
- Automatic restart after lamp replacement
- ECGs comply with MINERGIE standard due to very low standby consumption
- Configurable emergency power characteristics
- Control via the 1...10 V interface

- Suitable for use in emergency lighting systems as per EN 50172/DIN VDE 0108-100
- Industry
- Open-plan offices, corridors and storage rooms
- Public buildings
- Suitable for luminaires of protection class I







Product name	GTIN (EAN)	- -	lm	Α	W SYSTEM	λ	T a	Ū V minmax.
QT 1X18 DIM	4008321645647	1xL 18	1x1350	0.08	19	0.97	-20+60	154276
		1xDL 18	1x1350	0.08	19	0.97	+10+60	
QT 1X36 DIM	4008321645623	1xL 36	1x3350	0.16	36	0.97	-20+60	154276
		1xDL 36	1x3350	0.16	36	0.97	+10+60	
QT 1X58 DIM	4008321645609	1xL 58	1x5000	0.25	56	0.98	-20+60	154276
QT 2X18 DIM	4008321645852	2xL 18	2x1350	0.17	38	0.97	-20+60	154276
		2xDL 18	2x1350	0.17	38	0.97	+10+60	
QT 2X36 DIM	4008321645838	2xL 36	2x3350	0.32	72	0.98	-20+60	154276
		2xDL 36	2x3350	0.32	72	0.98	+10+60	
QT 2X58 DIM	4008321645814	2xL 58	2x5000	0.48	110	0.99	-20+60	154276
Product name	KHZ ECG	[mm]	[mm]	h [mm]	I1 [mm]		No.	
QT 1X18 DIM	44120 110	V 360	30	21	350		20 1	
QT 1X36 DIM	44120 110	V 360	30	21	350		20 1	
QT 1X58 DIM	44120 110	V 360	30	21	350		20 1	
QT 2X18 DIM	44120 110	V 423	30	21	415		20 1	
QT 2X36 DIM	44120 110	V 423	30	21	415		20 1	
QT 2X58 DIM	44120 110	V 423	30	21	415		20 1	

- Control via 1...10 V interface
- Supply voltage: 220...240 V
- Line frequency: 0 Hz 50 Hz 60 Hz
- Line voltage: 198...264 V
- Dimming range: 1...100 % luminous flux
- Lamp start: within 0.6 s
- Lifetime: > 100,000 h (for T = 65 °C at T $_{c}$)
- Automatic shutdown of defective lamps and at end of life (EoL T.2)
- Energy Efficiency Index EEI: A1 BAT
- Power boost for stable lamp operation
- Overtemperature protection: Thermal management at high T_c temperatures
- Safety according to EN 61347-2-3

Product benefits

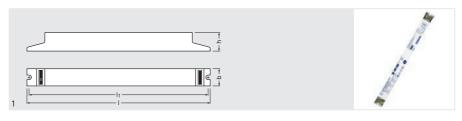
- Same luminous flux with direct and alternating current
- Perfect lamp start for applications with motion sensors
- Dimming of amalgam lamps without flickering or reduced lifespan
- Very high energy efficiency due to cut-off technology
- Automatic restart after lamp replacement
- ECGs comply with MINERGIE standard due to very low standby consumption

- Suitable for use in emergency lighting systems as per EN 50172/DIN VDE 0108-100
- Installation in emergency lighting systems according to IEC 61347-2-3, appendix J
- Industry
- Open-plan offices, corridors and storage rooms
- Public buildings
- Suitable for luminaires of protection class I





QUICKTRONIC® INTELLIGENT – ECG for T5/16 mm lamps



This	Product name	GTIN (EAN)	_	Im	Α	W system	λ	Ta
1xHE 14 SLS	QTi 1X14/24/21/39 GII	4008321383334	1xHE 13 ES	1x1150	0.07	15	0.91 c	-20+50
1xHE 19 ES			1xHE 14	1x1200	0.08	16	0.92 c	-20+50
Table 21			1xHE 14 SLS	1x1200	0.08	16	0.92 c	-20+50
TIME 21 SLS			1xHE 19 ES	1x1800	0.10	22	0.94 c	-20+50
1xHE 25 ES			1xHE 21	1x1900	0.11	24	0.94 c	-20+50
1xHE 28			1xHE 21 SLS	1x1900	0.11	24	0.94 c	-20+50
1xHE 32 ES			1xHE 25 ES	1x2500	0.13	29	0.95	-20+50
1xHE 35			1xHE 28	1x2700	0.15	33	0.99	-20+50
1xHE 35 XT			1xHE 32 ES	1x3150	0.16	36	0.96	-20+50
1xH0 24			1xHE 35	1x3300	0.18	39	0.97	-20+50
1xH0 24 SLS			1xHE 35 XT	1x3300	0.18	39	0.97	-20+50
1xH0 24 CONSTANT			1xH0 24	1x1750	0.12	26	0.96	-20+50
1xH0 39			1xH0 24 SLS	1x1750	0.12	26	0.96	-20+50
1xH0 39 SLS			1xH0 24 CONSTANT	1x1900	0.12	26	0.96	-20+50
1xH0 39 CONSTANT			1xH0 39	1x3100	0.18	41	0.98	-20+50
1xFC 22			1xH0 39 SLS	1x3100	0.18	41	0.98	-20+50
1xFC 40	-		1xH0 39 CONSTANT	1x3300	0.18	41	0.98	-20+50
1xL 18			1xFC 22	1x1800	0.15	25	0.94 c	-20+50
1xL 18 XT 1x1350 0.09 19 0.93 c -20+50 1xL 18 XXT 1x1350 0.09 19 0.93 c -20+50 1xL 36 1x3350 0.09 35 0.96 -20+50 1xL 36 XXT 1x3200 0.09 35 0.96 -20+50 1xL 36 XXT 1x3200 0.09 35 0.96 -20+50 1xL 38 1x3300 0.09 35 0.96 -20+50 1xL 38 1x3300 0.09 35 0.96 -20+50 1xDL 36 1x2750 0.15 34 0.96 -20+50 1xDL 36 XT 1x2750 0.15 34 0.96 -20+50 1xDL 40 1x3500 0.19 44 0.98 -20+50 1xDL 40 CONSTANT 1x3500 0.19 44 0.98 -20+50 1xHE 13 ES 1x1150 0.07 15 0.91 c -20+50 1xHE 19 ES 1x1800 0.10 22			1xFC 40	1x3200	0.19	43	0.96	-20+50
1xL 18 XXT 1x1350 0.09 19 0.93 c -20+50 1xL 36 1x3350 0.09 35 0.96 -20+50 1xL 36 XT 1x3200 0.09 35 0.96 -20+50 1xL 36 XXT 1x3200 0.09 35 0.96 -20+50 1xL 38 1x3300 0.09 35 0.96 -20+50 1xDF 36 1x2750 0.15 34 0.96 -20+50 1xDL 36 1x2750 0.15 34 0.96 -20+50 1xDL 36 XT 1x2750 0.15 34 0.96 -20+50 1xDL 40 1x3500 0.19 44 0.98 -20+50 1xDL 40 CONSTANT 1x3500 0.19 44 0.98 -20+50 1xHE 13 ES 1x1150 0.07 15 0.91 c -20+50 1xHE 19 ES 1x1800 0.10 22 0.94 c -20+50 1xHE 21 1x1900 0.11 24			1xL 18	1x1350	0.09	19	0.93 c	-20+50
1xL 36 1x3350 0.09 35 0.96 -20+50 1xL 36 XT 1x3200 0.09 35 0.96 -20+50 1xL 36 XXT 1x3200 0.09 35 0.96 -20+50 1xL 38 1x3300 0.09 35 0.96 -20+50 1xDF 36 1x2750 0.15 34 0.96 -20+50 1xDL 36 XT 1x2750 0.15 34 0.96 -20+50 1xDL 40 1x3500 0.19 44 0.98 -20+50 1xDL 40 1x3500 0.19 44 0.98 -20+50 1xHE 13 ES 1x1150 0.07 15 0.91 c -20+50 1xHE 19 ES 1x1800 0.10 22 0.94 c -20+50 1xHE 21 1x1900 0.11 24 0.94 c -20+50 1xHE 28 1x2500 0.13 29 0.95 -20+50 1xHE 28 LS 1x2500 0.13 29 0.9			1xL 18 XT	1x1350	0.09	19	0.93 c	-20+50
1xL 36 XT			1xL 18 XXT	1x1350	0.09	19	0.93 c	-20+50
1xL 36 XXT			1xL 36	1x3350	0.09	35	0.96	-20+50
1xL 38			1xL 36 XT	1x3200	0.09	35	0.96	-20+50
1xDF 36			1xL 36 XXT	1x3200	0.09	35	0.96	-20+50
1xDL 36			1xL 38	1x3300	0.09	35	0.96	-20+50
1xDL 36 XT			1xDF 36	1x2750	0.15	34	0.96	-20+50
1xDL 40			1xDL 36	1x2750	0.15	34	0.96	-20+50
TXDL 40 CONSTANT			1xDL 36 XT	1x2750	0.15	34	0.96	-20+50
QTi 1X28/54/35/49 GII 4008321383358 1xHE 13 ES 1x1150 0.07 15 0.91 c -20+50 1xHE 14 1x1275 0.08 16 0.93 c -20+50 1xHE 19 ES 1x1800 0.10 22 0.94 c -20+50 1xHE 21 1x1900 0.11 24 0.94 c -20+50 1xHE 25 ES 1x2500 0.13 29 0.95 -20+50 1xHE 28 1x2600 0.15 32 0.95 -20+50 1xHE 28 SLS 1x2600 0.15 32 0.95 -20+50 1xHE 32 ES 1x3150 0.16 36 0.96 -20+50 1xHE 35 1x3300 0.17 38 0.97 -20+50 1xHO 45 ES 1x4300 0.21 48 0.97 -20+50 1xHO 49 1x4300 0.24 53 0.97 -20+50 1xHO 49 CONSTANT 1x4450 0.24 53 0.97 -20+50 1xHO 54<			1xDL 40	1x3500	0.19	44	0.98	-20+50
1xHE 14 1x1275 0.08 16 0.93 c -20+50 1xHE 19 ES 1x1800 0.10 22 0.94 c -20+50 1xHE 21 1x1900 0.11 24 0.94 c -20+50 1xHE 25 ES 1x2500 0.13 29 0.95 -20+50 1xHE 28 1x2600 0.15 32 0.95 -20+50 1xHE 28 SLS 1x2600 0.15 32 0.95 -20+50 1xHE 32 ES 1x3150 0.16 36 0.96 -20+50 1xHE 35 1x3300 0.17 38 0.97 -20+50 1xHE 35 XT 1x3300 0.17 38 0.97 -20+50 1xH0 45 ES 1x4300 0.21 48 0.97 -20+50 1xH0 49 1x4300 0.24 53 0.97 -20+50 1xH0 49 CONSTANT 1x4450 0.24 53 0.97 -20+50 1xH0 54 1x4450 0.26 58			1xDL 40 CONSTANT	1x3500	0.19	44	0.98	-20+50
1xHE 19 ES 1x1800 0.10 22 0.94 c -20+50 1xHE 21 1x1900 0.11 24 0.94 c -20+50 1xHE 25 ES 1x2500 0.13 29 0.95 -20+50 1xHE 28 1x2600 0.15 32 0.95 -20+50 1xHE 28 SLS 1x2600 0.15 32 0.95 -20+50 1xHE 32 ES 1x3150 0.16 36 0.96 -20+50 1xHE 35 1x3300 0.17 38 0.97 -20+50 1xHE 35 XT 1x3300 0.17 38 0.97 -20+50 1xH0 45 ES 1x4300 0.21 48 0.97 -20+50 1xH0 49 1x4300 0.24 53 0.97 -20+50 1xH0 49 CONSTANT 1x4450 0.24 53 0.97 -20+50 1xH0 54 1x4450 0.26 58 0.97 -20+50	QTi 1X28/54/35/49 GII	4008321383358	1xHE 13 ES	1x1150	0.07	15	0.91 c	-20+50
1xHE 21 1x1900 0.11 24 0.94 c -20+50 1xHE 25 ES 1x2500 0.13 29 0.95 -20+50 1xHE 28 1x2600 0.15 32 0.95 -20+50 1xHE 28 SLS 1x2600 0.15 32 0.95 -20+50 1xHE 32 ES 1x3150 0.16 36 0.96 -20+50 1xHE 35 1x3300 0.17 38 0.97 -20+50 1xHE 35 XT 1x3300 0.17 38 0.97 -20+50 1xH0 45 ES 1x4300 0.21 48 0.97 -20+50 1xH0 49 1x4300 0.24 53 0.97 -20+50 1xH0 49 CONSTANT 1x4450 0.24 53 0.97 -20+50 1xH0 50 ES 1x4450 0.23 54 0.98 -20+50 1xH0 54 1x4450 0.26 58 0.97 -20+50			1xHE 14	1x1275	0.08	16	0.93 c	-20+50
1xHE 25 ES 1x2500 0.13 29 0.95 -20+50 1xHE 28 1x2600 0.15 32 0.95 -20+50 1xHE 28 SLS 1x2600 0.15 32 0.95 -20+50 1xHE 32 ES 1x3150 0.16 36 0.96 -20+50 1xHE 35 1x3300 0.17 38 0.97 -20+50 1xHB 35 XT 1x3300 0.17 38 0.97 -20+50 1xH0 45 ES 1x4300 0.21 48 0.97 -20+50 1xH0 49 1x4300 0.24 53 0.97 -20+50 1xH0 49 CONSTANT 1x4450 0.24 53 0.97 -20+50 1xH0 50 ES 1x4450 0.23 54 0.98 -20+50 1xH0 54 1x4450 0.26 58 0.97 -20+50			1xHE 19 ES	1x1800	0.10	22	0.94 c	-20+50
1xHE 28 1x2600 0.15 32 0.95 -20+50 1xHE 28 SLS 1x2600 0.15 32 0.95 -20+50 1xHE 32 ES 1x3150 0.16 36 0.96 -20+50 1xHE 35 1x3300 0.17 38 0.97 -20+50 1xHE 35 XT 1x3300 0.17 38 0.97 -20+50 1xH0 45 ES 1x4300 0.21 48 0.97 -20+50 1xH0 49 1x4300 0.24 53 0.97 -20+50 1xH0 49 CONSTANT 1x4450 0.24 53 0.97 -20+50 1xH0 50 ES 1x4450 0.23 54 0.98 -20+50 1xH0 54 1x4450 0.26 58 0.97 -20+50			1xHE 21	1x1900	0.11	24	0.94 c	-20+50
1xHE 28 SLS 1x2600 0.15 32 0.95 -20+50 1xHE 32 ES 1x3150 0.16 36 0.96 -20+50 1xHE 35 1x3300 0.17 38 0.97 -20+50 1xHE 35 XT 1x3300 0.17 38 0.97 -20+50 1xH0 45 ES 1x4300 0.21 48 0.97 -20+50 1xH0 49 1x4300 0.24 53 0.97 -20+50 1xH0 49 CONSTANT 1x4450 0.24 53 0.97 -20+50 1xH0 50 ES 1x4450 0.23 54 0.98 -20+50 1xH0 54 1x4450 0.26 58 0.97 -20+50			1xHE 25 ES	1x2500	0.13	29	0.95	-20+50
1xHE 32 ES 1x3150 0.16 36 0.96 -20+50 1xHE 35 1x3300 0.17 38 0.97 -20+50 1xHE 35 XT 1x3300 0.17 38 0.97 -20+50 1xH0 45 ES 1x4300 0.21 48 0.97 -20+50 1xH0 49 1x4300 0.24 53 0.97 -20+50 1xH0 49 CONSTANT 1x4450 0.24 53 0.97 -20+50 1xH0 50 ES 1x4450 0.23 54 0.98 -20+50 1xH0 54 1x4450 0.26 58 0.97 -20+50			1xHE 28	1x2600	0.15	32	0.95	-20+50
1xHE 35 1x3300 0.17 38 0.97 -20+50 1xHE 35 XT 1x3300 0.17 38 0.97 -20+50 1xH0 45 ES 1x4300 0.21 48 0.97 -20+50 1xH0 49 1x4300 0.24 53 0.97 -20+50 1xH0 49 CONSTANT 1x4450 0.24 53 0.97 -20+50 1xH0 50 ES 1x4450 0.23 54 0.98 -20+50 1xH0 54 1x4450 0.26 58 0.97 -20+50			1xHE 28 SLS	1x2600	0.15	32	0.95	-20+50
1xHE 35 XT 1x3300 0.17 38 0.97 -20+50 1xH0 45 ES 1x4300 0.21 48 0.97 -20+50 1xH0 49 1x4300 0.24 53 0.97 -20+50 1xH0 49 CONSTANT 1x4450 0.24 53 0.97 -20+50 1xH0 50 ES 1x4450 0.23 54 0.98 -20+50 1xH0 54 1x4450 0.26 58 0.97 -20+50			1xHE 32 ES	1x3150	0.16	36	0.96	-20+50
1xH0 45 ES 1x4300 0.21 48 0.97 -20+50 1xH0 49 1x4300 0.24 53 0.97 -20+50 1xH0 49 CONSTANT 1x4450 0.24 53 0.97 -20+50 1xH0 50 ES 1x4450 0.23 54 0.98 -20+50 1xH0 54 1x4450 0.26 58 0.97 -20+50			1xHE 35	1x3300	0.17	38	0.97	-20+50
1xH0 49 1x4300 0.24 53 0.97 -20+50 1xH0 49 CONSTANT 1x4450 0.24 53 0.97 -20+50 1xH0 50 ES 1x4450 0.23 54 0.98 -20+50 1xH0 54 1x4450 0.26 58 0.97 -20+50			1xHE 35 XT	1x3300	0.17	38	0.97	-20+50
1xH0 49 CONSTANT 1x4450 0.24 53 0.97 -20+50 1xH0 50 ES 1x4450 0.23 54 0.98 -20+50 1xH0 54 1x4450 0.26 58 0.97 -20+50			1xH0 45 ES	1x4300	0.21	48	0.97	-20+50
1xH0 50 ES 1x4450 0.23 54 0.98 -20+50 1xH0 54 1x4450 0.26 58 0.97 -20+50			1xH0 49	1x4300	0.24	53	0.97	-20+50
1xH0 54 1x4450 0.26 58 0.97 -20+50			1xH0 49 CONSTANT	1x4450	0.24	53	0.97	-20+50
			1xH0 50 ES	1x4450	0.23	54	0.98	-20+50
1xH0 54 SLS 1x4450 0.26 58 0.97 -20+50			1xH0 54	1x4450	0.26	58	0.97	-20+50
			1xH0 54 SLS	1x4450	0.26	58	0.97	-20+50

Product name	GTIN (EAN)	 .	Im	Α	W	λ	Ta
		1xH0 54 CONSTANT	1x4850	0.26	58	0.97	-20+50
		1xH0 54 XT	1x4450	0.26	58	0.97	-20+50
		1xL 58	1x5000	0.24	55	0.99	-20+50
		1xL 58 XT	1x5000	0.24	55	0.99	-20+50
		1xL 58 XXT	1x5000	0.24	55	0.99	-20+50
		1xDL 16 HE	1x1500	0.08	18	0.96	-20+50
		1xDL 22 HE	1x2200	0.11	25	0.97	-20+50
		1xDL 26 HE	1x2600	0.13	30	0.97	-20+50
		1xDL 28 HE	1x2700	0.14	31	0.95	-20+50
QTi 1X35/49/80 GII	4008321383372	1xHE 13 ES	1x1150	0.07	15	0.91 c	-20+50
		1xHE 14	1x1275	0.08	16	0.93 c	-20+50
		1xHE 19 ES	1x1800	0.10	22	0.94 c	-20+50
		1xHE 21	1x1900	0.11	25	0.99	-20+50
		1xHE 28	1x2700	0.15	33	0.99	-20+50
		1xHE 32 ES	1x3150	0.16	36	0.96	-20+50
		1xHE 35	1x3300	0.17	38	0.97	-20+50
		1xHE 35 XT	1x3300	0.17	38	0.97	-20+50
		1xH0 45 ES	1x4300	0.21	48	0.97	-20+50
		1xH0 49	1x4300	0.24	53	0.97	-20+50
		1xH0 49 CONSTANT	1x4450	0.24	53	0.97	-20+50
		1xH0 73 ES	1x6150	0.34	79	0.98	-20+50
		1xH0 80	1x6150	0.38	85	0.98	-20+50
		1xH0 80 CONSTANT	1x6800	0.38	85	0.98	-20+50
		1xH0 80 XT	1x6150	0.38	85	0.98	-20+50
		1xFC 55	1x4200	0.26	59	0.99	-20+50
		1xDL 26 HE	1x2600	0.13	30	0.97	-20+50
		1xDL 28 HE	1x2700	0.14	31	0.95	-20+50
		1xDL 55	1x4800	0.26	59	0.99	-20+50
		1xDL 55 CONSTANT	1x4800	0.26	59	0.99	-20+50
		1xDL 55 XT	1x4800	0.26	59	0.99	-20+50
		1xDL 80	1x6000	0.38	85	0.98	-20+50
		1xDL 80 CONSTANT	1x6000	0.38	85	0.98	-20+50
QTi 2X14/24/21/39 GII	4008321383396	2xHE 13 ES	2x1150	0.125	29	0.95	-20+50
		2xHE 14	2x1200	0.15	31	0.95	-20+50
		2xHE 14 SLS	2x1200	0.15	31	0.95	-20+50
		2xHE 19 ES	2x1800	0.18	42	0.96	-20+50
		2xHE 21	2x1900	0.20	45	0.96	-20+50
		2xHE 21 SLS	2x1900	0.20	45	0.96	-20+50
		2xHE 25 ES	2x2500	0.26	56	0.96	-20+50
		2xHE 28	2x2650	0.29	63	0.99	-20+50
		2xHE 32 ES	2x3150	0.31	68	0.96	-20+50
		2xHE 35	2x3300	0.35	76	0.96	-20+50
		2xHE 35 XT	2x3300	0.35	76	0.96	-20+50
		2xH0 24	2x1750	0.23	50	0.96	-20+50
		2xH0 24 SLS	2x1750	0.23	50	0.96	-20+50
		2xH0 24 CONSTANT	2x1900	0.23	50	0.96	-20+50
		2xH0 39	2x3100	0.36	81	0.98	-20+50
		2xH0 39 SLS	2x3100	0.36	81	0.98	-20+50
		2xH0 39 CONSTANT	2x3400	0.36	81	0.98	-20+50
		2xFC 22	2x1800	0.21	49	0.96	-20+50
		2xFC 40	2x3200	0.36	88	0.99	-20+50
		2xL 18	2x1350	0.17	37	0.96	-20+50
		2xL 18 XT	2x1350	0.17	37	0.96	-20+50
		2xL 18 XXT	2x1350	0.17	37	0.96	-20+50
		2xL 36	2x3200	0.31	70	0.98	-20+50



Product	GTIN (EAN)						
name	urin (LAN)	-	Im	Α	W system	$\lfloor \lambda \rfloor$	Ta
		2xL 36 XT	2x3200	0.31	70	0.98	-20+50
		2xL 36 XXT	2x3200	0.31	70	0.98	-20+50
		2xDL 28 HE	2x2750	0.27	60	0.96	-20+50
		2xDL 36	2x2800	0.29	68	0.98	-20+50
		2xDL 36 XT	2x2800	0.29	68	0.98	-20+50
		2xDL 40	2x3500	0.37	86	0.98	-20+50
		2xDL 40 CONSTANT	2x3500	0.37	86	0.98	-20+50
		2xDF 36	2x2800	0.29	66	0.98	-20+50
QTi 2X28/54/35/49 GII	4008321383419	2xHE 13 ES	2x1150	0.125	29	0.95	-20+50
		2xHE 14	2x1275	0.15	32	0.93	-20+50
		2xHE 19 ES	2x1800	0.18	42	0.96	-20+50
		2xHE 21	2x1900	0.20	45	0.96	-20+50
		2xHE 28	2x2600	0.28	61	0.96	-20+50
		2xHE 28 SLS	2x2600	0.28	61	0.96	-20+50
		2xHE 32 ES	2x3150	0.31	68	0.96	-20+50
		2xHE 35	2x3300	0.35	76	0.96	-20+50
		2xHE 35 XT	2x3300	0.35	76	0.96	-20+50
		2xH0 45 ES	2x4300	0.42	98	0.95	-20+50
		2xH0 49	2x4300	0.46	105	0.98	-20+50
		2xH0 49 CONSTANT	2x4450	0.46	105	0.98	-20+50
		2xH0 50 ES	2x4450	0.46	108	0.99	-20+50
		2xH0 54	2x4450	0.51	115	0.98	-20+50
		2xH0 54 SLS	2x4450	0.51	115	0.98	-20+50
		2xH0 54 CONSTANT	2x4850	0.51	115	0.98	-20+50
		2xH0 54 XT	2x4450	0.51	115	0.98	-20+50
		2xL 58	2x5000	0.47	109	0.99	-20+50
		2xL 58 XT	2x5000	0.47	109	0.99	-20+50
		2xL 58 XXT	2x5000	0.47	109	0.99	-20+50
		2xDL 16 HE	2x1500	0.15	35	0.99	-20+50
		2xDL 22 HE	2x2200	0.21	49	0.99	-20+50
		2xDL 26 HE	2x2600	0.26	58	0.99	-20+50
OT: 0V0F (40/00 CII	4000001050051	2xDL 28 HE	2x2700	0.27	60	0.96	-20+50
QTi 2X35/49/80 GII	4008321658951	2xHE 13 ES	2x1150	0.16	30	0.95	-20+50
		2xHE 14 2xHE 19 ES	2x1250 2x1800	0.18	34 43	0.95	-20+50 -20+50
		2xHE 19 E3	2x1000	0.21	49		-20+50
		2xHE 25 ES	2x2500	0.23	57	0.96	-20+50
		2xHE 28	2x2650	0.20	63	0.96	-20+50
		2xHE 32 ES	2x3150	0.33	70	0.97	-20+50
		2xHE 35	2x3400	0.36	77	0.98	-20+50
		2xHE 35 XT	2x3400	0.36	77	0.98	-20+50
		2xH0 45 ES	2x4300	0.43	95	0.99	-20+50
		2xH0 49	2x4300	0.45	105	0.99	-20+50
		2xH0 49 CONSTANT	2x4450	0.45	105	0.99	-20+50
		2xH0 73 ES	2x6150	0.66	155	0.99	-20+50
		2xH0 80	2x6150	0.70	167	0.99	-20+50
		2xH0 80 CONSTANT	2x6800	0.70	167	0.99	-20+50
		2xH0 80 XT	2x6150	0.70	167	0.99	-20+50
		2xFC 55	2x4200	0.53	119	0.98	-20+50
		2xDL 26 HE	2x2700	0.27	61	0.97	-20+50
		2xDL 28 HE	2x2650	0.27	59	0.96	-20+50
		2xDL 55	2x4800	0.53	119	0.98	-20+50
		2xDL 55 CONSTANT	2x4800	0.53	119	0.98	-20+50
		2xDL 55 XT	2x4800	0.53	119	0.98	-20+50
		2xDL 80	2x6000	0.70	167	0.99	-20+50
		2xDL 80 CONSTANT	2x6000	0.70	167	0.99	-20+50
		ENDE OU OUNDIANT	2,0000	0.70	101	0.00	20∓00



Product name	Ŭ V min₋max.	kHz ecg	[mm]	[mm]	h [mm]	[mm]	4	₩ No.
QTi 1X14/24/21/39 GII	176276	4285	360	30	21	350	20	1
QTi 1X28/54/35/49 GII	176276	4285	360	30	21	350	20	1
QTi 1X35/49/80 GII	176276	4285	360	30	21	350	20	1
QTi 2X14/24/21/39 GII	176276	4285	360	30	21	350	20	1
QTi 2X28/54/35/49 GII	176276	4285	360	30	21	350	20	1
QTi 2X35/49/80 GII	176276	4570	425	30	21	415	20	1

- Supply voltage: 220...240 V
 Line voltage: 198...264 V
- Line frequency: 0 Hz 50 Hz 60 Hz
- Lamp start with optimum filament preheating
- Lifetime: > 100,000 h (for T = 65 °C at T_c)
- Energy Efficiency Index EEI: A2 BAT
- Automatic shutdown of defective lamps and at end of life (EoL T.2)
- Safety according to EN 61347-2-3
- Lamp operation according to EN 60929

Product benefits

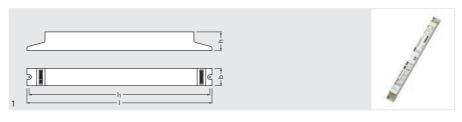
- Long lamp life
- No adverse effect from frequent on/off switching
- Automatic restart after lamp replacement
- Perfect lamp start for applications with motion sensors
- VDE/VDE EMC certified system
- Very high energy efficiency due to cut-off technology

- Emergency lighting systems according to EN 50172 / DIN VDE 0108-100
- Industry
- Open-plan offices, corridors and storage rooms
- Public buildings
- Sports halls and factories
- Strip lighting
- Suitable for emergency lighting (DC operation)
- Modernization of existing systems
- Suitable for luminaires of protection classes I and II





QUICKTRONIC® PROFESSIONAL – ECG for T5/16 mm lamps



Product name	GTIN (EAN)	-	lm	Α	W SYSTEM	λ	T a
QTP5 1X1435	4008321329035	1xHE 13 ES	1x1150	0.075	15	0.90 c	-20+50
		1xHE 14	1x1200	0.08	16	0.90 c	-20+50
-		1xHE 19 ES	1x1800	0.10	22	0.95	-20+50
		1xHE 21	1x1900	0.11	24	0.95	-20+50
		1xHE 25 ES	1x2450	0.12	27	0.96	-20+50
		1xHE 28	1x2600	0.14	31	0.96	-20+50
		1xHE 32 ES	1x3100	0.15	34	0.97	-20+50
		1xHE 35	1x3300	0.17	38	0.97	-20+50
		1xHE 35 XT	1x3300	0.17	38	0.97	-20+50
		1xDL 16 HE	1x1500	0.08	18	0.92 c	-20+50
		1xDL 22 HE	1x2055	0.11	24	0.95	-20+50
		1xDL 26 HE	1x2470	0.13	29	0.95	-20+50
		1xDL 28 HE	1x2550	0.13	29	0.95	-20+50
QTP5 1X49	4008321329370	1xH0 45 ES	1x4300	0.22	49	0.95	-20+50
		1xH0 49	1x4300	0.24	53	0.95	-20+50
		1xH0 49 CONSTANT	1x4450	0.24	53	0.95	-20+50
QTP5 1X80	4008321329059	1xH0 73 ES	1x6150	0.35	79	0.98	-20+50
		1xH0 80	1x6150	0.38	86	0.98	-20+50
		1xH0 80 CONSTANT	1x6800	0.38	86	0.98	-20+50
		1xH0 80 XT	1x6150	0.38	86	0.98	-20+50
		1xDL 80	1x6000	0.38	86	0.98	-20+50
		1xDL 80 CONSTANT	1x6000	0.38	86	0.98	-20+50
QTP5 2X1435	4008321329073	2xHE 13 ES	2x1350	0.13	28	0.95	-20+50
		2xHE 14	2x1200	0.14	30	0.98	-20+50
		2xHE 19 ES	2x1800	0.185	42	0.98	-20+50
		2xHE 21	2x1900	0.20	45	0.98	-20+50
		2xHE 25 ES	2x2450	0.24	54	0.98	-20+50
		2xHE 28	2x2600	0.26	60	0.98	-20+50
		2xHE 32 ES	2x3100	0.30	68	0.98	-20+50
		2xHE 35	2x3300	0.33	75	0.98	-20+50
		2xHE 35 XT	2x3300	0.33	75	0.98	-20+50
		2xDL 16 HE	2x1500	0.15	34	0.95	-20+50
		2xDL 22 HE	2x2055	0.21	48	0.96	-20+50
		2xDL 26 HE	2x2470	0.26	57	0.95	-20+50
		2xDL 28 HE	2x2525	0.26	56	0.98	-20+50
QTP5 2X49	4008321329431	2xH0 45 ES	2x4300	0.44	100	0.98	-20+50
		2xH0 49	2x4300	0.49	106	0.99	-20+50
		2xH0 49 CONSTANT	2x4450	0.49	106	0.99	-20+50
QTP5 3X14,4X14	4008321484598	3xHE 14	3x1200	0.28	48	0.95	-20+50
		4xHE 14	4x1200	0.22	63	0.97	-20+50



Product name	ŬV minmax.	kHz ecg	[mm]	[mm]	th [mm]	[mm]	4	Q No.
QTP5 1X1435	176276	4050	280	30	21	270	20	1
QTP5 1X49	176276	4050	280	30	21	270	20	1
QTP5 1X80	176276	4050	360	30	21	350	20	1
QTP5 2X1435	176276	4050	360	30	21	350	20	1
QTP5 2X49	176276	4050	360	30	21	350	20	1
QTP5 3X14,4X14	176276	4050	280	40	21	270	20	1

- Supply voltage: 220...240 V
 Line voltage: 198...264 V
- Line frequency: 0 Hz 50 Hz 60 Hz
- Lamp start with optimum filament preheating
- Lifetime: up to 100,000 h (for T = 65 °C at T_c ,
- max. 10 % failure rate)

 Energy Efficiency Index EEI: A2 BAT
- Automatic shutdown of defective lamps and at end of life (EoL T.2)
- Safety according to EN 61347-2-3
- Lamp operation according to EN 60929

Product benefits

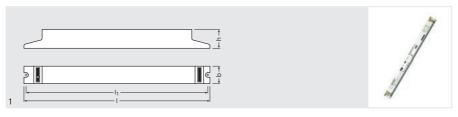
- Long lamp life
- No adverse effect from frequent on/off switching
- Perfect lamp start for applications with motion sensors
- Automatic restart after lamp replacement
- VDE/VDE EMC certified system
- Very high energy efficiency due to cut-off technology

- Emergency lighting systems according to EN 50172 / DIN VDE 0108-100
- Industry
- Open-plan offices, corridors and storage rooms
- Public buildings
- Sports halls and factories
- Strip lighting
- Suitable for emergency lighting (DC operation)
- Modernization of existing systems
- Suitable for luminaires of protection classes I and II





QUICKTRONIC® FQ® – ECG for T5/16 mm lamps



Product name	GTIN (EAN)		_ +	lm	Α	W	λ	T a
QT-FQ 2X80	4050300825	564	2xH0 73 ES	2x6150	0.71	162	0.99	-20+50
			2xH0 80	2x6300	0.76	175	0.98	-20+50
			2xH0 80 CONSTANT	2x6800	0.76	175	0.98	-20+50
			2xH0 80 XT	2x6300	0.76	175	0.98	-20+50
			2xDL 55	2x4800	0.59	122	0.99	-20+50
			2xDL 55 CONSTANT	2x4800	0.59	122	0.99	-20+50
			2xDL 55 XT	2x4800	0.59	122	0.99	-20+50
			2xDL 80	2x6150	0.76	175	0.99	-20+50
			2xDL 80 CONSTANT	2x6150	0.76	175	0.99	-20+50
Product name	kHz ECG	[mm]	b h [mm]	nm]	[mm]	đ	No.	
QT-FQ 2X80	7075	423	30 21		415	20	1	

Product features

- Supply voltage: 220...240 V
- Line voltage: 198...264 V
- Line frequency: 50 Hz 60 Hz
- Lamp start with optimum filament preheating
- Lifetime: up to 100,000 h (for T = 65 °C at T_c, max. 10 % failure rate)
- Energy Efficiency Index EEI: A2
- Safety according to EN 61347-2-3
- Automatic shutdown of defective lamps and at end of life (EoL T.2)

Product benefits

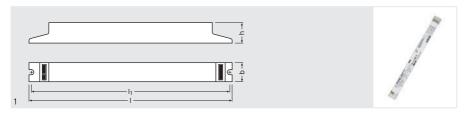
- Long lamp life
- No adverse effect from frequent on/off switching
- Automatic restart after lamp replacement
- Perfect lamp start for applications with motion sensors
- VDE/VDE EMC certified system
- Very high energy efficiency due to cut-off technology

- Industry
- Open-plan offices, corridors and storage rooms
- Public buildings
- Sports halls and factories
- Strip lighting
- Modernization of existing systems





QUICKTRONIC® PROFESSIONAL OPTIMAL -ECG for CFL, T5/16 mm and T8/26 mm lamps



OTF-OPTIMAL 1x1840	Product name	GTIN (EAN)	_ +	lm	Α	W SYSTEM	λ	T _a
1xH0 39	QTP-OPTIMAL 1x1840	4008321873743	1xH0 24	1x1750	0.13	28	0.98	-20+50
1xH0 39 CONSTANT			1xH0 24 CONSTANT	1x1900	0.13	28	0.98	-20+50
1xL 15			1xH0 39	1x3100	0.13	41	0.98	-20+50
1xL 16 ES			1xH0 39 CONSTANT	1x3400	0.13	41	0.98	-20+50
1xL 18			1xL 15	1x950	0.08	17	0.95	-20+50
1xL 18 U			1xL 16 ES	1x1100	0.08	18	0.96	-20+50
1xL 18 XT			1xL 18	1x1350	0.10	20	0.95	-20+50
1xL 18 XXT			1xL 18 U	1x1100	0.10	20	0.95	-20+50
1xL 30			1xL 18 XT	1x1350	0.10	20	0.95	-20+50
1xL 32 ES 1x2500 0.15 36 0.95 -20+50 1xL 36 1x3200 0.16 36 0.98 -20+50 1xL 36 T1 1x3100 0.16 36 0.98 -20+50 1xL 36 XXT 1x3200 0.16 36 0.98 -20+50 1xDL 18 1x1150 0.09 19 0.90 c -20+50 1xDL 18 XT 1x1150 0.09 19 0.90 c -20+50 1xDL 24 1x1750 0.12 27 0.95 -20+50 1xDL 24 XT 1x1750 0.12 27 0.95 -20+50 1xDL 36 XT 1x2800 0.16 35 0.98 -20+50 1xDL 40 CONSTANT 1x3500 0.20 44			1xL 18 XXT	1x1350	0.10	20	0.95	-20+50
1xL 36			1xL 30	1x2850	0.15	36	0.95	-20+50
1xL 36 -1			1xL 32 ES	1x2500	0.15	36	0.95	-20+50
1xL 36 XT			1xL 36	1x3200	0.16	36	0.98	-20+50
1xL 36 XXT			1xL 36 -1	1x3100	0.16	36	0.98	-20+50
1xDL 18			1xL 36 XT	1x3200	0.16	36	0.98	-20+50
1xDL 18 XT			1xL 36 XXT	1x3200	0.16	36	0.98	-20+50
1xDL 24			1xDL 18	1x1150	0.09	19	0.90 c	-20+50
1xDL 24 XT			1xDL 18 XT	1x1150	0.09	19	0.90 c	-20+50
1xDL 36			1xDL 24	1x1750	0.12	27	0.95	-20+50
1xDL 36 XT			1xDL 24 XT	1x1750	0.12	27	0.95	-20+50
1xDL 40			1xDL 36	1x2800	0.16	35	0.98	-20+50
1xDL 40 CONSTANT			1xDL 36 XT	1x2800	0.16	35	0.98	-20+50
1xDF 18			1xDL 40	1x3500	0.20	44	0.98	-20+50
1xDF 24			1xDL 40 CONSTANT	1x3500	0.20	44	0.98	-20+50
TXDF 36			1xDF 18	1x1050	0.08	18	0.90 c	-20+50
QTP-OPTIMAL 1X5458 4008321873729 1xH0 50 ES 1x4450 0.26 54 0.98 -20+50 1xH0 54 1x4450 0.26 54 0.98 -20+50 1xH0 54 CONSTANT 1x4450 0.26 54 0.98 -20+50 1xH0 54 XT 1x4450 0.26 54 0.98 -20+50 1xL 58 1x5000 0.25 54 0.98 -20+50 1xL 58 XT 1x5000 0.25 54 0.98 -20+50 1xL 58 XXT 1x5000 0.25 54 0.98 -20+50 1xDL 55 1x4800 0.24 50 0.98 -20+50 1xDL 55 CONSTANT 1x4800 0.21 50 0.98 -20+50 1xDL 55 XT 1x4800 0.21 50 0.98 -20+50 0TP-OPTIMAL 2X1840 4008321873767 2xH0 24 2x1750 0.24 52 0.98 -20+50 2xH0 24 CONSTANT 2x1900 0.24 52 0.			1xDF 24	1x1650	0.12	25	0.95	-20+50
1xH0 54			1xDF 36	1x2700	0.15	34	0.98	-20+50
1xH0 54 CONSTANT	QTP-0PTIMAL 1X5458	4008321873729	1xH0 50 ES	1x4450	0.26	54	0.98	-20+50
1xH0 54 XT			1xH0 54	1x4450	0.26	54	0.98	-20+50
1xL 58 1x5000 0.25 54 0.98 -20+50 1xL 58 XT 1x5000 0.25 54 0.98 -20+50 1xL 58 XXT 1x5000 0.25 54 0.98 -20+50 1xDL 55 1x4800 0.24 50 0.98 -20+50 1xDL 55 CONSTANT 1x4800 0.21 50 0.98 -20+50 0TP-OPTIMAL 2X1840 4008321873767 2xH0 24 2x1750 0.24 52 0.98 -20+50 2xH0 24 CONSTANT 2x1900 0.24 52 0.98 -20+50 2xH0 39 2x3100 0.24 88 0.99 -20+50 2xH0 39 CONSTANT 2x3400 0.24 88 0.99 -20+50 2xL 15 2x950 0.15 31 0.95 -20+50 2xL 16 ES 2x1100 0.15 33 0.95 -20+50 2xL 18 2x1380 0.17 39 0.95 -20+50 2xL 18 XT			1xH0 54 CONSTANT	1x4450	0.26	54	0.98	-20+50
1xL 58 XT 1x5000 0.25 54 0.98 -20+50 1xL 58 XXT 1x5000 0.25 54 0.98 -20+50 1xDL 55 1x4800 0.24 50 0.98 -20+50 1xDL 55 CONSTANT 1x4800 0.21 50 0.98 -20+50 0TP-OPTIMAL 2X1840 4008321873767 2xH0 24 2x1750 0.24 52 0.98 -20+50 2xH0 24 CONSTANT 2x1900 0.24 52 0.98 -20+50 2xH0 39 2x3100 0.24 88 0.99 -20+50 2xH0 39 CONSTANT 2x4900 0.24 88 0.99 -20+50 2xL 15 2x950 0.15 31 0.95 -20+50 2xL 16 ES 2x1100 0.15 33 0.95 -20+50 2xL 18 2x1350 0.17 39 0.95 -20+50 2xL 18 U 2x1100 0.17 39 0.95 -20+50			1xH0 54 XT	1x4450	0.26	54	0.98	-20+50
1xL 58 XXT			1xL 58	1x5000	0.25	54	0.98	-20+50
1xDL 55			1xL 58 XT	1x5000	0.25	54	0.98	-20+50
1xDL 55 CONSTANT 1x4800 0.21 50 0.98 -20+50 1xDL 55 XT 1x4800 0.21 50 0.98 -20+50 0.79 0.79 0.79 0.70			1xL 58 XXT	1x5000	0.25	54	0.98	-20+50
Table 55 XT			1xDL 55	1x4800	0.24	50	0.98	-20+50
QTP-OPTIMAL 2X1840 4008321873767 2xH0 24 2x1750 0.24 52 0.98 -20+50 2xH0 24 CONSTANT 2x1900 0.24 52 0.98 -20+50 2xH0 39 2x3100 0.24 88 0.99 -20+50 2xH0 39 CONSTANT 2x3400 0.24 88 0.98 -20+50 2xL 15 2x950 0.15 31 0.95 -20+50 2xL 16 ES 2x1100 0.15 33 0.95 -20+50 2xL 18 2x1350 0.17 39 0.95 -20+50 2xL 18 U 2x1100 0.17 39 0.95 -20+50 2xL 18 XT 2x1350 0.17 39 0.95 -20+50			1xDL 55 CONSTANT	1x4800	0.21	50	0.98	-20+50
2xH0 24 CONSTANT 2x1900 0.24 52 0.98 -20+50 2xH0 39 2x3100 0.24 88 0.99 -20+50 2xH0 39 CONSTANT 2x3400 0.24 88 0.98 -20+50 2xL 15 2x950 0.15 31 0.95 -20+50 2xL 16 ES 2x1100 0.15 33 0.95 -20+50 2xL 18 2x1350 0.17 39 0.95 -20+50 2xL 18 U 2x1100 0.17 39 0.95 -20+50 2xL 18 XT 2x1350 0.17 39 0.95 -20+50			1xDL 55 XT	1x4800	0.21	50	0.98	-20+50
2xH0 39 2x3100 0.24 88 0.99 -20+50 2xH0 39 CONSTANT 2x3400 0.24 88 0.98 -20+50 2xL 15 2x950 0.15 31 0.95 -20+50 2xL 16 ES 2x1100 0.15 33 0.95 -20+50 2xL 18 2x1350 0.17 39 0.95 -20+50 2xL 18 U 2x1100 0.17 39 0.95 -20+50 2xL 18 XT 2x1350 0.17 39 0.95 -20+50	QTP-0PTIMAL 2X1840	4008321873767	2xH0 24	2x1750	0.24	52	0.98	-20+50
2xH0 39 CONSTANT 2x3400 0.24 88 0.98 -20+50 2xL 15 2x950 0.15 31 0.95 -20+50 2xL 16 ES 2x1100 0.15 33 0.95 -20+50 2xL 18 2x1350 0.17 39 0.95 -20+50 2xL 18 U 2x1100 0.17 39 0.95 -20+50 2xL 18 XT 2x1350 0.17 39 0.95 -20+50			2xH0 24 CONSTANT	2x1900	0.24	52	0.98	-20+50
2xL 15 2x950 0.15 31 0.95 -20+50 2xL 16 ES 2x1100 0.15 33 0.95 -20+50 2xL 18 2x1350 0.17 39 0.95 -20+50 2xL 18 U 2x1100 0.17 39 0.95 -20+50 2xL 18 XT 2x1350 0.17 39 0.95 -20+50			2xH0 39	2x3100	0.24	88	0.99	-20+50
2xL 16 ES 2x1100 0.15 33 0.95 -20+50 2xL 18 2x1350 0.17 39 0.95 -20+50 2xL 18 U 2x1100 0.17 39 0.95 -20+50 2xL 18 XT 2x1350 0.17 39 0.95 -20+50			2xH0 39 CONSTANT	2x3400	0.24	88	0.98	-20+50
2xL 18 2x1350 0.17 39 0.95 -20+50 2xL 18 U 2x1100 0.17 39 0.95 -20+50 2xL 18 XT 2x1350 0.17 39 0.95 -20+50			2xL 15	2x950	0.15	31	0.95	-20+50
2xL 18 U 2x1100 0.17 39 0.95 -20+50 2xL 18 XT 2x1350 0.17 39 0.95 -20+50			2xL 16 ES	2x1100	0.15	33	0.95	-20+50
2xL 18 XT 2x1350 0.17 39 0.95 -20+50			2xL 18	2x1350	0.17	39	0.95	-20+50
			2xL 18 U	2x1100	0.17	39	0.95	-20+50
2xL 18 XXT 2x1350 0.17 39 0.95 -20+50			2xL 18 XT	2x1350	0.17	39	0.95	-20+50
			2xL 18 XXT	2x1350	0.17	39	0.95	-20+50



Product name	GTIN (EAN)	[.	. -₽	lm	Α	W	λ	Ta
		2	xL 30	2x2850	0.28	63	0.98	-20+50
		2	xL 32 ES	2x2500	0.28	71	0.98	-20+50
		2	xL 36	2x3200	0.30	71	0.98	-20+50
		2	xL 36 -1	2x3100	0.30	71	0.98	-20+50
		2	xL 36 XT	2x3200	0.30	71	0.98	-20+50
		2	xL 36 XXT	2x3200	0.30	71	0.98	-20+50
		2	xDL 18	2x1150	0.16	36	0.95	-20+50
		2	xDL 18 XT	2x1150	0.16	36	0.95	-20+50
		2	xDL 24	2x1750	0.23	53	0.98	-20+50
		2	xDL 24 XT	2x1750	0.23	53	0.98	-20+50
		2	xDL 36	2x2800	0.30	70	0.98	-20+50
		2	xDL 36 XT	2x2800	0.30	70	0.98	-20+50
		2	xDL 40	2x3500	0.37	88	0.99	-20+50
		2	xDL 40 CONSTANT	2x3500	0.37	88	0.99	-20+50
		2	xDF 18	2x1050	0.16	33	0.95	-20+50
		2	xDF 24	2x1650	0.23	50	0.98	-20+50
		2	xDF 36	2x2700	0.30	67	0.98	-20+50
QTP-0PTIMAL 2X5458	4008321880	253 2	xH0 50 ES	2x4450	0.46	107	0.99	-20+50
		2	xH0 54	2x4450	0.52	120	0.99	-20+50
		2	xH0 54 CONSTAN	T 2x4450	0.52	120	0.99	-20+50
		2	xH0 54 XT	2x4450	0.52	120	0.99	-20+50
		2	xL 58	2x5000	0.49	112	0.99	-20+50
		2	xL 58 XT	2x5000	0.49	112	0.99	-20+50
		2	xL 58 XXT	2x5000	0.49	112	0.99	-20+50
		2	xDL 55	2x4800	0.48	110	0.99	-20+50
		2	xDL 55 CONSTANT	2x4800	0.48	110	0.99	-20+50
		2	xDL 55 XT	2x4800	0.48	110	0.99	-20+50
Product name	Ŭ V minmax.	kHz ECG	[mm]	b [mm]	h [mm]	I1 [mm]	•	No.
QTP-OPTIMAL 1x1840	176276	4050	280	30	21	270		20 1
QTP-OPTIMAL 1X5458	176276	4050	280	30	21	270		20 1
QTP-OPTIMAL 2X1840	176276	4050	360	30	21	350		20 1
QTP-0PTIMAL 2X5458	176276	4050	360	30	21	350		20 1

- Supply voltage: 220...240 V
- Line voltage: 198...264 V
- Line frequency: 0 Hz 50 Hz 60 Hz
- Lamp start with optimum filament preheating
- Lifetime: up to 100,000 h (for T = 65 $^{\circ}$ C at T_c, max. 10 % failure rate)
- Energy Efficiency Index EEI: A2 BAT
- Automatic shutdown of defective lamps and at end of life (EoL T.2)
- Safety according to EN 61347-2-3
- Lamp operation according to EN 60929

Product benefits

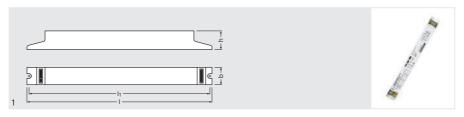
- Long lamp life
- No adverse effect from frequent on/off switching
- Automatic restart after lamp replacement
- Perfect lamp start for applications with motion sensors
- VDE/VDE EMC certified system
- Very high energy efficiency due to cut-off technology

- Emergency lighting systems according to EN 50172 / DIN VDE 0108-100
- Industry
- Open-plan offices, corridors and storage rooms
- Public buildings
- Sports halls and factories
- Strip lighting
- Suitable for emergency lighting (DC operation)
- Modernization of existing systems
- Suitable for luminaires of protection classes I and II





QUICKTRONIC® FIT 5 – ECG for T5/16 mm lamps



Product name	GTIN (EAN)		 •	I	m	Α	W	λ	1	a
QT-FIT5 1X1435	40083219712	234	1xHE 13 ES	1x	1150	0.07	15	0.95	-15	5+50
			1xHE 14	1x	1200	0.08	16	0.95	-15	5+50
			1xHE 19 ES	1x	1800	0.10	21	0.95	-15	5+50
			1xHE 21	1x	1900	0.11	23	0.95	-15	5+50
			1xHE 25 ES	1x	2450	0.12	28	0.96	-15	5+50
			1xHE 28	1x	2600	0.14	31	0.96	-15	5+50
			1xHE 32 ES	1x	3100	0.15	35	0.97	-15	5+50
			1xHE 35	1x	3320	0.17	38	0.97	-15	5+50
			1xHE 35 XT	1x	3320	0.17	38	0.97	-15	5+50
QT-FIT5 2X1435	40083219712	258	2xHE 13 ES	2x	1150	0.13	29	0.95	-15	5+50
			2xHE 14	2x	1200	0.14	32	0.98	-15	5+50
			2xHE 19 ES	2x	1800	0.19	43	0.98	-15	5+50
			2xHE 21	2x	1900	0.22	46	0.98	-15	5+50
			2xHE 25 ES	2x	2450	0.25	56	0.98	-15	5+50
			2xHE 28	2x	2600	0.26	63	0.98	-15	5+50
			2xHE 32 ES	2x	3100	0.32	71	0.98	-15	5+50
			2xHE 35	2x	3300	0.35	78	0.98	-15	5+50
			2xHE 35 XT	2x	3300	0.35	78	0.98	-15	5+50
QT-FIT5 3X14,4X14	40083219712	210	3xHE 13 ES	3x	1150	0.19	43	0.98	-15	5+50
			4xHE 13 ES	4x	1150	0.25	55	0.98	-15	5+50
			3xHE 14	3x	1200	0.28	63	0.98	-15	5+50
			4xHE 14	4x	1200	0.28	63	0.98	-15	5+50
QT-FIT5 1X49	40083218321	39	1xH0 45 ES	1x	4300	0.21	49	0.98	-15	5+50
			1xH0 49	1x	4300	0.24	54	0.98	-15	5+50
QT-FIT5 2X49	40083218321	53	2xH0 45 ES	2x	4300	0.43	98	0.98	-15	5+50
			2xH0 49	2x	4300	0.47	106	0.98	-15	5+50
Product name	□V min,-max.	kHz ECG	[mm]	[mm]		h [mm]	[mm]		a	No.
QT-FIT5 1X1435	1852641)	4050	280	30	2	21	270		20	1
QT-FIT5 2X1435	198264	4050	280	30	2	21	270		20	1
QT-FIT5 3X14,4X14	185264 ¹⁾	4050	280	40	2	21	270		20	1
QT-FIT5 1X49	186276 ¹⁾	4050	280	30	2	21	270		20	1
QT-FIT5 2X49	185264 ¹⁾	4050	280	30	2	21	270		20	1

¹⁾ Minimum voltage for lamp ignition: 198 V, 185...198 V for maximum 1 h



- Supply voltage: 220...240 V
- Line voltage: 198...264 V
- Line frequency: 50 Hz 60 Hz
- Lamp start with optimum filament preheating
- Energy Efficiency Index EEI: A2
- Automatic shutdown of defective lamps and at end of life (EoL T.2)
- Lamp operation according to EN 60929
- Safety according to EN 61347-2-3

Product benefits

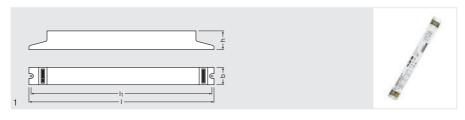
- Long lamp life
- No adverse effect from frequent on/off switching
- Automatic restart after lamp replacement
- Perfect lamp start for applications with motion sensors
- VDE/VDE EMC certified system
- Very high energy efficiency due to cut-off technology

- Open-plan offices, corridors and storage rooms
- Public buildings
- Strip lighting
- Suitable for emergency lighting (DC operation)
- Suitable for luminaires of protection class I
- Modernization of existing systems





QUICKTRONIC® FIT 5/8 – ECG for T5/16 mm and T8/26 mm lamps



Product name	GTIN (EAN)		Im	Α	W system	λ	T _a
QT-FIT 5/8 1X1839	4008321873927	1xH0 24	1x1750	0.13	28	0.98	-15+50
		1xH0 24 CONSTANT	1x1900	0.13	28	0.98	-15+50
		1xH0 39	1x3100	0.19	42	0.98	-15+50
		1xH0 39 CONSTANT	1x3400	0.19	42	0.98	-15+50
		1xL 16 ES	1x1100	0.08	18	0.96	-15+50
		1xL 18	1x1350	0.10	21	0.95	-15+50
		1xL 18 XT	1x1350	0.10	21	0.95	-15+50
		1xL 18 XXT	1x1350	0.10	21	0.95	-15+50
		1xL 30	1x3000	0.15	33	0.98	-15+50
		1xL 36	1x3200	0.16	37	0.98	-15+50
		1xL 36 XT	1x3200	0.16	16	0.98	-15+50
		1xL 36 XXT	1x3200	0.16	37	0.98	-15+50
QT-FIT 5/8 1X5458	4008321873828	1xH0 50 ES	1x4450	0.25	59	0.98	-15+50
		1xH0 54	1x4450	0.25	59	0.98	-15+50
		1xH0 54 CONSTANT	1x4450	0.25	59	0.98	-15+50
		1xH0 54 XT	1x4450	0.25	59	0.98	-15+50
		1xL 58	1x5000	0.24	54	0.98	-15+50
		1xL 58 XT	1x5000	0.24	54	0.98	-15+50
		1xL 58 XXT	1x5000	0.24	54	0.98	-15+50
QT-FIT 5/8 2X1839	4008321873903	2xH0 24	2x1750	0.24	53	0.98	-15+50
		2xH0 24 CONSTANT	2x1900	0.24	53	0.98	-15+50
		2xH0 39	2x3100	0.36	80	0.98	-15+50
		2xH0 39 CONSTANT	2x3400	0.36	80	0.98	-15+50
		2xL 16 ES	2x1100	0.15	33	0.95	-15+50
		2xL 18 XT	2x1350	0.17	39	0.95	-15+50
		2xL 18 XXT	2x1350	0.17	39	0.95	-15+50
		2xL 18	2x1350	0.17	39	0.95	-15+50
		2xL 30	2x3000	0.27	63	0.98	+15+50
		2xL 36	2x3200	0.31	70	0.98	-15+50
		2xL 36 XT	2x3200	0.31	70	0.98	-15+50
		2xL 36 XXT	2x3200	0.31	70	0.98	-15+50
QT-FIT 5/8 2X5458	4008321873842	2xH0 50 ES	2x4450	0.49	116	0.98	-15+50
		2xH0 54	2x4450	0.49	116	0.98	-15+50
		2xH0 54 CONSTANT	2x4450	0.49	116	0.98	-15+50
		2xH0 54 XT	2x4450	0.49	116	0.98	-15+50
		2xL 58	2x5000	0.48	107	0.98	-15+50
		2xL 58 XT	2x5000	0.48	107	0.98	-15+50
		2xL 58 XXT	2x5000	0.48	107	0.98	-15+50
Product name	TV KHZ ECG	[mm]		h [mm]	[mm]		No.
QT-FIT 5/8 1X1839	185264 ¹⁾ 4050	280 30		21	270		20 1
OT_FIT 5/8 1Y5/1 58	185 2641) 40 50	280 30		21	270		20 1

Product name	Uminmax.	kHz ECG	[mm]	[mm]	h [mm]	In [mm]	4	No.
QT-FIT 5/8 1X1839	185264 ¹⁾	4050	280	30	21	270	20	1
QT-FIT 5/8 1X5458	185264 ¹⁾	4050	280	30	21	270	20	1
QT-FIT 5/8 2X1839	1852641)	4050	280	30	21	270	20	1
QT-FIT 5/8 2X5458	1852641)	4050	280	30	21	270	20	1





- Supply voltage: 220...240 V
- Line voltage: 198...264 V
- Line frequency: 50 Hz 60 Hz
- Lamp start with optimum filament preheating
- Energy Efficiency Index EEI: A2
- Automatic shutdown of defective lamps and at end of life (EoL T.2)
- Lamp operation according to EN 60929
- Safety according to EN 61347-2-3

Product benefits


- Long lamp life
- No adverse effect from frequent on/off switching
- Automatic restart after lamp replacement
- Perfect lamp start for applications with motion sensors
- VDE/VDE EMC certified system
- Very high energy efficiency due to cut-off technology

- Open-plan offices, corridors and storage rooms
- Public buildings
- Strip lighting
- Suitable for emergency lighting (DC operation)
- Suitable for luminaires of protection class I
- Modernization of existing systems





QUICKTRONIC® FIT 8 – ECG for T8/26 mm lamps





Product name	GTIN (EAN)			Im	1 A	W system	λ	Ta
QT-FIT8 1X18	4008321294	180	1xL 16 ES	1x1	100 0.08	17	0.90 c	+10+50
			1xL 18	1x1	350 0.09	19	0.95	-15+50
			1xL 18 XT	1x1:	350 0.09	19	0.95	-15+50
			1xL 18 XXT	1x1	350 0.09	19	0.95	-15+50
QT-FIT8 1X36	40083212942	203	1xL 32 ES	1x2	500 0.15	32	0.93 c	+10+50
			1xL 36	1x3	200 0.16	36	0.96	-15+50
			1xL 36 XT	1x3	200 0.16	36	0.96	-15+50
QT-FIT8 1X5870	40083212942	227	1xL 51 ES	1x4	200 0.23	50	0.96	+10+50
			1xL 58	1x5	000 0.24	54	0.96	-15+50
			1xL 58 XT	1x3	200 0.16	36	0.96	-15+50
			1xL 70	1x5	900 0.28	62	0.96	-15+50
QT-FIT8 2X18	40083212942	241	2xL 16 ES	2x1	100 0.14	32	0.97	+10+50
			2xL 18	2x1	350 0.16	36	0.98	-15+50
			2xL 18 XT	2x1	350 0.16	36	0.98	-15+50
			2xL 18 XXT	2x1	350 0.16	36	0.98	-15+50
QT-FIT8 2X36	40083212942	265	2xL 32 ES	2x2	500 0.296	64	0.97	+10+50
			2xL 36	2x3	200 0.32	71	0.98	-15+50
			2xL 36 XT	2x3	200 0.32	71	0.98	-15+50
QT-FIT8 2X5870	40528991519	932	2xL 51 ES	2x4	200 0.43	96	0.98	+10+50
			2xL 58	2x5	000 0.48	109	0.98	-15+50
			2xL 58 XT	2x3:	200 0.32	71	0.98	-15+50
			2xL 70	2x5	900 0.55	124	0.98	-15+50
QT-FIT8 2X58	40083212942	289	2xL 51 ES	2x4	200 0.43	96	0.98	+10+50
			2xL 58	2x5	000 0.48	109	0.98	-15+50
			2xL 58 XT	2x3	200 0.32	71	0.98	-15+50
QT-FIT8 3X18,4X18	40083212943	302	4xL 16 ES	4x1	100 0.28	21	0.98	+10+50
QT-FIT8 3X36	40083215120	055	3xL 32 ES	3x2	500 0.434	100	0.99	+10+50
			3xL 36	3x3		105	0.99	-15+50
			3xL 36 XT	3x3	500 0.48	105	0.99	-15+50
Product name	□V min_max.	kHz ecg	[mm]	[mm]	† h [mm]	I1 [mm]		No.
QT-FIT8 1X18	1852641)	4050	280	30	28	270		20 1
QT-FIT8 1X36	185264 ¹⁾	4050	280	30	28	270		20 1
QT-FIT8 1X5870	185264 ¹⁾	4050	280	30	28	270		20 1
QT-FIT8 2X18	185264 ¹⁾	4050	360	30	28	350		20 1
QT-FIT8 2X36	1852641)	4050	360	30	28	350		20 1
QT-FIT8 2X5870	1852641)	4050	360	30	28	350		20 1
QT-FIT8 2X58	185264 ¹⁾	4050	360	30	28	350		20 1
QT-FIT8 3X18,4X18	185264 ¹⁾	4050	280	40	28	270		20 1

1) Minimum voltage for lamp ignition: 198 V, 185...198 V for maximum 1 h

185...264¹⁾ 40...50

280

40

270



QT-FIT8 3X36

- Supply voltage: 220...240 V
- Line voltage: 198...264 V
- Line frequency: 50 Hz 60 Hz
- Lamp start with optimum filament preheating
- Energy Efficiency Index EEI: A2
- Automatic shutdown of defective lamps and at end of life (EoL T.2)
- Lamp operation according to EN 60929
- Safety according to EN 61347-2-3

Product benefits

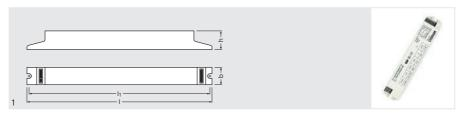
- Long lamp life
- No adverse effect from frequent on/off switching
- Automatic restart after lamp replacement
- Perfect lamp start for applications with motion sensors
- VDE/VDE EMC certified system
- Very high energy efficiency due to cut-off technology

- Open-plan offices, corridors and storage rooms
- Public buildings
- Strip lighting
- Suitable for emergency lighting (DC operation)
- Suitable for luminaires of protection class I





QUICKTRONIC® QTz8 – ECG for T8/26 mm lamps



Product name	GTIN (EAN)		- -	lm	Α	W system	λ
QTz8 1X18	400832186326	33	1xL 18	1x1350	0.09	20	0.95
QTz8 1X36	400832186328	37	1xL 36	1x3200	0.16	36	0.96
QTz8 2X18	400832186330	00	2xL 18	2x1350	0.09	23	0.95
QTz8 2X36	400832186332	24	2xL 36	2x3200	0.32	71	0.98
QTz8 3X18	400832186334	18	3xL 18	3x1350	0.25	54	0.97
QTz8 4X18	400832186336	62	4xL 18	4x1350	0.25	54	0.97
Product name	Ta	kHz ECG	[mm]	<u>b</u>	h [mm]	4	No.
	T _a					20	
name		ECG	[mm]	[mm]	[mm]	20 20	
name QTz8 1X18	-15+50	3045	[mm] 150	(mm) 40	[[mm]] 28		
OTz8 1X18 OTz8 1X36	-15+50 -15+50	3045 3045	[mm] 150 150	40 40	28 28	20	
Name QTz8 1X18 QTz8 1X36 QTz8 2X18	-15+50 -15+50 -15+50	3045 3045 3045	150 150 150	40 40 40	28 28 28 28	20 20	1 1 1 1

Product features

Supply voltage: 220...240 VLine voltage: 198...264 VLine frequency: 50 Hz 60 Hz

- Energy Efficiency Index EEI: A2

Product benefits

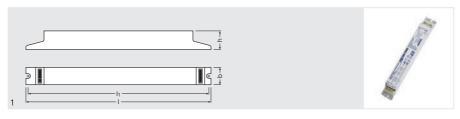
- Compact housing
- Automatic restart after lamp replacement

- Public buildings
- Sports halls
- Strip lighting
- Suitable for luminaires of protection class I





QUICKTRONIC® PROFESSIONAL – ECG for DULUX® L and DULUX® F lamps



Product name	GTIN (EAN)	*	lm	Α	W	λ	T a
QTP-DL 1X1824	4008321117861	1xDL 18	1x1200	0.085	18	0.95	-20+50
		1xDL 18 XT	1x1200	0.085	18	0.95	-20+50
		1xDL 24	1x1800	0.115	26	0.95	-20+50
		1xDL 24 XT	1x1800	0.115	26	0.95	-20+50
		1xDF 18	1x1100	0.085	18	0.95	-20+50
		1xDF 24	1x1700	0.115	26	0.95	-20+50
		1xL 15	1x950	0.08	17	0.95	-20+50
		1xL 18	1x1300	0.09	18	0.95	-20+50
		1xL 18 XT	1x1300	0.09	18	0.95	-20+50
		1xL 18 XXT	1x1300	0.09	18	0.95	-20+50
QTP-DL 1X3640	4008321117908	1xDL 36	1x2900	0.17	35	0.99	-20+50
		1xDL 36 XT	1x2900	0.17	35	0.99	-20+50
		1xDL 40	1x3600	0.21	45	0.99	-20+50
		1xDL 40 CONSTANT	1x3600	0.21	45	0.99	-20+50
		1xDF 36	1x2800	0.17	35	0.99	-20+50
		1xL 36	1x3400	0.17	38	0.99	-20+50
		1xL 36 -1	1x2875	0.15	31	0.99	-20+50
QTP-DL 2X1824	4008321117885	2xDL 18	2x1200	0.16	36	0.98	-20+50
		2xDL 18 XT	2x1200	0.16	36	0.98	-20+50
		2xDL 24	2x1800	0.22	49	0.98	-20+50
		2xDL 24 XT	2x1800	0.22	49	0.98	-20+50
		2xDF 18	2x1100	0.16	36	0.98	-20+50
		2xDF 24	2x1700	0.22	49	0.98	-20+50
		2xL 15	2x950	0.15	32	0.98	-20+50
		2xL 18	2x1300	0.17	37	0.98	-20+50
		2xL 18 XT	2x1300	0.17	37	0.98	-20+50
		2xL 18 XXT	2x1300	0.17	37	0.98	-20+50
QTP-DL 2X3640	4008321117922	2xDL 36	2x2900	0.33	68	0.99	-20+50
		2xDL 36 XT	2x2900	0.33	68	0.99	-20+50
		2xDL 40	2x3650	0.21	90	0.99	-20+50
		2xDL 40 CONSTANT	2x3650	0.21	90	0.99	-20+50
		2xDF 36	2x2800	0.33	68	0.99	-20+50
		2xL 36	2x3400	0.35	81	0.99	-20+50
		2xL 36 -1	2x2900	0.28	60	0.99	-20+50
QTP-DL 1X55 GII	4008321390158	1xDL 55	1x4800	0.26	59	0.99	-20+50
		1xDL 55 CONSTANT	1x4800	0.26	59	0.99	-20+50
		1xDL 55 XT	1x4800	0.26	59	0.99	-20+50
QTP-DL 2X55 GII	4008321390172	2xDL 55	2x4800	0.51	116	0.99	-20+50
		2xDL 55 CONSTANT	2x4800	0.51	116	0.99	-20+50
		2xDL 55 XT	2x4800	0.51	116	0.99	-20+50



Product name	ŬV minmax.	KHZ ECG	[mm]	b [mm]	h [mm]	[mm]	4	No.
QTP-DL 1X1824	1762761)	4550	239	30	28	229	20	1
QTP-DL 1X3640	154276 ¹⁾	4550	239	30	28	229	20	1
QTP-DL 2X1824	1542761)	4146	239	40	28	229	20	1
QTP-DL 2X3640	154276 ¹⁾	4550	280	40	28	270	20	1
QTP-DL 1X55 GII	1762761)	4050	280	30	21	270	20	1
QTP-DL 2X55 GII	176276 ¹⁾	4050	360	30	21	350	20	1

¹⁾ Minimum voltage for lamp ignition: 198 V

- Supply voltage: 220...240 V
- Line voltage: 198...264 V
- Line frequency: 0 Hz 50 Hz 60 Hz
- Lamp start with optimum filament preheating
- Energy Efficiency Index EEI: A2 BAT
- Automatic shutdown of defective lamps and at end of life (EoL T.2)
- Lamp operation according to EN 60929
- Safety according to EN 61347-2-3

Product benefits

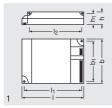
- Long lamp life
- No adverse effect from frequent on/off switching
- Automatic restart after lamp replacement
- Perfect lamp start for applications with motion sensors
- VDE/VDE EMC certified system
- Very high energy efficiency due to cut-off technology

- Emergency lighting systems according to EN 50172 / DIN VDE 0108-100
- Open-plan offices, corridors and storage rooms
- Public buildings
- Suitable for luminaires of protection classes I and II





QUICKTRONIC® PROFESSIONAL – ECG for T5/16 mm – circular lamps





Product name	GTIN (EAN)	*	lm	Α	W system	λ	Ta	Ū V min∴max.
QTP-FC 1X55	4008321537041	1xDL 55 CONSTANT	1x4800	0.26	59	0.98	-20+50	176276
		1xDL 55 XT	1x4800	0.26	59	0.98	-20+50	
		1xDL 55	1x4800	0.26	59	0.98	-20+50	
		1xFC 55	1x4200	0.26	59	0.98	-20+50	
Product name	KHZ ECG		h [mm]	[mm]	b1 [mm]	-	No.	
QTP-FC 1X55	4050 103	67 31	9	94	67		20 1	

Product features

- Supply voltage: 220...240 VLine voltage: 198...264 V
- Line frequency: 0 Hz 50 Hz 60 Hz
- Lamp start with optimum filament preheating
- Energy Efficiency Index EEI: A2 BAT
- Automatic shutdown of defective lamps and at end of life (EoL)
- Lamp operation according to EN 60929
- Safety according to EN 61347-2-3

Product benefits

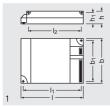
- Long lamp life
- No adverse effect from frequent on/off switching
- Automatic restart after lamp replacement
- Perfect lamp start for applications with motion sensors
- Separate installations thanks to optional cable clamp for K2 and K3 casings
- VDE/VDE EMC certified system

- Emergency lighting systems according to EN 50172 / DIN VDE 0108-100
- Open-plan offices, corridors and storage rooms
- Public buildings
- Suitable for luminaires of protection class I





QUICKTRONIC® MULTIWATT – ECG for CFL





Product name	GTIN (EAN)	*	Im	Α	W SYSTEM	λ	Ta
QT-M 2X2642 S	4008321110022	2xDL 24	2x1750	0.23	54	0.97	-20+50
		2xDL 24 XT	2x1750	0.23	54	0.97	-20+50
		2xDL 36	2x2800	0.30	70	0.97	-20+50
		2xDL 36 XT	2x2800	0.30	70	0.97	-20+50
		2xDF 24	2x1700	0.23	54	0.97	-20+50
		2xDF 36	2x2700	0.30	70	0.97	-20+50
		2xDD/E 26	2x1800	0.23	54	0.97	-20+50
		2xDT/E 26	2x1800	0.23	54	0.97	-20+50
		2xDT/E 26 CONSTANT	2x1800	0.23	54	0.97	-20+50
		2xDT/E 32	2x2400	0.30	70	0.97	-20+50
		2xDT/E 32 XT	2x2400	0.30	70	0.97	-20+50
		2xDT/E 32 CONSTANT	2x2400	0.30	70	0.97	-20+50
		2xDT/E 42	2x3200	0.39	92	0.97	-20+50
		2xDT/E 42 CONSTANT	2x3200	0.39	92	0.97	-20+50
		2xH0 24	2x3500	0.23	54	0.97	-20+50
		2xH0 24 CONSTANT	2x1900	0.23	54	0.97	-20+50
		2xL 36	2x3200	0.30	70	0.97	-20+50
		2xFC 22	2x3200	0.36	54	0.97	-20+50
		2xFC 40	2x3200	0.36	88	0.97	-20+50
QTP-M 1X2642 1)	4008321329134	1xDL 18	1x1150	0.09	18	0.88 c	-20+50
		1xDL 18 XT	1x1150	0.09	18	0.88 c	-20+50
		1xDL 24	1x1750	0.12	25	0.94 c	-20+50
		1xDL 24 XT	1x1750	0.12	25	0.94 c	-20+50
		1xDL 36	1x2800	0.16	35	0.97	-20+50
		1xDL 36 XT	1x2800	0.16	35	0.97	-20+50
		1xDL 40	1x3500	0.19	43	0.98	-20+50
		1xDL 40 CONSTANT	1x3500	0.19	43	0.98	-20+50
		1xDF 18	1x1050	0.09	19	0.88 c	-20+50
		1xDF 24	1x1650	0.12	25	0.94 c	-20+50
		1xDF 36	1x2700	0.16	35	0.96	-20+50
		1xDD/E 26	1x1750	0.12	27	0.95	-20+50
		1xDD/E 26 XT	1x1750	0.12	27	0.95	-20+50
		1xDT/E 26	1x1750	0.12	27	0.95	-20+50
		1xDT/E 26 CONSTANT	1x1750	0.12	27	0.95	-20+50
		1xDT/E 32	1x2400	0.16	35	0.97	-20+50
		1xDT/E 32 CONSTANT	1x2400	0.16	35	0.97	-20+50
		1xDT/E 32 XT	1x2400	0.16	35	0.97	-20+50
		1xDT/E 42	1x3200	0.20	46	0.97	-20+50
		1xDT/E 42 CONSTANT	1x3200	0.20	46	0.97	-20+50
		1xH0 24	1x1750	0.12	25	0.95	-20+50
		1xH0 24 CONSTANT	1x1900	0.12	25	0.95	-20+50
		1xH0 39	1x3100	0.18	41	0.97	-20+50
		1xH0 39 CONSTANT	1x3300	0.18	41	0.97	-20+50
		1xFC 22	1x1800	0.12	25	0.94 c	-20+50
		1xFC 40	1x3200	0.19	43	0.97	-20+50
		1xL 18	1x1350	0.10	19	0.88 c	-20+50



Product name	GTIN (EAN)		_	Im	Α	W system	λ	Ta
			1xL 18 XT	1x1350	0.10	19	0.88 c	-20+50
			1xL 18 XXT	1x1350	0.10	19	0.88 c	-20+50
			1xL 36	1x3350	0.16	35	0.97	-20+50
QTP-M 2X2632 1)	4008321329	158	2xDL 18	2x1150	0.16	36	0.95	-20+50
			2xDL 18 XT	2x1150	0.16	36	0.95	-20+50
			2xDL 24	2x1750	0.22	48	0.97	-20+50
			2xDL 24 XT	2x1750	0.22	48	0.97	-20+50
			2xDL 36	2x2800	0.30	68	0.97	-20+50
			2xDL 36 XT	2x2800	0.30	68	0.97	-20+50
			2xDF 18	2x1050	0.16	36	0.95	-20+50
			2xDF 24	2x1650	0.21	48	0.97	-20+50
			2xDF 36	2x2700	0.30	68	0.97	-20+50
			2xDT/E 26	2x1750	0.24	53	0.97	-20+50
			2xDT/E 26 CONSTAN	IT 2x1750	0.24	53	0.97	-20+50
			2xDT/E 32	2x2400	0.30	68	0.97	-20+50
			2xDT/E 32 CONSTAN	IT 2x2400	0.30	68	0.97	-20+50
			2xDT/E 32 XT	2x2400	0.30	68	0.97	-20+50
			1xDT/E 42	1x3200	0.20	46	0.97	-20+50
			1xDT/E 42 CONSTAN	IT 1x3200	0.20	46	0.97	-20+50
			2xDD/E 26	2x1750	0.24	53	0.97	-20+50
			2xDD/E 26 XT	2x1750	0.24	53	0.97	-20+50
			2xH0 24	2x1750	0.23	49	0.97	-20+50
			2xH0 24 CONSTANT	2x1900	0.23	49	0.97	-20+50
			2xFC 22	2x1800	0.22	49	0.97	-20+50
			2xFC 22+40	2x5000	0.30	67	0.97	-20+50
			2xL 18	2x1350	0.17	36	0.95	-20+50
			2xL 18 XT	2x1350	0.17	36	0.95	-20+50
			2xL 18 XXT	2x1350	0.17	36	0.95	-20+50
Product name	□V minmax.	kHz ECG	[mm]	b [mm]	th [mm]	I1 [mm]	i	No.
QT-M 2X2642 S	1762542)	45 ³⁾	123	79	33	111		20 1
QTP-M 1X2642 1)	176276	473)	103	67	31	94		20 1
QTP-M 2X2632 1)	176276	45³)	123	79	33	111		20 1

Optional cable clamp, see page 16.62
 Minimum voltage for lamp ignition: 198 V
 Approximately

- Supply voltage: 220...240 V
- Line voltage: 198...264 V
- Line frequency: 0 Hz 50 Hz 60 Hz
- Lamp start with optimum filament preheating
- Energy Efficiency Index EEI: A2
- Automatic shutdown of defective lamps and at end of life (EoL T.2)
- Lamp operation according to EN 60929
- Safety according to EN 61347-2-3

Product benefits

- Long lamp life
- No adverse effect from frequent on/off switching
- Automatic restart after lamp replacement
- Perfect lamp start for applications with motion sensors
- Separate installations thanks to optional cable clamp for K2 and K3 casings
- VDE/VDE EMC certified system

- Emergency lighting systems according to EN 50172 / DIN VDE 0108-100
- Public buildings
- Sports halls and factories
- Suitable for luminaires of protection class I





QUICKTRONIC® ECONOMIC – ECG for CFL



Product name	GTIN (EAN)	••	lm	Α	W system	λ	T _a
QT-ECO 1X416 L	4050300660370	1xDS/E 7	1x400	0.06	9	0.60 c	-15+50
		1xDS/E 9	1x600	0.07	10	0.60 c	-15+50
		1xDS/E 11	1x900	0.09	13	0.60 c	-15+50
		1xDD/E 10	1x600	0.08	12	0.60 c	-15+50
		1xDD/E 13	1x850	0.10	14	0.60 c	-15+50
		1xDT/E 13	1x800	0.10	14	0.60 c	-15+50
		1xHE 14	1x1150	0.10	15	0.60 c	-15+50
		1xL 10	1x650	0.10	12	0.60 c	-15+50
		1xL 13 BASIC	1x950	0.08	15	0.60 c	-15+50
		1xL 16	1x1100	0.11	16	0.60 c	-15+50
		1xL 4 BASIC	1x120	0.05	7	0.60 c	-15+50
		1xL 6 BASIC	1x270	0.06	9	0.60 c	-15+50
		1xL 8 BASIC	1x450	0.07	11	0.60 c	-15+50
QT-EC0 1X416 S	4050300638584	1xDS/E 7	1x400	0.06	9	0.60 c	-15+50
		1xDS/E 9	1x600	0.07	10	0.60 c	-15+50
		1xDS/E 11	1x900	0.09	13	0.60 c	-15+50
		1xDD/E 10	1x600	0.08	12	0.60 c	-15+50
		1xDD/E 13	1x850	0.10	14	0.60 c	-15+50
		1xDT/E 13	1x800	0.10	14	0.60 c	-15+50
		1xHE 14	1x1150	0.10	15	0.60 c	-15+50
		1xL 10	1x650	0.10	12	0.60 c	-15+50
		1xL 13 BASIC	1x950	0.08	15	0.60 c	-15+50
		1xL 16	1x1100	0.11	16	0.60 c	-15+50
		1xL 4 BASIC	1x120	0.05	7	0.60 c	-15+50
		1xL 6 BASIC	1x270	0.06	9	0.60 c	-15+50
		1xL 8 BASIC	1x450	0.07	11	0.60 c	-15+50
QT-ECO 1X1824 L	4050300660417	1xDL 18	1x1200	0.13	18	0.92 c	-15+50
		1xDL 24	1x1600	0.16	23	0.60 c	-15+50
		1xDF 18	1x1000	0.13	18	0.60 c	-15+50
		1xDF 24	1x1500	0.16	23	0.60 c	-15+50
		1xH0 24	1x1600	0.15	20	0.60 c	-15+50
		1xL 15	1x950	0.13	17	0.60 c	-15+50
		1xL 18	1x1250	0.14	19	0.60 c	-15+50
		1xL 18 U	1x1100	0.14	20	0.60 c	-15+50
		1xL 22 C	1x1250	0.14	20	0.60 c	-15+50
		1xFC 22	1x1650	0.16	23	0.60 c	-15+50
QT-EC0 1X1821 S	4050300794907	1xDD/E 18	1x1150	0.14	19	0.60 c	-15+50
		1xDT/E 18	1x1150	0.14	19	0.60 c	-15+50
		1xHE 21	1x1800	0.17	23	0.60 c	-15+50
QT-ECO 1X1824 S	4050300638560	1xDL 18	1x1200	0.13	18	0.92 c	-15+50
		1xDL 24	1x1600	0.16	23	0.60 c	-15+50
		1xDF 18	1x1000	0.13	18	0.60 c	-15+50
		1xDF 24	1x1500	0.16	23	0.60 c	-15+50
		1xH0 24	1x1600	0.15	20	0.60 c	-15+50
		1xL 15	1x950	0.13	17	0.60 c	-15+50
		1xL 18	1x1250	0.14	19	0.60 c	-15+50



Product name	GTIN (EAN)		-		lm	Α	W system	λ	Ta
			1xL 18 U	1	1x1100	0.14	20	0.60 c	-15+50
			1xL 22 C	1	1x1250	0.14	20	0.60 c	-15+50
			1xFC 22	1	1x1650	0.16	23	0.60 c	-15+50
QT-ECO 1X26 S	4008321065	971	1xDD/E 26	1	1x1600	0.18	24	0.60 c	-15+50
			1xDD/E 26 XT	1	1x1600	0.18	24	0.60 c	-15+50
			1xDT/E 26	1	1x1600	0.18	24	0.60 c	-15+50
QT-EC0 2X511 S	4050300821	504	2xDS/E 7	2	2x400	0.11	15	0.60 c	-15+50
			2xDS/E 9	2	2x550	0.13	18	0.60 c	-15+50
			2xDS/E 11	2	2x700	0.16	24	0.60 c	-15+50
			2xDD/E 10	2	2x600	0.14	20	0.60 c	-15+50
			2xL 6 BASIC	2	2x280	0.11	15	0.60 c	-15+50
			2xL 8 BASIC	2	2x450	0.13	18	0.60 c	-15+50
			2xL 10	2	2x600	0.14	20	0.60 c	-15+50
Product name	□V minmax.	kHz ECG	[mm]	b [mm]		h [mm]	1 mm		No.
QT-ECO 1X416 L	176254	3545 ¹⁾	150	22		22	140	Ę	50 1
QT-EC0 1X416 S	176254	35451)	80	40		22	72	Ę	50 2
QT-EC0 1X1824 L	176254	35451)	150	22		22	140	Ę	50 1
QT-EC0 1X1821 S	176254	3545	80	40		22	72	į	50 2
QT-ECO 1X1824 S	176254	3545 ¹⁾	80	40		22	72	į	50 2
QT-ECO 1X26 S	176254	3545	80	40		22	72		50 2
QT-EC0 2X511 S	176254	3545	80	40		22	72		50 3

1) Approximately

Product features

- Supply voltage: 220...240 V
- Line voltage: 198...264 V
- Line frequency: 50 Hz 60 Hz
- Energy Efficiency Index EEI: A2
- Automatic shutdown of defective lamps and at end of life (EoL)

Product benefits

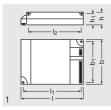
- Compact housing
- Automatic restart after lamp replacement

Areas of application

Public buildings



QUICKTRONIC® PROFESSIONAL – ECG for CFL





Product name	GTIN (EAN)	- +	lm	Α	W system	λ	T _a	ŪV minmax.
QTP-D/E 1X1013 ¹⁾	4008321181572	1xDS/E 9	1x600	0.05	10	0.92 c	-20+50	176276 ³⁾
		1xDS/E 11	1x900	0.06	14	0.95	-20+50	
		1xDD/E 10	1x600	0.05	12	0.95	-20+50	
		1xDD/E 13	1x900	0.07	15	0.95	-20+50	
		1xDT/E 13	1x900	0.07	15	0.95	-20+50	
QTP-D/E 2X1013 ¹⁾	4008321181596	2xDS/E 9	2x600	0.09	18	0.92 c	-20+50	176276 ³⁾
		2xDS/E 11	2x950	0.12	28	0.95	-20+50	
		2xDD/E 10	2x600	0.09	21	0.95	-20+50	
		2xDD/E 13	2x900	0.13	29	0.95	-20+50	
		2xDT/E 13	2x900	0.13	29	0.95	-20+50	
QTP-T/E 1x18,2x18	4008321537065	1xDD/E 18, DT/E 18	1x1200	0.09	19	0.90 c	-20+50	176264
		2xDD/E 18, DT/E 18	2x1200	0.16	36	0.98	-20+50	
QTP-T/E 1X2642,2X26 1)	4008321537089	1xDD/E 26	1x1750	0.13	28	0.95	-20+50	176264
		2xDD/E 26	2x1750	0.24	54	0.98	-20+50	
		1xDT/E 32	1x2400	0.15	35	0.95	-20+50	
		2xDT/E 26	2x1750	0.24	54	0.98	-20+50	
		1xDT/E 42	1x3200	0.20	45	0.95	-20+50	

Product name	kHz ECG	[mm]	b [mm]	h [mm]	l1 [mm]	<u>b1</u> [mm]	a	No.
QTP-D/E 1X10131)	44 ²⁾	93	58	29	84	48	20	1
QTP-D/E 2X10131)	44 ²⁾	123	79	33	111	67	20	1
QTP-T/E 1x18,2x18	4050	103	67	31	94	57	20	1
QTP-T/E 1X2642,2X26 1)	4050	103	67	31	94	57	20	1

¹⁾ Optional cable clamp, see page 16.62

Product features

- Supply voltage: 220...240 V
- Line voltage: 198...264 V
- Line frequency: 0 Hz 50 Hz 60 Hz
- Lamp start with optimum filament preheating
- Energy Efficiency Index EEI: A2
- Automatic shutdown of defective lamps and at end of life (EoL T.2)
- Lamp operation according to EN 60929
- Safety according to EN 61347-2-3

Product benefits

- Long lamp life
- No adverse effect from frequent on/off switching
- Automatic restart after lamp replacement
- Perfect lamp start for applications with motion sensors
- Separate installations thanks to optional cable clamp for K2 and K3 casings
- VDE/VDE EMC certified system

- Emergency lighting systems according to EN 50172 / DIN VDE 0108-100
- Public buildings
- Sports halls and factories
- Suitable for luminaires of protection class I



Approximately
 Minimum voltage for lamp ignition: 198 V

POWERTRONIC®

POWERTRONIC® electronic control gears for optimum operation of HCI®, HQI® and NAV® metal halide lamps

POWERTRONIC® ECGs have a wide variety of uses. Their low weight and small volume increase the scope for luminaire design and system planning. POWERTRONIC® ECGs make the economical light from metal halide lamps even more comfortable, reliable and safe by constantly monitoring lamp starts and lamp operation and by reliably disconnecting the lamps when appropriate.

POWERTRONIC® ECGs can be used in the following applications:

For outdoor lighting:

3DIW StepDIM AstroDIM

PTo 3DIM: Robust HID ECG – lightning-proof to 10 kV, vibration-tested (EN 60598), approved for luminaires with protection classes I and II, 3 control options:

- DALI control or
- StepDIM (2-step switching) or
- AstroDIM (dimming via integrated timer control)

For indoor lighting,

with strain relief for separate mounting:

PTi I: reliable technology for long system life

PT-FIT I: for standard applications

For luminaire installation:

PTi S: reliable technology for long system life

PT-FIT S: for standard applications

For greenhouse lighting:

PTg 1000: for greenhouse lighting (with 400 V_{AC} input)

Accessories

EBN-OS inrush current limiter for more installation flexibility

Areas of application

- Retail spaces/store windows
- Foyers/entrance halls
- Production facilities/industrial plants
- Public buildings
- Art galleries/museums/exhibition spaces
- Streets/parks/outdoor facilities (PTo)

Comfort

- Flicker-free light
- Greater color stability and less scatter in the color locus
- No flashing of old or faulty lamps

Improved cost efficiency with POWERTRONIC®

ECGs compared to standard control gears

- Energy efficiency class A2
- Up to 15 % higher system efficiency
- Up to 20 % better luminous flux maintenance and less scatter of luminous flux
- Up to 30 % longer lamp life

Safety

- Reliable switch-off of aging or faulty lamps for greater system safety and reliability
- Integrated ignition time restriction prevents attempts to ignite faulty or old lamps, thus preventing lamp cycling and radio interference



POWERTRONIC® OUTDOOR PTo – ECG for HID lamps, for outdoor lighting





Product name	GTIN (EA	AN)	W	Α	kV START	CONTROL	W	T a	T _c
PTo 35/220240	4008321	956323	39	0.201)	4.5 kVp	-	-	-25+60	75
PTo 50/220240 3DIM	4008321	956347	50	0.26 1)	4.5 kVp	DALI / StepDIM / AstroDIM	60100 %	-25+55	75
PTo 70/220240 3DIM	4008321	959355	73	0.351)	4.5 kVp	DALI / StepDIM / AstroDIM	60100 %	-25+55	75
PTo 100/220240 3DIM	4008321	956361	100	0.48 1)	4.5 kVp	DALI / StepDIM / AstroDIM	60100 %	-25+55	75
PTo 150/220240 3DIM	4008321	956385	147	0.71 1)	4.5 kVp	DALI / StepDIM / AstroDIM	60100 %	-25+55	85
PTo 250/220240 3DIM	4008321	863669	250	1.171)	4.5 kVp	DALI / StepDIM / AstroDIM	60100 %	-25+55	85
Product name	l _{max} .	[mm]	b [mm]	th [mm]	[mm]	4	No.		
PTo 35/220240	1.5	133	77	48	123	20	1		
PTo 50/220240 3DIM	1.5	133	77	48	123	20	1		
PTo 70/220240 3DIM	1.5	133	77	48	123	20	1		
PTo 100/220240 3DIM	1.5	158	94	43	148	10	1		
PTo 150/220240 3DIM	1.5	158	94	43	148	10	1		
PTo 250/220240 3DIM	1.5	170	90	60	160	10	1		
4) 44 000 1/									

1) At 230 V_{AC}

Product features

- 3DIM functionality (StepDIM/AstroDIM/DALI)
- Energy Efficiency Index EEI: A2
- Lightning protection: up to 10 kV
- Line voltage: 198...264 V
- Line frequency: 50...60 Hz
- Line harmonics according to EN 61000-3-2
- Immunity according to EN 61547
- RI suppression according to
- EN 55015 (A1:2007) up to 300 MHz
- Safety according to EN 61347-2-12
- Luminous flux factor 1 compared with CCG operation
- Not suitable for DC operation

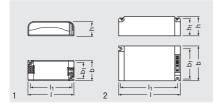
Product benefits

- Energy savings of up to 30 % (compared to CCG)
- operation) thanks to 3DIM (except PTo 35)
- High surge protection: up to 3 kV (L-N) / 4 kV (L/N-PE)
- Automatic safety shutdown of lamps in the event of a defect or at end of life (EoL)
- Excellent thermal behavior for very high limit temperatures T_c and T_a

- Suitable for luminaires of protection classes I and II
- Suitable for outdoor applications in luminaires with IP > 54



POWERTRONIC® INTELLIGENT PTi S – ECG for HID lamps, for installation in luminaires





Product name	GTIN (EAN)	W	Α	kV START	kHz ECG	Ta	T _c	max.
PTi 20/220240 S	4008321353290	20	0.11 1)	3.0 kVp	0.1000.120	-25+60	80	0.5
PTi 35/220240 S	4008321073112	39	0.19 ¹⁾	4.5 kVp	0.2000.240	-25+65	85	1.5
PTi 35/220240 S MINI	4008321955906	39	0.19 ¹⁾	3.0 kVp	0.1000.120	-25+50	80	0.5
PTi 50/220240 S	4008321955852	50	0.241)	4.5 kVp	0.2000.240	-25+60	85	1.5
PTi 70/220240 S	4008321049629	73	0.361)	4.5 kVp	0.2000.240	-25+55	85	1.5
PTi 100/220240 S	4008321926630	100	0.491)	4.5 kVp	0.165	-25+55	80	1.5
PTi 150/220240 S	4008321188090	147	0.72 1)	4.5 kVp	0.165	-25+55	85	1.5

Product name	[mm]	b [mm]	† h [mm]	I1 [mm]	b1 [mm]	4	No.	
PTi 20/220240 S	97	43	30	88	34	20	1	
PTi 35/220240 S	110	75	30	99	64	20	2	
PTi 35/220240 S MINI	97	43	30	88	34	20	1	
PTi 50/220240 S	110	75	30	99	64	20	2	
PTi 70/220240 S	110	75	30	99	64	20	2	
PTi 100/220240 S	150	85	31	139	74	20	2	
PTi 150/220240 S	150	85	31	139	74	20	2	

1) At 230 Vac

Product features

- Energy Efficiency Index EEI: A2
- Supply voltage: 220...240 V
- Line frequency: 50...60 Hz
- RI suppression according to EN 55015/CISPR 15
- Safety according to EN 61347-2-12
- Line harmonics according to EN 61000-3-2
- Immunity according to EN 61547

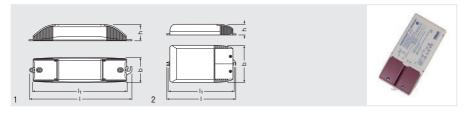
Product benefits

- Long reliable life at maximum permitted temperatures
- Compact dimensions and low weight for small luminaire designs
- Excellent thermal behavior for very high limit temperatures T_c and T_a
- Automatic safety shutdown of lamps in the event of a defect or at end of life (EoL)

- Shop lighting
- Health and fitness areas
 - (in dry, corrosion-protected place)
- Effect and accent lighting



POWERTRONIC® INTELLIGENT PTi I – ECG for HID lamps, with cable clamp



Product name	GTIN (EAN)		W	Α	kV START	kHz ECG	T _a	T _c
PTi 20/220240 I	400832140	4763	20	0.11 1)	3.0 kVp	0.1000.120	-25+60	75
PTi 35/220240 I	400832109	9488	39	0.19 ¹⁾	4.5 kVp	0.2000.240	-25+65	80
PTi 50/220240 I	400832195	5869	50	0.24 1)	4.5 kVp	0.2000.240	-25+55	80
PTi 70/220240 I	400832109	9501	73	0.36 1)	4.5 kVp	0.2000.240	-25+50	80
PTi 100/220240 I	400832192	6654	100	0.49 1)	4.5 kVp	0.165	-25+55	70
PTi 150/220240 I	400832191	5535	147	0.72 1)	4.5 kVp	0.165	-25+50	75
Product name	l _{max.} i	[mm]	b [mm]	† h [mm]	[mm]	4	Q No.	
	1.5			† h [mm]		20		
name		[mm]	[mm]	[mm]	[mm]			
name PTi 20/220240 I	1.5	[mm] 204	[mm] 50	↓ ^[mm]	[mm] 187	20	<u>No.</u> 1	
PTi 20/220240 I PTi 35/220240 I	1.5	204 171	50 83	32 32	187 163	20	1 2	
PTi 20/220240 I PTi 35/220240 I PTi 50/220240 I	1.5 1.5 1.5	204 171 171	50 83 83	32 32 32 32	187 163 163	20 20 20	1 2 2	

1) At 230 V_{AC}

Product features

- Energy Efficiency Index EEI: A2
- Supply voltage: 220...240 V
- Line frequency: 50...60 Hz
- RI suppression according to EN 55015/CISPR 15
- Safety according to EN 61347-2-12
- Line harmonics according to EN 61000-3-2
- Immunity according to EN 61547

Product benefits

- Extended terminal section enables mains looping
- Screw-down cable clamps for reliable strain relief
- Long reliable life at maximum permitted temperatures
- Automatic safety shutdown of lamps in the event of a defect or at end of life (EoL)

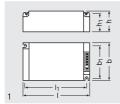
- Shop lighting
- Health and fitness areas (in dry, corrosion-protected place)
- Effect and accent lighting





POWERTRONIC® PT-FIT S -

ECG for HID lamps, for installation in luminaires





Product name	GTIN (EAI	N)	W	Α	kV START	kHz ECG	Ta	T _c	max.
PT-FIT 35/220240 S	40083213	386625	39	0.191)	4.5 kVp	0.2000.240	-15+65	85	1.5
PT-FIT 50/220240 S	40083216	348693	50	0.241)	4.5 kVp	0.2000.240	-15+60	85	1.5
PT-FIT 70/220240 S	40083213	386649	73	0.361)	4.5 kVp	0.2000.240	-15+55	85	1.5
Product name	[mm]	b [mm]	† h [mm]	[mm]	b1 [mm]		No.		
PT-FIT 35/220240 S	110	75	30	99	64	20	1		
PT-FIT 50/220240 S	110	75	30	99	64	20	1		
PT-FIT 70/220240 S	110	75	30	99	64	20	1		

1) At 230 Vac

Product features

- Energy Efficiency Index EEI: A2
- Supply voltage: 220...240 V
- Line frequency: 50...60 Hz
- RI suppression according to EN 55015/CISPR 15
- Safety according to EN 61347-2-12
- Line harmonics according to EN 61000-3-2
- Immunity according to EN 61547

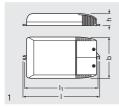
Product benefits

- Optimized cost/benefit factor
- Compact dimensions and low weight for small luminaire designs
- Automatic safety shutdown of lamps in the event of a defect or at end of life (EoL)

- Shop lighting
- Health and fitness areas (in dry, corrosion-protected place)
- Effect and accent lighting



POWERTRONIC® PT-FIT I – ECG for HID lamps, with cable clamp





Product name	GTIN (EA	N)	W	Α	kV START	KHZ ECG	Ta	T _c
PT-FIT 35/220240 I	40083213	377661	39	0.191)	4.5 kVp	0.2000.240	-15+60	75
PT-FIT 50/220240 I	40083210	348679	50	0.24 1)	4.5 kVp	0.2000.240	-15+50	75
PT-FIT 70/220240 I	40083213	377685	73	0.36 1)	4.5 kVp	0.2000.240	-15+45	75
Product name	max.	[mm]	[mm]	h [mm]	<u> 1</u> [mm]	4	No.	
PT-FIT 35/220240 I	1.5	172	83	33	163	20	1	
PT-FIT 50/220240 I	1.5	172	83	33	163	20	1	
PT-FIT 70/220240 I	1.5	172	83	33	163	20	1	

¹⁾ At 230 V_{AC}

Product features

- Energy Efficiency Index EEI: A2
- Supply voltage: 220...240 V
- Line frequency: 50...60 Hz
- RI suppression according to EN 55015/CISPR 15
- Safety according to EN 61347-2-12
- Line harmonics according to EN 61000-3-2
- Immunity according to EN 61547

Product benefits

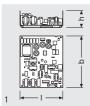
- ECG with ergonomic strain relief for correct installation in suspended ceilings
- Optimized cost/benefit factor
- Automatic safety shutdown of lamps in the event of a defect or at end of life (EoL)

- Shop lighting
- Health and fitness areas (in dry, corrosion-protected place)
- Effect and accent lighting





POWERTRONIC® GREENHOUSE PTg – ECG for horticultural lighting





Product name	GTIN (EAN)	W	Α	kV START	kHz ECG	Ta	T _c
PTg 1000/400	4052899070912	1000	2.60 1)	3.2 kVp	130	+5+35	70
Product name	max.	b [mm]	† h [mm]	4	No.		
PTg 1000/400	0.8 15	181	58	216	1		

1) At 400 V_{ac}

Product features

- Supply voltage: 400 V
- Line frequency: 50...60 Hz
- RI suppression according to EN 55015 (A1:2007) up to 300 MHz
- Safety according to EN 61347-2-12
- Line harmonics according to EN 61000-3-2
- Immunity according to EN 61547
- Not suitable for DC operation
- Instant hot restart not possible
- Board version for compact and/or thermal-sensitive luminaires

Product benefits

- Automatic safety shutdown of lamps in the event of a defect or at end of life (EoL)
- Long reliable life at maximum permitted temperatures
- VDE/VDE EMC certified system
- Very low power consumption thanks to high efficiency

Areas of application

- Greenhouse lighting





Inrush current limiter for POWERTRONIC® ECG



Product name	GTIN (EAN)	W	Ta	[mm]	b [mm]	↑ h [mm]	4
EBN-0S	4006584548019	0.6	-10+40	58	18	88	100

Product features

- Retrofit for DIN rail according to DIN EN 50022
- Operating frequency: 50...60 Hz
- Maximum continuous load: 16 A
- Limitation time: 70 ms
- Number of switching cycles: 10,000

Product benefits

- Increases maximum number of ECGs per automatic cutout by factor 2.5
- Flexible use depending on the size of the installation
- Simple installation

Areas of application

 Suitable for use in combination with all POWERTRONIC® control gears and selected OPTOTRONIC® LED drivers





HALOTRONIC®

HALOTRONIC® electronic transformers and dimmers for optimum operation of low-voltage halogen lamps

HALOTRONIC® is primarily intended for:

- Recessed ceiling luminaires with strain relief
- Display spots
- Domestic luminaires (integrated and surface-mounted furniture luminaires)

Versions

HTi DALI 105 DIM can be integrated into DALI lighting systems and are also dimmable via push-button with Touch DIM®. Daylight/motion-dependent operation is possible with the DALIeco or DALI PROFESSIONAL system. Suitable for use in emergency power installations.

For more information on DALI, see page 8.58 ff; for usable components, see section 8.

HALOTRONIC® LONG (HTL) is available in 105 W and 225 W versions for convenient separate mounting:

- 2 terminal pairs on the primary side for looping from unit to unit
- 3 large terminal pairs on the secondary side for connecting up to 3 luminaires in parallel

Featuring long lifespans with simultaneously high thermal load capacity, suitable for use in emergency power installations.

HALOTRONIC® MOUSE® HTM is available in three wattages as a compact standard unit with strain relief for shalow suspended ceilings. The electronic transformer from OSRAM – successfully used in millions of applications.

HALOTRONIC® NANO (HTN) in conjunction with miniaturized low-voltage halogen lamps is ideal for particularly tight spaces. Excellent thermal behavior despite the extremely small size.

ET-PARROT® is a cost-effective alternative to conventional transformers in the 70–105 W range.

Prescribed dimmer for HALOTRONIC®

HTL 105/230-240	L,C
HTL 225/230-240	L,C
HTM 70/230-240	L,C
HTM 105/230-240	L,C
HTM 150/230-240	L,C
HTN 75/230-240 I	C
ET-PARROT® 70/220-240 I	L,C
ET-PARROT® 105/220-240 I	L,C

with trailing-edge phase dimmer
with trailing-edge phase dimmer or leading-edge phase
dimmer for inductive loads

Dimmers for ohmic loads are not suitable.

HTi DALI 315 DIM as a trailing-edge phase dimmer enables all listed electronic transformers to be integrated into a DALI system and can alternatively be operated by push-button. Daylight/motion-dependent operation is possible with the DALIeco or DALI PROFESSIONAL system. Also suitable for highvoltage lamps and high-voltage LED lamps.

Application

- Accent lighting
- Decorative lighting
- Fovers/reception areas
- Hallways/corridors
- Stores and exhibition spaces
- Single offices and conference rooms
- Domestic areas

Comfort

- Weighing around 80 % less and taking up 40 % less space than standard transformers, it gives much greater scope for planning halogen-based lighting systems
- All devices have secure strain relief and fixing options
- Dimmable
- Electronically reversible cutout protects against short-circuits, overloads and overtemperature

Economy

- Protective lamp operation throughout the entire partial-load range for long lamp life
- No additional fusing measures required for readyto-connect device
- Approx. 60 % lower power loss compared to standard transformers
- Energy efficiency ≥ 91 % in compliance with ErP directive 2012/1194/EC

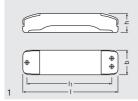
Safety

- All transformers are VDE/IMQ-tested
- Suitable for mounting on wooden surfaces
- All transformers have ♥♥
- Complies with international, European and German standards for safety and EMC



HALOTRONIC® HTi -

Dimmable electronic transformers for low-voltage halogen lamps





Product name	GTIN (EAN)	W	Α	U V	λ	kHz ECG	V_{OUT}
HTi DALI 105/230240 DIM	4008321420633	35105	0.45	176275	0.951)	40 2)	$11.6V/11.4^{3)}$
Product name	V 1	I _a	[mm]	h [mm]	4	No.	
HTi DALI 105/230240 DIM	230240 -20	0+50 170	44	34	10	1	

Product features

- DALI transformer for low-voltage halogen lamps
- Electrical isolation between the primary side and the secondary side
- Short-circuit protection, overload protection, overtemperature protection: electronically reversible
- Switching between electronic transformer and lamp not permitted
- Energy efficiency: ≥ 91 % (according to ErP regulation 2012/1194/EC)
- Device fits also for special applications where dimming below 1 % is required

Product benefits

- Very low power consumption thanks to high efficiency
- Through-wiring possible on the primary side
- Large temperature range
- Protective operation throughout the entire partialload range for long lamp life

- Effect and accent lighting
- Living rooms
- Object lighting
- Conference rooms - Restaurants
- Recessed and surface-mounted ceiling luminaires
- Shop lighting
- Event rooms
- Suitable for indoor installations.

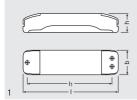




¹⁾ Minimum 2) Approximately 3) 105 W / 35 W

HALOTRONIC® PROFESSIONAL HTL -

Electronic transformers for low-voltage halogen lamps





Product name	GTIN (EAN)	W	Α	V	λ	KHZ V _{OUT}
HTL 105/230240	4008321927019	35105	0.44 1)	230240	0.952)	40^{3} $11.6 \text{ V} / 11.3^{4}$
HTL 225/230240	4008321927026	50225	0.90 1)	230240	0.952)	50 ³⁾ 11.6 V / 11.7 ⁵⁾
Product name	T _a	b [mm]	h [mm]	[mm]		No.
HTL 105/230240	-20+50 170	44	34	140	10	1
HTL 225/230240	-20+50 170	44	34	140	10	1

Effectively
 Minimum
 Approximately

Product features

- Line frequency: 50...60 Hz
- RI suppression according to EN 55015 (A1:2007)/CISPR 15
- Line harmonics according to EN 61000-3-2
- Immunity according to EN 61547
- Safety according to EN 61347
- Short-circuit protection, overload protection, overtemperature protection: electronically reversible
- Electrical isolation between the primary side and the
- secondary side - Switching between electronic transformer and lamp not permitted
- Energy efficiency: ≥ 91 % (according to ErP regulation 2012/1194/EC)

Product benefits

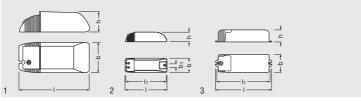
- Dimmable on the leading edge and trailing edge
- Very low power loss thanks to high efficacy
- Through-wiring possible on the primary side
- Large temperature range
- Protective operation throughout the entire partial-load range for long lamp life
- High efficiency and reliability

- Effect and accent lighting
- Living rooms
- Object lighting
- Conference rooms
- Restaurants
- Recessed and surface-mounted furniture luminaires
- Shop lighting
- Event rooms



^{4) 105} W / 35 W 5) 225 W / 50 W

HALOTRONIC® COMPACT - HTM, HTN -Electronic transformers for low-voltage halogen lamps





Product name	GTIN (EAN))	W	Α	V	λ	kHz ECG	V_{OUT}	CONTROL
HTM 70/230240	405030044	12310	2070	0.27 1)	230240	0.99	52 ³⁾	11.2 V / 11.2 ⁴⁾	Trailing- or leading- edge phase control for inductive load dimmers
HTM 105/230240	405030044	12334	35105	0.41 1)	230240	0.99	43 ³⁾	11.3 V / 11.4 ⁵⁾	Trailing- or leading- edge phase control for inductive load dimmers
HTM 150/230240	405030058	31415	50150	0.57 1)	230240	0.99	40 ³⁾	11.4 V / 11.5 ⁶⁾	Trailing- or leading- edge phase control for inductive load dimmers
HTN 75/230240 I	400832107	73037	2075	0.32 1)	230240	0.952)	50 ³⁾	11.5 V / 11.7 ⁷⁾	Trailing-edge phase control
Product name	Ta	[mm]	[mm]	↑h [mm]	b ₁ [mm]	3	No.		
HTM 70/230240	0+50	108	52	33	-	20	1		
HTM 105/230240	0+45	108	52	33	-	20	1		
HTM 150/230240	0+45	153	54	36	15	10	2		
HTN 75/230240 I	0+50	104	33	22	-	20	3		

¹⁾ Effectively 2) Minimum

Product features

- Line frequency: 50...60 Hz
- RI suppression according to EN 55015 (A1:2007)/CISPR 15
- Line harmonics according to EN 61000-3-2
- Immunity according to EN 61547
- Safety according to EN 61347
- Short-circuit protection, overload protection, overtemperature protection: electronically reversible
- Electrical isolation between the primary side and the secondary side
- Switching between electronic transformer and lamp not permitted
- Energy efficiency: ≥ 91 % (according to ErP regulation 2012/1194/EC)

Product benefits

- Dimmable on the leading edge (without HTN) and trailing edge
- Very low power loss thanks to high efficacy
- Strain relief suitable for different cable types (HTM)
- Suitable for space-critical installation thanks to compact functional design
- Extremely compact transformer for highly spacecritical installation conditions (HTN)
- Protective operation throughout the entire partialload range for long lamp life

- Effect and accent lighting
- Living rooms
- Object lighting
- Conference rooms
- Restaurants
- Recessed and surface-mounted furniture luminaires
- Shop lighting
- Event rooms

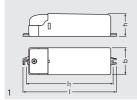




²⁾ Minimum 3) Approximately 4) 70 W / 20 W 5) 105 W / 35 W 6) 150 W / 50 W 7) 75 W / 20 W

ET-PARROT® -

Electronic transformers for low-voltage halogen lamps





Product name	GTIN (EAN)	W	Α	V	λ	kHz ECG	\mathbf{V}_{OUT}	CONTROL
ET-PARROT 70/220240 I	4008321111593	2070	0.30 1)	220240	0.952)	50 ³⁾	11.9 V / 12 ⁴⁾	Trailing- or leading- edge phase control for inductive load dimmers
ET-PARROT 105/220240 I	4008321111579	35105	0.451)	220240	0.95 ²⁾	40 ³⁾	11.9 V / 12 ⁵⁾	Trailing- or leading- edge phase control for inductive load dimmers
Product name	T _a		t h	[mm]	đ		lo.	
ET-PARROT 70/220240 I	0+45 128	38	31	119	50	1		
ET-PARROT 105/220240 I	0+40 128	38	31	119	50	1		

- 1) Effectively 2) Minimum

- 3) Approximately 4) 70 W / 20 W 5) 105 W / 35 W

Product features

- Line frequency: 50...60 Hz
- RI suppression according to
- EN 55015 (A1:2007)/CISPR 15
- Line harmonics according to EN 61000-3-2
- Immunity according to EN 61547
- Energy efficiency: ≥ 91 % (according to ErP regulation 2012/1194/EC)
- Safety according to EN 61347
- Short-circuit protection, overload protection, overtemperature protection: electronically reversible
- Electrical isolation between the primary side and the secondary side
- Switching between electronic transformer and lamp not permitted

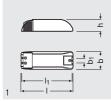
Product benefits

- Dimmable on the leading edge and trailing edge
- Very low power loss thanks to high efficacy
- Protective operation throughout the entire partialload range for long lamp life

- Effect and accent lighting
- Living rooms
- Object lighting
- Conference rooms
- Restaurants
- Recessed and surface-mounted furniture luminaires
- Shop lighting
- Event rooms



HALOTRONIC® -**Dimmer modules**





Product name	GTIN (EAN)	W	V	NTROL	T a	I [mm]
HTi DALI 315 DIM	4008321957344	20315 1)	220240 DA	ALI / Touch DIM	0+45	153
Product name	b h [mm]	Hz	W	4	No.	
HTi DALI 315 DIM	54 36	50	0.1100 %	25	1	

Product features

- DALI trailing-edge phase dimmer
- Dimming of high-voltage halogen and incandescent
- Dimming of many common dimmable line-voltage LED lamps
- Dimming of electronic transformers
- Standby power consumption: < 0.5 W
- DALI/Touch DIM® control signal
- Short-circuit protection, overload protection, overtemperature protection: electronically reversible
- RI suppression according to EN 55015 (A1:2007)
- Line harmonics according to EN 61000-3-2
- Safety according to EN 61347
- Immunity according to EN 61547
- Device fits also for special applications where dimming below 1 % is required

Equipment / Accessories

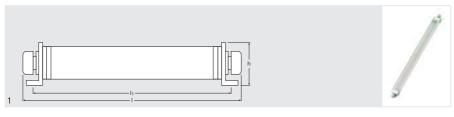
- Suitable for all OSRAM HALOTRONIC® and ET-PARROT® ECGs
- Suitable for all dimmable OSRAM line-voltage LED lamps





^{1) 3...200} VA LED lamp power 2) Depends on the lamp type (please see www.osram.com/dim)

ECG mountings - protection housings



Product name	GTIN (EAN)		T _a	[mm]	b [mm]
OUT KIT 21 S	4008321159571		-25+50	455	38
Product name	↑ h [mm]	3	4	No.	
OUT KIT 21 S	28	120	20	1	

"Protection housings for electronic control gears for applications with higher humidity"

Today, electronic control gears for fluorescent lamps play a very important role in indoor lighting. In order to make full use of the benefits of ECG operation (energy savings and low maintenance costs) in outdoor applications, the high-quality ECGs have to be protected against moisture. Therefore, a special housing is required.

Product features

- Type of protection: IP67

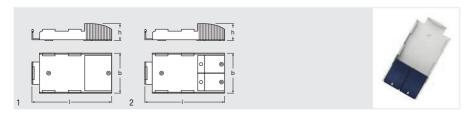
Product benefits

- Self-heating: only 5 °C higher than an open ECG

- Outdoor applications in which higher protection against moisture is needed for ECGs
- Suitable as additional measure if luminaire does not offer IP67 protection
- Suitable for outdoor installations



ECG mountings - cable clamps



Product name	GTIN (EAN)		[mm]	
CABLE CLAMP K2	4008321190727		147	71
CABLE CLAMP QT-K3	4008321190741		168	84
Product name	† h [mm]	4	No.	
CABLE CLAMP K2	33	10	1	
CABLE CLAMP QT-K3	37	10	2	

Product features

 Suitable for various cable types with outer diameter of min. 7 mm to max. 11 mm

Product benefits

 Separate installations thanks to optional cable clamp for K2 and K3 casings

Areas of application

Suitable for indoor installations



HE 14 W

Lamp	lp	ECG type	EAN	LxWxH	System wattage in W	Lamp lumi- nous flux
HE 14 W	1	QTi DALI 1x14/24 DIM	4050300870380	360x30x21	15.4	1x1200
HE 14 W	2	QTi DALI 2x14/24 DIM	4050300870861	423x30x21	30.6	2x1200
HE 14 W	3	QTi DALI 3x14/24 DIM	4008321069955	360x40x21	45.3	3x1200
HE 14 W	4	QTi DALI 4x14/24 DIM	4008321070036	360x40x21	60.4	4x1200
HE 14 W	1	QTi 1x14/24 DIM	4050300870922	360x30x21	15.4	1x1200
HE 14 W	2	QTi 2x14/24 DIM	4050300870946	423x30x21	30.6	2x1200
HE 14 W	3	QTi 3x14/24 DIM	4008321069719	360x40x21	45.3	3x1200
HE 14 W	4	QTi 4x14/24 DIM	4008321069993	360x40x21	60.4	4x1200
HE 14 W	1	QTi 1x14/24/21/39 GII	4008321383334	360x30x21	16	1x1200
HE 14 W	1	QTi 1x28/54/35/49 GII	4008321383358	360x30x21	16	1x1275
HE 14 W	1	QTi 1x35/49/80 GII	4008321383372	360x30x21	16	1x1275
HE 14 W	2	QTi 2x14/24/21/39 GII	4008321383396	360x30x21	31	2x1200
HE 14 W	2	QTi 2x28/54/35/49 GII	4008321383419	360x30x21	32	2x1275
HE 14 W	2	QTi 2x35/49/80 GII	4008321658951	424x30x21	34	2x1250
HE 14 W	1	QTP5 1x14-35	4008321329035	280x30x21	16	1x1200
HE 14 W	2	QTP5 2x14-35	4008321329073	360x30x21	30	2x1200
HE 14 W	3	QTP5 3x14, (4x14)	4008321484598	280x40x21	48	3x1200
HE 14 W	4	QTP5 (3x14), 4x14	4008321484598	280x40x21	63	4x1200
HE 14 W	1	QT-FIT 5 1x14-35	4008321971234	280x30x21	16	1x1200
HE 14 W	2	QT-FIT 5 2x14-35	4008321971258	280x30x21	32	2x1200
HE 14 W	4	QT-FIT 5 3x14, 4x14	4052899927049	280x40x21	63	4x1200
HE 14 W	1	QTz5 1x14	4052899019225	275x20x21	15	1x1150
HE 14 W	2	QTz5 2x14	4052899019164	275x33x21	32	2x1200
HE 14 W	3	QTz5 3x14	4052899019447	275x33x21	49	3x1200
HE 14 W	1	QT-EC0 1x4-16/220-240 S	4050300638584	80x40x22	15	1x1150
HE 14 W	1	QT-EC0 1x4-16/220-240 L	4050300660370	150x22x22	15	1x1150

HE 14 W SLS

Lamp	lp	ECG type	EAN	LxWxH	System wattage in W	Lamp lumi- nous flux
HE 14 W SLS	1	QTi DALI 1x14/24 DIM	4050300870380	360x30x21	15.4	1x1200
HE 14 W SLS	2	QTi DALI 2x14/24 DIM	4050300870861	423x30x21	30.6	2x1200
HE 14 W SLS	1	QTi 1x14/24 DIM	4050300870922	360x30x21	15.4	1x1200
HE 14 W SLS	2	QTi 2x14/24 DIM	4050300870946	423x30x21	30.6	2x1200
HE 14 W SLS	1	QTi 1x14/24/21/39 GII	4008321383334	360x30x21	16	1x1200
HE 14 W SLS	2	QTi 2x14/24/21/39 GII	4008321383396	360x30x21	31	2x1200



HE 21 W

Lamp	lp	ECG type	EAN	LxWxH	System wattage in W	Lamp lumi- nous flux
HE 21 W	1	QTi DALI 1x21/39 DIM	4050300870366	360x30x21	23.1	1x1900
HE 21 W	2	QTi DALI 2x21/39 DIM	4050300870489	423x30x21	45	2x1900
HE 21 W	1	QTi 1x21/39 DIM	4050300870564	360x30x21	23.1	1x1900
HE 21 W	2	QTi 2x21/39 DIM	4050300870694	423x30x21	45	2x1900
HE 21 W	1	QTi 1x14/24/21/39 GII	4008321383334	360x30x21	24	1x1900
HE 21 W	1	QTi 1x28/54/35/49 GII	4008321383358	360x30x21	24	1x1900
HE 21 W	1	QTi 1x35/49/80 GII	4008321383372	360x30x21	25	1x1900
HE 21 W	2	QTi 2x14/24/21/39 GII	4008321383396	360x30x21	45	2x1900
HE 21 W	2	QTi 2x28/54/35/49 GII	4008321383419	360x30x21	45	2x1900
HE 21 W	2	QTi 2x35/49/80 GII	4008321658951	424x30x21	49	2x2000
HE 21 W	1	QTP5 1x14-35	4008321329035	280x30x21	24	1x1900
HE 21 W	2	QTP5 2x14-35	4008321329073	360x30x21	45	2x1900
HE 21 W	1	QT-FIT 5 1x14-35	4052899927025	280x30x21	23	1x1900
HE 21 W	2	QT-FIT 5 2x14-35	4008321971258	280x30x21	46	2x1900
HE 21 W	1	QTz5 1x21	4052899019126	275x20x21	23	1x1800
HE 21 W	1	QT-EC0 1x18-21/220-240 S	4050300794907	80x40x22	23	1x1800

HE 21 W SLS

Lamp	lp	ECG type	EAN	LxWxH	System wattage in W	Lamp lumi- nous flux
HE 21 W SLS	1	QTi DALI 1x21/39 DIM	4050300870366	360x30x21	23.1	1x1900
HE 21 W SLS	2	QTi DALI 2x21/39 DIM	4050300870489	423x30x21	45	2x1900
HE 21 W SLS	1	QTi 1x21/39 DIM	4050300870564	360x30x21	23.1	1x1900
HE 21 W SLS	2	QTi 2x21/39 DIM	4050300870694	423x30x21	45	2x1900
HE 21 W SLS	1	QTi 1x14/24/21/39 GII	4008321383334	360x30x21	24	1x1900
HE 21 W SLS	2	QTi 2x14/24/21/39 GII	4008321383396	360x30x21	45	2x1900

HE 28 W

Lamp	lp	ECG type	EAN	LxWxH	System wattage in W	Lamp lumi- nous flux
HE 28 W	1	QTi DALI 1x28/54 DIM	4050300870809	360x30x21	30.1	1x2600
HE 28 W	2	QTi DALI 2x28/54 DIM	4050300870502	423x30x21	60.2	2x2600
HE 28 W	1	QTi 1x28/54 DIM	4050300870588	360x30x21	30.1	1x2600
HE 28 W	2	QTi 2x28/54 DIM	4050300870717	423x30x21	60.2	2x2600
HE 28 W	1	QT 1x28 DIM	4008321640390	360x30x21	30.8	1x2600
HE 28 W	2	QT 2x28 DIM	4008321640499	423x30x21	59.8	2x2600
HE 28 W	1	QTi 1x14/24/21/39 GII	4008321383334	360x30x21	33	1x2700
HE 28 W	1	QTi 1x28/54/35/49 GII	4008321383358	360x30x21	32	1x2600
HE 28 W	1	QTi 1x35/49/80 GII	4008321383372	360x30x21	33	1x2700
HE 28 W	2	QTi 2x14/24/21/39 GII	4008321383396	360x30x21	63	2x2650
HE 28 W	2	QTi 2x28/54/35/49 GII	4008321383419	360x30x21	61	2x2600
HE 28 W	2	QTi 2x35/49/80 GII	4008321658951	424x30x21	63	2x2650
HE 28 W	1	QTP5 1x14-35	4008321329035	280x30x21	31	1x2600
HE 28 W	2	QTP5 2x14-35	4008321329073	360x30x21	60	2x2600
HE 28 W	1	QT-FIT 5 1x14-35	4008321971234	280x30x21	31	1x2600
HE 28 W	2	QT-FIT 5 2x14-35	4052899927032	280x30x21	63	2x2600
HE 28 W	1	QTz5 1x28	4052899019263	275x20x21	31	1x2600
HE 28 W	2	QTz5 2x28	4052899019188	275x33x21	63	2x2600



HE 28 W SLS

Lamp	lp	ECG type	EAN	LxWxH	System wattage in W	Lamp lumi- nous flux
HE 28 W SLS	1	QTi DALI 1x28/54 DIM	4050300870809	360x30x21	30.1	1x2600
HE 28 W SLS	2	QTi DALI 2x28/54 DIM	4050300870502	423x30x21	60.2	2x2600
HE 28 W SLS	1	QT 1x28 DIM	4008321640390	360x30x21	30.8	1x2600
HE 28 W SLS	2	QT 2x28 DIM	4008321640499	423x30x21	59.8	2x2600
HE 28 W SLS	1	QTi 1x28/54 DIM	4050300870588	360x30x21	30.1	1x2600
HE 28 W SLS	1	QTi 1x28/54/35/49 GII	4008321383358	360x30x21	32	1x2600
HE 28 W SLS	2	QTi 2x28/54/35/49 GII	4008321383419	360x30x21	61	2x2600

HE 35 W

Lamp	lp	ECG type	EAN	LxWxH	System wattage in W	Lamp lumi- nous flux
HE 35 W	1	QTi DALI 1x35/49/80 DIM	4050300870342	360x30x21	37.8	1x3300
HE 35 W	2	QTi DALI 2x35/49 DIM	4050300870465	423x30x21	74.5	2x3300
HE 35 W	2	QTi DALI 2x35/49/80 DIM	4050300870441	423x30x21	74	2x3300
HE 35 W	1	QTi 1x35/49/80 DIM	4050300870540	360x30x21	37.8	1x3300
HE 35 W	2	QTi 2x35/49 DIM	4050300870670	423x30x21	74.5	2x3300
HE 35 W	2	QTi 2x35/49/80 DIM	4050300870984	423x30x21	74	2x3300
HE 35 W	1	QT 1x35 DIM	4008321640376	360x30x21	38.6	1x3300
HE 35 W	2	QT 2x35 DIM	4008321640475	423x30x21	77.3	2x3150
HE 35 W	1	QTi 1x14/24/21/39 GII	4008321383334	360x30x21	39	1x3300
HE 35 W	1	QTi 1x28/54/35/49 GII	4008321383358	360x30x21	38	1x3300
HE 35 W	1	QTi 1x35/49/80 GII	4008321383372	360x30x21	38	1x3300
HE 35 W	2	QTi 2x14/24/21/39 GII	4008321383396	360x30x21	76	2x3300
HE 35 W	2	QTi 2x28/54/35/49 GII	4008321383419	360x30x21	76	2x3300
HE 35 W	2	QTi 2x35/49/80 GII	4008321658951	424x30x21	77	2x3400
HE 35 W	1	QTP5 1x14-35	4008321329035	280x30x21	38	1x3300
HE 35 W	2	QTP5 2x14-35	4008321329073	360x30x21	75	2x3300
HE 35 W	1	QT-FIT 5 1x14-35	4052899927025	280x30x21	38	1x3320
HE 35 W	2	QT-FIT 5 2x14-35	4008321971258	280x30x21	78	2x3300

HE 13 W ES

Lamp	lp	ECG type	EAN	LxWxH	System wattage in W	Lamp lumi- nous flux
HE 13 W ES	1	QTi 1x14/24/21/39 GII	4008321383334	360x30x21	15	1x1150
HE 13 W ES	1	QTi 1x28/54/35/49 GII	4008321383358	360x30x21	15	1x1150
HE 13 W ES	1	QTi 1x35/49/80 GII	4008321383372	360x30x21	15	1x1150
HE 13 W ES	2	QTi 2x14/24/21/39 GII	4008321383396	360x30x21	29	2x1150
HE 13 W ES	2	QTi 2x28/54/35/49 GII	4008321383419	360x30x21	29	2x1150
HE 13 W ES	2	QTi 2x35/49/80 GII	4008321658951	424x30x21	30	2x1150
HE 13 W ES	1	QTP5 1x14-35	4008321329035	280x30x21	15	1x1150
HE 13 W ES	2	QTP5 2x14-35	4008321329073	360x30x21	28	2x1350
HE 13 W ES	1	QT-FIT 5 1x14-35	4008321971234	280x30x21	15	1x1150
HE 13 W ES	2	QT-FIT 5 2x14-35	4008321971258	280x30x21	29	2x1150
HE 13 W ES	3	QT-FIT 5 3x14, 4x14	4052899927049	280x40x21	43	3x1150
HE 13 W ES	4	QT-FIT 5 3x14, 4x14	4052899927049	280x40x21	55	4x1150



HE 19 W ES

Lamp	lp	ECG type	EAN	LxWxH	System wattage in W	Lamp lumi- nous flux
HE 19 W ES	1	QTi 1x14/24/21/39 GII	4008321383334	360x30x21	22	1x1800
HE 19 W ES	1	QTi 1x28/54/35/49 GII	4008321383358	360x30x21	22	1x1800
HE 19 W ES	1	QTi 1x35/49/80 GII	4008321383372	360x30x21	22	1x1800
HE 19 W ES	2	QTi 2x14/24/21/39 GII	4008321383396	360x30x21	42	2x1800
HE 19 W ES	2	QTi 2x28/54/35/49 GII	4008321383419	360x30x21	42	2x1800
HE 19 W ES	2	QTi 2x35/49/80 GII	4008321658951	424x30x21	43	2x1800
HE 19 W ES	1	QTP5 1x14-35	4008321329035	280x30x21	22	1x1800
HE 19 W ES	2	QTP5 2x14-35	4008321329073	360x30x21	42	2x1800
HE 19 W ES	1	QT-FIT 5 1x14-35	4052899927025	280x30x21	21	1x1800
HE 19 W ES	2	QT-FIT 5 2x14-35	4008321971258	280x30x21	43	2x1800

HE 25 W ES

Lamp	lp	ECG type	EAN	LxWxH	System wattage in W	Lamp lumi- nous flux
HE 25 W ES	1	QT 1x28 DIM	4008321640390	360x30x21	30.8	1x2500
HE 25 W ES	2	QT 2x28 DIM	4008321640499	423x30x21	59.8	2x2500
HE 25 W ES	1	QTi 1x14/24/21/39 GII	4008321383334	360x30x21	29	1x2500
HE 25 W ES	1	QTi 1x28/54/35/49 GII	4008321383358	360x30x21	29	1x2500
HE 25 W ES	2	QTi 2x14/24/21/39 GII	4008321383396	360x30x21	56	2x2500
HE 25 W ES	2	QTi 2x35/49/80 GII	4008321658951	424x30x21	57	2x2500
HE 25 W ES	1	QTP5 1x14-35	4008321329035	280x30x21	27	1x2450
HE 25 W ES	2	QTP5 2x14-35	4008321329073	360x30x21	54	2x2450
HE 25 W ES	1	QT-FIT 5 1x14-35	4008321971234	280x30x21	28	1x2450
HE 25 W ES	2	QT-FIT 5 2x14-35	4052899927032	280x30x21	56	2x2450

HE 32 W ES

Lamp	lp	ECG type	EAN	LxWxH	System wattage in W	Lamp lumi- nous flux
HE 32 W ES	1	QT 1x35 DIM	4008321640376	360x30x21	38.6	1x3150
HE 32 W ES	2	QT 2x35 DIM	4008321640475	423x30x21	77.3	2x3150
HE 32 W ES	1	QTi 1x14/24/21/39 GII	4008321383334	360x30x21	36	1x3150
HE 32 W ES	1	QTi 1x28/54/35/49 GII	4008321383358	360x30x21	36	1x3150
HE 32 W ES	1	QTi 1x35/49/80 GII	4008321383372	360x30x21	36	1x3150
HE 32 W ES	2	QTi 2x14/24/21/39 GII	4008321383396	360x30x21	68	2x3150
HE 32 W ES	2	QTi 2x28/54/35/49 GII	4008321383419	360x30x21	68	2x3150
HE 32 W ES	2	QTi 2x35/49/80 GII	4008321658951	424x30x21	70	2x3150
HE 32 W ES	1	QTP5 1x14-35	4008321329035	280x30x21	34	1x3100
HE 32 W ES	2	QTP5 2x14-35	4008321329073	360x30x21	68	2x3100
HE 32 W ES	1	QT-FIT 5 1x14-35	4008321971234	280x30x21	35	1x3100
HE 32 W ES	2	QT-FIT 5 2x14-35	4008321971258	280x30x21	71	2x3100



HE 35 W XT

Lamp	lp	ECG type	EAN	LxWxH	System wattage in W	Lamp lumi- nous flux
HE 35 W XT	1	QTi DALI 1x35/49/80 DIM	4050300870342	360x30x21	37.8	1x3300
HE 35 W XT	2	QTi DALI 2x35/49 DIM	4050300870465	423x30x21	74.5	2x3300
HE 35 W XT	2	QTi DALI 2x35/49/80 DIM	4050300870441	423x30x21	74	2x3300
HE 35 W XT	1	QTi 1x35/49/80 DIM	4050300870540	360x30x21	37.8	1x3300
HE 35 W XT	2	QTi 2x35/49 DIM	4050300870670	423x30x21	74.5	2x3300
HE 35 W XT	2	QTi 2x35/49/80 DIM	4050300870984	423x30x21	74	2x3300
HE 35 W XT	1	QTi 1x14/24/21/39 GII	4008321383334	360x30x21	39	1x3300
HE 35 W XT	1	QTi 1x28/54/35/49 GII	4008321383358	360x30x21	38	1x3300
HE 35 W XT	1	QTi 1x35/49/80 GII	4008321383372	360x30x21	38	1x3300
HE 35 W XT	2	QTi 2x14/24/21/39 GII	4008321383396	360x30x21	76	2x3300
HE 35 W XT	2	QTi 2x28/54/35/49 GII	4008321383419	360x30x21	76	2x3300
HE 35 W XT	2	QTi 2x35/49/80 GII	4008321658951	424x30x21	77	2x3400
HE 35 W XT	1	QTP5 1x14-35	4008321329035	280x30x21	38	1x3300
HE 35 W XT	2	QTP5 2x14-35	4008321329073	360x30x21	75	2x3300
HE 35 W XT	1	QT-FIT 5 1x14-35	4008321971234	280x30x21	38	1x3320
HE 35 W XT	2	QT-FIT 5 2x14-35	4052899927032	280x30x21	78	2x3300

HO 24 W

Lamp	lp	ECG type	EAN	LxWxH	System wattage in W	Lamp lumi- nous flux
H0 24 W	1	QTi DALI 1x14/24 DIM	4050300870380	360x30x21	25.3	1x1750
H0 24 W	2	QTi DALI 2x14/24 DIM	4050300870861	423x30x21	49.3	2x1750
H0 24 W	3	QTi DALI 3x14/24 DIM	4008321069955	360x40x21	73.4	3x1750
H0 24 W	4	QTi DALI 4x14/24 DIM	4008321070036	360x40x21	97.6	4x1750
H0 24 W	1	QTi 1x14/24 DIM	4050300870922	360x30x21	26	1x1750
H0 24 W	2	QTi 2x14/24 DIM	4050300870946	423x30x21	50	2x1750
H0 24 W	3	QTi 3x14/24 DIM	4008321069719	360x40x21	74	3x1750
H0 24 W	4	QTi 4x14/24 DIM	4008321069993	360x40x21	98	4x1750
H0 24 W	1	QTi 1x14/24/21/39 GII	4008321383334	360x30x21	26	1x1750
H0 24 W	2	QTi 2x14/24/21/39 GII	4008321383396	360x30x21	50	2x1750
H0 24 W	1	QTP5 1x24-39	4008321329110	280x30x21	26	1x1750
H0 24 W	2	QTP5 2x24-39	4008321329417	360x30x21	49	2x1750
H0 24 W	1	QTP-OPTIMAL 1x18-40	4008321873743	280x30x21	28	1x1750
H0 24 W	2	QTP-OPTIMAL 2x18-40	4008321873767	360x30x21	52	2x1750
H0 24 W	1	QT-FIT 5/8 1x18-39	4052899141704	280x30x21	28	1x1750
H0 24 W	2	QT-FIT 5/8 2x18-39	4052899927018	280x30x21	53	2x1750
H0 24 W	1	QTP-M 1x26-42	4008321329134	103x67x31	25	1x1750
H0 24 W	2	QTP-M 2x26-32	4008321329158	123x79x33	49	2x1750
H0 24 W	2	QT-M 2x26-42/220-240 S	4008321110022	123x79x33	54	2x1750
H0 24 W	1	QT-EC0 1x18-24/220-240 S	4050300638560	80x40x22	20	1x1600
H0 24 W	1	QT-EC0 1x18-24/220-240 L	4050300660417	150x22x22	20	1x1600

HO 24 W SLS

Lamp	lp	ECG type	EAN	LxWxH	System wattage in W	Lamp lumi- nous flux
H0 24 W SLS	1	QTi 1x14/24/21/39 GII	4008321383334	360x30x21	26	1x1750
H0 24 W SLS	2	QTi 2x14/24/21/39 GII	4008321383396	360x30x21	50	2x1750



HO 24 W CONSTANT

Lamp	lp	ECG type	EAN	LxWxH	System wattage in W	Lamp lumi- nous flux
HO 24 W CONSTANT	1	QTi DALI 1x14/24 DIM	4050300870380	360x30x21	25.3	1x1900
HO 24 W CONSTANT	2	QTi DALI 2x14/24 DIM	4050300870861	423x30x21	49.3	2x1900
HO 24 W CONSTANT	3	QTi DALI 3x14/24 DIM	4008321069955	360x40x21	73.4	3x1900
HO 24 W CONSTANT	4	QTi DALI 4x14/24 DIM	4008321070036	360x40x21	97.6	4x1900
HO 24 W CONSTANT	1	QTi 1x14/24 DIM	4050300870922	360x30x21	26	1x1900
HO 24 W CONSTANT	2	QTi 2x14/24 DIM	4050300870946	423x30x21	50	2x1900
HO 24 W CONSTANT	3	QTi 3x14/24 DIM	4008321069719	360x40x21	74	3x1900
HO 24 W CONSTANT	4	QTi 4x14/24 DIM	4008321069993	360x40x21	98	4x1900
HO 24 W CONSTANT	1	QTi 1x14/24/21/39 GII	4008321383334	360x30x21	26	1x1900
HO 24 W CONSTANT	2	QTi 2x14/24/21/39 GII	4008321383396	360x30x21	50	2x1900
HO 24 W CONSTANT	1	QTP5 1x24-39	4008321329110	280x30x21	26	1x1900
HO 24 W CONSTANT	2	QTP5 2x24-39	4008321329417	360x30x21	49	2x1900
HO 24 W CONSTANT	1	QTP-0PTIMAL 1x18-40	4008321873743	280x30x21	28	1x1900
HO 24 W CONSTANT	2	QTP-0PTIMAL 2x18-40	4008321873767	360x30x21	52	2x1900
HO 24 W CONSTANT	1	QT-FIT 5/8 1x18-39	4008321873927	280x30x21	28	1x1900
HO 24 W CONSTANT	2	QT-FIT 5/8 2x18-39	4008321873903	280x30x21	53	2x1900
HO 24 W CONSTANT	1	QTP-M 1x26-42	4008321329134	103x67x31	25	1x1900
HO 24 W CONSTANT	2	QTP-M 2x26-32	4008321329158	123x79x33	49	2x1900
HO 24 W CONSTANT	2	QT-M 2x26-42/220-240 S	4008321110022	123x79x33	54	2x1900

HO 39 W

Lamp	lp	ECG type	EAN	LxWxH	System wattage in W	Lamp lumi- nous flux
H0 39 W	1	QTi DALI 1x21/39 DIM	4050300870366	360x30x21	41.8	1x3100
H0 39 W	2	QTi DALI 2x21/39 DIM	4050300870489	423x30x21	82	2x3100
HO 39 W	1	QTi 1x21/39 DIM	4050300870564	360x30x21	41.8	1x3100
H0 39 W	2	QTi 2x21/39 DIM	4050300870694	423x30x21	82	2x3100
H0 39 W	1	QTi 1x14/24/21/39 GII	4008321383334	360x30x21	41	1x3100
H0 39 W	2	QTi 2x14/24/21/39 GII	4008321383396	360x30x21	81	2x3100
H0 39 W	1	QTP-0PTIMAL 1x18-40	4008321873743	280x30x21	41	1x3100
H0 39 W	2	QTP-0PTIMAL 2x18-40	4008321873767	360x30x21	88	2x3100
H0 39 W	1	QT-FIT 5/8 1x18-39	4052899141704	280x30x21	42	1x3100
H0 39 W	2	QT-FIT 5/8 2x18-39	4008321873903	280x30x21	80	2x3100
H0 39 W	1	QTP-M 1x26-42	4008321329134	103x67x31	41	1x3100

HO 39 W SLS

Lamp	lp	ECG type	EAN	LxWxH	System wattage in W	Lamp lumi- nous flux
H0 39 W SLS	1	QTi DALI 1x21/39 DIM	4050300870366	360x30x21	40.8	1x3100
H0 39 W SLS	2	QTi DALI 2x21/39 DIM	4050300870489	423x30x21	82	2x3100
H0 39 W SLS	1	QTi 1x21/39 DIM	4050300870564	360x30x21	40.8	1x3100
H0 39 W SLS	2	QTi 2x21/39 DIM	4050300870694	423x30x21	80	2x3100
H0 39 W SLS	1	QTi 1x14/24/21/39 GII	4008321383334	360x30x21	41	1x3100
H0 39 W SLS	2	QTi 2x14/24/21/39 GII	4008321383396	360x30x21	81	2x3100



HO 39 W CONSTANT

Lamp	lp	ECG type	EAN	LxWxH	System wattage in W	Lamp lumi- nous flux
HO 39 W CONSTANT	1	QTi DALI 1x21/39 DIM	4050300870366	360x30x21	41.8	1x3400
HO 39 W CONSTANT	2	QTi DALI 2x21/39 DIM	4050300870489	423x30x21	82	2x3400
HO 39 W CONSTANT	1	QTi 1x21/39 DIM	4050300870564	360x30x21	41.8	1x3400
HO 39 W CONSTANT	2	QTi 2x21/39 DIM	4050300870694	423x30x21	82	2x3400
HO 39 W CONSTANT	1	QTi 1x14/24/21/39 GII	4008321383334	360x30x21	41	1x3300
HO 39 W CONSTANT	2	QTi 2x14/24/21/39 GII	4008321383396	360x30x21	81	2x3400
HO 39 W CONSTANT	1	QTP5 1x24-39	4008321329110	280x30x21	41	1x3300
HO 39 W CONSTANT	2	QTP5 2x24-39	4008321329417	360x30x21	82	2x3400
HO 39 W CONSTANT	1	QTP-OPTIMAL 1x18-40	4008321873743	280x30x21	41	1x3400
HO 39 W CONSTANT	2	QTP-0PTIMAL 2x18-40	4008321873767	360x30x21	88	2x3400
HO 39 W CONSTANT	1	QT-FIT 5/8 1x18-39	4008321873927	280x30x21	42	1x3400
HO 39 W CONSTANT	2	QT-FIT 5/8 2x18-39	4052899927018	280x30x21	80	2x3400
HO 39 W CONSTANT	1	QTP-M 1x26-42	4008321329134	103x67x31	41	1x3300

HO 49 W

Lamp	lp	ECG type	EAN	LxWxH	System wattage in W	Lamp lumi- nous flux
HO 49 W	1	QTi DALI 1x35/49/80 DIM	4050300870342	360x30x21	53.4	1x4300
HO 49 W	2	QTi DALI 2x35/49 DIM	4050300870465	423x30x21	103.6	2x4300
HO 49 W	2	QTi DALI 2x35/49/80 DIM	4050300870441	423x30x21	101	2x4300
HO 49 W	1	QTi 1x35/49/80 DIM	4050300870540	360x30x21	53.4	1x4300
HO 49 W	1	QT 1x49 DIM	4008321640352	360x30x21	52.3	1x4300
HO 49 W	2	QTi 2x35/49 DIM	4050300870670	423x30x21	103.6	2x4300
HO 49 W	2	QTi 2x35/49/80 DIM	4050300870984	423x30x21	103	2x4300
H0 49 W	2	QT 2x49 DIM	4008321640451	423x30x21	103.9	2x4300
HO 49 W	1	QTi 1x28/54/35/49 GII	4008321383358	360x30x21	53	1x4300
HO 49 W	1	QTi 1x35/49/80 GII	4008321383372	360x30x21	53	1x4300
H0 49 W	2	QTi 2x28/54/35/49 GII	4008321383419	360x30x21	105	2x4300
H0 49 W	2	QTi 2x35/49/80 GII	4008321658951	424x30x21	105	2x4300
HO 49 W	1	QTP5 1x49	4008321329370	280x30x21	53	1x4300
HO 49 W	2	QTP5 2x49	4008321329431	360x30x21	106	2x4300
H0 49 W	1	QTP5 1x49	4008321329370	280x30x21	53	1x4300
H0 49 W	2	QTP5 2x49	4008321329431	360x30x21	106	2x4300
H0 49 W	1	QT-FIT 5 1x49	4008321832139	280x30x21	54	1x4300
H0 49 W	2	QT-FIT 5 2x49	4052899927070	280x30x21	106	2x4300

HO 49 W CONSTANT

Lamp	lp	ECG type	EAN	LxWxH	System wattage in W	Lamp lumi- nous flux
HO 49 W CONSTANT	1	QTi DALI 1x35/49/80 DIM	4050300870342	360x30x21	53.4	1x4450
HO 49 W CONSTANT	2	QTi DALI 2x35/49 DIM	4050300870465	423x30x21	103.6	2x4450
HO 49 W CONSTANT	2	QTi DALI 2x35/49/80 DIM	4050300870441	423x30x21	101	2x4450
HO 49 W CONSTANT	1	QTi 1x35/49/80 DIM	4050300870540	360x30x21	53.4	1x4450
HO 49 W CONSTANT	2	QTi 2x35/49 DIM	4050300870670	423x30x21	103.6	2x4450
HO 49 W CONSTANT	2	QTi 2x35/49/80 DIM	4050300870984	423x30x21	103	2x4450
HO 49 W CONSTANT	1	QT 1x49 DIM	4008321640352	360x30x21	52.3	1x4300
HO 49 W CONSTANT	2	QT 2x49 DIM	4008321640451	423x30x21	103.9	2x4300
HO 49 W CONSTANT	1	QTi 1x28/54/35/49 GII	4008321383358	360x30x21	53	1x4450
HO 49 W CONSTANT	1	QTi 1x35/49/80 GII	4008321383372	360x30x21	53	1x4450
HO 49 W CONSTANT	2	QTi 2x28/54/35/49 GII	4008321383419	360x30x21	105	2x4450
HO 49 W CONSTANT	2	QTi 2x35/49/80 GII	4008321658951	424x30x21	105	2x4450
HO 49 W CONSTANT	1	QTP5 1x49	4008321329370	280x30x21	53	1x4450
HO 49 W CONSTANT	2	QTP5 2x49	4008321329431	360x30x21	106	2x4450



HO 49 W XT

Lamp	lp	ECG type	EAN	LxWxH	System wattage in W	Lamp lumi- nous flux
H0 49 W XT	1	QT 1x49 DIM	4008321640352	360x30x21	52.3	1x4300
H0 49 W XT	2	QT 2x49 DIM	4008321640451	423x30x21	103.9	2x4300

HO 54 W

Lamp	lp	ECG type	EAN	LxWxH	System wattage in W	Lamp lumi- nous flux
H0 54 W	1	QTi DALI 1x28/54 DIM	4050300870809	360x30x21	58.8	1x4450
H0 54 W	2	QTi DALI 2x28/54 DIM	4050300870502	423x30x21	115	2x4450
H0 54 W	1	QTi 1x28/54 DIM	4050300870588	360x30x21	58.8	1x4450
H0 54 W	2	QTi 2x28/54 DIM	4050300870717	423x30x21	115	2x4450
H0 54 W	1	QT 1x54 DIM	4008321640338	360x30x21	58.1	1x4450
H0 54 W	2	QT 2x54 DIM	4008321640437	423x30x21	115.9	2x4450
H0 54 W	1	QTi 1x28/54/35/49 GII	4008321383358	360x30x21	58	1x4450
H0 54 W	2	QTi 2x28/54/35/49 GII	4008321383419	360x30x21	115	2x4450
H0 54 W	1	QTP5 1x54	4008321329394	280x30x21	59	1x4450
H0 54 W	2	QTP5 2x54	4008321329097	360x30x21	115	2x4450
H0 54 W	1	QTP-OPTIMAL 1x54-58	4008321873729	280x30x21	54	1x4450
H0 54 W	2	QTP-0PTIMAL 2x54-58	4008321880253	360x30x21	120	2x4450
H0 54 W	1	QT-FIT 5/8 1x54-58	4008321873828	280x30x21	59	1x4450
H0 54 W	2	QT-FIT 5/8 2x54-58	4008321873842	280x30x21	116	2x4450

HO 54 W SLS

Lamp	lp	ECG type	EAN	LxWxH	System wattage in W	Lamp lumi- nous flux
H0 54 W SLS	1	QTi DALI 1x28/54 DIM	4050300870809	360x30x21	58.8	1x4450
H0 54 W SLS	2	QTi DALI 2x28/54 DIM	4050300870502	423x30x21	115	2x4450
H0 54 W SLS	1	QTi 1x28/54 DIM	4050300870588	360x30x21	58.8	1x4450
H0 54 W SLS	1	QT 1x54 DIM	4008321640338	360x30x21	58.1	1x4450
H0 54 W SLS	2	QT 2x54 DIM	4008321640437	423x30x21	115.9	2x4450
H0 54 W SLS	1	QTi 1x28/54/35/49 GII	4008321383358	360x30x21	58	1x4450
H0 54 W SLS	2	QTi 2x28/54/35/49 GII	4008321383419	360x30x21	115	2x4450

HO 54 W CONSTANT

Lamp	lp	ECG type	EAN	LxWxH	System wattage in W	Lamp lumi- nous flux
HO 54 W CONSTANT	1	QTi DALI 1x28/54 DIM	4050300870809	360x30x21	58.8	1x4850
HO 54 W CONSTANT	2	QTi DALI 2x28/54 DIM	4050300870502	423x30x21	115	2x4850
HO 54 W CONSTANT	1	QTi 1x28/54 DIM	4050300870588	360x30x21	58.8	1x4850
HO 54 W CONSTANT	2	QTi 2x28/54 DIM	4050300870717	423x30x21	115	2x4850
HO 54 W CONSTANT	1	QT 1x54 DIM	4008321640338	360x30x21	58.1	1x4450
HO 54 W CONSTANT	2	QT 2x54 DIM	4008321640437	423x30x21	115.9	2x4450
HO 54 W CONSTANT	1	QTi 1x28/54/35/49 GII	4008321383358	360x30x21	58	1x4850
HO 54 W CONSTANT	2	QTi 2x28/54/35/49 GII	4008321383419	360x30x21	115	2x4850
HO 54 W CONSTANT	1	QTP5 1x54	4008321329394	280x30x21	59	1x4850
HO 54 W CONSTANT	2	QTP5 2x54	4008321329097	360x30x21	115	2x4850
HO 54 W CONSTANT	1	QTP-0PTIMAL 1x54-58	4008321873729	280x30x21	54	1x4450
HO 54 W CONSTANT	2	QTP-0PTIMAL 2x54-58	4008321880253	360x30x21	120	2x4450
HO 54 W CONSTANT	1	QT-FIT 5/8 1x54-58	4008321873828	280x30x21	59	1x4450
HO 54 W CONSTANT	2	QT-FIT 5/8 2x54-58	4008321873842	280x30x21	116	2x4450



HO 54 W XT

Lamp	lp	ECG type	EAN	LxWxH	System wattage in W	Lamp lumi- nous flux
H0 54 W XT	1	QTi DALI 1x28/54 DIM	4050300870809	360x30x21	58.8	1x4450
H0 54 W XT	2	QTi DALI 2x28/54 DIM	4050300870502	423x30x21	115	2x4450
H0 54 W XT	1	QTi 1x28/54 DIM	4050300870588	360x30x21	58.8	1x4450
H0 54 W XT	1	QT 1x54 DIM	4008321640338	360x30x21	58.1	1x4450
H0 54 W XT	2	QT 2x54 DIM	4008321640437	423x30x21	115.9	2x4450
H0 54 W XT	1	QTi 1x28/54/35/49 GII	4008321383358	360x30x21	58	1x4450
H0 54 W XT	2	QTi 2x28/54/35/49 GII	4008321383419	360x30x21	115	2x4450
H0 54 W XT	1	QTP5 1x54	4008321329394	280x30x21	59	1x4450
H0 54 W XT	2	QTP5 2x54	4008321329097	360x30x21	115	2x4450
H0 54 W XT	1	QTP-0PTIMAL 1x54-58	4008321873729	280x30x21	54	1x4450
H0 54 W XT	2	QTP-0PTIMAL 2x54-58	4008321880253	360x30x21	120	2x4450
H0 54 W XT	1	QT-FIT 5/8 1x54-58	4052899927063	280x30x21	59	1x4450
H0 54 W XT	2	QT-FIT 5/8 2x54-58	4008321873842	280x30x21	116	2x4450

HO 80 W

Lamp	lp	ECG type	EAN	LxWxH	System wattage in W	Lamp lumi- nous flux
H0 80 W	1	QTi DALI 1x35/49/80 DIM	4050300870342	360x30x21	88.1	1x6150
HO 80 W	2	QTi DALI 2x35/49/80 DIM	4050300870441	423x30x21	165	2x6150
HO 80 W	1	QTi 1x35/49/80 DIM	4050300870540	360x30x21	88.1	1x6150
HO 80 W	2	QTi 2x35/49/80 DIM	4050300870984	423x30x21	165	2x6150
HO 80 W	1	QT 1x80 DIM	4008321640314	360x30x21	82	1x6150
HO 80 W	2	QT 2x80 DIM	4008321640413	423x30x21	163.2	2x6150
HO 80 W	1	QTi 1x35/49/80 GII	4008321383372	360x30x21	85	1x6150
HO 80 W	2	QTi 2x35/49/80 GII	4008321658951	424x30x21	167	2x6150
HO 80 W	1	QTP5 1x80	4008321329059	360x30x21	86	1x6150
HO 80 W	2	QT-FQ 2x80	4050300825564	424x30x21	175	2x6300

HO 80 W CONSTANT

Lamp	lp	ECG type	EAN	LxWxH	System wattage in W	Lamp lumi- nous flux
HO 80 W CONSTANT	1	QTi DALI 1x35/49/80 DIM	4050300870342	360x30x21	88.1	1x6800
HO 80 W CONSTANT	2	QTi DALI 2x35/49/80 DIM	4050300870441	423x30x21	165	2x6800
HO 80 W CONSTANT	1	QTi 1x35/49/80 DIM	4050300870540	360x30x21	88.1	1x6800
HO 80 W CONSTANT	2	QTi 2x35/49/80 DIM	4050300870984	423x30x21	165	2x6800
HO 80 W CONSTANT	1	QT 1x80 DIM	4008321640314	360x30x21	82	1x6150
HO 80 W CONSTANT	2	QT 2x80 DIM	4008321640413	423x30x21	163.2	2x6150
HO 80 W CONSTANT	1	QTi 1x35/49/80 GII	4008321383372	360x30x21	85	1x6800
HO 80 W CONSTANT	2	QTi 2x35/49/80 GII	4008321658951	424x30x21	167	2x6800
HO 80 W CONSTANT	1	QTP5 1x80	4008321329059	360x30x21	86	1x6800
HO 80 W CONSTANT	2	QT-FQ 2x80	4050300825564	424x30x21	175	2x6800



HO 80 W XT

Lamp	lp	ECG type	EAN	LxWxH	System wattage in W	Lamp lumi- nous flux
H0 80 W XT	1	QTi DALI 1x35/49/80 DIM	4050300870342	360x30x21	88.1	1x6150
HO 80 W XT	2	QTi DALI 2x35/49/80 DIM	4050300870441	423x30x21	165	2x6150
HO 80 W XT	1	QTi 1x35/49/80 DIM	4050300870540	360x30x21	88.1	1x6150
H0 80 W XT	2	QTi 2x35/49/80 DIM	4050300870984	423x30x21	165	2x6150
HO 80 W XT	1	QT 1x80 DIM	4008321640314	360x30x21	82	1x6150
H0 80 W XT	2	QT 2x80 DIM	4008321640413	423x30x21	163.2	2x6150
H0 80 W XT	1	QTi 1x35/49/80 GII	4008321383372	360x30x21	85	1x6150
HO 80 W XT	2	QTi 2x35/49/80 GII	4008321658951	424x30x21	167	2x6150
HO 80 W XT	1	QTP5 1x80	4008321329059	360x30x21	86	1x6150
HO 80 W XT	2	QT-FQ 2x80	4050300825564	424x30x21	175	2x6300

HO 45 W ES

Lamp	lp	ECG type	EAN	LxWxH	System wattage in W	Lamp lumi- nous flux
H0 45 W ES	1	QTi DALI 1x35/49/80 DIM	4050300870342	360x30x21	53.4	1x4600
H0 45 W ES	2	QTi DALI 2x35/49/80 DIM	4050300870441	423x30x21	101	2x4600
H0 45 W ES	1	QTi 1x35/49/80 DIM	4050300870540	360x30x21	53.4	1x4600
H0 45 W ES	2	QTi 2x35/49/80 DIM	4050300870984	423x30x21	101	2x4600
H0 45 W ES	1	QT 1x49 DIM	4008321640352	360x30x21	52.3	1x4300
H0 45 W ES	2	QT 2x49 DIM	4008321640451	423x30x21	103.9	2x4300
H0 45 W ES	1	QTi 1x28/54/35/49 GII	4008321383358	360x30x21	48	1x4300
H0 45 W ES	1	QTi 1x35/49/80 GII	4008321383372	360x30x21	48	1x4300
H0 45 W ES	2	QTi 2x28/54/35/49 GII	4008321383419	360x30x21	98	2x4300
H0 45 W ES	2	QTi 2x35/49/80 GII	4008321658951	424x30x21	95	2x4300
H0 45 W ES	1	QTP5 1x49	4008321329370	280x30x21	49	1x4300
H0 45 W ES	2	QTP5 2x49	4008321329431	360x30x21	100	2x4300
H0 45 W ES	1	QT-FIT 5 1x49	4008321832139	280x30x21	49	1x4300
H0 45 W ES	2	QT-FIT 5 2x49	4052899927070	280x30x21	98	2x4300

HO 50 W ES

Lamp	lp	ECG type	EAN	LxWxH	System wattage in W	Lamp lumi- nous flux
H0 50 W ES	1	QTi DALI 1x28/54 DIM	4050300870809	360x30x21	59	1x4800
H0 50 W ES	2	QTi DALI 2x28/54 DIM	4050300870502	423x30x21	115	2x4800
H0 50 W ES	1	QTi 1x28/54 DIM	4050300870588	360x30x21	59	1x4800
H0 50 W ES	1	QTi 1x28/54/35/49 GII	4008321383358	360x30x21	54	1x4450
H0 50 W ES	2	QTi 2x28/54/35/49 GII	4008321383419	360x30x21	108	2x4450
H0 50 W ES	1	QTP5 1x54	4008321329394	280x30x21	54	1x4450
H0 50 W ES	2	QTP5 2x54	4008321329097	360x30x21	108	2x4450
H0 50 W ES	1	QTP-OPTIMAL 1x54-58	4008321873729	280x30x21	54	1x4450
H0 50 W ES	2	QTP-0PTIMAL 2x54-58	4008321880253	360x30x21	107	2x4450
H0 50 W ES	1	QT-FIT 5/8 1x54-58	4008321873828	280x30x21	59	1x4450
H0 50 W ES	2	QT-FIT 5/8 2x54-58	4052899927087	280x30x21	116	2x4450



HO 73 W ES

Lamp	lp	ECG type	EAN	LxWxH	System wattage in W	Lamp lumi- nous flux
H0 73 W ES	1	QTi DALI 1x35/49/80 DIM	4050300870342	360x30x21	88	1x6650
H0 73 W ES	2	QTi DALI 2x35/49/80 DIM	4050300870441	423x30x21	165	2x6400
H0 73 W ES	1	QTi 1x35/49/80 DIM	4050300870540	360x30x21	88	1x6650
H0 73 W ES	2	QTi 2x35/49/80 DIM	4050300870984	423x30x21	165	2x6400
H0 73 W ES	1	QT 1x80 DIM	4008321640314	360x30x21	82	1x6150
H0 73 W ES	2	QT 2x80 DIM	4008321640413	423x30x21	163.2	2x6150
H0 73 W ES	1	QTi 1x35/49/80 GII	4008321383372	360x30x21	79	1x6150
H0 73 W ES	2	QTi 2x35/49/80 GII	4008321658951	424x30x21	155	2x6150
H0 73 W ES	1	QTP5 1x80	4008321329059	360x30x21	79	1x6150
H0 73 W ES	2	QT-FQ 2x80	4050300825564	424x30x21	162	2x6150

FC 22 W

Lamp	lp	ECG type	EAN	LxWxH	System wattage in W	Lamp lumi- nous flux
FC 22 W	1	QTi DALI 1x14/24 DIM	4050300870380	360x30x21	25	1x1750
FC 22 W	2	QTi DALI 2x14/24 DIM	4050300870861	423x30x21	49	2x1750
FC 22 W	3	QTi DALI 3x14/24 DIM	4008321069955	360x40x21	73	3x1750
FC 22 W	4	QTi DALI 4x14/24 DIM	4008321070036	360x40x21	98	4x1750
FC 22 W	1	QTi DALI-T/E 1x18-57 DIM	4008321060808	123x79x33	26	1x1800
FC 22 W	2	QTi DALI-T/E 2x18-42 DIM	4008321060822	123x79x33	51	2x1800
FC 22 W	1	QTi 1x14/24 DIM	4050300870922	360x30x21	25	1x1750
FC 22 W	2	QTi 2x14/24 DIM	4050300870946	423x30x21	49	2x1750
FC 22 W	3	QTi 3x14/24 DIM	4008321069719	360x40x21	73	3x1750
FC 22 W	4	QTi 4x14/24 DIM	4008321069993	360x40x21	98	4x1750
FC 22 W	1	QTi-T/E 1x18-57 DIM	4008321060860	123x79x33	26	1x1750
FC 22 W	2	QTi-T/E 2x18-42 DIM	4008321060846	123x79x33	51	2x1750
FC 22 W	1	QTi 1x14/24/21/39 GII	4008321383334	360x30x21	25	1x1800
FC 22 W	2	QTi 2x14/24/21/39 GII	4008321383396	360x30x21	49	2x1800
FC 22 W	1	QTP-M 1x26-42	4008321329134	103x67x31	25	1x1800
FC 22 W	2	QTP-M 2x26-32	4008321329158	123x79x33	49	2x1800
FC 22 W	2	QT-M 2x26-42/220-240 S	4008321110022	123x79x33	54	2x1600
FC 22 W	1	QT-EC0 1x18-24/220-240 S	4050300638560	80x40x22	22.5	1x1650
FC 22 W	1	QT-EC0 1x18-24/220-240 L	4050300660417	150x22x22	22.5	1x1650

FC 22 + 40 W

Lamp	lp	ECG type	EAN	LxWxH	System wattage in W	Lamp lumi- nous flux
FC 22 + 40 W	2	QTi DALI-T/E 2x18-42 DIM	4008321060822	123x79x33	70	2x5000
FC 22 + 40 W	2	QTi-T/E 2x18-42 DIM	4008321060846	123x79x33	70	2x5000
FC 22 + 40 W	2	QTP-M 2x26-32	4008321329158	123x79x33	67	2x5000
FC 22 + 40 W	2	QT-M 2x26-42/220-240 S	4008321110022	123x79x33	70	2x5000



FC 40 W

Lamp	lp	ECG type	EAN	LxWxH	System wattage in W	Lamp lumi- nous flux
FC 40 W	1	QTi DALI 1x21/39 DIM	4050300870366	360x30x21	42	1x3100
FC 40 W	2	QTi DALI 2x21/39 DIM	4050300870489	423x30x21	82	2x3100
FC 40 W	1	QTi DALI-T/E 1x18-57 DIM	4008321060808	123x79x33	45	1x3200
FC 40 W	2	QTi DALI-T/E 2x18-42 DIM	4008321060822	123x79x33	87	2x3200
FC 40 W	1	QTi 1x21/39 DIM	4050300870564	360x30x21	42	1x3100
FC 40 W	2	QTi 2x21/39 DIM	4050300870694	423x30x21	82	2x3100
FC 40 W	1	QTi-T/E 1x18-57 DIM	4008321060860	123x79x33	45	1x3200
FC 40 W	2	QTi-T/E 2x18-42 DIM	4008321060846	123x79x33	87	2x3200
FC 40 W	1	QTi 1x14/24/21/39 GII	4008321383334	360x30x21	43	1x3200
FC 40 W	2	QTi 2x14/24/21/39 GII	4008321383396	360x30x21	88	2x3200
FC 40 W	1	QTP-M 1x26-42	4008321329134	103x67x31	43	1x3200
FC 40 W	2	QT-M 2x26-42/220-240 S	4008321110022	123x79x33	88	2x3200

FC 55 W

Lamp	lp	ECG type	EAN	LxWxH	System wattage in W	Lamp lumi- nous flux
FC 55 W	1	QTi DALI 1x28/54 DIM	4050300870809	360x30x21	59	1x4450
FC 55 W	2	QTi DALI 2x28/54 DIM	4050300870502	423x30x21	115	2x4450
FC 55 W	1	QTi 1x28/54 DIM	4050300870588	360x30x21	59	1x4450
FC 55 W	2	QTi 2x28/54 DIM	4050300870717	423x30x21	115	2x4450
FC 55 W	1	QTi 1x35/49/80 GII	4008321383372	360x30x21	59	1x4200
FC 55 W	2	QTi 2x35/49/80 GII	4008321658951	424x30x21	119	2x4200
FC 55 W	1	QTP-FC 1x55	4008321537041	103x67x31	59	1x4200

L 4 W

Lamp	lp	ECG type	EAN	LxWxH	System wattage in W	Lamp lumi- nous flux
L 4 W BASIC	1	QT-EC0 1x4-16/220-240 S	4050300638584	80x40x22	6.5	1x120
L 4 W BASIC	1	QT-EC0 1x4-16/220-240 L	4050300660370	150x22x22	6.5	1x120

L6W

Lamp	lp	ECG type	EAN	LxWxH	System wattage in W	Lamp lumi- nous flux
L 6 W BASIC	1	QT-EC0 1x4-16/220-240 S	4050300638584	80x40x22	8.5	1x270
L 6 W BASIC	1	QT-EC0 1x4-16/220-240 L	4050300660370	150x22x22	8.5	1x270
L 6 W BASIC	2	QT-EC0 2x5-11/220-240 S	4050300821504	80x40x22	14.5	2x280

L 8 W

Lamp	lp	ECG type	EAN	LxWxH	System wattage in W	Lamp lumi- nous flux
L 8 W BASIC	1	QT-EC0 1x4-16/220-240 S	4050300638584	80x40x22	10.5	1x450
L 8 W BASIC	1	QT-EC0 1x4-16/220-240 L	4050300660370	150x22x22	10.5	1x450
L 8 W BASIC	2	QT-EC0 2x5-11/220-240 S	4050300821504	80x40x22	17.5	2x450



L 10 W

Lamp	lp	ECG type	EAN	LxWxH	System wattage in W	Lamp lumi- nous flux
L 10 W	1	QT-EC0 1x4-16/220-240 S	4050300638584	80x40x22	12	1x650
L 10 W	1	QT-EC0 1x4-16/220-240 L	4050300660370	150x22x22	12	1x650
L 10 W	2	QT-EC0 2x5-11/220-240 S	4050300821504	80x40x22	20	2x600

L 13 W

Lamp	lp	ECG type	EAN	LxWxH	System wattage in W	Lamp lumi- nous flux
L 13 W BASIC	1	QT-EC0 1x4-16/220-240 S	4050300638584	80x40x22	15	1x950
L 13 W BASIC	1	QT-EC0 1x4-16/220-240 L	4050300660370	150x22x22	15	1x950

L 15 W

Lamp	lp	ECG type	EAN	LxWxH	System wattage in W	Lamp lumi- nous flux
L 15 W	1	QTP-0PTIMAL 1x18-40	4008321873743	280x30x21	17	1x950
L 15 W	2	QTP-0PTIMAL 2x18-40	4008321873767	360x30x21	31	2x950
L 15 W	1	QTP-DL 1x18-24	4008321117861	239x30x28	17	1x950
L 15 W	2	QTP-DL 2x18-24	4008321117885	239x40x28	32	2x950
L 15 W	1	QT-EC0 1x18-24/220-240 S	4050300638560	80x40x22	17	1x950
L 15 W	1	QT-EC0 1x18-24/220-240 L	4050300660417	150x22x22	17	1x950

L 16 W

Lamp	lp	ECG type	EAN	LxWxH	System wattage in W	Lamp lumi- nous flux
L 16 W	1	QT-EC0 1x4-16/220-240 S	4050300638584	80x40x22	16	1x1100
L 16 W	1	QT-EC0 1x4-16/220-240 L	4050300660370	150x22x22	16	1x1100



L 18 W

Lamp	lp	ECG type	EAN	LxWxH	System wattage in W	Lamp lumi- nous flux
L 18 W	1	QTi DALI 1x18 DIM	4050300870403	360x30x21	18.3	1x1350
L 18 W	2	QTi DALI 2x18 DIM	4050300870526	423x30x21	36.5	2x1350
L 18 W	3	QTi DALI 3x18 DIM	4008321069979	360x40x21	53.6	3x1350
L 18 W	4	QTi DALI 4x18 DIM	4008321070050	360x40x21	69.3	4x1350
L 18 W	1	QTi 1x18 DIM	4050300870601	360x30x21	19	1x1350
L 18 W	2	QTi 2x18 DIM	4050300870960	423x30x21	37	2x1350
L 18 W	3	QTi 3x18 DIM	4008321069931	360x40x21	53.6	3x1350
L 18 W	4	QTi 4x18 DIM	4008321070012	360x40x21	69.3	4x1350
L 18 W	1	QT 1x18 DIM	4008321645647	360x30x21	18.9	1x1350
L 18 W	2	QT 2x18 DIM	4008321645852	423x30x21	37.7	2x1350
L 18 W	1	QTi 1x14/24/21/39 GII	4008321383334	360x30x21	19	1x1350
L 18 W	2	QTi 2x14/24/21/39 GII	4008321383396	360x30x21	37	2x1350
L 18 W	1	QTP8 1x18	4008321131584	360x30x30	18	1x1350
L 18 W	2	QTP8 2x18	4008321131607	423x30x30	35	2x1350
L 18 W	3	QTP8 3x18, (4x18)	4008321131706	423x40x30	56	3x1300
L 18 W	4	QTP8 (3x18), 4x18	4008321131706	423x40x30	73	4x1300
L 18 W	1	QTP-OPTIMAL 1x18-40	4008321873743	280x30x21	20	1x1350
L 18 W	2	QTP-0PTIMAL 2x18-40	4008321873767	360x30x21	39	2x1350
L 18 W	1	QT-FIT 5/8 1x18-39	4008321873927	280x30x21	21	1x1350
L 18 W	2	QT-FIT 5/8 2x18-39	4052899927018	280x30x21	39	2x1350
L 18 W	1	QT-FIT8 1x18	4052899926950	280x30x28	19	1x1350
L 18 W	2	QT-FIT8 2x18	4052899926981	360x30x28	36	2x1350
L 18 W	3	QT-FIT8 3x18, (4x18)	4008321691415	280x40x28	54	3x1350
L 18 W	4	QT-FIT8 (3x18), 4x18	4008321691415	280x40x28	74	4x1350
L 18 W	1	QTz8 1x18	4008321863263	150x40x28	20	1x1350
L 18 W	2	QTz8 2x18	4008321863300	150x40x28	23	2x1350
L 18 W	3	QTz8 3x18	4008321863348	210x40x30	54	3x1350
L 18 W	4	QTz8 4x18	4008321863362	210x40x30	54	4x1350
L 18 W	1	QTP-DL 1x18-24	4008321117861	239x30x28	18	1x1300
L 18 W	2	QTP-DL 2x18-24	4008321117885	239x40x28	37	2x1300
L 18 W	1	QTP-M 1x26-42	4008321329134	103x67x31	19	1x1350
L 18 W	2	QTP-M 2x26-32	4008321329158	123x79x33	36	2x1350
L 18 W	1	QT-EC0 1x18-24/220-240 S	4050300638560	80x40x22	19	1x1250
L 18 W	1	QT-EC0 1x18-24/220-240 L	4050300660417	150x22x22	19	1x1250

L 18 W U

Lamp	lp	ECG type	EAN	LxWxH	System wattage in W	Lamp lumi- nous flux
L 18 W U	1	QTP8 1x18	4008321131584	360x30x30	21	1x1100
L 18 W U	1	QTP-OPTIMAL 1x18-40	4008321873743	280x30x21	20	1x1100
L 18 W U	2	QTP-OPTIMAL 2x18-40	4008321873767	360x30x21	39	2x1100
L 18 W U	1	QT-EC0 1x18-24/220-240 S	4050300638560	80x40x22	19.5	1x1100
L 18 W U	1	QT-EC0 1x18-24/220-240 L	4050300660417	150x22x22	19.5	1x1100



L 18 **W XT**

Lamp	lp	ECG type	EAN	LxWxH	System wattage in W	Lamp lumi- nous flux
L 18 W XT	1	QTi DALI 1x18 DIM	4050300870403	360x30x21	18.3	1x1350
L 18 W XT	2	QTi DALI 2x18 DIM	4050300870526	423x30x21	36.5	2x1350
L 18 W XT	3	QTi DALI 3x18 DIM	4008321069979	360x40x21	53.6	3x1350
L 18 W XT	4	QTi DALI 4x18 DIM	4008321070050	360x40x21	69.3	4x1350
L 18 W XT	1	QTi 1x18 DIM	4050300870601	360x30x21	19	1x1350
L 18 W XT	2	QTi 2x18 DIM	4050300870960	423x30x21	37	2x1350
L 18 W XT	3	QTi 3x18 DIM	4008321069931	360x40x21	53.6	3x1350
L 18 W XT	4	QTi 4x18 DIM	4008321070012	360x40x21	69.3	4x1350
L 18 W XT	1	QTi 1x14/24/21/39 GII	4008321383334	360x30x21	19	1x1350
L 18 W XT	2	QTi 2x14/24/21/39 GII	4008321383396	360x30x21	37	2x1350
L 18 W XT	1	QTP8 1x18	4008321131584	360x30x30	18	1x1350
L 18 W XT	2	QTP8 2x18	4008321131607	423x30x30	35	2x1350
L 18 W XT	3	QTP8 3x18, (4x18)	4008321131706	423x40x30	56	3x1300
L 18 W XT	4	QTP8 (3x18), 4x18	4008321131706	423x40x30	73	4x1300
L 18 W XT	1	QTP-0PTIMAL 1x18-40	4008321873743	280x30x21	20	1x1350
L 18 W XT	2	QTP-0PTIMAL 2x18-40	4008321873767	360x30x21	39	2x1350
L 18 W XT	1	QT-FIT 5/8 1x18-39	4008321873927	280x30x21	21	1x1350
L 18 W XT	2	QT-FIT 5/8 2x18-39	4052899927018	280x30x21	39	2x1350
L 18 W XT	1	QT-FIT8 1x18	4052899926950	280x30x28	19	1x1350
L 18 W XT	2	QT-FIT8 2x18	4052899926981	360x30x28	36	2x1350
L 18 W XT	3	QT-FIT8 3x18, (4x18)	4008321691415	280x40x28	54	3x1350
L 18 W XT	4	QT-FIT8 (3x18), 4x18	4008321691415	280x40x28	74	4x1350
L 18 W XT	1	QTP-DL 1x18-24	4008321117861	239x30x28	18	1x1300
L 18 W XT	2	QTP-DL 2x18-24	4008321117885	239x40x28	37	2x1300
L 18 W XT	1	QTP-M 1x26-42	4008321329134	103x67x31	19	1x1350
L 18 W XT	2	QTP-M 2x26-32	4008321329158	123x79x33	36	2x1350



L 18 W XXT

Lamp	lp	ECG type	EAN	LxWxH	System wattage in W	Lamp lumi- nous flux
L 18 W XXT	1	QTi DALI 1x18 DIM	4050300870403	360x30x21	18.3	1x1350
L 18 W XXT	2	QTi DALI 2x18 DIM	4050300870526	423x30x21	36.5	2x1350
L 18 W XXT	3	QTi DALI 3x18 DIM	4008321069979	360x40x21	53.6	3x1350
L 18 W XXT	4	QTi DALI 4x18 DIM	4008321070050	360x40x21	69.3	4x1350
L 18 W XXT	1	QTi 1x18 DIM	4050300870601	360x30x21	19	1x1350
L 18 W XXT	2	QTi 2x18 DIM	4050300870960	423x30x21	37	2x1350
L 18 W XXT	3	QTi 3x18 DIM	4008321069931	360x40x21	53.6	3x1350
L 18 W XXT	4	QTi 4x18 DIM	4008321070012	360x40x21	69.3	4x1350
L 18 W XXT	1	QTi 1x14/24/21/39 GII	4008321383334	360x30x21	19	1x1350
L 18 W XXT	2	QTi 2x14/24/21/39 GII	4008321383396	360x30x21	37	2x1350
L 18 W XXT	1	QTP8 1x18	4008321131584	360x30x30	18	1x1350
L 18 W XXT	2	QTP8 2x18	4008321131607	423x30x30	35	2x1350
L 18 W XXT	3	QTP8 3x18, 4x18	4008321131706	423x40x30	56	3x1300
L 18 W XXT	4	QTP8 3x18, 4x18	4008321131706	423x40x30	73	4x1300
L 18 W XXT	1	QTP-0PTIMAL 1x18-40	4008321873743	280x30x21	20	1x1350
L 18 W XXT	2	QTP-0PTIMAL 2x18-40	4008321873767	360x30x21	39	2x1350
L 18 W XXT	1	QT-FIT 5/8 1x18-39	4052899141704	280x30x21	21	1x1350
L 18 W XXT	2	QT-FIT 5/8 2x18-39	4052899927018	280x30x21	39	2x1350
L 18 W XXT	1	QT-FIT8 1x18	4052899926950	280x30x28	19	1x1350
L 18 W XXT	2	QT-FIT8 2x18	4052899926981	360x30x28	36	2x1350
L 18 W XXT	3	QT-FIT8 3x18, (4x18)	4008321691415	280x40x28	54	3x1350
L 18 W XXT	4	QT-FIT8 (3x18), 4x18	4008321691415	280x40x28	74	4x1350
L 18 W XXT	1	QTP-DL 1x18-24	4008321117861	239x30x28	18	1x1300
L 18 W XXT	2	QTP-DL 2x18-24	4008321117885	239x40x28	37	2x1300
L 18 W XXT	1	QTP-M 1x26-42	4008321329134	103x67x31	19	1x1350
L 18 W XXT	2	QTP-M 2x26-32	4008321329158	123x79x33	36	2x1350

L 30 W

Lamp	lp	ECG type	EAN	LxWxH	System wattage in W	Lamp lumi- nous flux
L 30 W	1	QTi DALI 1x36 DIM	4050300870427	360x30x21	36	1x2250
L 30 W	2	QTi DALI 2x36 DIM	4050300870885	423x30x21	69	2x2250
L 30 W	1	QTi 1x36 DIM	4050300870625	360x30x21	36	1x2250
L 30 W	2	QTi 2x36 DIM	4050300870755	423x30x21	69	2x2250
L 30 W	1	QTP5 1x24-39	4008321329110	280x30x21	33	1x3000
L 30 W	2	QTP5 2x24-39	4008321329417	360x30x21	62	2x2850
L 30 W	1	QTP-0PTIMAL 1x18-40	4008321873743	280x30x21	36	1x2850
L 30 W	2	QTP-0PTIMAL 2x18-40	4008321873767	360x30x21	63	2x2850
L 30 W	1	QT-FIT 5/8 1x18-39	4008321873927	280x30x21	33	1x2350
L 30 W	2	QT-FIT 5/8 2x18-39	4052899927018	280x30x21	63	2x2350



L 36 W

Lamp	lp	ECG type	EAN	LxWxH	System wattage in W	Lamp lumi- nous flux
L 36 W	1	QTi DALI 1x36 DIM	4050300870427	360x30x21	36	1x2700
L 36 W	2	QTi DALI 2x36 DIM	4050300870885	423x30x21	69	2x2700
L 36 W	1	QTi 1x36 DIM	4050300870625	360x30x21	36	1x3350
L 36 W	2	QTi 2x36 DIM	4050300870755	423x30x21	69	2x3350
L 36 W	1	QT 1x36 DIM	4008321645623	360x30x21	36	1x3350
L 36 W	2	QT 2x36 DIM	4008321645838	423x30x21	72.4	2x3350
L 36 W	1	QTi 1x14/24/21/39 GII	4008321383334	360x30x21	35	1x3350
L 36 W	2	QTi 2x14/24/21/39 GII	4008321383396	360x30x21	70	2x3200
L 36 W	1	QTP5 1x24-39	4008321329110	280x30x21	36	1x3200
L 36 W	2	QTP5 2x24-39	4008321329417	360x30x21	70	2x3200
L 36 W	1	QTP8 1x36	4008321131621	360x30x30	35	1x3200
L 36 W	2	QTP8 2x36	4008321131645	423x30x30	72	2x3200
L 36 W	1	QTP-OPTIMAL 1x18-40	4008321873743	280x30x21	36	1x3200
L 36 W	2	QTP-0PTIMAL 2x18-40	4008321873767	360x30x21	71	2x3200
L 36 W	1	QT-FIT 5/8 1x18-39	4008321873927	280x30x21	37	1x3200
L 36 W	2	QT-FIT 5/8 2x18-39	4008321873903	280x30x21	70	2x3200
L 36 W	1	QT-FIT8 1x36	4052899926967	280x30x28	36	1x3200
L 36 W	2	QT-FIT8 2x36	4052899926998	360x30x28	71	2x3200
L 36 W	3	QT-FIT8 3x36	4052899927094	280x40x28	105	3x3500
L 36 W	1	QTz8 1x36	4008321863287	150x40x28	36	1x3200
L 36 W	2	QTz8 2x36	4008321863324	210x40x30	71	2x3200
L 36 W	1	QTP-DL 1x36-40	4008321117908	239x30x28	38	1x3400
L 36 W	2	QTP-DL 2x36-40	4008321117922	280x40x28	80.5	2x3400
L 36 W	1	QTP-M 1x26-42	4008321329134	103x67x31	35	1x3350
L 36 W	2	QT-M 2x26-42/220-240 S	4008321110022	123x79x33	70	2x3200

L 36 W -1

Lamp	lp	ECG type	EAN	LxWxH	System wattage in W	Lamp lumi- nous flux
L 36 W -1	1	QTi DALI 1x36 DIM	4050300870427	360x30x21	36	1x2700
L 36 W -1	2	QTi DALI 2x36 DIM	4050300870885	423x30x21	69	2x2700
L 36 W -1	1	QTi 1x36 DIM	4050300870625	360x30x21	36	1x2700
L 36 W -1	2	QTi 2x36 DIM	4050300870755	423x30x21	69	2x2700
L 36 W -1	1	QTP8 1x58	4008321131669	360x30x30	40	1x3100
L 36 W -1	2	QTP8 2x58	4008321131683	423x30x30	83	2x3100
L 36 W -1	1	QTP-OPTIMAL 1x18-40	4008321873743	280x30x21	36	1x3100
L 36 W -1	2	QTP-0PTIMAL 2x18-40	4008321873767	360x30x21	71	2x3100
L 36 W -1	1	QTP-DL 1x36-40	4008321117908	239x30x28	31	1x2875
L 36 W -1	2	QTP-DL 2x36-40	4008321117922	280x40x28	60	2x2900



L 36 W XT

Lamp	lp	ECG type	EAN	LxWxH	System wattage in W	Lamp lumi- nous flux
L 36 W XT	1	QTi DALI 1x36 DIM	4050300870427	360x30x21	36	1x3300
L 36 W XT	2	QTi DALI 2x36 DIM	4050300870885	423x30x21	37	2x3300
L 36 W XT	1	QTi 1x36 DIM	4050300870625	360x30x21	36	1x3300
L 36 W XT	2	QTi 2x36 DIM	4050300870755	423x30x21	37	2x3300
L 36 W XT	1	QTi 1x14/24/21/39 GII	4008321383334	360x30x21	35	1x3200
L 36 W XT	2	QTi 2x14/24/21/39 GII	4008321383396	360x30x21	70	2x3200
L 36 W XT	1	QTP8 1x36	4008321131621	360x30x30	35	1x3200
L 36 W XT	2	QTP8 2x36	4008321131645	423x30x30	72	2x3200
L 36 W XT	1	QTP-OPTIMAL 1x18-40	4008321873743	280x30x21	36	1x3200
L 36 W XT	2	QTP-OPTIMAL 2x18-40	4008321873767	360x30x21	71	2x3200
L 36 W XT	1	QT-FIT 5/8 1x18-39	4008321873927	280x30x21	16	1x3200
L 36 W XT	2	QT-FIT 5/8 2x18-39	4008321873903	280x30x21	70	2x3200
L 36 W XT	1	QT-FIT8 1x36	4008321294203	280x30x28	36	1x3200
L 36 W XT	2	QT-FIT8 2x36	4052899926998	360x30x28	71	2x3200
L 36 W XT	3	QT-FIT8 3x36	4008321512055	280x40x28	105	3x3500

L 36 W XXT

Lamp	lp	ECG type	EAN	LxWxH	System wattage in W	Lamp lumi- nous flux
L 36 W XXT	1	QTi DALI 1x36 DIM	4050300870427	360x30x21	36	1x3300
L 36 W XXT	2	QTi DALI 2x36 DIM	4050300870885	423x30x21	37	2x3300
L 36 W XXT	1	QTi 1x36 DIM	4050300870625	360x30x21	36	1x3300
L 36 W XXT	2	QTi 2x36 DIM	4050300870755	423x30x21	37	2x3300
L 36 W XXT	1	QTi 1x14/24/21/39 GII	4008321383334	360x30x21	35	1x3200
L 36 W XXT	2	QTi 2x14/24/21/39 GII	4008321383396	360x30x21	70	2x3200
L 36 W XXT	1	QTP8 1x36	4008321131621	360x30x30	35	1x3200
L 36 W XXT	2	QTP8 2x36	4008321131645	423x30x30	72	2x3200
L 36 W XXT	1	QTP-0PTIMAL 1x18-40	4008321873743	280x30x21	36	1x3200
L 36 W XXT	2	QTP-0PTIMAL 2x18-40	4008321873767	360x30x21	71	2x3200
L 36 W XXT	1	QT-FIT 5/8 1x18-39	4008321873927	280x30x21	37	1x3200
L 36 W XXT	2	QT-FIT 5/8 2x18-39	4008321873903	280x30x21	70	2x3200

L 38 W

Lamp	lp	ECG type	EAN	LxWxH	System wattage in W	Lamp lumi- nous flux
L 38 W	1	QTi DALI 1x36 DIM	4050300870427	360x30x21	36	1x3300
L 38 W	2	QTi DALI 2x36 DIM	4050300870885	423x30x21	69	2x3300
L 38 W	1	QTi 1x36 DIM	4050300870625	360x30x21	36	1x3300
L 38 W	2	QTi 2x36 DIM	4050300870755	423x30x21	69	2x3350
L 38 W	1	QTi 1x14/24/21/39 GII	4008321383334	360x30x21	35	1x3300
L 38 W	1	QTP8 1x36	4008321131621	360x30x30	35	1x3200
L 38 W	2	QTP8 2x36	4008321131645	423x30x30	70	2x3200



L 58 W

Lamp	lp	ECG type	EAN	LxWxH	System wattage in W	Lamp lumi- nous flux
L 58 W	1	QTi DALI 1x58 DIM	4050300870823	360x30x21	56	1x5000
L 58 W	2	QTi DALI 2x58 DIM	4050300870847	423x30x21	108	2x5000
L 58 W	2	QTi 2x58 DIM	4050300870731	423x30x21	108	2x5000
L 58 W	1	QT 1x58 DIM	4008321645609	360x30x21	55.7	1x5000
L 58 W	2	QT 2x58 DIM	4008321645814	423x30x21	110	2x5000
L 58 W	1	QTi 1x28/54/35/49 GII	4008321383358	360x30x21	55	1x5000
L 58 W	2	QTi 2x28/54/35/49 GII	4008321383419	360x30x21	109	2x5000
L 58 W	1	QTP5 1x54	4008321329394	280x30x21	55	1x5000
L 58 W	2	QTP5 2x54	4008321329097	360x30x21	109	2x5000
L 58 W	1	QTP8 1x58	4008321131669	360x30x30	55	1x5000
L 58 W	2	QTP8 2x58	4008321131683	423x30x30	110	2x5000
L 58 W	1	QTP-0PTIMAL 1x54-58	4008321873729	280x30x21	54	1x5000
L 58 W	2	QTP-OPTIMAL 2x54-58	4008321880253	360x30x21	112	2x5000
L 58 W	1	QT-FIT 5/8 1x54-58	4008321873828	280x30x21	54	1x5000
L 58 W	2	QT-FIT 5/8 2x54-58	4052899927087	280x30x21	107	2x5000
L 58 W	1	QT-FIT8 1x58-70	4008321294227	280x30x28	54	1x5000
L 58 W	2	QT-FIT8 2x58	4008321294289	360x30x28	109	2x5000
L 58 W	2	QT-FIT8 2x58-70	4052899151932	360x30x28	109	2x5000

L 58 W XT

Lamp	lp	ECG type	EAN	LxWxH	System wattage in W	Lamp lumi- nous flux
L 58 W XT	1	QTi DALI 1x58 DIM	4050300870823	360x30x21	56	1x5000
L 58 W XT	2	QTi DALI 2x58 DIM	4050300870847	423x30x21	108	2x5000
L 58 W XT	2	QTi 2x58 DIM	4050300870731	423x30x21	108	2x5000
L 58 W XT	1	QTi 1x28/54/35/49 GII	4008321383358	360x30x21	55	1x5000
L 58 W XT	2	QTi 2x28/54/35/49 GII	4008321383419	360x30x21	109	2x5000
L 58 W XT	1	QTP8 1x36	4008321131621	360x30x30	55	1x5000
L 58 W XT	2	QTP8 2x36	4008321131645	423x30x30	110	2x5000
L 58 W XT	1	QTP-0PTIMAL 1x54-58	4008321873729	280x30x21	54	1x5000
L 58 W XT	2	QTP-0PTIMAL 2x54-58	4008321880253	360x30x21	112	2x5000
L 58 W XT	1	QT-FIT 5/8 1x54-58	4008321873828	280x30x21	54	1x5000
L 58 W XT	2	QT-FIT 5/8 2x54-58	4008321873842	280x30x21	107	2x5000
L 58 W XT	1	QT-FIT8 1x58-70	4008321294227	280x30x28	54	1x5000
L 58 W XT	2	QT-FIT8 2x58	4008321294289	360x30x28	109	2x5000
L 58 W XT	2	QT-FIT8 2x58-70	4052899151932	360x30x28	109	2x5000

L 58 W XXT

Lamp	lp	ECG type	EAN	LxWxH	System wattage in W	Lamp lumi- nous flux
L 58 W XXT	1	QTi DALI 1x58 DIM	4050300870823	360x30x21	56	1x5000
L 58 W XXT	2	QTi DALI 2x58 DIM	4050300870847	423x30x21	108	2x5000
L 58 W XXT	2	QTi 2x58 DIM	4050300870731	423X30X21	108	2x5000
L 58 W XXT	1	QTi 1x28/54/35/49 GII	4008321383358	360x30x21	55	1x5000
L 58 W XXT	2	QTi 2x28/54/35/49 GII	4008321383419	360x30x21	109	2x5000
L 58 W XXT	1	QTP8 1x36	4008321131621	360x30x30	55	1x5000
L 58 W XXT	2	QTP8 2x36	4008321131645	423x30x30	110	2x5000
L 58 W XXT	1	QTP-0PTIMAL 1x54-58	4008321873729	280x30x21	54	1x5000
L 58 W XXT	2	QTP-OPTIMAL 2x54-58	4008321880253	360x30x21	112	2x5000
L 58 W XXT	1	QT-FIT 5/8 1x54-58	4052899927063	280x30x21	54	1x5000
L 58 W XXT	2	QT-FIT 5/8 2x54-58	4052899927087	280x30x21	107	2x5000



L 70 W

Lamp	lp	ECG type	EAN	LxWxH	System wattage in W	Lamp lumi- nous flux
L 70 W	1	QTi DALI 1x21/39 DIM	4050300870366	360x30x21	70	1x6200
L 70 W	2	QTi DALI 2x21/39 DIM	4050300870489	423x30x21	128	2x6200
L 70 W	1	QTi 1x21/39 DIM	4050300870564	360x30x21	65.5	1x6200
L 70 W	2	QTi 2x21/39 DIM	4050300870694	423x30x21	128	2x6200
L 70 W	1	QT-FIT8 1x58-70	4052899926974	280x30x28	62	1x5900
L 70 W	2	QT-FIT8 2x58-70	4052899151932	360x30x28	124	2x5900

L 16 W ES

Lamp	lp	ECG type	EAN	LxWxH	System wattage in W	Lamp lumi- nous flux
L 16 W ES	1	QTP-0PTIMAL 1x18-40	4008321873743	280x30x21	18	1x1100
L 16 W ES	2	QTP-0PTIMAL 2x18-40	4008321873767	360x30x21	33	2x1100
L 16 W ES	1	QT-FIT 5/8 1x18-39	4052899141704	280x30x21	18	1x1100
L 16 W ES	2	QT-FIT 5/8 2x18-39	4008321873903	280x30x21	33	2x1100
L 16 W ES	1	QT-FIT8 1x18	4008321294180	280x30x28	17.2	1x1100
L 16 W ES	2	QT-FIT8 2x18	4008321294241	360x30x28	32.4	2x1100
L 16 W ES	3	QT-FIT8 3x18, (4x18)	4008321691415	280x40x28	47.1	3x1100
L 16 W ES	4	QT-FIT8 (3x18), 4x18	4008321691415	280x40x28	21.2	4x1100

L 32 W ES

Lamp	lp	ECG type	EAN	LxWxH	System wattage in W	Lamp lumi- nous flux
L 32 W ES	1	QTP-0PTIMAL 1x18-40	4008321873743	280x30x21	36	1x2500
L 32 W ES	2	QTP-0PTIMAL 2x18-40	4008321873767	360x30x21	71	2x2500
L 32 W ES	1	QT-FIT8 1x36	4008321294203	280x30x28	32	1x2500
L 32 W ES	2	QT-FIT8 2x36	4008321294265	360x30x28	64	2x2500
L 32 W ES	3	QT-FIT8 3x36	4052899927094	280x40x28	100	3x2500

L 51 W ES

Lamp	lp	ECG type	EAN	LxWxH	System wattage in W	Lamp lumi- nous flux
L 51 W ES	1	QT-FIT8 1x58-70	4008321294227	280x30x28	50	1x4200
L 51 W ES	2	QT-FIT8 2x58	4008321294289	360x30x28	96	2x4200
L 51 W ES	2	QT-FIT8 2x58-70	4052899151932	360x30x28	96	2x4200

L 22 W C

Lamp	lp	ECG type	EAN	LxWxH	System wattage in W	Lamp lumi- nous flux
L 22 W C	1	QT-EC0 1x18-24/220-240 S	4050300638560	80x40x22	20	1x1250
L 22 W C	1	QT-EC0 1x18-24/220-240 L	4050300660417	150x22x22	20	1x1250

L 32 W C



Lar	пр	lp	ECG type	EAN	LxWxH	System wattage in W	Lamp lumi- nous flux
L 3	2 W C	1	QTi DALI 1x36 DIM	4050300870427	360x30x21	36	1x2300
L 3	2 W C	2	QTi DALI 2x36 DIM	4050300870885	423x30x21	69	2x2300
L 3	2 W C	1	QTi 1x36 DIM	4050300870625	360x30x21	36	1x2300
L 3	2 W C	2	QTi 2x36 DIM	4050300870755	423x30x21	69	2x2300
L 3	2 W C	1	QTP8 1x36	4008321131621	360x30x30	34	1x2050

DULUX L 18 W

Lamp	lp	ECG type	EAN	LxWxH	System wattage in W	Lamp lumi- nous flux
DULUX L 18 W	1	QTi DALI 1x18 DIM	4050300870403	360x30x21	18	1x1200
DULUX L 18 W	2	QTi DALI 2x18 DIM	4050300870526	423x30x21	37	2x1200
DULUX L 18 W	3	QTi DALI 3x18 DIM	4008321069979	360x40x21	53.6	3x1200
DULUX L 18 W	4	QTi DALI 4x18 DIM	4008321070050	360x40x21	69.3	4x1200
DULUX L 18 W	1	QTi 1x18 DIM	4050300870601	360x30x21	19	1x1200
DULUX L 18 W	2	QTi 2x18 DIM	4050300870960	423x30x21	37	2x1200
DULUX L 18 W	3	QTi 3x18 DIM	4008321069931	360x40x21	53.6	3x1200
DULUX L 18 W	4	QTi 4x18 DIM	4008321070012	360x40x21	69.3	4x1200
DULUX L 18 W	1	QT 1x18 DIM	4008321645647	360x30x21	18.9	1x1350
DULUX L 18 W	2	QT 2x18 DIM	4008321645852	423x30x21	37.7	2x1350
DULUX L 18 W	1	QTP-OPTIMAL 1x18-40	4008321873743	280x30x21	19	1x1150
DULUX L 18 W	2	QTP-0PTIMAL 2x18-40	4008321873767	360x30x21	36	2x1150
DULUX L 18 W	1	QTP-DL 1x18-24	4008321117861	239x30x28	18	1x1200
DULUX L 18 W	2	QTP-DL 2x18-24	4008321117885	239x40x28	36	2x1200
DULUX L 18 W	1	QTP-M 1x26-42	4008321329134	103x67x31	18	1x1150
DULUX L 18 W	2	QTP-M 2x26-32	4008321329158	123x79x33	36	2x1150
DULUX L 18 W	1	QT-EC0 1x18-24/220-240 S	4050300638560	80x40x22	18	1x1200
DULUX L 18 W	1	QT-EC0 1x18-24/220-240 L	4050300660417	150x22x22	18	1x1200

DULUX L 18 W XT

Lamp	lp	ECG type	EAN	LxWxH	System wattage in W	Lamp lumi- nous flux
DULUX L 18 W XT	1	QTP-0PTIMAL 1x18-40	4008321873743	280x30x21	19	1x1150
DULUX L 18 W XT	2	QTP-0PTIMAL 2x18-40	4008321873767	360x30x21	36	2x1150
DULUX L 18 W XT	1	QTP-DL 1x18-24	4008321117861	239x30x28	18	1x1200
DULUX L 18 W XT	2	QTP-DL 2x18-24	4008321117885	239x40x28	36	2x1200
DULUX L 18 W XT	1	QTP-M 1x26-42	4008321329134	103x67x31	18	1x1150
DULUX L 18 W XT	2	QTP-M 2x26-32	4008321329158	123x79x33	36	2x1150

DULUX L 24 W

Lamp	lp	ECG type	EAN	LxWxH	System wattage in W	Lamp lumi- nous flux
DULUX L 24 W	1	QTi DALI 1x14/24 DIM	4050300870380	360x30x21	25	1x1600
DULUX L 24 W	2	QTi DALI 2x14/24 DIM	4050300870861	423x30x21	49	2x1800
DULUX L 24 W	3	QTi DALI 3x14/24 DIM	4008321069955	360x40x21	73	3x1800
DULUX L 24 W	4	QTi DALI 4x14/24 DIM	4008321070036	360x40x21	98	4x1800
DULUX L 24 W	1	QTi DALI-T/E 1x18-57 DIM	4008321060808	123x79x33	26	1x1200
DULUX L 24 W	2	QTi DALI-T/E 2x18-42 DIM	4008321060822	123x79x33	51	2x1200
DULUX L 24 W	1	QTi 1x14/24 DIM	4050300870922	360x30x21	25	1x1800
DULUX L 24 W	2	QTi 2x14/24 DIM	4050300870946	423x30x21	49	2x1800
DULUX L 24 W	3	QTi 3x14/24 DIM	4008321069719	360x40x21	73	3x1800
DULUX L 24 W	4	QTi 4x14/24 DIM	4008321069993	360x40x21	98	4x1800
DULUX L 24 W	1	QTP-OPTIMAL 1x18-40	4008321873743	280x30x21	27	1x1750
DULUX L 24 W	2	QTP-0PTIMAL 2x18-40	4008321873767	360x30x21	53	2x1750
DULUX L 24 W	1	QTP-DL 1x18-24	4008321117861	239x30x28	26	1x1800
DULUX L 24 W	2	QTP-DL 2x18-24	4008321117885	239x40x28	49	2x1800
DULUX L 24 W	1	QTP-M 1x26-42	4008321329134	103x67x31	25	1x1750
DULUX L 24 W	2	QTP-M 2x26-32	4008321329158	123x79x33	48	2x1750
DULUX L 24 W	2	QT-M 2x26-42/220-240 S	4008321110022	123x79x33	54	2x1750
DULUX L 24 W	1	QT-EC0 1x18-24/220-240 S	4050300638560	80x40x22	22.5	1x1600
DULUX L 24 W	1	QT-EC0 1x18-24/220-240 L	4050300660417	150x22x22	22.5	1x1600



DULUX L 24 W XT

Lamp	lp	ECG type	EAN	LxWxH	System wattage in W	Lamp lumi- nous flux
DULUX L 24 W XT	1	QTP-OPTIMAL 1x18-40	4008321873743	280x30x21	27	1x1750
DULUX L 24 W XT	2	QTP-0PTIMAL 2x18-40	4008321873767	360x30x21	53	2x1750
DULUX L 24 W XT	1	QTP-DL 1x18-24	4008321117861	239x30x28	26	1x1800
DULUX L 24 W XT	2	QTP-DL 2x18-24	4008321117885	239x40x28	49	2x1800
DULUX L 24 W XT	1	QTP-M 1x26-42	4008321329134	103x67x31	25	1x1750
DULUX L 24 W XT	2	QTP-M 2x26-32	4008321329158	123x79x33	48	2x1750
DULUX L 24 W XT	2	QT-M 2x26-42/220-240 S	4008321110022	123x79x33	54	2x1750

DULUX L 36 W

Lamp	lp	ECG type	EAN	LxWxH	System wattage in W	Lamp lumi- nous flux
DULUX L 36 W	1	QTi DALI 1x36 DIM	4050300870427	360x30x21	36	1x2900
DULUX L 36 W	2	QTi DALI 2x36 DIM	4050300870885	423x30x21	69	2x2900
DULUX L 36 W	1	QTi 1x36 DIM	4050300870625	360x30x21	36	1x2900
DULUX L 36 W	2	QTi 2x36 DIM	4050300870755	432x30c21	69	2x2900
DULUX L 36 W	1	QT 1x36 DIM	4008321645623	360x30x21	36	1x3350
DULUX L 36 W	2	QT 2x36 DIM	4008321645838	423x30x21	72.4	2x3350
DULUX L 36 W	1	QTi 1x14/24/21/39 GII	4008321383334	360x30x21	34	1x2750
DULUX L 36 W	2	QTi 2x14/24/21/39 GII	4008321383396	360x30x21	68	2x2800
DULUX L 36 W	1	QTP-OPTIMAL 1x18-40	4008321873743	280x30x21	35	1x2800
DULUX L 36 W	2	QTP-OPTIMAL 2x18-40	4008321873767	360x30x21	70	2x2800
DULUX L 36 W	1	QTP-DL 1x36-40	4008321117908	239x30x28	35	1x2900
DULUX L 36 W	2	QTP-DL 2x36-40	4008321117922	280x40x28	68	2x2900
DULUX L 36 W	1	QTP-M 1x26-42	4008321329134	103x67x31	35	1x2800
DULUX L 36 W	2	QTP-M 2x26-32	4008321329158	123x79x33	68	2x2800
DULUX L 36 W	2	QT-M 2x26-42/220-240 S	4008321110022	123x79x33	70	2x2800

DULUX L 36 W XT

Lamp	lp	ECG type	EAN	LxWxH	System wattage in W	Lamp lumi- nous flux
DULUX L 36 W XT	1	QTi DALI 1x36 DIM	4050300870427	360x30x21	36	1x2900
DULUX L 36 W XT	2	QTi DALI 2x36 DIM	4050300870885	423x30x21	69	2x2900
DULUX L 36 W XT	1	QTi 1x36 DIM	4050300870625	360x30x21	36	1x2900
DULUX L 36 W XT	2	QTi 2x36 DIM	4050300870755	423x30x21	69	2x2900
DULUX L 36 W XT	1	QTi 1x14/24/21/39 GII	4008321383334	360x30x21	34	1x2750
DULUX L 36 W XT	2	QTi 2x14/24/21/39 GII	4008321383396	360x30x21	68	2x2800
DULUX L 36 W XT	1	QTP-OPTIMAL 1x18-40	4008321873743	280x30x21	35	1x2800
DULUX L 36 W XT	2	QTP-OPTIMAL 2x18-40	4008321873767	360x30x21	70	2x2800
DULUX L 36 W XT	1	QTP-DL 1x36-40	4008321117908	239x30x28	35	1x2900
DULUX L 36 W XT	2	QTP-DL 2x36-40	4008321117922	280x40x28	68	2x2900
DULUX L 36 W XT	1	QTP-M 1x26-42	4008321329134	103x67x31	35	1x2800
DULUX L 36 W XT	2	QTP-M 2x26-32	4008321329158	123x79x33	68	2x2800
DULUX L 36 W XT	2	QT-M 2x26-42/220-240 S	4008321110022	123x79x33	70	2x2800



DULUX L 40 W

Lamp	lp	ECG type	EAN	LxWxH	System wattage in W	Lamp lumi- nous flux
DULUX L 40 W	1	QTi DALI 1x21/39 DIM	4050300870366	360x30x21	41.8	1x3500
DULUX L 40 W	2	QTi DALI 2x21/39 DIM	4050300870489	423x30x21	82	2x3500
DULUX L 40 W	1	QTi DALI-T/E 1x18-57 DIM	4008321060808	123x79x33	45	1x3500
DULUX L 40 W	2	QTi DALI-T/E 2x18-42 DIM	4008321060822	123x79x33	87	2x3500
DULUX L 40 W	1	QTi 1x21/39 DIM	4050300870564	360x30x21	41.8	1x3500
DULUX L 40 W	2	QTi 2x21/39 DIM	4050300870694	423x30x21	82	2x3500
DULUX L 40 W	1	QTi 1x14/24/21/39 GII	4008321383334	360x30x21	44	1x3500
DULUX L 40 W	2	QTi 2x14/24/21/39 GII	4008321383396	360x30x21	86	2x3500
DULUX L 40 W	1	QTP-OPTIMAL 1x18-40	4008321873743	280x30x21	44	1x3500
DULUX L 40 W	2	QTP-0PTIMAL 2x18-40	4008321873767	360x30x21	88	2x3500
DULUX L 40 W	1	QTP-DL 1x36-40	4008321117908	239x30x28	45	1x3600
DULUX L 40 W	2	QTP-DL 2x36-40	4008321117922	280x40x28	90	2x3650
DULUX L 40 W	1	QTP-M 1x26-42	4008321329134	103x67x31	43	1x3500

DULUX L 40 W CONSTANT

Lamp lumi- nous flux	System wattage in W	LxWxH	EAN	ECG type	lp	Lamp
1x3500	41.8	360x30x21	4050300870366	QTi DALI 1x21/39 DIM	1	DULUX L 40 W CONSTANT
2x3500	82	423x30x21	4050300870489	QTi DALI 2x21/39 DIM	2	DULUX L 40 W CONSTANT
1x3500	41.8	360x30x21	4050300870564	QTi 1x21/39 DIM	1	DULUX L 40 W CONSTANT
2x3500	82	423x30x21	4050300870694	QTi 2x21/39 DIM	2	DULUX L 40 W CONSTANT
1x3500	44	360x30x21	4008321383334	QTi 1x14/24/21/39 GII	1	DULUX L 40 W CONSTANT
2x3500	86	360x30x21	4008321383396	QTi 2x14/24/21/39 GII	2	DULUX L 40 W CONSTANT
1x3500	44	280x30x21	4008321873743	QTP-0PTIMAL 1x18-40	1	DULUX L 40 W CONSTANT
2x3500	88	360x30x21	4008321873767	QTP-0PTIMAL 2x18-40	2	DULUX L 40 W CONSTANT
1x3600	45	239x30x28	4008321117908	QTP-DL 1x36-40	1	DULUX L 40 W CONSTANT
2x3650	90	280x40x28	4008321117922	QTP-DL 2x36-40	2	DULUX L 40 W CONSTANT
1x3500	43	103x67x31	4008321329134	QTP-M 1x26-42	1	DULUX L 40 W CONSTANT
	86 44 88 45 90	360x30x21 280x30x21 360x30x21 239x30x28 280x40x28	4008321383396 4008321873743 4008321873767 4008321117908 4008321117922	QTI 2x14/24/21/39 GII QTP-0PTIMAL 1x18-40 QTP-0PTIMAL 2x18-40 QTP-DL 1x36-40 QTP-DL 2x36-40	1 2 1	DULUX L 40 W CONSTANT

DULUX L 55 W

Lamp	lp	ECG type	EAN	LxWxH	System wattage in W	Lamp lumi- nous flux
DULUX L 55 W	1	QTi DALI 1x28/54 DIM	4050300870809	360x30x21	59	1x4800
DULUX L 55 W	2	QTi DALI 2x28/54 DIM	4050300870502	423x30x21	115	2x4800
DULUX L 55 W	1	QTi 1x28/54 DIM	4050300870588	360x30x21	59	1x4800
DULUX L 55 W	2	QTi 2x28/54 DIM	4050300870717	423x30x21	115	2x4800
DULUX L 55 W	1	QTi 1x35/49/80 GII	4008321383372	360x30x21	59	1x4800
DULUX L 55 W	2	QTi 2x35/49/80 GII	4008321658951	424x30x21	119	2x4800
DULUX L 55 W	1	QTP5 1x54	4008321329394	280x30x21	55	1x4500
DULUX L 55 W	2	QTP5 2x54	4008321329097	360x30x21	107	2x4500
DULUX L 55 W	2	QT-FQ 2x80	4050300825564	424x30x21	122	2x4800
DULUX L 55 W	1	QTP-OPTIMAL 1x54-58	4008321873729	280x30x21	50	1x4800
DULUX L 55 W	2	QTP-0PTIMAL 2x54-58	4008321880253	360x30x21	110	2x4800
DULUX L 55 W	1	QTP-DL 1x55 GII	4008321390158	280x30x21	59	1x4800
DULUX L 55 W	2	QTP-DL 2x55 GII	4008321390172	360x30x21	116	2x4800
DULUX L 55 W	1	QTP-FC 1x55	4008321537041	103x67x31	59	1x4800



DULUX L 55 W CONSTANT

Lamp	lp	ECG type	EAN	LxWxH	System wattage in W	Lamp lumi- nous flux
DULUX L 55 W CONSTANT	1	QTi DALI 1x28/54 DIM	4050300870809	360x30x21	59	1x4800
DULUX L 55 W CONSTANT	2	QTi DALI 2x28/54 DIM	4050300870502	423x30x21	115	2x4800
DULUX L 55 W CONSTANT	1	QTi 1x28/54 DIM	4050300870588	360x30x21	59	1x4800
DULUX L 55 W CONSTANT	2	QTi 2x28/54 DIM	4050300870717	423x30x21	115	2x4800
DULUX L 55 W CONSTANT	1	QTi 1x35/49/80 GII	4008321383372	360x30x21	59	1x4800
DULUX L 55 W CONSTANT	2	QTi 2x35/49/80 GII	4008321658951	424x30x21	119	2x4800
DULUX L 55 W CONSTANT	1	QTP5 1x54	4008321329394	280x30x21	55	1x4500
DULUX L 55 W CONSTANT	2	QTP5 2x54	4008321329097	360x30x21	107	2x4500
DULUX L 55 W CONSTANT	2	QT-FQ 2x80	4050300825564	424x30x21	122	2x4800
DULUX L 55 W CONSTANT	1	QTP-OPTIMAL 1x54-58	4008321873729	280x30x21	50	1x4800
DULUX L 55 W CONSTANT	2	QTP-0PTIMAL 2x54-58	4008321880253	360x30x21	110	2x4800
DULUX L 55 W CONSTANT	1	QTP-DL 1x55 GII	4008321390158	280x30x21	59	1x4800
DULUX L 55 W CONSTANT	2	QTP-DL 2x55 GII	4008321390172	360x30x21	116	2x4800
DULUX L 55 W CONSTANT	1	QTP-FC 1x55	4008321537041	103x67x31	59	1x4800

DULUX L 55 W XT

Lamp	lp	ECG type	EAN	LxWxH	System wattage in W	Lamp lumi- nous flux
DULUX L 55 W XT	1	QTi DALI 1x28/54 DIM	4050300870809	360x30x21	59	1x4800
DULUX L 55 W XT	2	QTi DALI 2x28/54 DIM	4050300870502	423x30x21	115	2x4800
DULUX L 55 W XT	1	QTi 1x28/54 DIM	4050300870588	360x30x21	59	1x4800
DULUX L 55 W XT	1	QTi 1x35/49/80 GII	4008321383372	360x30x21	59	1x4800
DULUX L 55 W XT	2	QTi 2x35/49/80 GII	4008321658951	424x30x21	119	2x4800
DULUX L 55 W XT	1	QTP5 1x54	4008321329394	280x30x21	55	1x4500
DULUX L 55 W XT	2	QTP5 2x54	4008321329097	360x30x21	107	2x4500
DULUX L 55 W XT	2	QT-FQ 2x80	4050300825564	424x30x21	122	2x4800
DULUX L 55 W XT	1	QTP-OPTIMAL 1x54-58	4008321873729	280x30x21	50	1x4800
DULUX L 55 W XT	2	QTP-0PTIMAL 2x54-58	4008321880253	360x30x21	110	2x4800
DULUX L 55 W XT	1	QTP-DL 1x55 GII	4008321390158	280x30x21	59	1x4800
DULUX L 55 W XT	2	QTP-DL 2x55 GII	4008321390172	360x30x21	116	2x4800
DULUX L 55 W XT	1	QTP-FC 1x55	4008321537041	103x67x31	59	1x4800

DULUX L 80 W

Lamp	lp	ECG type	EAN	LxWxH	System wattage in W	Lamp lumi- nous flux
DULUX L 80 W	1	QTi DALI 1x35/49/80 DIM	4050300870342	360x30x21	88	1x6000
DULUX L 80 W	2	QTi DALI 2x35/49/80 DIM	4050300870441	423x30x21	165	2x6000
DULUX L 80 W	1	QTi 1x35/49/80 DIM	4050300870540	360x30x21	88	1x6000
DULUX L 80 W	2	QTi 2x35/49/80 DIM	4050300870984	423x30x21	165	2x6000
DULUX L 80 W	1	QT 1x80 DIM	4008321640314	360x30x21	82	1x6150
DULUX L 80 W	2	QT 2x80 DIM	4008321640413	423x30x21	163.2	2x6150
DULUX L 80 W	1	QTi 1x35/49/80 GII	4008321383372	360x30x21	85	1x6000
DULUX L 80 W	2	QTi 2x35/49/80 GII	4008321658951	424x30x21	167	2x6000
DULUX L 80 W	1	QTP5 1x80	4008321329059	360x30x21	86	1x6000
DULUX L 80 W	2	QT-FQ 2x80	4050300825564	424x30x21	175	2x6150



DULUX L 80 W CONSTANT

Lamp	lp	ECG type	EAN	LxWxH	System wattage in W	Lamp lumi- nous flux
DULUX L 80 W CONSTANT	1	QTi DALI 1x35/49/80 DIM	4050300870342	360x30x21	88	1x6000
DULUX L 80 W CONSTANT	2	QTi DALI 2x35/49/80 DIM	4050300870441	423x30x21	165	2x6000
DULUX L 80 W CONSTANT	1	QTi 1x35/49/80 DIM	4050300870540	360x30x21	88	1x6000
DULUX L 80 W CONSTANT	2	QTi 2x35/49/80 DIM	4050300870984	423x30x21	165	2x6000
DULUX L 80 W CONSTANT	1	QT 1x80 DIM	4008321640314	360x30x21	82	1x6150
DULUX L 80 W CONSTANT	2	QT 2x80 DIM	4008321640413	423x30x21	163.2	2x6150
DULUX L 80 W CONSTANT	1	QTi 1x35/49/80 GII	4008321383372	360x30x21	85	1x6000
DULUX L 80 W CONSTANT	2	QTi 2x35/49/80 GII	4008321658951	424x30x21	167	2x6000
DULUX L 80 W CONSTANT	1	QTP5 1x80	4008321329059	360x30x21	86	1x6000
DULUX L 80 W CONSTANT	2	QT-FQ 2x80	4050300825564	424x30x21	175	2x6150

DULUX L 16 W HE

Lamp	lp	ECG type	EAN	LxWxH	System wattage in W	Lamp lumi- nous flux
DULUX L 16 W HE	1	QTi 1x28/54/35/49 GII	4008321383358	360x30x21	18	1x1500
DULUX L 16 W HE	2	QTi 2x28/54/35/49 GII	4008321383419	360x30x21	35	2x1500
DULUX L 16 W HE	1	QTP5 1x14-35	4008321329035	280x30x21	17.5	1x1500
DULUX L 16 W HE	2	QTP5 2x14-35	4008321329073	360x30x21	34	2x1500

DULUX L 22 W HE

Lamp	lp	ECG type	EAN	LxWxH	System wattage in W	Lamp lumi- nous flux
DULUX L 22 W HE	1	QTi DALI 1x21/39 DIM	4050300870366	360x30x21	23.1	1x2000
DULUX L 22 W HE	2	QTi DALI 2x21/39 DIM	4050300870489	423x30x21	45	2x2000
DULUX L 22 W HE	1	QTi 1x21/39 DIM	4050300870564	360x30x21	23.1	1x2000
DULUX L 22 W HE	2	QTi 2x21/39 DIM	4050300870694	423x30x21	45	2x2000
DULUX L 22 W HE	1	QTi 1x28/54/35/49 GII	4008321383358	360x30x21	25	1x2200
DULUX L 22 W HE	2	QTi 2x28/54/35/49 GII	4008321383419	360x30x21	49	2x2200
DULUX L 22 W HE	2	QTP5 2x14-35	4008321329073	360x30x21	48	2x2055
DULUX L 22 W HE	1	QTP5 1x14-35	4008321329035	280x30x21	24	1x2055

DULUX L 26 W HE

Lamp	lp	ECG type	EAN	LxWxH	System wattage in W	Lamp lumi- nous flux
DULUX L 26 W HE	1	QTi DALI 1x28/54 DIM	4050300870809	360x30x21	30.1	1x2700
DULUX L 26 W HE	2	QTi DALI 2x28/54 DIM	4050300870502	423x30x21	60.2	2x2700
DULUX L 26 W HE	1	QTi 1x28/54 DIM	4050300870588	360x30x21	30.1	1x2700
DULUX L 26 W HE	2	QTi 2x28/54 DIM	4050300870717	423x30x21	60.2	2x2700
DULUX L 26 W HE	1	QT 1x28 DIM	4008321640390	360x30x21	30.8	1x2600
DULUX L 26 W HE	2	QT 2x28 DIM	4008321640499	423x30x21	59.8	2x2600
DULUX L 26 W HE	1	QTi 1x28/54/35/49 GII	4008321383358	360x30x21	30	1x2600
DULUX L 26 W HE	1	QTi 1x35/49/80 GII	4008321383372	360x30x21	30	1x2600
DULUX L 26 W HE	2	QTi 2x28/54/35/49 GII	4008321383419	360x30x21	58	2x2600
DULUX L 26 W HE	2	QTi 2x35/49/80 GII	4008321658951	424x30x21	61	2x2700
DULUX L 26 W HE	1	QTP5 1x14-35	4008321329035	280x30x21	29	1x2470
DULUX L 26 W HE	2	QTP5 2x14-35	4008321329073	360x30x21	57	2x2470



DULUX L 28 W HE

Lamp	lp	ECG type	EAN	LxWxH	System wattage in W	Lamp lumi- nous flux
DULUX L 28 W HE	1	QTi DALI 1x28/54 DIM	4050300870809	360x30x21	30.1	1x2700
DULUX L 28 W HE	2	QTi DALI 2x28/54 DIM	4050300870502	423x30x21	60.2	2x2700
DULUX L 28 W HE	1	QTi 1x28/54 DIM	4050300870588	360x30x21	30.1	1x2800
DULUX L 28 W HE	2	QTi 2x28/54 DIM	4050300870717	423x30x21	60.2	2x2800
DULUX L 28 W HE	1	QT 1x28 DIM	4008321640390	360x30x21	30.8	1x2600
DULUX L 28 W HE	2	QT 2x28 DIM	4008321640499	423x30x21	59.8	2x2600
DULUX L 28 W HE	1	QTi 1x28/54/35/49 GII	4008321383358	360x30x21	31	1x2700
DULUX L 28 W HE	1	QTi 1x35/49/80 GII	4008321383372	360x30x21	31	1x2700
DULUX L 28 W HE	2	QTi 2x14/24/21/39 GII	4008321383396	360x30x21	60	2x2750
DULUX L 28 W HE	2	QTi 2x28/54/35/49 GII	4008321383419	360x30x21	60	2x2700
DULUX L 28 W HE	2	QTi 2x35/49/80 GII	4008321658951	424x30x21	59	2x2650
DULUX L 28 W HE	1	QTP5 1x14-35	4008321329035	280x30x21	28.5	1x2550
DULUX L 28 W HE	2	QTP5 2x14-35	4008321329073	360x30x21	56	2x2525

DULUX F 18 W

Lamp	lp	ECG type	EAN	LxWxH	System wattage in W	Lamp lumi- nous flux
DULUX F 18 W	1	QTi DALI 1x18 DIM	4050300870403	360x30x21	18	1x1100
DULUX F 18 W	2	QTi DALI 2x18 DIM	4050300870526	423x30x21	37	2x1100
DULUX F 18 W	3	QTi DALI 3x18 DIM	4008321069979	360x40x21	53.6	3x1100
DULUX F 18 W	4	QTi DALI 4x18 DIM	4008321070050	360x40x21	69.3	4x1100
DULUX F 18 W	1	QTi 1x18 DIM	4050300870601	360x30x21	18	1x1100
DULUX F 18 W	2	QTi 2x18 DIM	4050300870960	423x30x21	37	2x1100
DULUX F 18 W	3	QTi 3x18 DIM	4008321069931	360x40x21	53.6	3x1100
DULUX F 18 W	4	QTi 4x18 DIM	4008321070012	360x40x21	69.3	4x1100
DULUX F 18 W	1	QTP-OPTIMAL 1x18-40	4008321873743	280x30x21	18	1x1050
DULUX F 18 W	2	QTP-OPTIMAL 2x18-40	4008321873767	360x30x21	33	2x1050
DULUX F 18 W	1	QTP-DL 1x18-24	4008321117861	239x30x28	18	1x1100
DULUX F 18 W	2	QTP-DL 2x18-24	4008321117885	239x40x28	36	2x1100
DULUX F 18 W	1	QTP-M 1x26-42	4008321329134	103x67x31	19	1x1050
DULUX F 18 W	2	QTP-M 2x26-32	4008321329158	123x79x33	36	2x1050
DULUX F 18 W	1	QT-EC0 1x18-24/220-240 S	4050300638560	80x40x22	18	1x1000
DULUX F 18 W	1	QT-EC0 1x18-24/220-240 L	4050300660417	150x22x22	18	1x1000



DULUX F 24 W

Lamp	lp	ECG type	EAN	LxWxH	System wattage in W	Lamp lumi- nous flux
DULUX F 24 W	1	QTi DALI 1x14/24 DIM	4050300870380	360x30x21	25	1x1700
DULUX F 24 W	2	QTi DALI 2x14/24 DIM	4050300870861	423x30x21	49	2x1700
DULUX F 24 W	3	QTi DALI 3x14/24 DIM	4008321069955	360x40x21	73.4	3x1700
DULUX F 24 W	4	QTi DALI 4x14/24 DIM	4008321070036	360x40x21	97.6	4x1700
DULUX F 24 W	1	QTi 1x14/24 DIM	4050300870922	360x30x21	25	1x1700
DULUX F 24 W	2	QTi 2x14/24 DIM	4050300870946	423x30x21	49	2x1700
DULUX F 24 W	3	QTi 3x14/24 DIM	4008321069719	360x40x21	74	3x1700
DULUX F 24 W	4	QTi 4x14/24 DIM	4008321069993	360x40x21	97.6	4x1800
DULUX F 24 W	1	QTP-OPTIMAL 1x18-40	4008321873743	280x30x21	25	1x1650
DULUX F 24 W	2	QTP-0PTIMAL 2x18-40	4008321873767	360x30x21	50	2x1650
DULUX F 24 W	1	QTP-DL 1x18-24	4008321117861	239x30x28	26	1x1700
DULUX F 24 W	2	QTP-DL 2x18-24	4008321117885	239x40x28	49	2x1700
DULUX F 24 W	1	QTP-M 1x26-42	4008321329134	103x67x31	25	1x1650
DULUX F 24 W	2	QTP-M 2x26-32	4008321329158	123x79x33	48	2x1650
DULUX F 24 W	2	QT-M 2x26-42/220-240 S	4008321110022	123x79x33	54	2x1700
DULUX F 24 W	1	QT-EC0 1x18-24/220-240 S	4050300638560	80x40x22	22.5	1x1500
DULUX F 24 W	1	QT-EC0 1x18-24/220-240 L	4050300660417	150x22x22	22.5	1x1500

DULUX F 36 W

Lamp	lp	ECG type	EAN	LxWxH	System wattage in W	Lamp lumi- nous flux
DULUX F 36 W	1	QTi DALI 1x36 DIM	4050300870427	360x30x21	36	1x2900
DULUX F 36 W	2	QTi DALI 2x36 DIM	4050300870885	423x30x21	69	2x2900
DULUX F 36 W	1	QTi 1x36 DIM	4050300870625	360x30x21	36	1x2900
DULUX F 36 W	2	QTi 2x36 DIM	4050300870755	423x30x21	69	2x2900
DULUX F 36 W	1	QTi 1x14/24/21/39 GII	4008321383334	360x30x21	34	1x2750
DULUX F 36 W	2	QTi 2x14/24/21/39 GII	4008321383396	360x30x21	66	2x2800
DULUX F 36 W	1	QTP-0PTIMAL 1x18-40	4008321873743	280x30x21	34	1x2700
DULUX F 36 W	2	QTP-0PTIMAL 2x18-40	4008321873767	360x30x21	67	2x2700
DULUX F 36 W	1	QTP-DL 1x36-40	4008321117908	239x30x28	35	1x2800
DULUX F 36 W	2	QTP-DL 2x36-40	4008321117922	280x40x28	68	2x2800
DULUX F 36 W	1	QTP-M 1x26-42	4008321329134	103x67x31	35	1x2700
DULUX F 36 W	2	QTP-M 2x26-32	4008321329158	123x79x33	68	2x2700
DULUX F 36 W	2	QT-M 2x26-42/220-240 S	4008321110022	123x79x33	70	2x2700

DULUX S/E 7 W

Lamp	lp	ECG type	EAN	LxWxH	System wattage in W	Lamp lumi- nous flux
DULUX S/E 7 W	1	QT-EC0 1x4-16/220-240 S	4050300638584	80x40x22	9	1x400
DULUX S/E 7 W	1	QT-EC0 1x4-16/220-240 L	4050300660370	150x22x22	9	1x400
DULUX S/E 7 W	2	QT-EC0 2x5-11/220-240 S	4050300821504	80x40x22	15	2x400

DULUX S/E 9 W

Lamp	lp	ECG type	EAN	LxWxH	System wattage in W	Lamp lumi- nous flux
DULUX S/E 9 W	1	QTP-D/E 1x10-13	4008321181572	93x58x29	9.5	1x600
DULUX S/E 9 W	2	QTP-D/E 2x10-13	4008321181596	123x79x33	18	2x600
DULUX S/E 9 W	1	QT-EC0 1x4-16/220-240 S	4050300638584	80x40x22	10	1x600
DULUX S/E 9 W	1	QT-EC0 1x4-16/220-240 L	4050300660370	150x22x22	10	1x600
DULUX S/E 9 W	2	QT-EC0 2x5-11/220-240 S	4050300821504	80x40x22	18	2x550



DULUX S/E 11 W

Lamp	lp	ECG type	EAN	LxWxH	System wattage in W	Lamp lumi- nous flux
DULUX S/E 11 W	1	QTP-D/E 1x10-13	4008321181572	93x58x29	14	1x900
DULUX S/E 11 W	2	QTP-D/E 2x10-13	4008321181596	123x79x33	28	2x950
DULUX S/E 11 W	1	QT-EC0 1x4-16/220-240 S	4050300638584	80x40x22	13	1x900
DULUX S/E 11 W	1	QT-EC0 1x4-16/220-240 L	4050300660370	150x22x22	13	1x900
DULUX S/E 11 W	2	QT-EC0 2x5-11/220-240 S	4050300821504	80x40x22	24	2x700

DULUX D/E 10 W

Lamp	lp	ECG type	EAN	LxWxH	System wattage in W	Lamp lumi- nous flux
DULUX D/E 10 W	1	QTP-D/E 1x10-13	4008321181572	93x58x29	12	1x600
DULUX D/E 10 W	2	QTP-D/E 2x10-13	4008321181596	123x79x33	21	2x600
DULUX D/E 10 W	1	QT-EC0 1x4-16/220-240 S	4050300638584	80x40x22	11.5	1x600
DULUX D/E 10 W	1	QT-EC0 1x4-16/220-240 L	4050300660370	150x22x22	11.5	1x600
DULUX D/E 10 W	2	QT-EC0 2x5-11/220-240 S	4050300821504	80x40x22	20	2x600

DULUX D/E 13 W

Lamp	lp	ECG type	EAN	LxWxH	System wattage in W	Lamp lumi- nous flux
DULUX D/E 13 W	1	QTP-D/E 1x10-13	4008321181572	93x58x29	15	1x900
DULUX D/E 13 W	2	QTP-D/E 2x10-13	4008321181596	123x79x33	29	2x900
DULUX D/E 13 W	1	QT-EC0 1x4-16/220-240 S	4050300638584	80x40x22	14	1x850
DULUX D/E 13 W	1	QT-EC0 1x4-16/220-240 L	4050300660370	150x22x22	14	1x850

DULUX D/E 18 W

Lamp	lp	ECG type	EAN	LxWxH	System wattage in W	Lamp lumi- nous flux
DULUX D/E 18 W	1	QTi DALI-T/E 1x18-57 DIM	4008321060808	123x79x33	20	1x1200
DULUX D/E 18 W	2	QTi DALI-T/E 2x18-42 DIM	4008321060822	123x79x33	38	2x1200
DULUX D/E 18 W	1	QTi-T/E 1x18-57 DIM	4008321060860	123x79x33	20	1x1200
DULUX D/E 18 W	2	QTi-T/E 2x18-42 DIM	4008321060846	123x79x33	38	2x1200
DULUX D/E 18 W	1	QTP-T/E 1X18, (2X18)	4008321537065	103x67x31	19	1x1200
DULUX D/E 18 W	2	QTP-T/E (1X18), 2X18	4008321537065	103x67x31	36	2x1200
DULUX D/E 18 W	1	QT-EC0 1x18-21/220-240 S	4050300794907	80x40x22	19	1x1150
DULUX D/E 18 W	2	QT-EC0 T/E 2x18/220-240	4050300803982	150x41x28	36	2x1150

DULUX D/E 26 W

Lamp	lp	ECG type	EAN	LxWxH	System wattage in W	Lamp lumi- nous flux
DULUX D/E 26 W	1	QTi DALI-T/E 1x18-57 DIM	4008321060808	123x79x33	29	1x1800
DULUX D/E 26 W	2	QTi DALI-T/E 2x18-42 DIM	4008321060822	123x79x33	56	2x1800
DULUX D/E 26 W	1	QTi-T/E 1x18-57 DIM	4008321060860	123x79x33	29	1x1800
DULUX D/E 26 W	2	QTi-T/E 2x18-42 DIM	4008321060846	123x79x33	56	2x1800
DULUX D/E 26 W	1	QTP-T/E 1x26-42, (2x26)	4008321537089	103x67x31	28	1x1750
DULUX D/E 26 W	2	QTP-T/E (1x26-42), 2x26	4008321537089	103x67x31	54	2x1750
DULUX D/E 26 W	1	QTP-M 1x26-42	4008321329134	103x67x31	27	1x1750
DULUX D/E 26 W	2	QTP-M 2x26-32	4008321329158	123x79x33	53	2x1750
DULUX D/E 26 W	2	QT-M 2x26-42/220-240 S	4008321110022	123x79x33	54	2x1800
DULUX D/E 26 W	1	QT-EC0 1x26/220-240 S	4008321065971	80x40x22	23.5	1x1600
DULUX D/E 26 W	2	QT-EC0 T/E 2x26/220-240	4050300804002	150x41x28	53	2x1750



DULUX D/E 26 W XT

Lamp	lp	ECG type	EAN	LxWxH	System wattage in W	Lamp lumi- nous flux
DULUX D/E 26 W XT	1	QTP-T/E 1x26-42, (2x26)	4008321537089	103x67x31	28	1x1750
DULUX D/E 26 W XT	2	QTP-T/E (1x26-42), 2x26	4008321537089	103x67x31	54	2x1750
DULUX D/E 26 W XT	1	QTP-M 1x26-42	4008321329134	103x67x31	27	1x1750
DULUX D/E 26 W XT	2	QTP-M 2x26-32	4008321329158	123x79x33	53	2x1750
DULUX D/E 26 W XT	2	QT-EC0 T/E 2x26/220-240	4050300804002	150x41x28	54	2x1800
DULUX D/E 26 W XT	1	QT-EC0 1x26/220-240 S	4008321065971	80x40x22	23.5	1x1600
DULUX D/E 26 W XT	2	QT-EC0 T/E 2x26/220-240	4050300804002	150x41x28	53	2x1750

DULUX T/E 13 W

Lamp	lp	ECG type	EAN	LxWxH	System wattage in W	Lamp lumi- nous flux
DULUX T/E 13 W	1	QTP-D/E 1x10-13	4008321181572	93x58x29	15	1x900
DULUX T/E 13 W	2	QTP-D/E 2x10-13	4008321181596	123x79x33	29	2x900
DULUX T/E 13 W	1	QT-EC0 1x4-16/220-240 S	4050300638584	80x40x22	14	1x800
DULUX T/E 13 W	1	QT-EC0 1x4-16/220-240 L	4050300660370	150x22x22	14	1x800

DULUX T/E 18 W

Lamp	lp	ECG type	EAN	LxWxH	System wattage in W	Lamp lumi- nous flux
DULUX T/E 18 W	1	QTi DALI-T/E 1x18-57 DIM	4008321060808	123x79x33	20	1x1200
DULUX T/E 18 W	2	QTi DALI-T/E 2x18-42 DIM	4008321060822	123x79x33	38	2x1200
DULUX T/E 18 W	1	QTi-T/E 1x18-57 DIM	4008321060860	123x79x33	20	1x1200
DULUX T/E 18 W	2	QTi-T/E 2x18-42 DIM	4008321060846	123x79x33	38	2x1200
DULUX T/E 18 W	1	QTP-T/E 1X18, (2X18)	4008321537065	103x67x31	19	1x1200
DULUX T/E 18 W	2	QTP-T/E (1X18), 2X18	4008321537065	103x67x31	36	2x1200
DULUX T/E 18 W	1	QT-EC0 1x18-21/220-240 S	4050300794907	80x40x22	19	1x1150
DULUX T/E 18 W	2	QT-EC0 T/E 2x18/220-240	4050300803982	150x41x28	36.5	2x1150

DULUX T/E 26 W

Lamp	lp	ECG type	EAN	LxWxH	System wattage in W	Lamp lumi- nous flux
DULUX T/E 26 W	1	QTi DALI-T/E 1x18-57 DIM	4008321060808	123x79x33	29	1x1800
DULUX T/E 26 W	2	QTi DALI-T/E 2x18-42 DIM	4008321060822	123x79x33	56	2x1800
DULUX T/E 26 W	1	QTi-T/E 1x18-57 DIM	4008321060860	123x79x33	29	1x1800
DULUX T/E 26 W	2	QTi-T/E 2x18-42 DIM	4008321060846	123x79x33	56	2x1800
DULUX T/E 26 W	1	QTP-T/E 1x26-42, (2x26)	4008321537089	103x67x31	28	1x1750
DULUX T/E 26 W	2	QTP-T/E (1x26-42), 2x26	4008321537089	103x67x31	54	2x1750
DULUX T/E 26 W	1	QTP-M 1x26-42	4008321329134	103x67x31	27	1x1750
DULUX T/E 26 W	2	QTP-M 2x26-32	4008321329158	123x79x33	53	2x1750
DULUX T/E 26 W	2	QT-M 2x26-42/220-240 S	4008321110022	123x79x33	54	2x1800
DULUX T/E 26 W	1	QT-EC0 1x26/220-240 S	4008321065971	80x40x22	23.5	1x1600
DULUX T/E 26 W	2	QT-EC0 T/E 2x26/220-240	4050300804002	150x41x28	53	2x1750



DULUX T/E 26 W CONSTANT

Lamp	lp	ECG type	EAN	LxWxH	System wattage in W	Lamp lumi- nous flux
DULUX T/E 26 W CONSTANT	1	QTi DALI-T/E 1x18-57 DIM	4008321060808	123x79x33	29	1x1800
DULUX T/E 26 W CONSTANT	2	QTi DALI-T/E 2x18-42 DIM	4008321060822	123x79x33	56	2x1800
DULUX T/E 26 W CONSTANT	1	QTi-T/E 1x18-57 DIM	4008321060860	123x79x33	29	1x1800
DULUX T/E 26 W CONSTANT	2	QTi-T/E 2x18-42 DIM	4008321060846	123x79x33	56	2x1800
DULUX T/E 26 W CONSTANT	1	QTP-T/E 1x26-42, (2x26)	4008321537089	103x67x31	28	1x1750
DULUX T/E 26 W CONSTANT	2	QTP-T/E (1x26-42), 2x26	4008321537089	103x67x31	54	2x1750
DULUX T/E 26 W CONSTANT	1	QTP-M 1x26-42	4008321329134	103x67x31	27	1x1750
DULUX T/E 26 W CONSTANT	2	QTP-M 2x26-32	4008321329158	123x79x33	53	2x1750
DULUX T/E 26 W CONSTANT	2	QT-M 2x26-42/220-240 S	4008321110022	123x79x33	54	2x1800

DULUX T/E 32 W

Lamp	lp	ECG type	EAN	LxWxH	System wattage in W	Lamp lumi- nous flux
DULUX T/E 32 W	1	QTi DALI-T/E 1x18-57 DIM	4008321060808	123x79x33	36	1x2400
DULUX T/E 32 W	2	QTi DALI-T/E 2x18-42 DIM	4008321060822	123x79x33	69	2x2400
DULUX T/E 32 W	1	QTi-T/E 1x18-57 DIM	4008321060860	123x79x33	36	1x2400
DULUX T/E 32 W	2	QTi-T/E 2x18-42 DIM	4008321060846	123x79x33	69	2x2400
DULUX T/E 32 W	1	QTP-T/E 1x26-42, (2x26)	4008321537089	103x67x31	35	1x2400
DULUX T/E 32 W	1	QTP-M 1x26-42	4008321329134	103x67x31	35	1x2400
DULUX T/E 32 W	2	QTP-M 2x26-32	4008321329158	123x79x33	68	2x2400
DULUX T/E 32 W	2	QT-M 2x26-42/220-240 S	4008321110022	123x79x33	70	2x2400

DULUX T/E 32 W CONSTANT

Lamp	lp	ECG type	EAN	LxWxH	System wattage in W	Lamp lumi- nous flux
DULUX T/E 32 W CONSTANT	1	QTi DALI-T/E 1x18-57 DIM	4008321060808	123x79x33	36	1x2400
DULUX T/E 32 W CONSTANT	2	QTi DALI-T/E 2x18-42 DIM	4008321060822	123x79x33	69	2x2400
DULUX T/E 32 W CONSTANT	1	QTi-T/E 1x18-57 DIM	4008321060860	123x79x33	36	1x2400
DULUX T/E 32 W CONSTANT	2	QTi-T/E 2x18-42 DIM	4008321060846	123x79x33	69	2x2400
DULUX T/E 32 W CONSTANT	1	QTP-T/E 1x26-42, (2x26)	4008321537089	103x67x31	35	1x2400
DULUX T/E 32 W CONSTANT	1	QTP-M 1x26-42	4008321329134	103x67x31	35	1x2400
DULUX T/E 32 W CONSTANT	2	QTP-M 2x26-32	4008321329158	123x79x33	68	2x2400
DULUX T/E 32 W CONSTANT	2	QT-M 2x26-42/220-240 S	4008321110022	123x79x33	70	2x2400

DULUX T/E 32 W XT

Lamp	lp	ECG type	EAN	LxWxH	System wattage in W	Lamp lumi- nous flux
DULUX T/E 32 W XT	1	QTi DALI-T/E 1x18-57 DIM	4008321060808	123x79x33	36	1x2400
DULUX T/E 32 W XT	2	QTi DALI-T/E 2x18-42 DIM	4008321060822	123x79x33	69	2x2400
DULUX T/E 32 W XT	1	QTi-T/E 1x18-57 DIM	4008321060860	123x79x33	36	1x2400
DULUX T/E 32 W XT	2	QTi-T/E 2x18-42 DIM	4008321060846	123x79x33	69	2x2400
DULUX T/E 32 W XT	1	QTP-T/E 1x26-42, (2x26)	4008321537089	103x67x31	35	1x2400
DULUX T/E 32 W XT	1	QTP-M 1x26-42	4008321329134	103x67x31	35	1x2400
DULUX T/E 32 W XT	2	QTP-M 2x26-32	4008321329158	123x79x33	68	2x2400
DULUX T/E 32 W XT	2	QT-M 2x26-42/220-240 S	4008321110022	123x79x33	70	2x2400



DULUX T/E 42 W

Lamp	lp	ECG type	EAN	LxWxH	System wattage in W	Lamp lumi- nous flux
DULUX T/E 42 W	1	QTi DALI-T/E 1x18-57 DIM	4008321060808	123x79x33	47	1x3200
DULUX T/E 42 W	2	QTi DALI-T/E 2x18-42 DIM	4008321060822	123x79x33	90	2x3200
DULUX T/E 42 W	1	QTi-T/E 1x18-57 DIM	4008321060860	123x79x33	47	1x3200
DULUX T/E 42 W	2	QTi-T/E 2x18-42 DIM	4008321060846	123x79x33	90	2x3200
DULUX T/E 42 W	1	QTP-T/E 1x26-42, (2x26)	4008321537089	103x67x31	45	1x3200
DULUX T/E 42 W	1	QTP-M 1x26-42	4008321329134	103x67x31	46	1x3200
DULUX T/E 42 W	1	QTP-M 2x26-32	4008321329158	123x79x33	46	1x3200
DULUX T/E 42 W	2	QT-M 2x26-42/220-240 S	4008321110022	123x79x33	92	2x3200

DULUX T/E 42 W CONSTANT

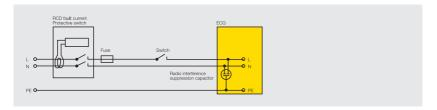
Lamp	lp	ECG type	EAN	LxWxH	System wattage in W	Lamp lumi- nous flux
DULUX T/E 42 W CONSTANT	1	QTi DALI-T/E 1x18-57 DIM	4008321060808	123x79x33	47	1x3200
DULUX T/E 42 W CONSTANT	2	QTi DALI-T/E 2x18-42 DIM	4008321060822	123x79x33	90	2x3200
DULUX T/E 42 W CONSTANT	1	QTi-T/E 1x18-57 DIM	4008321060860	123x79x33	47	1x3200
DULUX T/E 42 W CONSTANT	2	QTi-T/E 2x18-42 DIM	4008321060846	123x79x33	90	2x3200
DULUX T/E 42 W CONSTANT	1	QTP-T/E 1x26-42, (2x26)	4008321537089	103x67x31	45	1x3200
DULUX T/E 42 W CONSTANT	1	QTP-M 1x26-42	4008321329134	103x67x31	46	1x3200
DULUX T/E 42 W CONSTANT	1	QTP-M 2x26-32	4008321329158	123x79x33	46	1x3200
DULUX T/E 42 W CONSTANT	2	QT-M 2x26-42/220-240 S	4008321110022	123x79x33	92	2x3200



POWERTRONIC®					
Lamp	lp	ECG type	EAN	LxWxH	System wattage in watts with ECG
HCI-E/P, HCI-T, HCI-ET, HCI-TT	1	PTo 35/220-240	4008321956323	133x77x48	43
NAV-E, NAV-T, HCI-TT, HCI-E/P, HCI-T, HCI-ET	1	PTo 50/220-240 3DIM	4008321956347	133x77x48	55
NAV-E, NAV-T, NAV-TS, HCI-T, HCI-TT, HCI-E/P, HCI-TS, HQI-T, HCI-ET, HQI-TS Excellence, HQI-E	1	PTo 70/220-240 3DIM	4008321959355	133x77x48	80
NAV-E, NAV-T, HCI-TT, HCI-E/P	1	PTo 100/220-240 3DIM	4008321956361	158x94x42	109
NAV-E, NAV-T, NAV-TS, HCI-TT, HCI-E/P, HCI-TS, HQI-T, HQI-TS Excellence, HQI-E	1	PTo 150/220-240 3DIM	4008321956385	158x94x42	160
NAV-E, NAV-T, NAV-TS, HCI-TT, HCI-TM, HQI-TS, HQI-E/P, HQI-T, HQI-E	1	PTo 250/220-240 3DIM	4008321863669	190x70x60	270
HCI-TF, HCI-TC	1	PTi 20/220-240 S	4008321353290	97x43x30	23
	1	PTi 20/220-240 I	4008321404763	204x50x32	23
HCI-T, HCI-E/P, HCI-TC, HCI-TF, HCI-PAR	1	PTi 35/220-240 S	4008321073112	110x75x30	43
	1	PTi 35/220-240 I	4008321099488	171x83x32	43
	1	PTi 35/220-240 S MINI	4008321955906	97x43x30	43
	1	PT-FIT 35/220-240 S	4008321386625	110x75x30	43
	1	PT-FIT 35/220-240 I	4008321377661	171x83x32	43
HCI-T, HCI-TC, HCI-E/P	1	PTi 50/220-240 S	4008321955852	110x75x30	55
	1	PTi 50/220-240 I	4008321955869	171x83x32	55
	1	PT-FIT 50 220-240 S	4008321648693	110x75x30	55
	1	PT-FIT 50 220-240 I	4008321648679	171x83x32	55
HCI-T, HCI-TC, HCI-TS, HCI-E/P, HCI-PAR,	1	PTi 70/220-240 S	4008321049629	110x75x30	80
HQI-T, HQI-TS Excellence, HQI-E	1	PTi 70/220-240 I	4008321099501	171x83x32	80
	1	PT-FIT 70/220-240 S	4008321386649	110x75x30	80
	1	PT-FIT 70/220-240 I	4008321377685	171x83x32	80
HCI-T, HCI-E/P	1	PTi 100/220-240 S	4008321926630	150x85x31	109
	1	PTi 100/220-240 I	4008321926654	212x93x33	109
HCI-T, HCI-TS, HCI-E/P, HQI-T,	1	PTi 150/220-240 S	4008321188090	150x85x31	160
HQI-TS Excellence, HQI-E, HQI-R	1	PTi 150/220-240 I	4008321915535	212x93x33	160

HALOTRONIC® Lamp	ECG type	EAN	LxWxH	System wattage in W	Load range in W	Dimmer
Low-voltage halogen	HTi DALI 105/230-240 DIM	4008321420633	170x44x34	111	35-105	
	HTL 105/230-240	4008321927019	170x44x34	111	35-105	L,C
	HTL 225/230-240	4008321927026	170x44x34	234	50-225	T,C
	HTM 70/230-240	4050300442310	108x52x33	74	20-70	L,C
	HTM 105/230-240	4050300442334	108x52x33	111	35-105	L,C
	HTM 150/230-240	4050300581415	153x54x36	157	50-150	L,C
	HTN 75/230-240 I	4008321073037	104x33x22	79	20-75	C
	ET-PARROT® 70/220-240 I	4008321111593	128x38x31	74	20-70	L,C
	ET-PARROT® 105/220-240 I	4008321111579	128x38x31	111	35-105	T,C





The following installation and operating instructions have been included to help you to get the most out of your electronic control gears.

Requirements

The requirements to be met by lighting systems with luminaires operated with ECGs fall into the following categories:

- 1. Residual currents/residual current detector
- 2. Capacity for automatic cutouts/switch-on currents
- 3. ECGs in 3-phase operation (overvoltages/undervoltages/missing neutral conductor)
- 4. ECGs in emergency lighting systems (voltage ranges and switch-on times)
- 5. Power factor/compensation
- 6. Permissible cable lengths
- 7. DALI ECGs with Touch DIM®/corridor function should not be operated on open DALI lines
- 8. Faults in infrared control/transmission systems (IR remote control, sound transmission, audio frequency ripple control, paging systems)
- 9. Dimming mode
- 10. Luminaires with ECGs
- 11. Ambient and ECG temperatures
- 12. ECGs for outdoor luminaires
- 13. Wiring of ECGs
- 14. Lifespan and reliability of ECGs

For more detailed information see the Technical Guides at www.osram.com/oem-download



1. Residual currents/residual current detector Problem

For ECGs with protective earth (PE), both the high shortduration inrush current and the small leakage current from the interference suppression capacitors in the ECGs can triager the residual current detector.

Solution

- Distribute luminaires across 3 phases and use 3-phase circuit breakers
- Use surge-current-resistant, short-delay circuit breakers
- If permissible, use 30 mA RCDs

2. Capacity for automatic cutouts

In a choke/starter circuit, lamps ignite at staggered intervals; in an ECG circuit, all the fluorescent lamps ignite simultaneously.

On switch-on at peak voltage, the storage capacitors of electronic control gears cause a high but very brief current pulse.

In this case, the simultaneous charging of these capacitors in ECG operation can mean a higher system switch-on current than with a choke/starter circuit.

This reduces the maximum number of luminaires permitted per automatic line protection unit (see tables on the following pages).

For example, the maximum number of luminaires permitted on a 10 A automatic system reduces from 15 luminaires with 2 x 58 W lamps with conventional control gear in a twin circuit to 8 luminaires in an ECG circuit. In the case of PTo, the maximum permitted number of luminaires on a 10 A cutout is reduced to 7 PTo 50 W. OSRAM offers an inrush current limiter EBN for POWERTRONIC® devices.

The EBN-OS restricts the switch-on current, which means that a larger number of ECGs can be connected to an automatic cutout (see table on page 16.99).

When using the values given in the tables, please note the following:

- In ECG operation, the load data relates to switching on at peak voltage
- Circuit breaker type and characteristics:

The specified load from fluorescent lamps and the associated control gears applies to circuit breakers of Type 5 SL and 5 SX with B characteristics.

If the above circuit breaker types with C characteristics are used, the number of permitted luminaires for ECG operation can be increased by 70 % (please observe VDE-0100-410 in particular)

- Circuit breaker design:

The specified loading is for single-pole circuit breakers. When multi-pole circuit breakers (2-pole, 3-pole) are used, the number of permitted luminaires is reduced by 20 %.

- Lamp switch-on:

The specified load applies:

- to the joint, group-wise starting of the relevant number of luminaires in "choke operation"
- to the maximum permissible number of luminaires switched together (with one switching operation) in ECG operation
- Circuit impedance:

The specified load applies with reference to a line impedance of $800~m\Omega$ (corresponding to a 15 m long cable with a diameter of 1.5 mm² from the distribution board to the first luminaire and a further distance of 20~m to the middle of the circuit; at a line impedance of $400~m\Omega$, the permitted values are reduced by 10~%, and by 20~% at a line impedance of $200~m\Omega$)



Inrush currents for ECGs measured at $U_N = 230 \text{ V}_{AC}$

QTP-OPTIMAL 2x54-58

QTP5 3x14, 4x14

QT-FQ 2x80

57

40

39

150

200

230

8 13

12 19

5 9

ECG	I _p [A]	Т _н [μs]	no. c on ci brea	imum of ECGs ircuit kers 16 A	ECG	I _p [A]	Τ _н [μs]	on cir break	f ECGs rcuit
QUICKTRONIC® INTELLIGENT	dimmab	le (DALI/1	.10 V D	IM) for	QUICKTRONIC® QT-FIT5 fo				
T5 and T8 fluorescent lamps					QT-FIT5 1x14-35	24	230	17	28
QTi (DALI) 1x14/24 DIM	25	175	17	28	QT-FIT5 2x14-35	40	200	12	19
QTi (DALI) 1x18 DIM	25	175	17	28	QT-FIT5 3x14, 4x14	40	200	12	19
QTi (DALI) 1x21/39 DIM	25	175	17	28	QT-FIT5 1x49	24	230	17	28
QTi (DALI) 1x28/54 DIM	25	175	17	28	QT-FIT5 2x49	53	200	8	13
QTi (DALI) 1x35/49/80 DIM	30	225	12	19					
QTi (DALI) 1x36 DIM	25	175	17	28					
QTi (DALI) 1x58 DIM	28	225	17	28	QUICKTRONIC® QT-FIT5/8			-	
					QT-FIT5/8 1x18-39	24	230	17	28
QTi (DALI) 2x14/24 DIM	35	180	12	19	QT-FIT5/8 2x18-39	40	200	12	19
QTi (DALI) 2x18 DIM	35	180	12	19	QT-FIT5/8 1x54-58	24	230	17	28
QTi (DALI) 2x21/39 DIM	45	205	8	13	QT-FIT5/8 2x54-58	53	200	8	13
QTi (DALI) 2x28/54 DIM	45	205	8	13					
QTi (DALI) 2x35/49 DIM	45	205	8	13					
QTi (DALI) 2x36 DIM	45	205	8	13	QUICKTRONIC® QT-FIT8 fo				
QTi (DALI) 2x58 DIM	45	205	8	13	QT-FIT8 1x18	15	200	17	28
QTi (DALI) 2x35/49/80 DIM	60	230	5	9	QT-FIT8 1x36	15	200	17	28
					QT-FIT8 1x58-70	15	200	17	28
QTi (DALI) 3x14/24 DIM	35	180	12	19	QT-FIT8 2x18	15	200	8	13
QTi (DALI) 4x14/24 DIM	45	205	8	13	QT-FIT8 2x36	28	230	8	13
QTi (DALI) 3x18 DIM	25	175	17	28	QT-FIT8 2x58-70	28	230	8	13
QTi (DALI) 4x18 DIM	35	180	12	19_	QT-FIT8 3x18, 4x18	28	230	8	13
					QT-FIT8 3x36	28	220	8	13
QUICKTRONIC® INTELLIGENT	OT								
QTi 1x14/24/21/39 GII	24	230	17	20	QUICKTRONIC® QTz5 for 1	E fluorocco	at Iomno		
QTi 1x28/54/35/49 GII	24	230	17 17	28 28	QTz5 1x14	20	100	34	56
QTi 1x35/49/80 GII	53	190	8	13	QTz5 1x21	20	100	34	56
Q11 1X55/49/60 UII	33	130	0		QTz5 1x28	20	100	34	56
QTi 2x14/24/21/39 GII	53	190	8	13	QTz5 2x14	20	100	34	56
QTi 2x28/54/35/49 GII	53	190	8	13	QTz5 2x28	23	170	15	25
QTi 2x35/49/80 GII	39	230	5	9	QTz5 3x14	23	170	15	25
Q11 2X00/ 10/00 dil	- 00	200			Q120 OX11		170	10	
QUICKTRONIC® for T5(HO), T	8 and DU	LUX® lamps			QUICKTRONIC® QTz8 for 1	8 fluorescer	nt lamps		
QTP5 1x14-35	24	230	17	28	QTz8 1x18	20	130	34	56
QTP-0PTIMAL 1x18-40	24	230	17	28	QTz8 1x36	20	130	34	56
QTP5 1x49	24	230	17	28	QTz8 2x18	20	130	34	56
QTP-OPTIMAL 1x54-58	37	200	12	19	QTz8 2x36	23	250	15	25
QTP5 1x80	40	200	12	19	QTz8 3x18	23	250	15	25
QTP5 2x14-35	40	200	12	19	QTz8 4x18	23	250	15	25
QTP-0PTIMAL 2x18-40	37	200	12	19					
QTP5 2x49	53	190	8	13					
OTD ODTIMAL OUT 4 FO	F7	150	0	10					



Inrush currents for ECGs measured at $U_N = 230 V_{AC}$

QUICKTRONIC® DIMMABLE with 110 V interface for T5, T8 and DULUX® L fluorescent lamps QUICKTRONIC® PROFESSIONAL for FC (T5) ring lambs QTP-FC 1x55 25 25 11 19 QT 1x28 DIM 17 170 25 41 QUICKTRONIC® PROFESSIONAL for FC (T5) ring lambs QTP-FC 1x55 25 25 10 1 19 QT 1x35 DIM 17 170 25 41 41 42	ECG	I _p [A]	Т _н [μs]	no. o on ci brea		ECG	I _p [A]	Т _н [μs]	Maxin no. of on cir break 10 A	ECGs cuit ers
OT 1x28 DIM	QUICKTRONIC® DIMMABL	E with 11	0 V interfac	e for T5	QUICKTRONIC® PROFESSION	AL for FO	(T5) ring l	amps		
Transport Tran				. , .	•	19				
QT 1x49 DIM 24 175 17 28 QUICKTRONIC® for OSRAM DULUX® L QT 1x84 DIM 24 175 17 28 QTP-DL 1x18-24 13 320 17 28 QTP-DL 1x18-24 13 320 17 28 QTP-DL 1x36-40 13 320 17 28 QTP-DL 1x36-40 13 320 17 28 QTP-DL 1x36-40 13 320 17 28 QTP-DL 1x35 DIM 28 225 12 19 QTP-DL 1x55 Gen 24 230 17 28 QTP-DL 1x55 Gen 24 230 17 28 QTP-DL 1x36-40 13 320 17 28 QTP-DL 1x36-MI 24 230 17 28 QTP-DL 1x36-MI 24 230 17 28 QTP-DL 1x36-MI 28 230 17 28 QTP-DL 1x36-MI 28 230 3 3 QTP-DL 1x36-MI 28	QT 1x28 DIM	17	170	25	41					
QT 1x54 DIM 24 175 17 28 QTP-DL 1x18-24 13 320 17 28 QT 1x80 DIM 28 225 12 19 QTP-DL 1x36-40 13 320 17 28 QT 2x28 DIM 24 175 17 28 QTP-DL 1x36-40 13 320 17 28 QT 2x35 DIM 28 225 12 19 P	QT 1x35 DIM	17	170	25	41					
OT 1x80 DIM 28 225 12 19 OTP-DL 1x36-40 13 320 17 28 OT 2x28 DIM 24 175 17 28 OTP-DL 1x55 Gen II 24 230 17 28 OTP-DL 2x35 DIM 28 225 12 19 OTP-DL 2x36-42 23 250 1	QT 1x49 DIM	24	175	17	28	QUICKTRONIC® for OSRAM D	ULUX® L			
T 2x28 DIM 24 175 17 28 QTP-DL 1x55 Gen I 24 230 17 28 QTP-DL 2x35 DIM 28 225 12 19 QTP-DL 2x36-42 13 320 17 28 QTP-DL 2x36-42 23 250 12 19 QTP-DL 2x36-42 23 250 12 19 QTP-DL 2x36-42 23 250 12 19 QTP-DL 2x36 Gen I 28 230 8 13 QTP-DL 2x36 DIM 24 175 17 25 41 QUICKTRONIC® DIMMABLE with 24 250 27 28 250 27 28 28	QT 1x54 DIM	24	175	17	28	QTP-DL 1x18-24	13	320	17	28
OT 2x35 DIM 28 225 12 19 OT 2x49 DIM 45 205 8 13 OTP-DL 2x18-24 13 320 17 28 OT 2x54 DIM 45 205 8 13 OTP-DL 2x36-42 23 250 12 19 OT 2x80 DIM 60 230 5 9 OTP-DL 2x36-42 23 250 12 19 OT 2x80 DIM 17 170 25 41 OT 1x36 DIM 17 170 25 41 OT 1x58 DIM 24 175 17 28 OTP-DL 2x36-42 23 250 12 19 OTP-DL 2x55 Gen 28 230 8 13 OTP-DL 2x55 Gen 28 230 B 13 OTP-DL 2x55 Gen 10 28 230 B 13 OTP-DL 2x36 DIM 17 170 25 41 OTT 2x36 DIM 24 175 17 28 OTT 2x36 DIM 17 170 25 41 OTT 2x36 DIM 28 225 12 19 OTT 2x36 DIM 28 225 25 25 25 25 25 2	QT 1x80 DIM	28	225	12	19	QTP-DL 1x36-40	13	320	17	28
QT 2x49 DIM 45 205 8 13 QTP-DL 2x18-24 13 320 17 28 QT 2x54 DIM 45 205 8 13 QTP-DL 2x36-42 23 250 12 19 QT 2x80 DIM 60 230 5 9 QTP-DL 2x36-42 23 250 12 19 QT 1x18 DIM 17 170 25 41 QUICKTRONIC® DALI and QUICKTRONIC® DIMMABLE with 1 QT 1x36 DIM 24 175 17 28 11 110 V interface for T/E compact fluorescent lamps QTI (DALI)-T/E 1x18-57 DIM 30 225 12 19 QT 2x36 DIM 28 225 12 19	QT 2x28 DIM	24	175	17	28	QTP-DL 1x55 Gen II	24	230	17	28
QT 2x54 DIM 45 205 8 13 QTP-DL 2x36-42 23 250 12 19 QT 2x80 DIM 60 230 5 9 QTP-DL 2x36-42 23 250 12 19 QT 1x18 DIM 17 170 25 41 QUICKTRONIC® DALI and QUICKTRONIC® DIMMABLE with 0 0 10	QT 2x35 DIM	28	225	12	19					
QT 2x80 DIM 60 230 5 9 QTP-DL 2x55 Gen II 28 230 8 13 QT 1x18 DIM 17 170 25 41 QUICKTRONIC® DALI and QUICKTRONIC® DIMMABLE with QUICKTRONIC® DALI and QUICKTRONIC® DIMMABLE with 110 V interface for T/E compact fluorescent lamps QTI (DALI)-T/E 1x18-57 DIM 30 225 12 19 QT 2x36 DIM 28 225 12 19	QT 2x49 DIM	45	205	8	13	QTP-DL 2x18-24	13	320	17	28
OT 1x18 DIM 17 170 25 41 QT 1x36 DIM 17 170 25 41 QT 1x58 DIM 24 175 17 28 QT 2x18 DIM 17 170 25 41 QT 2x36 DIM 28 225 12 19 QTI (DAL)-T/E 1x18-57 DIM 30 25 12 19	QT 2x54 DIM	45	205	8	13	QTP-DL 2x36-42	23	250	12	19
OT 1x36 DIM 17 170 25 41 OUICKTRONIC® DALI and QUICKTRONIC® DIMMABLE with 110 V interface for T/E compact fluorescent lamps OT 2x18 DIM 17 170 25 41 OT 2x36 DIM 28 225 12 19 OT 2x36 DIM 28 225 12 19	QT 2x80 DIM	60	230	5	9	QTP-DL 2x55 Gen II	28	230	8	13
OT 1x36 DIM 17 170 25 41 OUICKTRONIC® DALI and QUICKTRONIC® DIMMABLE with 110 V interface for T/E compact fluorescent lamps OT 2x18 DIM 17 170 25 41 OT 2x36 DIM 28 225 12 19 OT 2x36 DIM 28 225 12 19										
QT 1x58 DIM 24 175 17 28 110 V interface for T/E compact fluorescent lamps QT 2x18 DIM 17 170 25 41 QT 2x36 DIM 28 225 12 19	QT 1x18 DIM	17	170	25	41					
QT 2x18 DIM 17 170 25 41 QTI (DALI)-T/E 1x18-57 DIM 30 225 12 19 QT 2x36 DIM 28 225 12 19	QT 1x36 DIM	17	170	25	41	QUICKTRONIC® DALI and QU	ICKTRON	IC® DIMMA	BLE with	
QT 2x36 DIM 28 225 12 19	QT 1x58 DIM	24	175	17	28	110 V interface for T/E co	mpact flo	uorescent l	amps	
<u> </u>	QT 2x18 DIM	17	170	25	41	QTi (DALI)-T/E 1x18-57 DIM	30	225	12	19
<u>QT 2x58 DIM 45 205 8 13 QTi (DALI)-T/E 2x18-42 DIM 45 205 8 13 </u>	QT 2x36 DIM	28	225	12	19					
	QT 2x58 DIM	45	205	8	13	QTi (DALI)-T/E 2x18-42 DIM	45	205	8	13



Inrush currents for ECGs measured at $U_N = 230 \ V_{AC}$

ECG	I _p [A]	Т _н [μs]	on cir break	ECGs cuit	ECG I _p [A] Τ _H [μs]		on cir break	ECGs cuit	
QUICKTRONIC® MULTIWATT	ОТ-М				POWERTRONIC®				
QTP-M 1x26-42 S	15	200	17	28	PTo 35/220-240	35	350	7	13
QTP-M 2x26-32 S	25	250	11	19	PTo 50/220-240 3DIM	35	350	7	13
QT-M 2x26-42/220-240 S	28	230	8	13	PTo 70/220-240 3DIM	35	350	7	13
					PTo 100/220-240 3DIM	60	250	4	7
					PTo 150/220-240 3DIM	70	250	4	7
QUICKTRONIC® for OSRAM D	ULUX® S	/E, D/E and	T/E		PTo 250/220-240 3DIM	4	6000	7	11
QTP-D/E 1x10-13	7	150	25	41	PTi 20/220-240 S/I	12	210	22	33
QTP-D/E 2x10-13	20	200	17	28	PTi 35/220-240 S MINI	20	170	17	28
QTP-T/E 1x18, 2x18	20	200	17	28	PTi 35/220-240 S/I	30	150	15	26
QTP-T/E 1x26-42, 2x26	20	200	17	28	PTi 50/220-240 S/I	45	250	7	13
					PTi 70/220-240 S/I	45	250	7	13
					PTi 100/220-240 S/I	60	250	5	8
QUICKTRONIC® ECONOMIC					PTi 150/220-240 S/I	70	250	4	7
QT-EC0 1x4-16/220-240	10	75	68	112	PT-FIT 35/220-240 S/I	30	150	15	26
QT-EC0 1x18-21/220-240	13	100	36	59	PT-FIT 50/220-240 S/I	45	250	7	13
QT-EC0 1x18-24/220-240	13	100	36	59	PT-FIT 70/220-240 S/I	45	250	7	13
QT-ECO 1x26/220-240	14	120	30	50					
QT-EC0 2x5-11/220-240	12	100	51	84	With use of EBN-OS, the	e number	of POWER	RTRONIC)®

56_

37

See also page 16.54.

35

Maximum permissible number of HALOTRONIC® units on an automatic circuit breaker

11

16

150

200

QT-EC0 T/E 2x18/220-240

QT-EC0 T/E 2x26/220-240

Circuit breaker	Trip cha B 10	racteristic B 16
HALOTRONIC®		
HTi DALI 105	23	38
HTL 105	23	38
HTL 225	11	18
HTM 70	37	59
HTM 105	23	38
HTM 150	16	26
ET-PARROT® 70	37	59
ET-PARROT® 105	23	38

ECG type	No. without EBN-OS on 1 16 A circuit breaker, type B	Approx. no. with EBN-OS on 1 16 A circuit breaker, type B		
PTi 20/220-240	33	82		
PTi 35/220-240 MINI	28	70		
PTi 35/220-240	26	65		
PTi 50/220-240	13	32		
PTi 70/220-240	13	32		
PTi 100/220-240	8	20		
PTi 150/220-240	7	17		
PT-FIT 35/220-240	26	65		
PT-FIT 50/220-240	13	32		
PT-FIT 70/220-240	13	32		

ECGs per circuit breaker can be increased significantly.



3. ECGs in 3-phase operation

Overvoltage/undervoltage/no neutral conductor

- Check whether the line voltage is within the application range of the ECG (AC/DC range from 198 V to 254 V for example).
- The mains connection should only be made to the fixture terminal. For luminaires or luminaire groups in 3-phase circuits.
- Make absolutely sure that the neutral conductor is correctly connected to all ECG luminaires and that it is making proper contact.
- 4. Cables should only be connected or disconnected when no voltage is present.
- For 3 x 230/240 V supply networks in triangular circuit arrangements, protection by way of common disconnection of the phase conductor is necessary.

Important

- In new systems, the loads must not be connected when the insulation resistance is measured with 500 V DC, as according to VDE 0100-600 Section 9, the test voltage is also applied between the neutral conductor (N) and all 3 external lines (L1, L2, L3). In existing systems, it is sufficient to conduct an insulation test between the external conductors (L1, L2, L3) and protective earth (PE) without disconnecting from the network. The neutral conductor (N) and protective earth (PE) must not be electrically connected in any way while this is being done. For this insulation measurement (500 V = to @), the neutral conductor disconnection terminal may only be opened after the line voltage has been disconnected.
- Make sure that the N conductor is correctly connected before putting the equipment into operation.
- During operation of the lighting system do not disconnect the N conductor under any circumstances.



The diagram above shows the wiring for luminaires or luminaire groups in 3-phase circuits and with a common neutral conductor. If the common neutral conductor is interrupted in a 3-phase star configuration and voltage is

present, then luminaires or groups of luminaires operated with electronic control gear may be exposed to unacceptably high voltages and the ECG itself may be destroyed.



4. ECGs in emergency lighting systems with DC voltage

Permitted battery voltage	Upper limit	Lower limit ¹⁾	
QUICKTRONIC® INTELLIGENT DALIDIM	276 V	154 V	
QUICKTRONIC® INTELLIGENT DIM	276 V	154 V	
QUICKTRONIC® INTELLIGENT GII	276 V	176 V	
QUICKTRONIC® QT DIM (110V) T5 u.T8	276 V	154 V	
QUICKTRONIC® PROFESSIONAL T5	276 V	176 V	
QUICKTRONIC® PROFESSIONAL OPTIMAL T5 T8	276 V	176 V	
QUICKTRONIC® PROFESSIONAL DL	276 V	176 V	
QUICKTRONIC® PROFESSIONAL (D/E, T/E)	276 V	176 V	
QUICKTRONIC® FIT T5	264 V	185 V	
QUICKTRONIC® FIT QT-FIT5/8	264 V	185 V	
QUICKTRONIC® FIT T8	264 V	185 V	
QUICKTRONIC® POPULAR QTz5	Not permitted for DC oper	ation	
QUICKTRONIC® POPULAR QTz8	Not permitted for DC operation		
QUICKTRONIC® PROFESSIONAL MULTIWATT	264 V	176 V	
QUICKTRONIC® ECONOMIC	254 V	176 V	
POWERTRONIC® 2)	Not permitted for DC oper	ation	
HALOTRONIC®	Not permitted for DC operation		

Switch-on times	Maintained	Non-maintained
	Supply is switched	Emergency luminaires are
	from AC to DC	switched on from cold
QUICKTRONIC® INTELLIGENT DALIDIM	< 0.6 s	< 0.6 s
QUICKTRONIC® INTELLIGENT DIM	< 0.6 s	< 0.6 s
QUICKTRONIC® INTELLIGENT GII	< 0.3 s	<1s
QUICKTRONIC® QT DIM (110V) T5 and T8	< 0.6 s	< 0.6 s
QUICKTRONIC® INTELLIGENT T5	< 0.3 s	<1s
QUICKTRONIC® PROFESSIONAL OPTIMAL T5 T8	< 0.5 s	< 1.5 s
QUICKTRONIC® PROFESSIONAL DL	< 1.0 s	< 1 s
QUICKTRONIC® PROFESSIONAL DL55 GII	< 0.3 s	<1s
QUICKTRONIC® PROFESSIONAL D/E	<1s	<1s
QUICKTRONIC® PROFESSIONAL T/E	< 0.3 s	< 1 s
QUICKTRONIC® FIT T5	< 0.5 s	<1s
QUICKTRONIC® FIT QT-FIT5/8	< 0.5 s	< 1 s
QUICKTRONIC® FIT T8	< 0.5 s	< 1 s
QUICKTRONIC® POPULAR QTz5	-	_
QUICKTRONIC® POPULAR QTz8	-	_
QUICKTRONIC® PROFESSIONAL MULTIWATT	< 0.5 s	< 1 s
QUICKTRONIC® ECONOMIC	< 0.5 s	< 2 s
POWERTRONIC® 2)	-	_
HALOTRONIC®	-	-



¹⁾ The lamps must be ignited at over 198 V however 2) If POWERTRONIC® is switched on from cold, it takes 1 to 2 minutes for the lamp to reach 70 % of the luminous flux

5. Power factor/compensation

The power factor λ for an electrical load is the ratio of the effective power ($P_{\text{eff}}=$ voltage x effective current) to the apparent power ($P_{\text{app}}=$ voltage x current). This value is affected both by the phase displacement cos ϕ between the current and the voltage and by the current distortion ϵ .

$$\lambda = P_{\text{eff}} = \epsilon \cdot \cos \phi$$

In contrast to CCGs (inductive, 50 Hz), there is hardly any phase displacement ($\cos \varphi = 0.95$) with ECGs (high frequency), so compensation is not required.

However, distortion in the sine-wave current supply occurs during the operation of electronic control gears. Generally speaking, these distortions are classified by integer multiples of the line frequency (harmonics).

The harmonic content of the line current is strictly controlled by national and international standards (IEC 61000-3-2).

OSRAM ECGs have integrated active electronic harmonic filters for this purpose, which ensure a value for ϵ of more than 0.95 and therefore a power factor λ greater than 0.9 (exceptions are indicated).

6. Permissible cable lengths

QUICKTRONIC®

When ECGs are used in luminaires, the cables, if correctly routed within the luminaires, produce little interference. When ECGs are used in master/slave circuits, the maximum permissible cable length between the ECG and the lamp must not be exceeded.

POWERTRONIC®

The maximum cable lengths between the lamp and POWERTRONIC® depend on the type of cable and how it is routed. The following maximum cable lengths can be used as quidelines:

	Max. cable length for AC operation
PTo 35/220-240	1.5 m
PTo 50/220-240 3DIM	1.5 m
PTo 70/220-240 3DIM	1.5 m
PTo 100/220-240 3DIM	1.5 m
PTo 150/220-240 3DIM	1.5 m
PTo 250/220-240 3DIM	1.5 m
PTi 20/220-240 S	0.5 m
PTi 20/220-240 I	1.5 m
PTi 35/220-240 S MINI	0.5 m
PTi 35/220-240 S/I	1.5 m
PTi 50/220-240 S/I	1.5 m
PTi 70/220-240 S/I	1.5 m
PTi 100/220-240 S/I	1.5 m
PTi 150/220-240 S/I	1.5 m
PT-FIT 35/220-240 S/I	1.5 m
PT-FIT 50/220-240 S/I	1.5 m
PT-FIT 70/220-240 S/I	1.5 m
PTg 1000/400	0.8 m

HALOTRONIC®

The maximum 12 V cable length must be less than 2 m to comply with radio interference limit values. This means that luminaires can be installed within a radius of 4 m around HALOTRONIC®. The recommended minimum cross-section is 1 mm².

Cable routing

The supply cable should not be routed alongside the HALOTRONIC® casing nor alongside the high-frequency 12 V secondary cable. This avoids high-frequency interference on the supply cable.

Instruments for measuring secondary voltage

An instrument for measuring the secondary voltage must be a true RMS meter and have a bandwidth greater than or equal to 250 kHz (-3 dB). Any other instrument will give false readings.



7. DALI ECGs with Touch DIM®/corridor function should not be operated on open DALI lines

Due to an increasing number of questions about DALI installations where no DALI controller is (yet) connected, we recommend you short-circuit the (currently) open DALI lines in the sub-distribution cabinet to avoid unwanted switching/unsynchronized dimming.

Recommendation

In DALI installations where no DALI controller is (yet) connected, short-circuit the open DALI lines in the sub-distribution cabinet (also applies to installations where Touch DIM®/corridor mode operation is planned).

Reason

To avoid unwanted switching/unsynchronized dimming caused by electrical distortions/coupling into open DALI lines

Technical background

Even low induced voltages can trigger the DALI Touch DIM® mode on the DALI input connector of the electronic control gear and therefore cause different and unsynchronized dimming levels. This antenna effect is dependent on the length and location of the open DALI line. With open DALI lines of more than 10 m, we recommend short-circuiting the DALI line.

Reset in cases of error

If the DALI ECGs have already been triggered incorrectly, do the following:

- Disconnect the mains power to the DALI ECGs and connect a DALI control unit (e.g. OSRAM DALI Repeater or OSRAM DALI MCU)
- Reconnect the power: The DALI ECGs will detect the signal and switch back to DALI mode again
- Interrupt the mains power again and disconnect the DALI control unit
- 4. Short-circuit the DALI line
- 5. Connect up the power again

ONLY applies to DALI ECGs with Touch DIM®/corridor function.

8. Faults in infrared control/transmission systems

Fluorescent lamps have an emission in the wavelength range which is also used for infrared transmission and which can be affected by the lamp. Since the IR receivers used are largely non-selective, interference may occur in the IR system. The operating frequency of the ECGs is between 20 and 120 kHz. The light emitted from the fluorescent lamp is modulated at twice the operating frequency. Interference is produced by signals in the same frequency range.

Exception: Interference is not expected with POWERTRONIC® and HALOTRONIC®

IR remote control

Systems operating at a sufficiently high carrier frequency (400 to 1,500 kHz) are unlikely to suffer interference.

Sound transmission

Up to now, the carrier signal frequency for sound transmission has been 95 kHz and higher, which has led to serious disturbance from the 3rd, 5th and 7th harmonics of the ECG operating frequency (20 to 120 kHz in normal operation and up to 100 kHz with dimming). Headphone manufacturers have adopted higher frequencies such as 2.3 MHz and 2.8 MHz.

Simultaneous interpreting systems also operate in the 95 kHz to 250 kHz range, so it is best not to use the first six transmission channels, particularly channel 1, of the 32 available channels since these are likewise affected by the harmonics of the basic ECG frequencies.

High-frequency ripple control

The carrier frequencies used are around 120 kHz. Transmission can be adversely affected by radio interference suppression capacitors, which are included in all ECGs and other electronic loads, such as the power supplies of PCs.

Paging systems

Generally, only HF paging systems (operating in the MHz range) should be used. If inductive paging systems are used (25 to 40 kHz), reliable operation is not possible.

Electronic merchandise security systems

In many shops nowadays, merchandise such as DVDs, hi-fi equipment and clothing is protected against theft by electronic security systems.

These systems typically operate with resonance frequencies in the kHz range (e.g. a pulse is emitted which causes an amorphous metal in the security tag to resonate; one of the largest suppliers uses a security system that operates at 58 kHz).

In unfavorable conditions, these systems may suffer from interference if the operating frequency is between 30 kHz and 150 kHz. Such interference can be eliminated by increasing the distance between the luminaire and the transmitting/receiving system and by using luminaires with metallic louvers.

9. Dimming mode

- QUICKTRONIC® units that can be dimmed have the letters ...DIM in their references. They are dimmed via the 1...10 V interface (QTi-...DIM) or via the DALI interface (QTi DALI ... DIM) or via Touch DIM® (also with QTi DALI ... DIM), see page 8.17 ff. For special technical data, such as wiring and associated control components, please refer to the technical guide for QUICKTRONIC® DALI/DIM. Allow new lamps to burn in for 100 hours at 100 % luminous flux since only after this time will they exhibit stable values. A master/slave circuit (one ECG for two separate luminaires with wiring) is not permitted for dimmable ECGs.
- POWERTRONIC® PTo 3DIM units enable metal halide lamps with ceramic burners and also sodium vapor lamps to be dimmed. Dimming is performed via the DALI interface, StepDIM 2-stage phase control or autonomously via the internal AstroDIM control system of the ECG. Details on dimming HID lamps can be found



- in "Technical information on power reduction for highintensity discharge lamps" (www.osram.com).
- HALOTRONIC® can be controlled with various dimmers (see page 16.55) or dimmer modules (see page 16.60). Since the interface between the dimmer and the electronic transformer is not standardized, there may be malfunctions in individual cases.

10. Luminaires with ECGs

The following general points apply to luminaires with electronic control gears:

- The temperature limits of the ECGs regarding ambient temperature and measuring point temperature on the ECG must not be exceeded (see 11. Ambient and ECG temperatures).
- The maximum permissible radio interference suppression values (EN 55015) must not be exceeded. Make sure the protective conductor and the function earth are correctly connected. Running the lamp cables and the protective conductor together (e.g. NYM cables) may lead to problems due to high-frequency interference.
- After being installed or replaced, the lamps must be burned in at full load for 100 hours to stabilize the discharge process.

11. Ambient and ECG temperatures

The temperature ranges specified for the relevant control gear must be maintained to enable the ECG to operate reliably. Generally speaking, lower operating temperatures can extend the life of ECGs. When ECGs are built into luminaires, the measuring point temperature $T_{\rm o}$ on the casing is the crucial parameter. The maximum permissible value specified for the ECG concerned must not be exceeded.

12. ECGs for outdoor luminaires

ECGs for high-intensity discharge lamps (PTo) have been designed specifically for outdoor applications. They are specially equipped for such applications; for example, they are protected against moisture, AC voltage peaks and vibrations (wind load, rail vehicles).

When using ECGs in outdoor luminaires, it must be remembered that the ECG may be exposed to humidity.

- For luminaires of protection class 5 (protected against water jets, IP65 for example), standard ECGs can be used since moisture cannot penetrate this type of luminaire, so there is little chance of ECG corrosion. In individual cases, the use of supplementary protective measures must be considered (e.g. use of OUT KIT).
- 2. For luminaires of protection class 3 (protected against splash water, IP43 for example), it is likely that water droplets will penetrate and thus cause corrosion and failure of unprotected standard ECGs. In cases of doubt (e.g. bollard luminaires, outdoor displays), additional protective measures should be taken, such as using OUT KIT (see page 16.61).

13. Wiring of ECGs

Parallel connection of HALOTRONIC® is not permitted on the secondary side. Lamp-side switching or dimming is not permitted.

14. Lifespan and reliability of ECGs

The failure rate of electronic components depends not only on the component specification and quality but also very considerably on the operating temperature. OSRAM ECGs are designed so that, at the maximum permissible ECG temperature (T_c max.), a failure rate of fewer than 2 per thousand ECGs per 1,000 hours of operation can be expected. This corresponds to an ECG life of 50,000 hours at a percentage ECG failure rate of 10 %. In practice, it can be assumed that, at a temperature 10 °C less than the maximum permitted temperature (T_c), the life of an ECG is doubled.

The following have different lifespans:

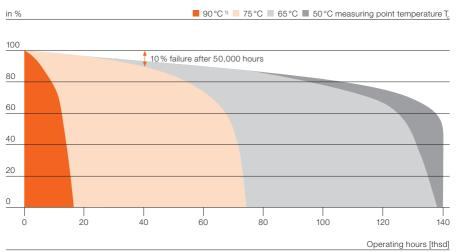
- Up to 30,000 hours for QUICKTRONIC® QT-ECO, HTM MOUSE® and HTN at a failure rate of 10 %
- Up to 60,000 hours for POWERTRONIC® PTo at a failure rate of 8 %; up to 50,000 hours for POWERTRONIC® PTI at a failure rate of 10 %; up to 30,000 hours for POWERTRONIC® PT-FIT at a failure rate of 10 %



Special applications, such as operation in corrosive atmospheres, strong vibrations, impermissible voltage conditions etc., may necessitate further protection measures.

Functional ECGs

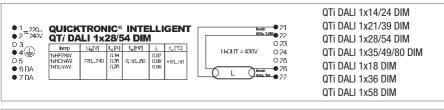
10 °C lower measuring point temperatures almost double the lifetime of the ECG 2)

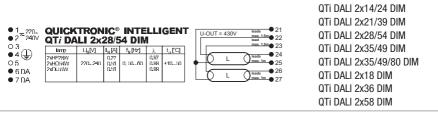


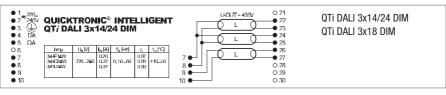
¹⁾ If the maximum permissible temperature at the T₂ point is exceeded, the failure rate may increase dramatically.

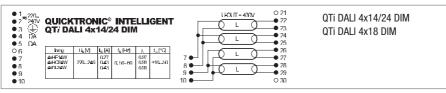
2) For detailed information, please refer to the product data sheet.

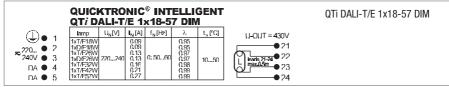


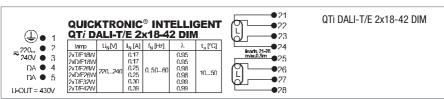


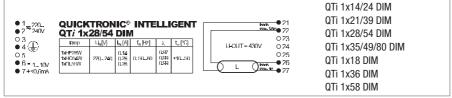




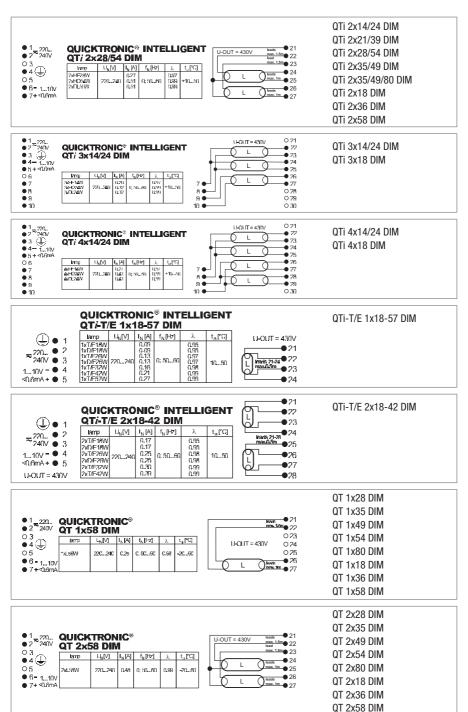








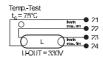






QUICKTRONIC® INTELLIGENT

411 IA	(11 1X33/43/00 GH						
lamp	U _N [V]	I _N [A]	f _N [H7]	λ	t, [YC]		
1xHF3fW 1xHO44fW 1xHOPrIW 1xDLPrIW	220240	0.18 0.24 0.38 0.38	n, inc.iin	0.96 0.97 0.98 0.98	-2060		

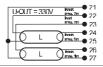


OTi 1x14/24/21/39 GII OTi 1x28/54/35/49 GII QTi 1x35/49/80 GII

QUICKTRONIC® INTELLIGENT QTi 2x28/54/35/49 GII



lamp	U _N [V]	I _N [A]	f _N [Hb]	λ	t,[Yc]
2xHE28W 2xHE38W		0.28 0.35		OSA OSA	
2xH049W 2xH0!4W		0.46 0.61	0;5060	OSB OSB	-20730
2xDL28WHF		0.27		0.96	



OTi 2x14/24/21/39 GII QTi 2x28/54/35/49 GII QTi 2x35/49/80 GII

QUICKTRONIC® PROFESSIONAL QTP5 1x14-35



	lamp	U _N [V]	I _N [A]	f _N [Hz]	λ	t _a ['C]
	1xHF14W 1xHF21W 1xHF2fW 1xHF3fW 1xHF3fW	220240	0.08 0.11 0.14 0.17 0.14	n; 5n6n	0.90C 0.95 0.96 0.97 0.95	-2050
_						



QTP5 1x14-35 QTP5 1x49 QTP5 1x80

QUICKTRONIC® PROFESSIONAL QTP5 2x14-35

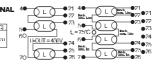


lamp	U _N [V]	I _N [A]	f _N [H2]	λ	t _a ['C]
2xHF14W		Ω14		0.88	
2xHF21W		0.20		0.88	
2xHE28W	220240	0.26	Ω; 5ΩfΩ	0.98	- 2050
2xHE35W		0.33		0.98	
2xDL28W		0.26		0.88	
CALCIUS		16/11		11:11	



QTP5 2x14-35 QTP5 2x49





QTP5 3x14 GII, 4x14 GII

QUICKTRONIC® PROFESSIONAL QTP-OPTIMAL 1x54-58



• 7

1 ≂						
2 🚇	lamp	U _N [V]	I _N [A]	f _N [Hz]	λ	$t_n[\Upsilon C]$
3 ≂ 220 240V	1xHO54W 1xL55W 1xDL55W	220240	Ω26 Ω25 Ω24	n; 5n6n	0.00 0.00 0.00	- 2050



QTP-OPTIMAL 1x18-40 QTP-OPTIMAL 1x54-58

QUICKTRONIC® PROFESSIONAL
QTP-OPTIMAL 2x54-58



lamp	U _N [V]	I _N [A]	f _N [Hz]	λ	t _a [YC]
2xHO54W 2xL58W 2xDL56W		0.52 0.49 0.48	0;5060	0.69 0.69 0.69	-2050



OTP-OPTIMAL 2x18-40 QTP-OPTIMAL 2x54-58

•1 •2 03	220- 240V	QUIC QT-F
• 4	\perp	lar
05	_	2xHC

QUICKTRONIC	
QT-FQ 2x80	

07

2xHO80W 2xDL80W 2xDL55W 2xDL55W 2xDL55W 2xDL55W 2xDL55W 220-240 0.76 0.59 0.59 0.59 0.59	lamp	U _N (V)	I _N (A)	f _N (Hz)	λ	t _a (°C)
	2xDL80W	220-240	0.76	50-60	0.99	-20+50



QT-FQ 2x80

QUICKTRONIC® PROFESSIONAL OTD EC 1VEE



lamp	ц [И]	I _N [A]	f _N [Hz]	λ	t _a [°C]
1xFC55W 1xDL55W	22C24C	0.26 0.26	C; 5C6C	0.98 0.98	-2C5C



QTP-FC 1x55



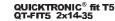


2 ⊕ 3 ~ 220... 240∨

lamp	U _N [V]	I _N [A]	f _N [H2]	λ	t _a ['C]
1xHF14W 1xHF21W 1xHF26W 1xHF35W	220240	Ω.08 Ω.11 Ω.14 Ω.17	50/60	0.95 0.95 0.96 0.97	- 1550



QT-FIT5 1x14-35 QT-FIT5 1x49





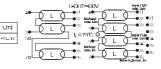
lamp	U _N [V]	$I_N[A]$	f _N [Hz]	λ	t, [°C]
2xHE14W 2xHE21W 2xHE28W 2xHE35W	220240	0.15 0.22 0.28 0.35	50/50	0.08 0.08 0.08 0.08	- 1550



QT-FIT5 2x14-35 QT-FIT5 2x49







QT-FIT5 3x14, 4x14

QUICKTRONIC® fit T5/T8 QT-FIT 5/8 1x54-58







QT-FIT5/8 1x18-39 QT-FIT5/8 1x54-58

QUICKTRONIC® fit T5/T8 QT-FIT 5/8 2x54-58



tamp	U _N [V]	I _N [A]	f _N [Hz]	λ	t,, [°C]
2xT5 HO54W 2xT8 L58W	220240	0.48	50/60	ณกล	- 1550



QT-FIT5/8 2x18-39 QT-FIT5/8 2x54-58

● 1 L QTz5 1x14



QTZ5	QTz5 1x14/220-240							
Tá lamp	U _N [V]	f _N [Hz]	l₀[A]	λ	t₁[\C]			
1xHF14W	22(124()	/YWT0	UUB	0.88	0+//0			



QTz5 1x14/220-240 QTz5 1x21/220-240 QTz5 1x28/220-240

QTz5 2x28/220-240



Th lamp	ut [v]	£, [H≠]	I _n [A]	λ	t,['V]
29HE28W	220240	90 0 0	(126)	0.98	0++0
		Th lamp U ₄ [V] 25HF28W 22(12 <u>4</u> ()			



QTz5 2x14/220-240 QTz5 2x28/220-240

QTz5 3x14/220-240



T5 lamp	U _N [V]	f _N [Hz]	l _N [A]	λ	t,[%]
3xHF14W	220240	50/60	Ω21	0.98	0+50



QTz5 3x14/220-240





QUICKTRONIC® fit T8 QT- FIT8 1×36

U_N[V] I_N[A] f_N[Hz] t_a['C] 0.17 1xL%5W 22(1...24() (0..60 0.86 - 1/5.../60

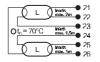


QT-FIT8 1x18 QT-FIT8 1x36 QT-FIT8 1x58-70



QUICKTRONIC® fit T8 QT- FIT8 2x36

U_N[V] I_N[A] f_N[Hb] t,[°C] 2xL36W 220 240 0.33 50..60 0.98 - 15..50



23●22 23

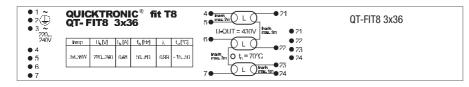
●25_{●25}

●24 ●24**●**25

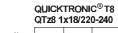
QT-FIT8 2x18 QT-FIT8 2x36 QT-FIT8 2x58-70



QT-FIT8 3x18, 4x18



Oι



N T8 lamp $U_N[V]$ f_N [Hz] I_N[A] $t_i[\ \]$ L 1vl 18AV 220...240 50/60 0.09 0.98 -15...50



QTz8 1x18 QTz8 1x36

	QUICKTRONIC® T8 QTz8 2x36/220-240						
• N	TR lamp	U _N [∨]	f _N [Hz]	I _n [A]	λ	ta [°C]	
● N ● L ● ↓	2xL3€9V	770740	50/60	0.37	0.98	-1550	



QTz8 2x18 QTz8 2x36

QUICKTRONIC® T8 OT-8 3v48/220-240

KIZO OV IDIZEOZETO							
T8 lamp	U _N [V]	f _N [Hz]	I _N [A]	λ	ta[°C]		
3xL18VV	220240	50/60	0.25	0.98	-1550		

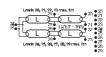


QTz8 3x18



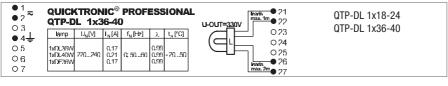
QUICKTRONIC® T8 QTz8 4x18/220-240

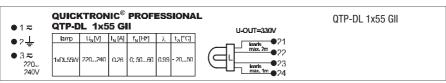
T8 lamp $U_N[V]$ f_N [Hz] $I_N[A]$ ta [°C] 4xL18W 220...240 50/60 0.95 -15...50

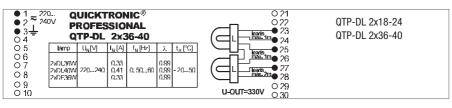


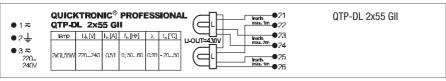
QTz8 4x18

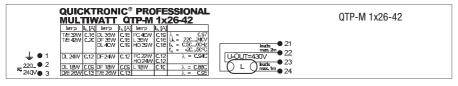
• N • ⊥

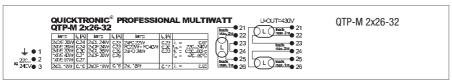




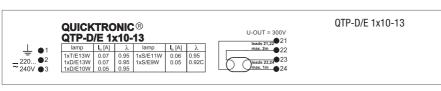


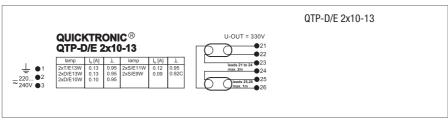


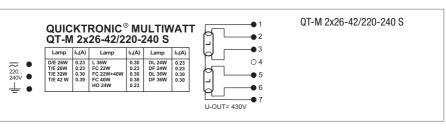




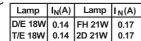
	QUICK QTP-T/				ESSI	ONA	21 22 22	QTP-T/E 1x26-42, 2x26 QTP-T/E 1x18, 2x18
D	lamp	ц,[V]	I _N [A]	f _N [Hz]	λ	t _a [℃]	leads 21-24 max. 2m 23	-,
<u>+</u>) ● 1 20 ● 2 40∨ ● 3	2xT/E18W 2xD/E18W 1XT/E18W 1XD/E18W	22C24C	0.16 0.16 0.09 0.09	c; scec	C90C C90C C90C	- 2C5C	25 26 26 26 26 26 26 26 26	







QUICKTRONIC® ECONOMIC QT-ECO 1x18-21/220-240 S





QT-ECO 1x18-21/220-240 S QT-ECO 1x18-24/220-240 L QT-ECO 1x18-24/220-240 S QT-ECO 1x26/220-240 S QT-ECO 1x4-16/220-240 L QT-ECO 1x4-16/220-240 S


QUICKTRONIC ® ECONOMIC QT-ECO 2x5-11/220-240 S

Q1-L00 2X0-11/220-240 0							
Lamp	I _N (A)	Lamp	I _N (A)	Lamp	I _N (A)		
S/E 5W	0.10	S/E 11W	0.16	L 8W	0.12		
S/E 7W	0.11	D/E 10W	0.14	L 10W	0.14		
S/E 9W	0.13	L 6W	0.11				



QT-EC0 2x5-11/220-240 S

● L ● N	QUICKT				IIC	
U IN	lamp	U _N (V)	$I_N(A)$	f _N (Hz)	λ	t _a (°C)
╧	2xT/E 18W 2xD/E 18W	220-240	0.18	50-60	0.95	- 1550



QT-EC0 T/E 2x18/220-240 QT-EC0 T/E 2x26/220-240







Index and general information

Glossary of the most important lighting terms	17.02
Alphanumeric product references	17.04
International Lamp Coding System ILCOS	17.22
Index of product names	17.34
Simple and correct disposal of lamps and luminaires	17.40
General notes Standard packs	17.41
Registered trademarks	17.41
(€ labeling for luminaires, lamps and accessories	17.42
Symbols on our packaging	17.44
Symbols in the tables	17.46
Glossary	17.47



Glossary of the most important lighting terms

As with any technical or scientific discipline, lighting technology has its own special terms and concepts for defining the characteristics of lamps and fixtures and for standardizing the units of measurement.

The most important terms are described here.

Luminous flux Φ

Unit of measurement: lumen [lm]

Luminous flux Φ is all the radiated power emitted by a light source evaluated with the spectral sensitivity of the eye and the photometric radiation equivalent k_m .

Luminous intensity I

Unit of measurement: candela [cd]

Generally speaking, a light source emits its luminous flux $\boldsymbol{\Phi}$ in different directions and at different intensities.

Luminous intensity is the luminous flux radiated in a particular direction (solid angle Ω).

Illuminance E

Unit of measurement: lux [lx]

Illuminance E is the ratio between the luminous flux and the area being illuminated.

An illuminance of 1 lx occurs when a luminous flux of 1 lm is evenly distributed over an area of 1 m².

Luminance L

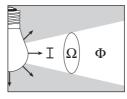
Unit of measurement: candela per square meter [cd/m²] The luminance L of a light source or an illuminated area is a measure of the impression of brightness.

Luminous efficacy n


Unit of measurement: lumen per watt [lm/W] Luminous efficacy η indicates the efficiency with which the electrical power consumed is converted into light.

Light and radiation

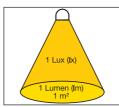
Light is taken to mean the electromagnetic radiation that the human eye perceives as brightness, in other words that part of the spectrum that can be seen. This is the radiation between 380 and 780 nm, a tiny fraction of the known spectrum of electromagnetic radiation.



Luminous intensity I is a measure of the luminous flux Φ emitted in a solid angle $\Omega.$

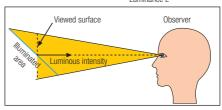


Polar diagram



Illuminance E

Luminance L



The most important photometric formulae:



Luminous flux [lm] Solid angle Ω [sr] $\frac{\text{Luminous flux falling on area [lm]}}{\text{Illuminated area } [m^2]}$



Luminous intensity [cd]
Viewed luminous area [m²]
Generated luminous flux [lm]
Electrical power consumed [W]



Color temperature

Unit of measurement: Kelvin [K]

The color temperature of a light source is defined in comparison with a "black body radiator" and plotted on what is known as the "Planckian curve". The higher the temperature of this "black body radiator", the greater the blue component in the spectrum and the smaller the red component. An incandescent lamp with a warm white light, for example, has a color temperature of 2,700 K, whereas a daylight fluorescent lamp has a color temperature of 6,000 K.

Light color

The light color of a lamp can be neatly defined in terms of color temperature. There are three main categories here: Warm White $<3,300\ K$

Cool White 3,300-5,300 K

Daylight > 5,300 K

Despite having the same light color, lamps may have very different color rendering properties owing to the spectral composition of their light.

Color rendering

As a rule, artificial light should enable the human eye to perceive colors correctly, as it would in natural daylight. Obviously, this depends to some extent on the location and purpose for which light is required.

The criterion here is the color rendering property of a light source. This is expressed as a "general color rendering index" (R_a) .

The color rendering index is a measure of the correspondence between the color of an object (its "self-luminous color") and its appearance under a reference light source. To determine the $\rm R_a$ values, eight test colors defined in accordance with DIN 6169 are illuminated with the reference light source and the light source under test. The smaller the discrepancy, the better the color rendering property of the lamp being tested.

A light source with an R_a value of 100 displays all colors exactly as they appear under the reference light source. The lower the R_a value, the worse the colors are rendered.

Luminaire efficiency

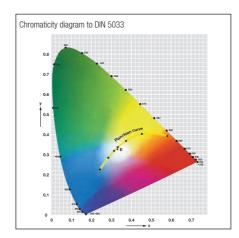
Luminaire efficiency (also known as light output ratio) is an important criterion in gauging the energy efficiency of a luminaire. This is the ratio between the luminous flux emitted by the luminaire and the luminous flux of the lamp (or lamps) installed in the luminaire.

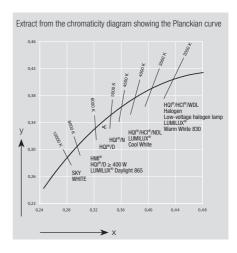
Average life

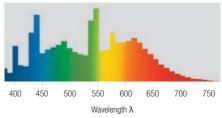
The average life of a lamp is an average of the lives of individual lamps operated under standard conditions (50% failure = average rated life).

Service life

Service life is a simple practical measure of the economical life of a lamp. It is the number of hours of operation after which the system luminous flux (i.e. the product of the relative luminous flux and the relative proportion of lamps still in operation) is around 80 % of the initial value.







Spectrum of a BIOLUX® fluorescent lamp.
The radiation is very evenly distributed over the entire visible range.



Product name	GTIN (EAN)	Page	Product name	GTIN (EAN)	Page
4P4C CONNECTION CABLE 100CM	4008321660169	8.99	DALI ECU	4052899016842	8.68
4P4C CONNECTION CABLE 200CM	4008321660190	8.99	DALI HIGHBAY ADAPTER	4008321774132	8.88
4P4C CONNECTION CABLE 25CM	4008321660145	8.99	DALI LS/PD BASIC	4050300639949	8.39
4P4C CONNECTION CABLE 50CM	4008321660152	8.99	DALI LS/PD CI	4052899930292	8.84
BA-DS-PL-865	4052899245891	6.100	DALI LS/PD LI	4052899043954	8.83
BA-L-BC-865	4052899231931	6.105	DALI magic	4052899039551	7.40
BA-L-PL-830	4052899240919	6.98	DALI MCU	4008321189721	8.05
BA-L-PL-840	4052899240896	6.98	DALI MULTIECO	4008321659262	8.50
BA-L-PL-865	4052899240872	6.98	DALI PCU	4052899955622	8.04
BA-M-BC-865	4052899231979	6.104	DALI PRO Cont-4 RTC	4008321710871	8.61
BA-M-PL RD	4052899300552	6.97	DALI PRO PB Coupler	4008321496461	8.82
BA-M-PL-830	4052899300538	6.97	DALI PRO Sensor Coupler	4008321379269	8.85
BA-M-PL-840	4052899300514	6.97	DALI PRO Touch Panel	4008321957009	8.63
BA-M-PL-865	4052899300491	6.97	DALI RC BASIC SO	4050300654973	8.38
BA-MP	4052899145863	6.106	DALI REP LI	4008321292599	8.89
BA-RGBW-PL G15	4052899946972	6.101	DALI REP SO	4008321301093	8.90
BA-S-PL BL	4052899300675	6.96	DALI Sensor Coupler E	4052899230491	8.87
BA-S-PL GN	4052899300651	6.96	DALI Sensor Coupler HF LS LI	4052899141728	8.86
BA-S-PL RD	4052899300637	6.96	DALI SWITCH SO	4008321533364	8.93
BA-S-PL-830	4052899300613	6.96	DALI WCU 5 BASIC W	4050300771106	8.40
BA-S-PL-840	4052899300590	6.96	DALIECO CONTROL	4008321988645	8.42
BA-S-PL-865	4052899300576	6.96	DALIeco LS/PD LI	4008321988652	8.44
BA-SM-MP	4052899264540	6.106	DALIeco LS/PD LI NP	4052899914636	8.45
BA-TW-PL 865-82	4052899946958	6.102	DALIeco Remote PC KIT	4052899195967	8.47
BA-XL-PL-830	4052899245853	6.99	DALIECO SWARM ADAPTER	4052899955646	8.43
BA-XL-PL-840	4052899245839	6.99	Damp Proof 1500 1xLamp Housing IP65	4058075000988	2.15
BA-XL-PL-865	4052899245815	6.99	Damp Proof 1500 2xLamp Housing IP65	4058075001008	2.15
BA-XS-BC-865	4052899226241	6.103	Damp Proof LED 1200 21W/4000K IP65	4058075000902	2.14
BIF-600	4006584677078	8.71	Damp Proof LED 1200 39W/4000K IP65	4058075000926	2.14
BX-DS-MB	4008321872173	6.109	Damp Proof LED 1200 39W/6500K IP65	4058075000865	2.14
BX-DS-MP	4008321880307	6.108	Damp Proof LED 1500 30W/4000K IP65	4058075000940	2.14
BX-L-PL-765	4052899201088	6.95	Damp Proof LED 1500 55W/4000K IP65	4058075000964	2.14
BX-L-PL-830	4052899200517	6.95	Damp Proof LED 1500 55W/6500K IP65	4058075000889	2.14
BX-L-PL-840	4052899200968	6.95	DE1-W4F-830	4052899043053	6.25
BX-M-PL-830	4052899947030	6.94	DE1-W4F-850	4052899042872	6.25
BX-M-PL-840	4052899947016	6.94	DECOPIN 40 W 220240 V 40° G9	4008321907189	13.12
BX-M-PL-865	4052899946996	6.94	DECOR A BLUE 11 W 240 V E27	4008321545862	15.02
BX-MP	4008321981110	6.107	DECOR A GREEN 11 W 240 V E27	4008321545893	15.02
BX-XS-PL-765	4052899269651	6.93	DECOR A ORANGE 11 W 240 V E27	4008321545916	15.02
BX-XS-PL-830	4052899269811	6.93	DECOR A RED 11 W 240 V E27	4008321545824	15.02
BX-XS-PL-840	4052899269736	6.93	DECOR A YELLOW 11 W 240 V E27	4008321480910	15.02
CABLE CLAMP K2	4008321190727	16.62	DECOSTAR 35 10 W 12 V 36° GU4	4050300443935	13.37
CABLE CLAMP QT-K3	4008321190741	16.62	DECOSTAR 35 20 W 12 V 36° GU4	4050300346168	13.37
CFL SQUARE 16 W/827 GR10Q	4050300816890	12.21	DECOSTAR 35 35 W 12 V 36° GU4	4050300346100	13.37
CFL SQUARE 16 W/827 GR8	4050300816852	12.20	DECOSTAR 35 TITAN 20 W 12 V 10° GU4	4050300540225	13.33
CFL SQUARE 16 W/835 GR10Q	4050300816876	12.21	DECOSTAR 35 TITAN 20 W 12 V 16 GU4	4050300529301	13.33
CFL SQUARE 16 W/835 GR8	4050300816838	12.20	DECOSTAR 35 THAN 25 W 12 V 36	4050300529325	13.33
CFL SQUARE 28 W/827 GR10Q	4050300816951	12.21	DECOSTAR 35 TITAN 35 W 12 V 16 G04	4050300529349	13.33
CFL SQUARE 28 W/827 GR8	4050300816931	12.20	DECOSTAR 53 THAN 55 W 12 V 36° GU5.3	4050300329363	13.34
CFL SQUARE 28 W/835 GR10Q	4050300816982	12.21	DECOSTAR 51 ALU 35 W 12 V 36° GU5.3	4050300428833	13.34
CFL SQUARE 28 W/835 GR8	4050300816937	12.20	DECOSTAR 51 ALU 50 W 12 V 36° GU5.3	4050300428857	13.34
CFL SQUARE 38 W/827 GR10Q	4050300817002	12.21	DECOSTAR 51 PRO 14 W 12 V 10° GU5.3	4008321945020 4008321945044	13.31
CFL SQUARE 38 W/835 GR10Q CP51-W4F-8-827	4050300817026	12.21	DECOSTAR 51 PRO 14 W 12 V 36° GU5.3		13.31
	4008321975881	6.24	DECOSTAR 51 PRO 20 W 12 V 10° GU5.3	4050300620169	13.31
DALI CON LI	4050300638973	8.91	DECOSTAR 51 PRO 20 W 12 V 24° GU5.3	4050300620183	13.31
DALI CON SO	4050300639802	8.92	DECOSTAR 51 PRO 20 W 12 V 36° GU5.3	4050300620206	13.31
DALI EASY III	4008321053046	8.26	DECOSTAR 51 PRO 20 W 12 V 60° GU5.3	4050300620220	13.31
DALI EASY IR	4008321053138	8.31	DECOSTAR 51 PRO 35 W 12 V 10° GU5.3	4050300516592	13.31
DALI EASY RMC	4008321053152	8.29	DECOSTAR 51 PRO 35 W 12 V 24° GU5.3	4050300516615	13.31
DALI EASY SO	4008321691040	8.27	DECOSTAR 51 PRO 35 W 12 V 36° GU5.3	4050300516639	13.31



Product name	GTIN (EAN)	Page	Product name	GTIN (EAN)	Page
DECOSTAR 51 PRO 35 W 12 V 60° GU5.3	4050300516653	13.31	DULUX D 13 W/865	4050300487106	12.06
DECOSTAR 51 PRO 50 W 12 V 10° GU5.3	4050300516677	13.31	DULUX D 18 W/827	4050300011462	12.06
DECOSTAR 51 PRO 50 W 12 V 24° GU5.3	4050300516691	13.31	DULUX D 18 W/830	4050300025704	12.06
DECOSTAR 51 PRO 50 W 12 V 36° GU5.3	4050300516714	13.31	DULUX D 18 W/840	4050300012056	12.06
DECOSTAR 51 PRO 50 W 12 V 60° GU5.3	4050300516738	13.31	DULUX D 18 W/865	4050300487120	12.06
DECOSTAR 51 TITAN 20 W 12 V 10° GU5.3	4050300428635	13.32	DULUX D 26 W/827	4050300011912	12.06
DECOSTAR 51 TITAN 20 W 12 V 36° GU5.3	4050300428659	13.32	DULUX D 26 W/830	4050300025711	12.06
DECOSTAR 51 TITAN 20 W 12 V 60° GU5.3	4050300428673	13.32	DULUX D 26 W/840	4050300012049	12.06
DECOSTAR 51 TITAN 35 W 12 V 10° GU5.3	4050300428697	13.32	DULUX D 26 W/865	4050300486987	12.06
DECOSTAR 51 TITAN 35 W 12 V 24° GU5.3	4050300476414	13.32	DULUX D/E 10 W/827	4050300012124	12.08
DECOSTAR 51 TITAN 35 W 12 V 36° GU5.3	4050300428710	13.32	DULUX D/E 10 W/830	4050300419435	12.08
DECOSTAR 51 TITAN 35 W 12 V 60° GU5.3	4050300428734	13.32	DULUX D/E 10 W/840	4050300017587	12.08
DECOSTAR 51 TITAN 50 W 12 V 10° GU5.3 DECOSTAR 51 TITAN 50 W 12 V 24° GU5.3	4050300428758 4050300465708	13.32	DULUX D/E 13 W/827 DULUX D/E 13 W/830	4050300012131 4050300389059	12.08
		13.32			12.08
DECOSTAR 51 TITAN 50 W 12 V 36° GU5.3 DECOSTAR 51 TITAN 50 W 12 V 60° GU5.3	4050300428772 4050300428796	13.32	DULUX D/E 13 W/840 DULUX D/E 18 W/827	4050300017594 4050300012148	12.08
DECOSTAR 51 THAN 50 W 12 V 60 GUS.3	4050300428790	13.36	DULUX D/E 18 W/830	4050300012148	12.08
DECOSTAR 513 20 W 12 V 36° GU5.3	4050300272511	13.36	DULUX D/E 18 W/840	4050300327211	12.08
DECOSTAR 513 55 W 12 V 36° GU5.3	4050300272034	13.36	DULUX D/E 18 W/865	4050300564944	12.08
DECOSTAR S13 50 W 12 V 36° GU5.3	4050300272795	13.35	DULUX D/E 26 W/827	4050300304944	12.08
DIM MCU P	4050300810081	8.06	DULUX D/E 26 W/830	4050300012230	12.08
DIM MICO	4008321586056	8.13	DULUX D/E 26 W/840	4050300027233	12.08
DIM MULTI	4050300554471	8.11	DULUX D/E 26 W/865	4008321185877	12.08
DIM MULTIeco	4008321507273	8.51	DULUX F 18 W/830 2G10	4050300333540	12.19
DIM PICO	4050300554457	8.12	DULUX F 18 W/840 2G10	4050300333546	12.19
DIM SA	4008321097095	8.95	DULUX F 24 W/827 2G10	4050300333625	12.19
DINT FCY 14W/827 220-240V E27	4008321986795	11.02	DULUX F 24 W/830 2G10	4050300333601	12.19
DINT FCY 18W/827 220-240V E27	4008321986801	11.02	DULUX F 24 W/840 2G10	4050300333588	12.19
DINT LL 11W/827 220-240V E27	4008321986764	11.03	DULUX F 36 W/827 2G10	4050300312187	12.19
DINT LL 14W/827 220-240V E27	4008321986542	11.03	DULUX F 36 W/830 2G10	4050300299051	12.19
DINT LL 18W/827 220-240V E27	4008321986559	11.03	DULUX F 36 W/840 2G10	4050300299037	12.19
DINT LL 22W/827 220-240V E27	4008321986566	11.03	DULUX GL 15W/827 220-240V E27	4052899207127	11.11
DINT LL 30W/827 220-240V E27	4008321986771	11.03	DULUX GL 20W/827 220-240V E27	4052899207301	11.11
DINT SENSOR 15W/827 220-240V E27	4008321987082	11.04	DULUX L 18 W/827 2G11	4050300010748	12.13
Downlight LED 14W/3000K 230V IP20	4058075000001	2.03	DULUX L 18 W/830 2G11	4050300010731	12.13
Downlight LED 14W/4000K 230V IP20	4058075000025	2.03	DULUX L 18 W/840 2G11	4050300010724	12.13
Downlight LED 14W/6500K 230V IP20	4058075000049	2.03	DULUX L 24 W/827 2G11	4050300010779	12.13
Downlight LED 25W/3000K 230V IP20	4058075000063	2.04	DULUX L 24 W/830 2G11	4050300010762	12.13
Downlight LED 25W/4000K 230V IP20	4058075000087	2.04	DULUX L 24 W/840 2G11	4050300010755	12.13
Downlight LED 25W/6500K 230V IP20	4058075000100	2.04	DULUX L 36 W/827 2G11	4050300010809	12.13
DP35-W4F-7-827	4008321976161	6.23	DULUX L 36 W/830 2G11	4050300010793	12.13
DP35-W4F-7-857	4008321976185	6.23	DULUX L 36 W/835 2G11	4050300295930	12.13
DP35-W4F-9-827	4008321976208	6.23	DULUX L 36 W/840 2G11	4050300010786	12.13
DP35-W4F-9-857	4008321976222	6.23	DULUX L 36 W/865 2G11	4050300328263	12.13
DUL CIRCOLUX 24W/827 220-240V E27	4008321662224	11.07	DULUX L 36 W/930 2G11	4050300018393	12.15
DULUX CL P 6W/827 220-240V E14	4008321666321	11.10	DULUX L 36 W/954 2G11	4050300018461	12.15
DULUX CL P 6W/827 220-240V E27	4008321666307	11.10	DULUX L 40 W/830 2G11	4050300298894	12.13
DULUX CL P 9W/827 220-240V E14	4008321986450	11.10	DULUX L 40 W/840 2G11	4050300279909	12.13
DULUX CL P 9W/827 220-240V E27	4008321986443	11.10	DULUX L 40 W/865 2G11	4050300592008	12.13
DULUX CLA 11W/827 220-240V E27	4008321942593	11.08	DULUX L 55 W/827 2G11	4050300315881	12.13
DULUX CLA 15W/827 220-240V E27	4008321942616	11.08	DULUX L 55 W/830 2G11	4050300298917	12.13
DULUX CLA 20W/827 220-240V E27	4008321954701	11.08	DULUX L 55 W/835 2G11	4050300295978	12.13
DULUX CLB 6W/827 220-240V E14	4052899011519	11.09	DULUX L 55 W/840 2G11	4050300295879	12.13
DULUX CLB 9W/827 220-240V E14	4008321374899	11.09	DULUX L 55 W/865 2G11	4050300553900	12.13
DULUX D 10 W/827	4050300008110	12.06	DULUX L 55 W/930 2G11	4050300370705	12.15
DULUX D 10 W/830	4050300025681	12.06	DULUX L 55 W/954 2G11	4050300321400	12.15
DULUX D 10 W/840	4050300010595	12.06	DULUX L 80 W/830 2G11	4050300665467	12.13
DULUX D 13 W/827	4050300008127	12.06	DULUX L 80 W/840 2G11	4050300665481	12.13
DULUX D 13 W/830	4050300025698	12.06	DULUX L HE 26 W/840 2GX11	4008321508713	12.17
DULUX D 13 W/840	4050300010625	12.06	DULUX L HE 28 W/830 2GX11	4008321296719	12.17

Product name	GTIN (EAN)	Page	Product name	GTIN (EAN)	Page
DULUX L HE 28 W/840 2GX11	4008321296757	12.17	DULUX T/E PLUS 32 W/830	4050300348582	12.03
DULUX L SP 18 W/830 2G11	4050300300276	12.16	DULUX T/E PLUS 32 W/840	4050300348568	12.03
DULUX L SP 18 W/840 2G11	4008321280497	12.16	DULUX T/E PLUS 42 W/827	4050300425665	12.03
DULUX L SP 24 W/830 2G11	4050300300238	12.16	DULUX T/E PLUS 42 W/830	4050300425641	12.03
DULUX L SP 24 W/840 2G11	4008321280510	12.16	DULUX T/E PLUS 42 W/840	4050300425627	12.03
DULUX L XT 18 W/840 2G11	4008321507594	12.18	DULUX TWIST 12W/827 220-240V E14	4008321605955	11.06
DULUX L XT 24 W/840 2G11	4008321507631	12.18	DULUX TWIST 12W/827 220-240V E27	4008321605924	11.06
DULUX L XT 36 W/840 2G11	4008321507679	12.18	DULUX TWIST 15W/827 220-240V E14	4052899915732	11.06
DULUX S 11 W/827	4050300006017	12.10	DULUX TWIST 15W/827 220-240V E27	4008321605986	11.06
DULUX S 11 W/830	4050300025759	12.10	DULUX TWIST 20W/827 220-240V E27	4008321606013	11.06
DULUX S 11 W/840	4050300010618	12.10	DULUX TWIST 23W/827 220-240V E27	4008321606044	11.06
DULUX S 5 W/827	4050300006130	12.10	DULUX TWIST 9W/827 220-240V E14	4008321511034	11.06
DULUX S 5 W/840	4050300010564	12.10	DUO	4008321496355	8.10
DULUX S 7 W/827	4050300005997	12.10	EASY DMX 16X4 SO	4008321441522	8.25
DULUX S 7 W/827	4050300006086	12.10	EASY Hybrid Remote	4008321421739	8.28
DULUX S 7 W/830	4050300025735	12.10	EASY IR CI	4008321915573	8.30
DULUX S 7 W/840	4050300010571	12.10	EASY PB Coupler	4008321915597	8.35
DULUX S 9 W/827	4050300006000	12.10	EASY PC KIT	4008321915559	8.34
DULUX S 9 W/830	4050300025742	12.10	EASY RC	4008321421753	8.32
DULUX S 9 W/840	4050300010588	12.10	EASY SYS CP	4008321320902	8.36
DULUX S/E 11 W/827	4050300017662	12.12	EASY Touch Panel	4008321956989	8.33
DULUX S/E 11 W/830	4050300589374	12.12	EBN-OS	4006584548019	16.54
DULUX S/E 11 W/840	4050300020181	12.12	EBN-0S /230	4006584548019	7.42
DULUX S/E 7 W/827	4050300017648	12.12	ECO CI Kit	4008321392091	8.102
DULUX S/E 7 W/830	4050300591988	12.12	Element LD 15/220240/350	4052899947085	7.26
DULUX S/E 7 W/840	4050300020167	12.12	Element LD 20/220240/500	4052899947092	7.26
DULUX S/E 9 W/827	4050300017655	12.12	Element LD 30/220240/700	4052899947108	7.26
DULUX S/E 9 W/830	4050300589398	12.12	Element LD 38/220240/900	4052899947115	7.26
DULUX S/E 9 W/840	4050300020174	12.12	Element LD 45/220240/1A0	4052899947122	7.26
DULUX STICK 11W/827 220-240V E14	4008321989840	11.05	Element LD 60/220240/1A4	4052899947139	7.26
DULUX STICK 11W/827 220-240V E27	4008321363794	11.05	Element LD 8/220240/180	4052899947078	7.26
DULUX STICK 15W/827 220-240V E27	4008321363824	11.05	Emergency Lighting 6 W/640	4008321152381	9.13
DULUX STICK 20W/827 220-240V E27	4008321363855	11.05	Emergency Lighting 6 W/840	4008321325662	9.14
DULUX STICK 23W/827220-240V E27	4008321986863	11.05	Emergency Lighting 8 W/640	4050300606644	9.13
DULUX STICK 8W/827 220-240V E14	4052899921344	11.05	Emergency Lighting 8 W/840	4008321325846	9.14
DULUX STICK 8W/827 220-240V E27	4052899921337	11.05	EN-SCPPH-0450-ZB	4052899957343	8.74
DULUX T PLUS 13 W/830	4050300446929	12.02	EN-SSU-1U	4008321791535	8.69
DULUX T PLUS 13 W/840	4050300446905	12.02	EN-SSU-BIF-KIT	4006584794676	8.70
DULUX T PLUS 18 W/827	4050300333502	12.02	EN-WCM-ZB-EU	4052899957350	8.75
DULUX T PLUS 18 W/830	4050300333489	12.02	EN-WM-ZB-P3D	4052899957336	8.72
DULUX T PLUS 18 W/840	4050300333465	12.02	EN-WS-SC3-ZB-WH	4052899957367	8.73
DULUX T PLUS 26 W/827	4050300342085	12.02	ET-PARROT 105/220240 I	4008321111579	16.59
DULUX T PLUS 26 W/830	4050300342061	12.02	ET-PARROT 70/220240 I	4008321111593	16.59
DULUX T PLUS 26 W/840	4050300342047	12.02	FC 22 W/827	4050300646237	9.15
DULUX T/E CONSTANT 26 W/830	4050300425467	12.05	FC 22 W/830	4050300528489	9.15
DULUX T/E CONSTANT 26 W/840	4050300425443	12.05	FC 22 W/840	4050300528465	9.15
DULUX T/E CONSTANT 32 W/830	4050300425528	12.05	FC 22 W/865	4050300528441	9.15
DULUX T/E CONSTANT 32 W/840 DULUX T/E CONSTANT 42 W/830	4050300425504 4050300425580	12.05	FC 40 W/827	4050300646251	9.15
		12.05	FC 40 W/830	4050300528540	9.15
DULUX T/E CONSTANT 42 W/840	4050300425566	12.05	FC 40 W/840	4050300528526	9.15
DULUX T/E PLUS 13 W/827	4050300447001	12.03	FC 40 W/865	4050300528502	9.15
DULUX T/E PLUS 13 W/830	4050300446981	12.03	FC 55 W/827	4050300646275	9.15
DULUX T/E PLUS 13 W/840	4050300446967	12.03	FC 55 W/830	4050300528601 4050300528588	9.15
DULUX T/E PLUS 18 W/827 DULUX T/E PLUS 18 W/830	4050300342269	12.03	FC 55 W/840		9.15
	4050300342245	12.03	FC 55 W/865	4050300528564	9.15
DULUX T/E PLUS 18 W/840 DULUX T/E PLUS 26 W/827	4050300342221 4050300342320	12.03	Floodlight LED 100W/4000K Black IP65 Floodlight LED 150W/4000K Black IP65	4058075001138	2.18
			Floodlight LED 150W/4000K Black IP65	4058075001176	
DULUX T/E PLUS 26 W/830	4050300342306	12.03	Floodlight LED 200W/4000K Black IP65	4058075001190	2.18
DULUX T/E PLUS 26 W/840 DULUX T/E PLUS 32 W/827	4050300342283	12.03	Floodlight LED 20W/3000K Black IP65 Floodlight LED 20W/3000K White IP65	4058075001060	2.17
DOLON 1/E FLUO 3Z W/OZ/	4050300348605	12.03	i loodinghit LED 2000/3000K White IP65	4058075001084	2.17



Hoodinght LED S0W/3000K Mibin P695	Product name	GTIN (EAN)	Page	Product name	GTIN (EAN)	Page
M 11 W1700	Floodlight LED 50W/3000K Black IP65	4058075001107	2.17	HALOLUX CERAM 70 W 230 V B15D	4008321393746	13.09
Math	Floodlight LED 50W/3000K White IP65	4058075001145	2.17	HALOLUX CERAM 70 W 230 V E27	4008321393821	13.09
MAI 13 W/730	FM 11 W/730	4008321157720	9.33	HALOLUX T 25 W 230 V E14	4050300500942	13.08
M 13 W/730	FM 11 W/740	4008321157751	9.33	HALOLUX T 40 W 230 V E14	4050300363707	13.08
M 13 W/760	FM 11 W/760	4008321157782	9.33	HALOLUX T 60 W 230 V E14	4050300331638	13.08
MAI SIM/FROP 4008321157689 3.33 MALOPRA TE 64 WY 230 V 35° CB10 4050300580711 3.14 MAI SIM SIM SIM SIM SIM SIM SIM SIM SIM SI	FM 13 W/730	4008321157836	9.33	HALOPAR 16 20 W 230 V 35° GU10	4008321279057	13.14
MA BW W730	FM 13 W/740	4008321157867	9.33	HALOPAR 16 35 W 230 V 35° GU10	4050300727165	13.14
MR BW/730	FM 13 W/760	4008321157898	9.33	HALOPAR 16 40 W 230 V 35° E14	4050300938479	13.15
MB W1790	FM 6 W/730	4008321157546	9.33	HALOPAR 16 50 W 230 V 35° GU10	4050300580111	13.14
MB WI740	FM 6 W/740	4008321157577	9.33	HALOPAR 16 50 W 230 V 35° GZ10	4050300501857	13.14
MM NUTFO	FM 8 W/730	4008321157638		HALOPAR 20 50 W 230 V 10° E27	4050300406800	13.17
Galess Touch 15 KT I WT	FM 8 W/740	4008321157669		HALOPAR 20 50 W 230 V 10° E27	4050300406848	13.17
Glass Touch 12T	FM 8 W/760	4008321157690			4050300406824	13.17
Glass Touch T6 XT I WT	Gateway e:bus DALI	4008321957085	8.62	HALOPAR 20 50 W 230 V 30° E27	4050300406862	13.17
Glass Touch T6R						
HAL. CLA 20 W 230 V E27 4008321927163 13.02 HAL. CLA 30 W 230 V E27 4008321927163 13.02 HAL. CLA 30 W 230 V E27 4008321211828 13.02 HAL. CLA 30 W 230 V E27 4008321211828 13.02 HAL. CLA 30 W 230 V E27 4008321212778 13.02 HAL. CLA 57 W 230 V E27 4008321927187 13.02 HAL. CLA 57 W 230 V E27 4008321927187 13.02 HAL. CLA 57 W 230 V E27 4008321927187 13.02 HAL. CLA 57 W 230 V E27 4008321927187 13.02 HAL. CLA 57 W 230 V E27 4008321927187 13.02 HAL. CLA 57 W 230 V E27 4008321927286 13.03 HAL. CLB 20 W 230 V E14 4008321927368 13.03 HAL. CLB 20 W 230 V E14 4008321927369 13.03 HAL. CLB 20 W 230 V E14 4008321927393 13.03 HAL. CLB 30 W 230 V E14 4008321927395 13.04 HAL. CLB W 30 W 230 V E14 4008321927365 13.04 HAL. CLB W 30 W 230 V E14 4008321927365 13.04 HAL. CLB W 30 W 230 V E14 4008321927365 13.04 HAL. CLB W 30 W 230 V E14 4008321927365 13.04 HAL. CLB W 30 W 230 V E14 4008321927365 13.05 HAL. CLB W 30 W 230 V E14 4008321927366 13.05 HAL. CLB W 30 W 230 V E14 4008321927366 13.05 HAL. CLB W 30 W 230 V E14 4008321927366 13.05 HAL. CLB W 30 W 230 V E27 4008321927369 13.05 HAL. CLB W 30 W 230 V E27 4008321927369 13.05 HAL. CLB W 30 W 230 V E27 4008321927369 13.05 HAL. CLB W 30 W 230 V E27 4008321927369 13.05 HAL. CLB W 30 W 230 V E27 4008321927369 13.05 HAL. CLB W 30 W 230 V E27 4008321927369 13.05 HAL. CLB W 30 W 230 V E27 4008321927369 13.05 HAL. CLB W 30 W 230 V E27 4008321927369 13.05 HAL. CLB W 30 W 230 V E27 4008321927369 13.05 HAL. CLB W 30 W 230 V E27 4008321927369 13.05 HAL. CLB W 30 W 230 V E27 4008321927369 13.05 HAL. CLB W 30 W 230 V E27 4008321927369 13.05 HAL. CLB W 30 W 230 V E27 4008321927369 13.06 HAL. CLB W 30 W 230 V E27 4008321927369 13.06 HAL. CLB W 30 W 230 V E27 4008321927369 13.06 HAL. CLB W 30 W 230 V E27 4008321927369 13.06 HAL. CLB W 30 W 230 V E27 4008321927369 13.06 HAL. CLB W 30 W 230 V E27 4008321927369 13.06 HAL. CLB W 30 W 230 V E27 4008321927369 13.06 HAL. CLB W 30 W 230 W 23	Glass Touch T6 XT I WT			HALOPAR 30 75 W 230 V 10° E27	4050300338460	13.18
HAL CLA 20 W 230 V E27 400832192763 13.02 HAL CLA 30 W 230 V E27 4008321211268 13.02 HAL CLA 40 W 230 V E27 4008321212078 13.02 HAL CLA 40 W 230 V E27 4008321927780 13.02 HAL CLA 40 W 230 V E27 4008321927280 13.02 HAL CLA 67 W 230 V E27 4008321927280 13.02 HAL CLA 67 W 230 V E27 4008321927280 13.02 HAL CLB 30 W 230 V E14 4008321927380 13.03 HAL CLB 30 W 230 V E14 4008321927380 13.03 HAL CLB 30 W 230 V E14 4008321927380 13.03 HAL CLB 30 W 230 V E14 4008321927380 13.03 HAL CLB 30 W 230 V E14 4008321927380 13.03 HAL CLB W 40 W 230 V E14 4008321927380 13.04 HAL CLB W 40 W 230 V E14 4008321927380 13.04 HAL CLB W 40 W 230 V E14 4008321927380 13.04 HAL CLB W 40 W 230 V E14 4008321927380 13.04 HAL CLB W 40 W 230 V E14 4008321927380 13.04 HAL CLB W 40 W 230 V E14 4008321927386 13.04 HAL CLB W 40 W 230 V E14 4008321927486 13.05 HAL CLB W 40 W 230 V E14 4008321927480 13.05 HAL CLB W 40 W 230 V E14 4008321927480 13.05 HAL CLB W 40 W 230 V E14 4008321927480 13.05 HAL CLB W 40 W 230 V E27 4008321927580 13.05 HAL CLB W 40 W 230 V E27 4008321927580 13.05 HAL CLB W 40 W 230 V E27 4008321927580 13.05 HAL CLB W 40 W 230 V E27 4008321927580 13.05 HAL CLB W 40 W 230 V E27 4008321927580 13.05 HAL CLB W 40 W 230 V E27 4008321927580 13.05 HAL CLB W 40 W 230 V E27 4008321927580 13.05 HAL CLB W 40 W 230 V E27 4008321927580 13.05 HAL CLB W 40 W 230 V E27 4008321927580 13.05 HAL CLB W 40 W 230 V E27 4008321927580 13.05 HAL CLB W 40 W 230 V E27 4008321927580 13.05 HAL CLB W 40 W 230 V E27 4008321927580 13.05 HAL CLB W 40 W 230 V E27 4008321927580 13.05 HAL CLB W 40 W 230 V E27 4008321927580 13.05 HAL CLB W 40 W 230 V E27 4008321927580 13.05 HAL CLB W 40 W 230 V E27 4008321927580 13.05 HAL CLB W 40 W 230 V E27 4008321927580 13.05 HAL CLB W 40 W 230 V E27 400832192759 13.00 HAL CLB W 40 W 230 V E27 400832192759 13.00 HAL CLB W 40 W 230 V E27 400832192759 13.00 HAL CLB W 40 W 230 V E27 400832192759 13.00 HAL CLB W 40 W 230 V E27 400832192759 13.00 HAL CLB W 40 W 230 V E27 400832192759 13.00 HAL CLB W 40 W 230 V E27 400832192759 13.00 HAL CLB						
HAL CLA 30 W 230 V E27	HAL CL A 116 W 230 V E27	4008321928153	13.02	HALOPAR 30 75 W 230 V 30° E27	4050300338507	13.18
HAL CLA 46 W 230 V E27	HAL CL A 20 W 230 V E27	4008321927163	13.02	HALOPAR 38 100 W 240 V 30° E27	4008321372062	13.19
HAL CLA 57 W 230 V E27						
HALCLA 77 W 230 V E27					4008321380401	
HAL CLB 20 W 230 V E14						
HAL CL B 30 W 230 V E14						
HAL CLB 46 W 230 V E14						
HAL CL BW 30 W 230 V E14						
HALCL BW 46 W 230 V E14						
HAL CL P 20 W 230 V E14						
HAL CL P 20 W 230 V E27						
HAL CL P 30 W 230 V E14						
HAL CL P 30 W 230 V E27						
HAL CL P 46 W 230 V E14						
HAL CL P 46 W 230 V E27 HAL CL R50 20 W 230 V E14 HAUGH 135 W 12 V 24° G53 HAL CL R50 30 W 230 V E14 HAUGH 135 W 12 V 4° G53 HAUGH 135 W 12 V 24°						
HAL CL R50 20 W 230 V E14						
HAL CL R50 30 W 230 V E14						
HAL CL R50 46 W 230 V E14						
HAL CL R63 30 W 230 V E27						
HAL CL R63 46 W 230 V E27						
HALOLINE 1000 W 230 V R7S						
HALOLINE 1500 W 230 V R7S HALOLINE 2000 W 230 V FA4 HALOSPOT 111 75 W 12 V 24° G53 HALOSPOT 111 PRO 35 W 12 V 24° G53 HALOSPOT 111 PRO 35 W 12 V 24° G53 HALOSPOT 111 PRO 50 W 12 V 24° G53 HALOSPOT 111 PRO 50 W 12 V 24° G53 HALOSPOT 111 PRO 50 W 12 V 24° G53 HALOSPOT 111 PRO 50 W 12 V 24° G53 HALOSPOT 111 PRO 50 W 12 V 24° G53 HALOSPOT 111 PRO 50 W 12 V 24° G53 HALOSPOT 111 PRO 50 W 12 V 24° G53 HALOSPOT 111 PRO 50 W 12 V 24° G53 HALOSPOT 111 PRO 50 W 12 V 24° G53 HALOSPOT 111 PRO 50 W 12 V 24° G53 HALOSPOT 111 PRO 50 W 12 V 24° G53 HALOSPOT 111 PRO 50 W 12 V 24° G53 HALOSPOT 111 PRO 50 W 12 V 24° G53 HALOSPOT 111 PRO 50 W 12 V 24° G53 HALOSPOT 111 PRO 60 W 12 V 24° G53 HALOSPOT 111 PRO 60 W 12 V 24° G53 HALOSPOT 111 PRO 60 W 12 V 24° G53 HALOSPOT 111 PRO 60 W 12 V 24° G53 HALOSPOT 111 PRO 60 W 12 V 24° G53 HALOSPOT 111 PRO 60 W 12 V 24° G53 HALOSPOT 111 PRO 60 W 12 V 24° G53 HALOSPOT 111 PRO 60 W 12 V 24° G53 HALOSPOT 111 PRO 60 W 12 V 24° BA15D HALOSPOT 111 PRO 60 W 12 V 24° BA15D HALOSPOT 111 PRO 60 W 12 V 24° BA15D HALOSPOT 111 PRO 60 W 12 V 24° BA15D HALOSPOT 111 PRO 60 W 12 V 24° BA15D HALOSPOT 111 PRO 60 W 12 V 24° BA15D HALOSPOT 111 PRO 60 W 12 V 24° BA15D HALOSPOT 111 PRO 60 W 12 V 24° BA15D HALOSPOT 111 PRO 60 W 12 V 24° BA15D HALOSPOT 111 PRO 60 W 12 V 24° BA15D HALOSPOT 111 PRO 60 W 12 V 24° BA15D HALOSPOT 111 PRO 60 W 12 V 24° BA15D HALOSPOT 111 PRO 60 W 12 V 24° BA15D HALOSPOT 111 PRO 60 W 12 V						
HALOLINE 2000 W 230 V R7S						
HALOLINE 2000 W 230 V R7S						
HALOLINE 750 W 230 V R7S						
HALOLINE PRO 120 W 230 V R7S						
HALOLINE PRO 120 W 230 V R7S						
HALOLINE PRO 160 W 230 V R7S	-					
HALOLINE PRO 230 W 230 V R7S						
HALOLINE PRO 400 W 230 V R7S 4008321207715 13.20 HALOSPOT 111 PRO 60 W 12 V 24° G53 4050300786094 13.27 HALOLINE PRO 48 W 230 V R7S 4008321298078 13.20 HALOSPOT 111 PRO 60 W 12 V 40° G53 4008321909251 13.27 HALOLINE PRO 80 W 230 V B15D 4008321393760 13.09 HALOSPOT 111 PRO 60 W 12 V 8° G53 4050300786070 13.27 HALOLUX CERAM 100 W 230 V B15D 4008321393845 13.09 HALOSPOT 48 20 W 12 V 8° GY4 4050300003978 13.30 HALOLUX CERAM 150 W 230 V B15D 4008321393845 13.09 HALOSPOT 70 20 W 12 V 24° BA15D 405030001110 13.29 HALOSPOT 70 20 W 12 V 24° BA15D 4050300010656 13.29 HALOLUX CERAM 205 W 230 V B15D 4008321393887 13.09 HALOSPOT 70 20 W 12 V 24° BA15D 40503000010656 13.29 HALOSPOT 70 20 W 12 V 24° BA15D 4050300001000 13.29 HALOSPOT 70 50 W 12 V 24° BA15D 4050300010155 13.29 HALOSPOT 70 50 W 12 V 24° BA15D 4050300010155 13.29 HALOSPOT 70 50 W 12 V 24° BA15D 4050300010155 13.29 HALOSPOT 70 50 W 12 V 24° BA15D 4050300010155 13.29 HALOSPOT 70 50 W 12 V 24° BA15D 40503000101717 13.24 HALOS						
HALOLINE PRO 48 W 230 V R7S 400832199257 13.20 HALOLINE PRO 80 W 230 V R7S 4008321928078 13.20 HALOLINE PRO 80 W 230 V B15D 4008321393760 13.09 HALOLUX CERAM 100 W 230 V B15D 4008321393845 13.09 HALOLUX CERAM 150 W 230 V B15D 4008321393876 13.09 HALOLUX CERAM 150 W 230 V B15D 4008321393876 13.09 HALOLUX CERAM 150 W 230 V B15D 4008321393876 13.09 HALOLUX CERAM 150 W 230 V B15D 4008321393876 13.09 HALOLUX CERAM 150 W 230 V B15D 4008321393876 13.09 HALOSPOT 70 20 W 12 V 24° BA15D 405300001115 13.29 HALOLUX CERAM 205 W 230 V B15D 4008321393876 13.09 HALOSPOT 70 50 W 12 V 24° BA15D 405300001020 13.29 HALOLUX CERAM 205 W 230 V B15D 4008321393878 13.09 HALOSPOT 70 50 W 12 V 24° BA15D 405300001115 13.29 HALOLUX CERAM 205 W 230 V B15D 4008321393883 13.09 HALOSPOT 70 50 W 12 V 24° BA15D 40530001115 13.29 HALOLUX CERAM 40 W 230 V B15D 4008321393878 13.09 HALOSPOT 70 50 W 12 V 24° BA15D 40530001115 13.29 HALOLUX CERAM 40 W 230 V B15D 4008321393708 13.09 HALOSPOT 70 50 W 12 V 8° BA15D 405300010717 13.24 HALOLUX CERAM 60 W 230 V B15D 4008321393708 13.09 HALOSPOT 70 50 W 12 V 8° BA15D 405300010717 13.24 HALOLUX CERAM 60 W 230 V B15D 4008321393708 13.09 HALOSPOT 70 50 W 12 V 8° BA15D 405300010717 13.24						
HALOLINE PRO 80 W 230 V R7S 4008321928078 13.20 HALOLUX CERAM 100 W 230 V B15D 4008321393760 13.09 HALOLUX CERAM 100 W 230 V E27 4008321393845 13.09 HALOLUX CERAM 150 W 230 V B15D 4008321393878 13.09 HALOLUX CERAM 150 W 230 V B15D 4008321393867 13.09 HALOLUX CERAM 150 W 230 V B15D 4008321393867 13.09 HALOLUX CERAM 250 W 25						
HALOLUX CERAM 100 W 230 V B15D 4008321393760 13.09 HALOSPOT 48 20 W 12 V 8° GY4 4050300003962 13.30 HALOLUX CERAM 150 W 230 V B15D 4008321393845 13.09 HALOSPOT 70 20 W 12 V 24° BA15D 4050300011110 13.29 HALOLUX CERAM 150 W 230 V B15D 4008321393869 13.09 HALOSPOT 70 20 W 12 V 24° BA15D 4050300010666 13.29 HALOLUX CERAM 205 W 230 V B15D 4008321393807 13.09 HALOSPOT 70 50 W 12 V 24° BA15D 4050300011158 13.29 HALOLUX CERAM 205 W 230 V B15D 4008321393808 13.09 HALOSPOT 70 50 W 12 V 24° BA15D 4050300011158 13.29 HALOLUX CERAM 40 W 230 V B15D 4008321393819 13.09 HALOSPOT 70 50 W 12 V 8° BA15D 4050300011158 13.29 HALOLUX CERAM 40 W 230 V B15D 4008321393819 13.09 HALOSPOT 70 50 W 12 V 8° BA15D 40503000101717 13.24 HALOLUX CERAM 60 W 230 V B15D 4008321393708 13.09 HALOSTAR 10 W 12 V G4 4050300010717 13.24						
HALOLUX CERAM 100 W 230 V E27 4008321393845 13.09 HALOSPOT 48 20 W 24 V 8° GY4 4050300003979 13.30 HALOLUX CERAM 150 W 230 V B15D 4008321393784 13.09 HALOSPOT 70 20 W 12 V 24° BA15D 4050300011110 13.29 HALOLUX CERAM 150 W 230 V B15D 4008321393807 13.09 HALOSPOT 70 20 W 12 V 8° BA15D 4050300010656 13.29 HALOLUX CERAM 205 W 230 V B15D 4008321393808 13.09 HALOSPOT 70 50 W 12 V 24° BA15D 4050300010158 13.29 HALOLUX CERAM 205 W 230 V B15D 4008321393808 13.09 HALOSPOT 70 50 W 12 V 8° BA15D 4050300011158 13.29 HALOSUX CERAM 40 W 230 V B15D 4008321393319 13.09 HALOSPOT 70 50 W 12 V 8° BA15D 40503000101717 13.24 HALOLUX CERAM 60 W 230 V B15D 4008321393708 13.09 HALOSTAR 10 W 12 V G4 4050300010717 13.24						
HALOLUX CERAM 150 W 230 V B15D 4008321393784 13.09 HALOSPOT 70 20 W 12 V 24° BA15D 4050300011110 13.29 HALOLUX CERAM 150 W 230 V E27 4008321393869 13.09 HALOSPOT 70 20 W 12 V 24° BA15D 4050300010656 13.29 HALOLUX CERAM 205 W 230 V B15D 4008321393807 13.09 HALOSPOT 70 50 W 12 V 24° BA15D 4050300004020 13.29 HALOLUX CERAM 205 W 230 V E27 4008321393883 13.09 HALOSPOT 70 50 W 12 V 8° BA15D 4050300011158 13.29 HALOLUX CERAM 40 W 230 V B15D 4008321393319 13.09 HALOSTAR 10 W 12 V G4 4050300010717 13.24 HALOLUX CERAM 60 W 230 V B15D 4008321393708 13.09 HALOSTAR 20 W 12 V G4 4050300003924 13.24						
HALOLUX CERAM 150 W 230 V E27 4008321393869 13.09 HALOSPOT 70 20 W 12 V 8° BA15D 4050300010656 13.29 HALOLUX CERAM 205 W 230 V B15D 4008321393807 13.09 HALOSPOT 70 50 W 12 V 24° BA15D 4050300004020 13.29 HALOLUX CERAM 205 W 230 V E27 4008321393883 13.09 HALOSPOT 70 50 W 12 V 8° BA15D 4050300011158 13.29 HALOLUX CERAM 40 W 230 V B15D 4008321393319 13.09 HALOSTAR 10 W 12 V G4 4050300010717 13.24 HALOLUX CERAM 60 W 230 V B15D 4008321393708 13.09 HALOSTAR 20 W 12 V G4 4050300003924 13.24						
HALOLUX CERAM 205 W 230 V B15D 4008321393807 13.09 HALOSPOT 70 50 W 12 V 24° BA15D 4050300004020 13.29 HALOLUX CERAM 205 W 230 V E27 4008321393883 13.09 HALOSPOT 70 50 W 12 V 8° BA15D 4050300011158 13.29 HALOLUX CERAM 40 W 230 V B15D 4008321393319 13.09 HALOSTAR 10 W 12 V G4 4050300010717 13.24 HALOLUX CERAM 60 W 230 V B15D 4008321393708 13.09 HALOSTAR 20 W 12 V G4 4050300003924 13.24						
HALOLUX CERAM 205 W 230 V E27 4008321393883 13.09 HALOSPOT 70 50 W 12 V 8° BA15D 4050300011158 13.29 HALOLUX CERAM 40 W 230 V B15D 4008321393319 13.09 HALOSTAR 10 W 12 V G4 4050300010717 13.24 HALOLUX CERAM 60 W 230 V B15D 4008321393708 13.09 HALOSTAR 20 W 12 V G4 4050300003924 13.24						
HALOLUX CERAM 40 W 230 V B15D 4008321393319 13.09 HALOSTAR 10 W 12 V G4 4050300010717 13.24 HALOLUX CERAM 60 W 230 V B15D 4008321393708 13.09 HALOSTAR 20 W 12 V G4 4050300003924 13.24						
HALOLUX CERAM 60 W 230 V B15D 4008321393708 13.09 HALOSTAR 20 W 12 V G4 4050300003924 13.24						

Product name	GTIN (EAN)	Page	Product name	GTIN (EAN)	Page
HALOSTAR 24 V 150 W 24 V GY6.35	4050300335698	13.25	HCI-TC 70 W/942 NDL PB	4008321681836	10.05
HALOSTAR 24 V 20 W 24 V G4	4050300335513	13.25	HCI-TC 70 W/942 NDL PB Excellence	4052899265103	10.06
HALOSTAR 24 V 50 W 24 V GY6.35	4050300335544	13.25	HCI-TF 20 W/830 WDL PB	4008321683045	10.10
HALOSTAR 35 W 12 V GY6.35	4050300364629	13.24	HCI-TF 35 W/930 WDL PB	4008321683021	10.10
HALOSTAR 50 W 12 V GY6.35	4050300324432	13.24	HCI-TS 150 W/830 WDL PB	4008321679857	10.08
HALOSTAR OVEN 10 W 12 V G4	4050300308081	13.26	HCI-TS 150 W/942 NDL PB	4008321679871	10.08
HALOSTAR OVEN 20 W 12 V G4	4050300308050	13.26	HCI-TS 70 W/830 WDL PB	4008321688309	10.08
HALOSTAR OVEN 5 W 12 V G4	4050300308029	13.26	HCI-TS 70 W/930 WDL PB Excellence	4052899262737	10.09
HALOSTAR PRO 14 W 12 V G4	4008321317964	13.22	HCI-TS 70 W/942 NDL PB	4008321688361	10.08
HALOSTAR PRO 25 W 12 V GY6.35	4050300987262	13.22	HCI-TS 70 W/942 NDL PB Excellence	4052899951174	10.09
HALOSTAR PRO 35 W 12 V GY6.35	4050300615905	13.22	HCI-TT 100 W/830 SUPER 4Y	4052899108097	10.12
HALOSTAR PRO 50 W 12 V GY6.35	4050300615936	13.22	HCI-TT 100 W/842 NDL PB	4052899184077	10.13
HALOSTAR PRO 60 W 12 V GY6.35	4050300785400	13.22	HCI-TT 150 W/830 SUPER 4Y	4052899925014	10.12
HALOSTAR PRO 7 W 12 V G4	4008321963192	13.22	HCI-TT 150 W/942 NDL PB	4008321689016	10.13
HALOSTAR STARLITE 10 W 12 V G4	4050300335087	13.23	HCI-TT 250 W/830 SUPER 4Y	4052899081826	10.12
HALOSTAR STARLITE 10 W 6 V G4	4050300335131	13.23	HCI-TT 250 W/942 NDL PB	4008321688996	10.13
HALOSTAR STARLITE 20 W 12 V G4	4050300335162	13.23	HCI-TT 35 W/830 SUPER 4Y	4052899378377	10.12
HALOSTAR STARLITE 20 W 12 V GY6.35	4050300328171	13.23	HCI-TT 50 W/830 SUPER 4Y	4052899378353	10.12
HALOSTAR STARLITE 35 W 12 V GY6.35	4050300017426	13.23	HCI-TT 70 W/830 SUPER 4Y	4052899378339	10.12
HALOSTAR STARLITE 5 W 12 V G4	4050300335032	13.23	HCI-TT 70 W/942 NDL PB	4052899378315	10.13
HALOSTAR STARLITE 50 W 12 V GY6.35	4050300328201	13.23	HE 14 W/827	4050300645919	9.02
HALOSTAR STARLITE 75 W 12 V GY6.35	4050300490151	13.23	HE 14 W/830	4050300591520	9.02
HALOSTAR STARLITE 90 W 12 V GY6.35	4050300490182	13.23	HE 14 W/835	4050300771991	9.02
HCI-E/P 100 W/830 WDL PB coated	4008321692849	10.11	HE 14 W/840	4050300591384	9.02
HCI-E/P 150 W/830 WDL PB coated	4008321692863	10.11	HE 14 W/865	4050300591544	9.02
HCI-E/P 35 W/830 WDL PB coated	4008321692801	10.11	HE 14 W/880	4008321225009	9.02
HCI-E/P 50 W/830 WDL PB coated	4008321338488	10.11	HE 21 W/827	4050300645957	9.02
HCI-E/P 70 W/830 WDL PB coated	4008321692825	10.11	HE 21 W/830	4050300591506	9.02
HCI-ET 35 W/830 SUPER 4Y	4052899924994	10.14	HE 21 W/840	4050300591407	9.02
HCI-ET 50 W/830 SUPER 4Y	4052899108073	10.14	HE 21 W/865	4050300591322	9.02
HCI-ET 70 W/830 SUPER 4Y	4052899044753	10.14	HE 21 W/880	4008321224989	9.02
HCI-PAR30 35 W/830 WDL PB FL	4008321970855	10.15	HE 28 W/827	4050300645995	9.02
HCI-PAR30 35 W/830 WDL PB SP	4008321970831	10.15	HE 28 W/830	4050300591483	9.02
HCI-PAR30 70 W/930 WDL PB FL	4052899950924	10.15	HE 28 W/835	4050300776392	9.02
HCI-PAR30 70 W/930 WDL PB SP	4052899950900	10.15	HE 28 W/840	4050300591421	9.02
HCI-T 100 W/830 WDL PB	4008321682963	10.02	HE 28 W/865	4050300591346	9.02
HCI-T 100 W/942 NDL PB	4008321682987	10.02	HE 28 W/880	4008321153517	9.02
HCI-T 150 W/830 WDL PB	4008321682055	10.02	HE 35 W/827	4050300646039	9.02
HCI-T 150 W/942 NDL PB	4008321682079	10.02	HE 35 W/830	4050300591469	9.02
HCI-T 35 W/830 WDL PB	4008321681850	10.02	HE 35 W/840	4050300591445	9.02
HCI-T 35 W/930 WDL PB Excellence	4052899238640	10.03	HE 35 W/865	4050300591360	9.02
HCI-T 35 W/930 WDL PB Shoplight	4008321681874	10.04	HE CHIP CONTR 28 W/62	4008321233424	9.09
HCI-T 35 W/942 NDL PB	4008321681898	10.02	HE ES 13 W/830	4008321733870	9.04
HCI-T 35 W/942 NDL PB Excellence	4052899265172	10.03	HE ES 13 W/840	4008321733894	9.04
HCI-T 50 W/930 WDL PB Excellence	4052899238763	10.03	HE ES 13 W/865	4008321733917	9.04
HCI-T 70 W/830 WDL PB	4008321678430	10.02	HE ES 19 W/830	4008321734006	9.04
HCI-T 70 W/930 WDL PB Excellence	4052899238725	10.03	HE ES 19 W/840	4008321734020	9.04
HCI-T 70 W/930 WDL PB Shoplight	4008321678508	10.04	HE ES 19 W/865	4008321734044	9.04
HCI-T 70 W/942 NDL PB	4008321678522	10.02	HE ES 25 W/827	4008321957887	9.04
HCI-T 70 W/942 NDL PB Excellence	4052899265080	10.03	HE ES 25 W/830	4008321957894	9.04
HCI-TC 20 W/830 WDL PB	4008321683007	10.05	HE ES 25 W/840	4008321957900	9.04
HCI-TC 35 W/830 WDL PB	4008321681997	10.05	HE ES 25 W/865	4008321957917	9.04
HCI-TC 35 W/930 WDL PB Excellence	4052899238664	10.06	HE ES 32 W/827	4008321957924	9.04
HCI-TC 35 W/930 WDL PB Shoplight	4008321682017	10.07	HE ES 32 W/830	4008321957931	9.04
HCI-TC 35 W/942 NDL PB	4008321682031	10.05	HE ES 32 W/840	4008321957948	9.04
HCI-TC 35 W/942 NDL PB Excellence	4052899265196	10.06	HE ES 32 W/865	4008321957955	9.04
HCI-TC 50 W/930 WDL PB Excellence	4052899238787	10.06	HE XT 35 W/840	4052899028661	9.06
HCI-TC 70 W/830 WDL PB	4008321681799	10.05	HE XT 35 W/865	4052899028685	9.06
HCI-TC 70 W/930 WDL PB Excellence	4052899238749	10.06	HF LS LI	4052899921481	8.46
HCI-TC 70 W/930 WDL PB Shoplight	4008321681812	10.07	HIGH BAY	4008321410078	8.08



High Bay LED 120W/400K 100-240V PRS	Product name	GTIN (EAN)	Page	Product name	GTIN (EAN)	Page
HO 24 W/830	High Bay LED 120W/4000K 100-240V IP65	4058075001039	2.16	HQI-BT 400 W/N PLUS	4008321792341	10.23
HO 24 W/830	High Bay LED 200W/4000K 100-240V IP65	4058075001053	2.16	HQI-E 100 W/NDL CL	4050300345871	10.25
HO 24 W/835	HO 24 W/827	4050300646077	9.03	HQI-E 100 W/NDL CO	4050300345833	10.26
HO 24 W/865	HO 24 W/830	4050300591667	9.03	HQI-E 100 W/WDL CL	4050300351537	10.25
HO 24 W/880	HO 24 W/835	4050300776439	9.03	HQI-E 100 W/WDL CO	4050300351551	10.26
HO 24 WW860	HO 24 W/840	4050300591643	9.03	HQI-E 1000 W/N	4008321528261	10.28
HO 24 W/966	HO 24 W/865	4050300591629	9.03	HQI-E 150 W/NDL CL	4050300434018	10.25
HO 24 W/965	HO 24 W/880	4008321081469	9.03	HQI-E 150 W/NDL CO	4050300434032	10.26
HO 39 WW827	HO 24 W/940	4008321233028	9.08	HQI-E 150 W/WDL CL	4050300433974	10.25
HO 39 W/840	HO 24 W/965	4008321233042	9.08	HQI-E 150 W/WDL CO	4050300433998	10.26
HO 39 W/840	HO 39 W/827	4050300646138	9.03	HQI-E 250 W/D PRO	4008321677907	10.28
HO 39 W/865	HO 39 W/830	4050300591728	9.03	HQI-E 250 W/N/SI CO	4050300444628	10.28
HQ HQ HQ HQ HQ HQ HQ HQ	HO 39 W/840	4050300591704	9.03	HQI-E 250W/N PLUS	4052899197527	10.28
HO 49 W/830	HO 39 W/865	4050300591681	9.03	HQI-E 400 W/D PRO	4008321677884	10.28
HO 49 W/840	HO 49 W/827	4050300796772	9.03	HQI-E 400 W/N CL	4008321526700	10.27
HO 49 W/865	HO 49 W/830	4050300796758	9.03	HQI-E 400 W/N CO	4008321526724	10.28
HO 49 W/880	HO 49 W/840	4050300796710	9.03	HQI-E 400 W/N/SI CO	4008321302342	10.28
HO 49 W/940	HO 49 W/865	4050300796628	9.03	HQI-E 400W/N PLUS	4008321792389	10.28
HQ HQ HQ HQ HQ HQ HQ HQ	HO 49 W/880	4008321907486	9.03	HQI-E 70 W/NDL CL	4050300397825	10.25
H0 54 W/827	HO 49 W/940	4008321234025	9.08	HQI-E 70 W/NDL CO	4050300397849	10.26
HO 54 W/830	HO 49 W/965	4008321233066	9.08	HQI-E 70 W/WDL CL	4050300397788	10.25
HO 54 W/840	HO 54 W/827	4050300646152	9.03	HQI-E 70 W/WDL CO	4050300397801	10.26
HO 54 W/865	H0 54 W/830	4050300591605	9.03	HQI-E/P 250 W/D CO	4008321677921	10.24
H0 54 W/880	HO 54 W/840	4050300591582	9.03	HQI-E/P 400 W/D CO	4008321677945	10.24
H0 54 W/940	HO 54 W/865	4050300591568	9.03	HQI-R 150 W/NDL/F0	4008321691262	10.16
H0 54 W/965	HO 54 W/880	4008321070425	9.03	HQI-T 1000 W/D	4008321527035	10.22
H0 80 W/827	HO 54 W/940	4008321233929	9.08	HQI-T 1000 W/N	4008321528285	10.22
H0 80 W/830	HO 54 W/965	4008321233943	9.08	HQI-T 150 W/NDL UVS	4008321974365	10.17
H0 80 W/840	HO 80 W/827	4050300646213	9.03	HQI-T 150 W/WDL UVS	4008321974389	10.17
HQ HQ HQ HQ HQ HQ HQ HQ	HO 80 W/830	4050300591827	9.03	HQI-T 2000 W/D	4008321526809	10.22
HO CHIP CONTR 24 W/62	HO 80 W/840	4050300591841	9.03	HQI-T 2000 W/D/I	4008321527011	10.22
H0 CHIP CONTR 39 W/62	HO 80 W/865	4050300591803	9.03	HQI-T 2000 W/N 230 V	4008321979100	10.22
HQ CHIP CONTR 54 W/62 4008321233400 9.09 HQ T 2000 W/N/SN SUPER 4008321979087 10.22 HQ ES 20 W/840 4008321734143 9.05 HQ T 250 W/D PRO 4008321677846 10.23 HQ ES 20 W/865 4008321734167 9.05 HQ T 250 W/D PRO 4008321696919 10.23 HQ ES 34 W/840 4008321734266 9.05 HQ T 250 W/D PRO 4008321526766 10.23 HQ ES 34 W/865 4008321734280 9.05 HQ T 250 W/D PRO 4008321526766 10.23 HQ ES 45 W/865 4008321734280 9.05 HQ T 250 W/D PRO 4008321526766 10.23 HQ ES 45 W/865 4008321515124 9.05 HQ T 400 W/D 4008321526766 10.23 HQ ES 45 W/840 4008321515148 9.05 HQ T 400 W/D 4008321974327 10.17 HQ ES 45 W/865 4008321515162 9.05 HQ T 70 W/D 4008321974341 10.17 HQ ES 50 W/827 4008321515209 9.05 HQ T 500 W/D/S PRO 400832159144 10.20 HQ ES 50 W/840 4008321515223 9.05 HQ T 500 W/D 500 W/D/S EGG 4052899320635 10.20 HQ ES 50 W/865 4008321515261 9.05 HQ T 500 W/D 4008321678360 10.18 HQ ES 73 W/830 4008321515328 9.05 HQ T 500 W/D 4008321678360 10.18 HQ ES 73 W/840 4008321515328 9.05 HQ T 500 W/D 4008321678360 10.18 HQ ES 73 W/840 4008321515328 9.05 HQ T 500 W/D 4008321678360 10.18 HQ ES 73 W/840 4008321515328 9.05 HQ T 500 W/D 4008321678360 10.18 HQ ES 73 W/840 4008321515328 9.05 HQ T 500 W/D 4008321678360 10.18 HQ ES 73 W/840 4008321515328 9.05 HQ T 500 W/D 4008321678360 10.18 HQ ES 73 W/840 4008321558495 9.07 HQ T 500 W/D 500 W/D	HO CHIP CONTR 24 W/62	4052899130289	9.09	HQI-T 2000 W/N/E SUPER	4008321979063	10.22
HQ FS 20 W/840	HO CHIP CONTR 39 W/62	4052899130302	9.09	HQI-T 2000 W/N/I	4008321665379	10.22
HQ ES 20 W/865	HO CHIP CONTR 54 W/62	4008321233400	9.09	HQI-T 2000 W/N/SN SUPER	4008321979087	10.22
HQ ES 34 W/840	H0 ES 20 W/840	4008321734143	9.05	HQI-T 250 W/D PRO	4008321677846	10.23
H0 ES 34 W/865 4008321734280 9.05 H0 T 400 W/N 4008321526786 10.23 H0 ES 45 W/830 4008321515124 9.05 H0 T 400 W/N 4008321536786 10.23 H0 ES 45 W/840 4008321515148 9.05 H0 T 70 W/N U.VS 4008321974327 10.17 H0 ES 45 W/865 4008321515186 9.05 H0 T 70 W/N U.VS 4008321974341 10.17 H0 ES 50 W/827 4008321515186 9.05 H0 T 70 W/N U.VS 4008321974341 10.17 H0 ES 50 W/830 4008321515289 9.05 H0 T 5 1000 W/D/S PRO 4008321525475 10.20 H0 ES 50 W/840 4008321515223 9.05 H0 T 5 1000 W/D/S ECG 4052899320635 10.20 H0 ES 50 W/865 4008321515247 9.05 H0 T 5 1000 W/D/S ECG 4052899320635 10.20 H0 ES 73 W/827 4008321515261 9.05 H0 T 5 150 W/D 4008321678409 10.18 H0 ES 73 W/840 4008321515308 9.05 H0 T 5 150 W/D 4008321678366 10.18 H0 ES 73 W/865 4008321515322 9.05 H0 T 5 150 W/D 4008321678362 10.18 H0 ES 73 W/865 4008321515322 9.05 H0 T 5 150 W/D 4008321678362 10.18 H0 ES 73 W/865 4008321515322 9.05 H0 T 5 150 W/D 4008321678362 10.18 H0 ES 73 W/865 400832155322 9.05 H0 T 5 150 W/D 4008321678362 10.18 H0 ES 73 W/865 400832155326 9.05 H0 T 5 150 W/D 4008321678362 10.18 H0 ES 73 W/865 400832155326 9.05 H0 T 5 150 W/D 4008321678362 10.18 H0 ES 73 W/865 400832155326 9.05 H0 T 5 150 W/D 4008321678362 10.18 H0 ES 73 W/865 4008321558495 9.07 H0 T 5 2000 W/D/S ECG 4052899173743 10.20 H0 XT 49 W/840 4008321958518 9.07 H0 T S 2000 W/D/S HF 4008321338310 10.20 H0 XT 49 W/840 4008321958518 9.07 H0 T S 2000 W/D/S HF 4008321338310 10.20 H0 XT 49 W/865 4008321958518 9.07 H0 T S 2000 W/D/S HF 4008321338310 10.20 H0 XT 49 W/865 4008321958518 9.07 H0 T S 2000 W/D/S HF 4008321338310 10.20 H0 XT 49 W/865 4008321958518 9.07 H0 T S 2000 W/D/S HF 4008321338310 10.20 H0 XT 49 W/865 4008321958	H0 ES 20 W/865	4008321734167	9.05	HQI-T 250 W/N PLUS	4052899196919	10.23
H0 ES 45 W/840	H0 ES 34 W/840	4008321734266	9.05	HQI-T 250 W/N/SI	4050300444604	10.23
HQ ES 45 W/840	H0 ES 34 W/865	4008321734280	9.05	HQI-T 400 W/N	4008321526786	10.23
H0 ES 45 W/865 4008321515162 9.05 H0 T 70 W/WDL 4008321974341 10.17 H0 ES 50 W/827 4008321515186 9.05 H0 T 51000 W/D/S PRO 4008321525475 10.20 H0 ES 50 W/830 4008321515209 9.05 H0 T 51000 W/D/S PRO 4008321525475 10.20 H0 ES 50 W/840 4008321515223 9.05 H0 T 51000 W/D S EG 4052899320635 10.20 H0 ES 50 W/865 4008321515247 9.05 H0 T 51000 W/D S EG 4052899320635 10.20 H0 ES 73 W/827 4008321515261 9.05 H0 T 5150 W/D 4008321678499 10.18 H0 ES 73 W/830 4008321515285 9.05 H0 T 5150 W/D 4008321678366 10.18 H0 ES 73 W/840 4008321515322 9.05 H0 T 5150 W/D 4008321678362 10.18 H0 ES 73 W/865 4008321515322 9.05 H0 T 5150 W/D 4008321678362 10.20 H0 XT 49 W/830 4008321958495 9.07 H0 T 52000 W/D/S ECG 4052899173743 10.20 H0 XT 49 W/840 4008321958518 9.07 H0 T 52000 W/D/S HF 4008321333310 10.20 H0 XT 49 W/865 4008321958518 9.07 H0 T 52000 W/D/S HF 4008321333310 10.20 H0 XT 49 W/865 4008321958518 9.07 H0 T 52000 W/D/S HF 4008321333310 10.20 H0 XT 49 W/865 4008321958518 9.07 H0 T 52000 W/D/S HF 4008321333310 10.20 H0 XT 49 W/865 4008321958518 9.07 H0 T 52000 W/D/S HF 4008321333310 10.20 H0 XT 49 W/865 4008321958518 9.07 H0 T 52000 W/D/S HF 4008321333310 10.20 H0 XT 49 W/865 4008321958518 9.07 H0 T 52000 W/D/S HF 4008321333310 10.20 H0 XT 49 W/865 4008321958518 9.07 H0 T 52000 W/D/S HF 4008321333310 10.20 H0 XT 49 W/865 4008321958518 9.07 H0 T 52000 W/D/S HF 4008321333310 10.20 H0 XT 49 W/865 4008321958518 9.07 H0 T 52000 W/D/S HF 4008321333310 10.20 H0 XT 49 W/865 4008321958518 9.07 H0 T 52000 W/D/S HF 4008321333310 10.20 H0 XT 49 W/865 4008321958518 9.07 H0 T 52000 W/D/S HF 4008321333310 10.20 H0 XT 49 W/865 4008321958518 9.07 H0 T 52000 W/D/S HF 4008321333310 10.20	H0 ES 45 W/830	4008321515124	9.05	HQI-T 400 W/N/SI	4050300376431	10.23
H0 ES 50 W/827	H0 ES 45 W/840	4008321515148	9.05	HQI-T 70 W/NDL UVS	4008321974327	10.17
H0 ES 50 W/830	H0 ES 45 W/865	4008321515162	9.05		4008321974341	10.17
H0 ES 50 W/840 4008321515223 9.05 HQI-TS 1000W/D/S ECG 4052899320635 10.20 H0 ES 50 W/865 4008321515247 9.05 HQI-TS 150 W/CD 4008321624789 10.18 H0 ES 73 W/827 4008321515261 9.05 HQI-TS 150 W/D 4008321678409 10.18 H0 ES 73 W/830 4008321515285 9.05 HQI-TS 150 W/NDL 4008321678386 10.18 H0 ES 73 W/840 4008321515308 9.05 HQI-TS 150 W/WDL 4008321678362 10.18 H0 ES 73 W/865 4008321515322 9.05 HQI-TS 150 W/WDL 4008321678362 10.18 H0 ES 73 W/865 400832155322 9.05 HQI-TS 2000 W/D/S 4050300271682 10.20 H0 XT 49 W/830 4008321958495 9.07 HQI-TS 2000 W/D/S ECG 4052899173743 10.20 H0 XT 49 W/840 4008321958501 9.07 HQI-TS 2000 W/D/S/HF 4008321338310 10.20 H0 XT 49 W/865 4008321958518 9.07 HQI-TS 2000 W/D/S 4008321338310 10.20	H0 ES 50 W/827	4008321515186		HQI-TS 1000 W/D/S PR0	4008321525475	10.20
H0 ES 50 W/865 4008321515247 9.05 H0 TS 150 W/CD 4008321624789 10.18 H0 ES 73 W/827 4008321515261 9.05 H0 TS 150 W/D 4008321678409 10.18 H0 ES 73 W/830 4008321515285 9.05 H0 TS 150 W/D 4008321678386 10.18 H0 ES 73 W/840 4008321515308 9.05 H0 TS 150 W/D 4008321678362 10.18 H0 ES 73 W/865 4008321515322 9.05 H0 TS 150 W/D 4008321678362 10.18 H0 ES 73 W/865 4008321515322 9.05 H0 TS 2000 W/D S 4050300271682 10.20 H0 XT 49 W/840 4008321958501 9.07 H0 TS 2000 W/D S 66 4052899173743 10.20 H0 XT 49 W/840 4008321958518 9.07 H0 TS 2000 W/D K 4008321338310 10.20 H0 XT 49 W/865 4008321958518 9.07 H0 TS 2000 W/D K 4008321338310 10.20 H0 XT 49 W/865 4008321958518 9.07 H0 TS 2000 W/D K 4008321338310 10.20 H0 XT 49 W/865 4008321958518 9.07 H0 TS 2000 W/D K 4008321338310 10.20 H0 XT 49 W/865 4008321958518 9.07 H0 TS 2000 W/D K 4008321338310 10.20 H0 XT 49 W/865 4008321958518 9.07 H0 TS 2000 W/D K 4008321338310 10.20 H0 XT 49 W/865 4008321958518 9.07 H0 TS 2000 W/D K 4008321338310 10.20 H0 XT 49 W/865 4008321958518 9.07 H0 TS 2000 W/D K 4008321338310 10.20 H0 XT 49 W/865 4008321958518 9.07 H0 TS 2000 W/D K 4008321338310 10.20 H0 XT 49 W/865 4008321958518 9.07 H0 TS 2000 W/D K 4008321338310 10.20 H0 XT 49 W/865 4008321958518 9.07 H0 TS 2000 W/D K 4008321338310 10.20 H0 XT 49 W/865 4008321958518 9.07 H0 TS 2000 W/D K 4008321338310 10.20 H0 XT 49 W/865 4008321958518 9.07 H0 TS 2000 W/D K 4008321338310 10.20 H0 XT 49 W/865 4008321958518 9.07 H0 TS 2000 W/D K 4008321338310 10.20 H0 XT 49 W/865 4008321958518 9.07 H0 TS 2000 W/D K 4008321338310 10.20 H0 XT 49 W/865 4008321958518 9.07 H0 TS 2000 W/D K 4008321338310 10.20 H0 XT 49 W/865 400	H0 ES 50 W/830	4008321515209	9.05	HQI-TS 1000 W/NDL/S UVS		10.20
H0 ES 73 W/827 4008321515261 9.05 HQI-TS 150 W/D 4008321678409 10.18 H0 ES 73 W/830 4008321515285 9.05 HQI-TS 150 W/NDL 4008321678386 10.18 H0 ES 73 W/840 4008321515308 9.05 HQI-TS 150 W/NDL 4008321678362 10.18 H0 ES 73 W/865 4008321515322 9.05 HQI-TS 150 W/NDL 4008321678362 10.20 H0 XT 49 W/830 4008321958495 9.07 HQI-TS 2000 W/D/S ECG 4052899173743 10.20 H0 XT 49 W/840 4008321958501 9.07 HQI-TS 2000 W/D/S/HF 4008321338310 10.20 H0 XT 49 W/865 4008321958518 9.07 HQI-TS 2000 W/D/L 4008321530660 10.21	H0 ES 50 W/840		9.05	HQI-TS 1000W/D/S ECG	4052899320635	
H0 ES 73 W/830 4008321515285 9.05 HQI-TS 150 W/NDL 4008321678386 10.18 H0 ES 73 W/840 4008321515308 9.05 HQI-TS 150 W/NDL 4008321678362 10.18 H0 ES 73 W/865 4008321515322 9.05 HQI-TS 2000 W/D/S 405300271682 10.20 H0 XT 49 W/830 4008321958495 9.07 HQI-TS 2000 W/D/S ECG 4052899173743 10.20 H0 XT 49 W/840 4008321958501 9.07 HQI-TS 2000 W/D/S/HF 4008321338310 10.20 H0 XT 49 W/865 4008321958518 9.07 HQI-TS 2000 W/D/L 4008321530660 10.21	H0 ES 50 W/865				4008321624789	10.18
H0 ES 73 W/840 4008321515308 9.05 HQI-TS 150 W/WDL 4008321678362 10.18 H0 ES 73 W/865 4008321515322 9.05 HQI-TS 2000 W/D/S 405300271682 10.20 H0 XT 49 W/830 4008321958495 9.07 HQI-TS 2000 W/D/S ECG 4052899173743 10.20 H0 XT 49 W/840 4008321958501 9.07 HQI-TS 2000 W/D/S/HF 4008321338310 10.20 H0 XT 49 W/865 4008321958518 9.07 HQI-TS 2000 W/D/L 4008321530660 10.21						
H0 ES 73 W/865 4008321515322 9.05 H0I-TS 2000 W/D/S 4050300271682 10.20 H0 XT 49 W/830 4008321958495 9.07 HQI-TS 2000 W/D/S ECG 4052899173743 10.20 H0 XT 49 W/840 4008321958501 9.07 HQI-TS 2000 W/D/S/HF 4008321338310 10.20 H0 XT 49 W/865 4008321958518 9.07 HQI-TS 2000 W/D/L 4008321530660 10.21						
H0 XT 49 W/830 4008321958495 9.07 H0I-TS 2000 W/D/S ECG 4052899173743 10.20 H0 XT 49 W/840 4008321958501 9.07 H0I-TS 2000 W/D/S/HF 4008321338310 10.20 H0 XT 49 W/865 4008321958518 9.07 H0I-TS 2000 W/D/L 4008321530660 10.21						
H0 XT 49 W/840 4008321958501 9.07 HQI-TS 2000 W/D/S/HF 4008321338310 10.20 H0 XT 49 W/865 4008321958518 9.07 HQI-TS 2000 W/N/L 4008321530660 10.21						
H0 XT 49 W/865 4008321958518 9.07 HQI-TS 2000 W/N/L 4008321530660 10.21						
H0 XT 54 W/830 4008321958549 9.07 H0I-TS 2000 W/NDI /S 4008321525499 10.20						
	H0 XT 54 W/830	4008321958549	9.07	HQI-TS 2000 W/NDL/S	4008321525499	10.20
HQ XT 54 W/840 4008321958556 9.07 HQI-TS 250 W/D UVS 4008321689139 10.19						
HO XT 54 W/865 4008321958563 9.07 HQI-TS 250 W/NDL UVS 4008321766878 10.19						
H0 XT 80 W/830 4008321958587 9.07 HQI-TS 250 W/WDL 4008321689177 10.19						
HO XT 80 W/840 4008321958594 9.07 HQI-TS 400 W/D 4008321689191 10.19				-		
H0 XT 80 W/865 4008321958600 9.07 HQI-TS 400 W/NDL 4008321689214 10.19						
<u>HQI-BT 400 W/D PRO</u> 4008321677860 10.23 <u>HQI-TS 70 W/CD</u> 4008321624758 10.18	HQI-BT 400 W/D PRO	4008321677860	10.23	HQI- FS 70 W/CD	4008321624758	10.18

Product name	GTIN (EAN)	Page	Product name	GTIN (EAN)	Page
HQI-TS 70 W/D	4008321678348	10.18	L 23 W/830	4050300446264	9.16
HQI-TS 70 W/NDL	4008321678324	10.18	L 23 W/840	4050300446240	9.16
HQI-TS 70 W/WDL	4008321678300	10.18	L 30 W/67	4050300366920	9.25
HTi DALI 105/230240 DIM	4008321420633	16.56	L 30 W/76	4050300010540	9.26
HTi DALI 315 DIM	4008321957344	16.60	L 30 W/77	4050300003238	9.24
HTL 105/230240	4008321927019	16.57	L 30 W/827	4050300518077	9.16
HTL 225/230240	4008321927026	16.57	L 30 W/830	4050300518053	9.16
HTM 105/230240	4050300442334	16.58	L 30 W/840	4050300518039	9.16
HTM 150/230240	4050300581415	16.58	L 30 W/865	4050300518015	9.16
HTM 70/230240	4050300442310	16.58	L 30 W/880	4008321027986	9.16
HTN 75/230240 I	4008321073037	16.58	L 30 W/930	4050300014432	9.21
L 10 W/827	4050300446165	9.16	L 30 W/965	4050300302461	9.23
L 13 W/640	4050300008974	9.12	L 32 W/827	4008321581129	9.32
L 13 W/765	4050300035536	9.12	L 32 W/830 ES	4008321339652	9.18
L 13 W/827	4050300008967	9.11	L 32 W/840	4008321581143	9.32
L 13 W/830	4008321959898	9.11	L 32 W/840 ES	4008321339676	9.18
L 13 W/840	4050300241647	9.11	L 32 W/865	4008321581167	9.32
L 13 W/930	4050300015903	9.10	L 36 W/60	4050300024240	9.25
L 15 W/76	4050300018287	9.26	L 36 W/62	4008321232724	9.25
L 15 W/77	4050300003214	9.24	L 36 W/62	4008321232724	9.29
L 15 W/827	4050300446042	9.16	L 36 W/66	4050300024257	9.25
L 15 W/830	4050300446028	9.16	L 36 W/67	4050300024264	9.25
L 15 W/840	4050300446004	9.16	L 36 W/76	4050300010526	9.26
L 15 W/865	4050300446189	9.16	L 36 W/76-1	4050300010557	9.26
L 15 W/954	4050300018249	9.21	L 36 W/77	4050300003184	9.24
L 16 W/827	4050300446080	9.16	L 36 W/827	4050300517919	9.16
L 16 W/830	4008321959065	9.16	L 36 W/827-1	4050300518114	9.27
L 16 W/830 ES	4008321955791	9.18	L 36 W/830	4050300517896	9.16
L 16 W/840	4050300446066	9.16	L 36 W/830 XT	4008321209146	9.19
L 16 W/840 ES	4008321955777	9.18	L 36 W/830 XXT	4008321923707	9.20
L 16 W/930	4050300242361	9.21	L 36 W/830-1	4008321959058	9.27
L 18 W/60	4050300024219	9.25	L 36 W/835	4050300447988	9.16
L 18 W/62	4008321232700	9.25	L 36 W/840	4050300517872	9.16
L 18 W/62	4008321232700	9.29	L 36 W/840 SPS	4008321232823	9.28
L 18 W/66	4050300024226	9.25	L 36 W/840 XT	4008321209160	9.19
L 18 W/67	4050300024233	9.25	L 36 W/840 XXT	4008321923721	9.20
L 18 W/76	4050300010519	9.26	L 36 W/840-1	4050300518091	9.27
L 18 W/77	4050300004235	9.24	L 36 W/865	4050300517858	9.16
L 18 W/827	4050300517834	9.16	L 36 W/865 XT	4008321209221	9.19
L 18 W/830	4050300517810	9.16	L 36 W/865 XXT	4008321923745	9.20
L 18 W/830 XT	4008321209085	9.19	L 36 W/880	4008321002976	9.16
L 18 W/830 XXT	4008321923646	9.20	L 36 W/930	4050300011318	9.21
L 18 W/835	4050300447964	9.16	L 36 W/940	4050300011301	9.21
L 18 W/840	4050300517797	9.16	L 36 W/950	4008321423047	9.22
L 18 W/840 SPS	4008321232885	9.28	L 36 W/954	4050300018263	9.21
L 18 W/840 XT	4008321209108	9.19	L 36 W/954-1	4050300024196	9.21
L 18 W/840 XXT	4008321923660	9.20	L 36 W/965	4008321111395	9.21
L 18 W/865	4050300517773	9.16	L 36 W/965	4050300270821	9.23
L 18 W/865 XT	4008321209122	9.19	L 38 W/830	4050300518152	9.16
L 18 W/865 XXT	4008321923684	9.20	L 38 W/840	4050300518138	9.16
L 18 W/880	4008321027962	9.16	L 4 W/640	4050300008875	9.12
L 18 W/930	4050300011264	9.21	L 40 W/840	4050300014845	9.32
L 18 W/940	4050300011257	9.21	L 40 W/865	4008321960139	9.32
L 18 W/950	4008321423023	9.22	L 51 W/830 ES	4008321339713	9.18
L 18 W/954	4050300018256	9.21	L 51 W/840 ES	4008321339690	9.18
L 18 W/965	4008321111371	9.21	L 58 W/60	4050300024271	9.25
L 18 W/965	4050300270807	9.23	L 58 W/62	4008321232748	9.25
L 22 W/827	4008321581068	9.32	L 58 W/62	4008321232748	9.29
L 22 W/840	4008321581082	9.32	L 58 W/66	4050300024288	9.25
L 22 W/865	4008321581105	9.32	L 58 W/67	4050300024295	9.25



Product name	GTIN (EAN)	Page	Product name	GTIN (EAN)	Page
L 58 W/76	4050300010533	9.26	LEDinestra ADV 75 16,5W/827 S14s FR	4052899961319	4.53
L 58 W/77	4050300004259	9.24	LF-2CONN IP67 LP	4052899125735	6.64
L 58 W/827	4050300603049	9.16	LF-2CONN Protect	4008321977083	6.65
L 58 W/830	4050300517971	9.16	LF-2PIN 1M Flex SC	4052899087743	6.63
L 58 W/830 XT	4008321209344	9.19	LF-2PIN FLEX	4008321955326	6.64
L 58 W/830 XXT	4008321923769	9.20	LF-2PIN FLEX IP SC	4008321841902	6.63
L 58 W/835	4050300448008	9.16	LF-2PIN FLEX SC	4008321832436	6.63
L 58 W/840	4050300517957	9.16	LF-2PIN IP67 LP	4052899125711	6.64
L 58 W/840 SPS	4008321232922	9.28	LF-2PIN Protect	4008321977069	6.65
L 58 W/840 XT	4008321209320	9.19	LF-2TERM FLEX	4008321955357	6.64
L 58 W/840 XXT	4008321923783	9.20	LF-4CONN Protect	4008321977090	6.65
L 58 W/865	4050300517933	9.16	LF-4PIN 1M Flex SC	4052899087767	6.63
L 58 W/865 XT	4008321923622	9.19	LF-4PIN FLEX	4008321514585	6.64
L 58 W/865 XXT	4008321923806	9.20	LF-4PIN FLEX SC	4052899904835	6.63
L 58 W/880	4008321002990	9.16	LF-4PIN Protect	4008321977076	6.65
L 58 W/930	4050300011363	9.21	LF-CLIP-FIXTURE PROTECT	4008321644749	6.64
L 58 W/940	4050300011356	9.21	LF-CLIP-FIXTURE PROTECT	4008321644749	6.65
L 58 W/950	4008321423061	9.22	LF-CLIP-FIXTURE PROTECT	4008321644749	6.65
L 58 W/954	4050300018270	9.21	LF-CONN FLEX IP SC	4008321841926	6.63
L 58 W/965	4008321090034	9.21	LF-CONN FLEX SC	4008321832467	6.63
L 58 W/965	4050300370613	9.23	LF-CONN FLEX SC	4008321832467	6.63
L 6 W/640	4050300008899	9.12	LF-CONN FLEX SC	4008321832467	6.63
L 6 W/830	4008321959874	9.11	LF-CONN-10 FLEX	4008321955333	6.64
L 6 W/930	4050300015880	9.10	LF-CONN-10 FLEX	4008321955333	6.64
L 70 W/835	4008321003911	9.16	LF-CONN-150 FLEX	4008321955340	6.64
L 70 W/840	4008321003959	9.16	LF-CONN-150 FLEX	4008321955340	6.64
L 8 W/640	4050300008912	9.12	LF-ENDCAP IP67 LP	4052899902565	6.64
L 8 W/765	4050300035475	9.12	LF-ENDCAP Protect	4008321977106	6.65
L 8 W/827	4050300008943	9.11	LF-ENDCAP Protect	4008321977106	6.65
L 8 W/830	4008321959881	9.11	LF-LTS-2100	4008321978981	6.62
L 8 W/840	4050300241623	9.11	LF-LTS-COVER-CLEAR	4008321790187	6.62
L 8 W/930	4050300015897	9.10	LF-LTS-COVER-DIFF	4008321979001	6.62
L SA 20 W/640	4050300018195	9.34	LF-LTS-COVER-SHORTPITCH	4008321790200	6.62
L SA 40 W/640	4050300018331	9.34	LF-LTS-ENDCAP	4052899387591	6.62
L SA 65 W/640	4050300018201	9.34	LF-LTS-MB	4008321979025	6.62
L U 18 W/830	4008321959904	9.31	LF-WIRE-150 FLEX SC	4008321875563	6.63
L U 18 W/840	4008321469168	9.31	LF-WIRE-150 FLEX SC	4008321875563	6.63
L U 36 W/830	4008321959911	9.31	LF-WIRE-30 FLEX SC	4008321875587	6.63
L U 36 W/840	4008321469182	9.31	LF-WIRE-30 FLEX SC	4008321875587	6.63
L U 58 W/830	4008321959041	9.31	LF1200-G3-820-09	4052899953055	6.32
L U 58 W/840	4008321469205	9.31	LF1200-G3-824-09	4052899953062	6.32
L UK 36 W/830	4008321583048	9.30	LF1200-G3-827-09	4052899953079	6.32
L UK 36 W/840	4008321960702	9.30	LF1200-G3-830-09	4052899953086	6.32
L UK 36 W/840	4008321960702	9.31	LF1200-G3-840-09	4052899953093	6.32
L XL 20 W/640	4050300014630	9.35	LF1200-G3-850-09	4052899953291	6.32
L XL 40 W/640	4050300014654	9.35	LF1200-G3-865-09	4052899953314	6.32
L XL 65 W/640	4050300014616	9.35	LF1200-G3-927-09	4052899953321	6.32
LD-MB	4008321225672	6.74	LF1200-G3-930-09	4052899953338	6.32
LD-MB	4008321225672	6.74	LF1200-G3-940-09	4052899953345	6.32
LD-MB	4008321225672	6.75	LF1200-G3-SW30-09	4052899964044	6.32
LD-MB	4008321225672	6.75	LF1200-G3-SW40-09	4052899964051	6.32
LD-MB	4008321225672	6.75	LF1200TW-G3-82765-09	4052899953161	6.39
LEDinestra 25 5W/827 S14d FR	4052899961173	4.52	LF200-G3-824-10	4052899965270	6.36
LEDinestra 25 5W/827 S14s FR	4052899961180	4.52	LF200-G3-827-10	4052899953222	6.36
LEDinestra 40 8,5W/827 S14d FR	4052899961197	4.52	LF200-G3-830-10	4052899953239	6.36
LEDinestra 40 8,5W/827 S14s FR	4052899961203	4.52	LF200-G3-840-10	4052899953246	6.36
LEDinestra ADV 25 6W/827 S14d FR	4052899110335	4.53	LF200-G3-865-10	4052899953253	6.36
LEDinestra ADV 25 6W/827 S14s FR	4052899110311	4.53	LF2000-G3-820-04	4052899952980	6.31
LEDinestra ADV 38 9W/827 S14d FR	4008321979216	4.53	LF2000-G3-824-04	4052899952997	6.31
LEDinestra ADV 38 9W/827 S14s FR	4008321979193	4.53	LF2000-G3-827-04	4052899953000	6.31

P2000-G3-880-04	Product name	GTIN (EAN)	Page	Product name	GTIN (EAN)	Page
	LF2000-G3-830-04	4052899953017	6.31	LFD400S-G1-840-06	4052899953635	6.50
Page Page	LF2000-G3-840-04	4052899953024	6.31	LFD400S-G1-865-06	4052899953642	6.50
P2000-G3-924-04	LF2000-G3-850-04	4052899953031	6.31	LFD400T-G1-824-06	4052899953505	6.48
FP000G-S3-90-04	LF2000-G3-865-04	4052899953048	6.31	LFD400T-G1-827-06	4052899953512	6.48
EP2000-GS-940-04	LF2000-G3-927-04	4052899963993	6.31	LFD400T-G1-830-06	4052899953529	6.48
	LF2000-G3-930-04	4052899964006	6.31	LFD400T-G1-840-06	4052899953536	6.48
	LF2000-G3-940-04	4052899964013	6.31	LFD400T-G1-865-06	4052899953543	6.48
FP2000C-G3-RiB-06	LF2000-G3-SW30-04	4052899964020	6.31	LFP1400-G3-827-05	4052899965348	6.40
FP2000-G3-R6B-06	LF2000-G3-SW40-04	4052899964037	6.31	LFP1400-G3-830-05	4052899953307	6.40
PZ-000H-G3-BR-06	LF2000TW-G3-82765-04	4052899953284	6.39	LFP1400-G3-835-05	4052899372771	6.40
PZ000H-G3-RE-06	LF200C-G3-RGB-06	4052899965331	6.38	LFP1400-G3-842-05	4052899372795	6.40
F2000-G3-RE-06	LF200M-G3-BL-06	4052899965287	6.37	LFP1400-G3-860-05	4052899372818	6.40
FP200M-G3-WE-06	LF200M-G3-GR-06	4052899965300	6.37	LFP1400-G3-899-05	4052899372832	6.40
F3000-G3-820-03	LF200M-G3-RE-06	4052899965294	6.37	LFP200-G3-830-10	4052899953475	6.45
FP2000-G3-R6B-06	LF200M-G3-YE-06	4052899965317	6.37	LFP200-G3-840-10	4052899953482	6.45
LF3000-G3-827-03	LF3000-G3-820-03	4052899952911	6.30	LFP200-G3-860-10	4052899953499	6.45
LF3000-G3-840-03	LF3000-G3-824-03	4052899952928	6.30	LFP200C-G3-RGB-06	4052899965423	6.47
LF3000-G3-86-03	LF3000-G3-827-03	4052899952935	6.30	LFP200M-G3-BL-06	4052899965379	6.46
LF3000-G3-86F-03	LF3000-G3-830-03	4052899952942	6.30	LFP200M-G3-GR-06	4052899965393	6.46
LF3000-G3-865-03	LF3000-G3-840-03	4052899952959	6.30	LFP200M-G3-RE-06	4052899965386	6.46
LF3000-G3-927-03 4052899963948 6.30 LFP400-G3-840-10 4052899953406 6.43 LF3000-G3-940-03 4052899963955 6.30 LFP400-G3-860-14 4052899953413 6.43 LF3000-G3-SW30-03 4052899963979 6.30 LFP400-G3-860-14 4052899963218 6.43 LF3000-G3-SW40-03 4052899963979 6.30 LFP400-G3-861-10 4052899953220 6.44 LF3000-G3-SW40-03 40528999953218 6.34 LFP400-G3-862-10 4052899953226 6.34 LF400-G3-827-10 4052899965218 6.34 LFP400-G3-860-63-80-10 4052899953326 6.24 LF400-G3-830-10 4052899953178 6.34 LFP8005-G3-860-10 4052899953369 6.24 LF400-G3-840-10 4052899953192 6.34 LFP8005-G3-860-10 4052899953376 6.42 LF400-G3-860-10 4052899953192 6.34 LFP8005-G3-860-10 4052899965375 6.41 LF400-G3-R66-04 4052899953219 6.34 LIGHTIFY CLASSIC A 60 TW E27 4052899965055 6.41 LF400M-G3-R6-10 4052899965226 6.35 <td>LF3000-G3-850-03</td> <td>4052899952966</td> <td>6.30</td> <td>LFP200M-G3-YE-06</td> <td>4052899965409</td> <td>6.46</td>	LF3000-G3-850-03	4052899952966	6.30	LFP200M-G3-YE-06	4052899965409	6.46
LF3000-G3-930-03	LF3000-G3-865-03	4052899952973	6.30	LFP400-G3-830-10	4052899953390	6.43
LF3000-G3-940-03	LF3000-G3-927-03	4052899963948	6.30	LFP400-G3-840-10	4052899953406	6.43
LF3000-G3-SW30-03	LF3000-G3-930-03	4052899963955	6.30	LFP400-G3-880-10	4052899953413	6.43
LF3000-G3-SW40-03	LF3000-G3-940-03	4052899963962	6.30	LFP400C-G3-RGB-04	4052899965416	6.47
LF3000TW-G3-82765-03 4052899953277 6.39 LF8006-G3-827-10 4052899953218 6.34 LF8006-G3-827-10 4052899953185 6.34 LF8006-G3-840-10 4052899953398 6.42 LF400-G3-820-10 4052899953185 6.34 LF8006-G3-880-10 4052899953386 6.42 LF400-G3-840-10 4052899953185 6.34 LF8006-G3-880-10 4052899953383 6.42 LF400-G3-850-10 4052899953215 6.34 LF8006-G3-880-10 4052899953383 6.42 LF400-G3-865-10 4052899953215 6.34 LIF8006-G3-880-10 4052899953383 6.42 LF400-G3-865-10 4052899953215 6.34 LIGHTIFY CLASSIC A 60 TW E27 4052899926075 6.13 LF400M-G3-BEL-10 40528999565225 6.35 LIGHTIFY CLASSIC A 60 TW E27 4052899947238 1.05 LF400M-G3-BEL-10 4052899965225 6.35 LIGHTIFY CATEWAY HOME 4052899923172 1.09 LF800S-G3-88-21-10 4052899953106 6.33 LIGHTIFY PARTI6 50 TW 4052899929715 1.04 LF800S-G3-880-10 4052899953106 6.33	LF3000-G3-SW30-03	4052899963979	6.30	LFP400M-G3-BL-10	4052899953420	6.44
LF400-G3-824-10 4052899955218 6.34 LF800S-G3-840-10 4052899953369 6.42 LF400-G3-827-10 4052899953178 6.34 LF800S-G3-886-10 4052899953376 6.42 LF400-G3-830-10 4052899953195 6.34 LF800S-G3-886-10 4052899953365 6.41 LF400-G3-840-10 4052899953192 6.34 LIGHTIPY CLASSIC A 60 RGBW E27 4052899965355 6.41 LF400-G3-850-10 4052899953220 6.39 LIGHTIPY CLASSIC A 60 TW E27 4052899926699 1.04 LF4000-G3-865-02 4052899953226 6.39 LIGHTIPY CLASSIC A 60 TW E27 4052899947214 1.06 LF4000-G3-RGB-04 4052899965232 6.35 LIGHTIPY CLASSIC A 60 TW E7 4052899947214 1.06 LF400M-G3-RGB-10 4052899965232 6.35 LIGHTIPY CLASSIC A 60 TW E7 4052899947214 1.06 LF400M-G3-RG-10 4052899965233 6.35 LIGHTIPY PARI 6 50 RGBW 4052899947721 1.09 LF400M-G3-RE-10 4052899965249 6.35 LIGHTIPY PARI 6 50 RGBW 4052899947721 1.09 LF400M-G3-RE-10	LF3000-G3-SW40-03	4052899963986	6.30	LFP400X-G3-827-05	4052899965362	6.41
LF400-G3-827-10 4052899953178 6.34 LF800S-G3-856-10 4052899953376 6.42 LF400-G3-840-10 4052899953185 6.34 LF800S-G3-880-10 4052899953383 6.42 LF400-G3-840-10 4052899953208 6.34 LF800X-G3-827-05 4052899953383 6.42 LF400-G3-850-10 4052899953208 6.34 LIGHTIFY CLASSIC A 60 RGBW E27 4052899926165 1.03 LF400-G3-865-10 4052899953220 6.39 LIGHTIFY CLASSIC A 60 W CL E27 4052899926165 1.03 LF400M-G3-BL-10 4052899965225 6.35 LIGHTIFY CLASSIC B 40 W FR 40528999247214 1.06 LF400M-G3-RB-10 4052899965225 6.35 LIGHTIFY GATEWAY HOME 4052899237706 1.09 LF400M-G3-RB-10 4052899965253 6.35 LIGHTIFY PARTIG 50 RGBW 4052899925172 1.09 LF400M-G3-WE-10 40528999965256 6.35 LIGHTIFY PARTIG 50 RGBW 40528999247252 1.08 LF800S-G3-827-10 40528999953166 6.35 LIGHTIFY PARTIG NITY PILY 40528999292715 1.04 LF800S-G3-865-10 <	LF3000TW-G3-82765-03	4052899953277	6.39	LFP800S-G3-830-10	4052899953352	6.42
LF400-G3-830-10 4052899953185 6.34 LF400-G3-860-10 4052899953185 6.34 LF400-G3-860-10 4052899953192 6.34 LF400-G3-865-10 4052899953192 6.34 LF7800X-G3-827-05 4052899952805 6.41 LF400-G3-865-10 4052899953215 6.34 LIGHTIFY CLASSIC A 60 TW E27 4052899926097 1.04 LF4000FW-G3-82765-02 4052899953260 6.39 LIGHTIFY CLASSIC A 60 W CL E27 4052899947238 1.05 LF400M-G3-G8-B-10 4052899965225 6.35 LIGHTIFY CLASSIC B 40 TW FR 4052899947214 1.06 LF400M-G3-GR-10 4052899965225 6.35 LIGHTIFY GATEWAY HOME 405289992172 1.09 LF400M-G3-GR-10 4052899965249 6.35 LIGHTIFY PARTI6 50 TW 4052899920775 1.09 LF400M-G3-RE-10 4052899965249 6.35 LIGHTIFY PARTI6 50 TW 4052899920877 1.11 LF800S-G3-824-10 4052899953116 6.33 LIGHTIFY PARTI6 50 TW 4052899929715 1.09 LF800S-G3-840-10 4052899953147 6.33 LIGHTIFY SWItch 405289992715 1.09	LF400-G3-824-10	4052899965218	6.34	LFP800S-G3-840-10	4052899953369	6.42
LF400-G3-840-10 4052899953192 6.34 LF400-G3-850-10 4052899953208 6.34 LF400-G3-850-10 4052899953208 6.34 LIGHTIPY CLASSIC A 60 RGBW E27 4052899926097 1.04 LF400-G3-865-10 4052899953208 6.34 LIGHTIPY CLASSIC A 60 RGBW E27 4052899926165 1.03 LF4000-G3-865-02 4052899953208 6.39 LIGHTIPY CLASSIC A 60 W LE 27 4052899947238 1.05 LF400M-G3-BL-10 4052899965225 6.35 LIGHTIPY CLASSIC B 40 TW FR 40528999947214 1.06 LF400M-G3-GR-10 4052899965225 6.35 LIGHTIPY GATEWAY HOME 405289992902752 1.09 LF400M-G3-RE-10 4052899965293 6.35 LIGHTIPY GATEWAY HOME UK 4052899926172 1.09 LF400M-G3-RE-10 4052899965294 6.35 LIGHTIPY PAR16 50 RGBW 4052899926173 1.08 LF400M-G3-RE-10 4052899965294 6.35 LIGHTIPY PAR16 50 TW 4052899926173 1.07 LF800S-G3-824-10 4052899953116 6.33 LIGHTIPY STATER KIT 405289992715 1.04 LF800S-G3-840-10 4052899	LF400-G3-827-10	4052899953178	6.34	LFP800S-G3-856-10	4052899953376	6.42
LF400-G3-850-10	LF400-G3-830-10	4052899953185	6.34	LFP800S-G3-880-10	4052899953383	6.42
LF400G-G3-865-10	LF400-G3-840-10	4052899953192	6.34	LFP800X-G3-827-05	4052899965355	6.41
LF4000TW-G3-82765-02 4052899953260 6.39 LIGHTIFY CLASSIC A 60 W CL E27 405289947238 1.05 LF400C-G3-RGB-04 4052899965324 6.38 LIGHTIFY CLASSIC B 40 TW FR 4052899947214 1.06 LF400M-G3-BL-10 4052899965225 6.35 LIGHTIFY CLASSIC B 40 TW FR 4052899926172 1.09 LF400M-G3-GR-10 4052899965232 6.35 LIGHTIFY PAR16 50 RGBW 405289993705 1.09 LF400M-G3-RE-10 4052899965236 6.35 LIGHTIFY PAR16 50 TW 405289993705 1.09 LF400M-G3-RE-10 4052899953109 6.35 LIGHTIFY PAR16 50 TW 4052899920715 1.09 LF800S-G3-827-10 4052899953116 6.33 LIGHTIFY STARTER KIT 4052899929715 1.04 LF800S-G3-830-10 4052899953130 6.33 LIGHTIFY SWITCH 405289992715 1.09 LF800S-G3-850-10 4052899953147 6.33 LIGHTIFY SWITCH 405289994204 1.10 LF0400MS-G1-BL-06 4052899953659 6.51 Linear LED 1200 14W/3000K 230V IP20 405807500044 2.10 LF0400MS-G1-RE-06	LF400-G3-850-10	4052899953208	6.34	LIGHTIFY CLASSIC A 60 RGBW E27	4052899926097	1.04
LF400C-G3-RGB-04 4052899965324 6.38 LIGHTIFY CLASSIC B 40 TW FR 405289947214 1.06 LF400M-G3-BL-10 4052899965225 6.35 LIGHTIFY GATEWAY HOME 4052899926172 1.09 LF400M-G3-GR-10 4052899965263 6.35 LIGHTIFY GATEWAY HOME UK 405289993706 1.09 LF400M-G3-RE-10 4052899965263 6.35 LIGHTIFY PAR16 50 RGBW 4052899937252 1.08 LF400M-G3-FE-10 4052899953109 6.35 LIGHTIFY PAR16 50 TW 40528999290377 1.11 LF800S-G3-82Z+10 4052899953109 6.33 LIGHTIFY STARTER KIT 4052899929715 1.04 LF800S-G3-83D-10 4052899953116 6.33 LIGHTIFY STARTER KIT 4052899929715 1.09 LF800S-G3-840-10 4052899953130 6.33 LIGHTIFY STARTER KIT 4052899929715 1.09 LF800S-G3-856-10 4052899953147 6.33 Linear LED 1200 14W/3000K 230V IP20 4058075000324 2.09 LFD400MS-G1-BL-06 4052899953666 6.51 Linear LED 1500 Power 20W/3000K IP20 405807500047 2.10 LFD400MS-G1-R	LF400-G3-865-10	4052899953215	6.34	LIGHTIFY CLASSIC A 60 TW E27	4052899926165	1.03
LF400M-G3-BL-10 4052899965225 6.35 LIGHTIFY GATEWAY HOME 405289926372 1.09 LF400M-G3-GR-10 4052899965232 6.35 LIGHTIFY GATEWAY HOME UK 4052899233706 1.09 LF400M-G3-OR-10 4052899965249 6.35 LIGHTIFY PAR16 50 RGBW 40528999427252 1.08 LF400M-G3-RE-10 4052899965249 6.35 LIGHTIFY PAR16 50 TW 4052899926103 1.07 LF400M-G3-YE-10 4052899953109 6.33 LIGHTIFY PAR16 50 TW 40528999290877 1.11 LF800S-G3-824-10 4052899953116 6.33 LIGHTIFY STARTER KIT 4052899929715 1.04 LF800S-G3-827-10 4052899953123 6.33 LIGHTIFY STARTER KIT 4052899929715 1.09 LF800S-G3-850-10 4052899953130 6.33 LIGHTIFY SWITCH 4052899929715 1.09 LF800S-G3-865-10 4052899953147 6.33 Linear LED 1200 14W/4000K 230V IP20 4058075000342 2.09 LF0400MS-G1-BL-06 4052899953659 6.51 Linear LED 1200 Power 20W/3000K IP20 4058075000047 2.10 LF0400MS-G1-RE-06	LF4000TW-G3-82765-02	4052899953260	6.39	LIGHTIFY CLASSIC A 60 W CL E27	4052899947238	1.05
LF400M-G3-GR-10 4052899965232 6.35 LIGHTIFY GATEWAY HOME UK 4052899233706 1.09 LF400M-G3-OR-10 4052899965263 6.35 LIGHTIFY PAR16 50 RGBW 4052899947252 1.08 LF400M-G3-RE-10 4052899965266 6.35 LIGHTIFY PAR16 50 TW 4052899926103 1.07 LF400M-G3-YE-10 4052899953109 6.33 LIGHTIFY PAR16 50 TW 4052899929077 1.11 LF800S-G3-824-10 4052899953109 6.33 LIGHTIFY STARTER KIT 4052899929715 1.09 LF800S-G3-827-10 4052899953116 6.33 LIGHTIFY STARTER KIT 4052899929715 1.09 LF800S-G3-840-10 4052899953130 6.33 LIGHTIFY SWItch 4052899948204 1.10 LF800S-G3-850-10 4052899953154 6.33 Linear LED 1200 14W/3000K 230V IP20 4058075000346 2.09 LFD400MS-G1-BL-06 4052899953659 6.51 Linear LED 1200 Power 20W/3000K IP20 4058075000472 2.10 LFD400MS-G1-RE-06 4052899953666 6.51 Linear LED 1500 Power 25W/4000K IP20 4058075000452 2.09 LFD400M	LF400C-G3-RGB-04	4052899965324	6.38	LIGHTIFY CLASSIC B 40 TW FR	4052899947214	1.06
LF400M-G3-OR-10 4052899965263 6.35 LIGHTIFY PAR16 50 RGBW 4052899947252 1.08 LF400M-G3-RE-10 4052899965249 6.35 LIGHTIFY PAR16 50 TW 4052899926103 1.07 LF400M-G3-YE-10 4052899965266 6.35 LIGHTIFY PAR16 50 TW 4052899920877 1.11 LF800S-G3-824-10 4052899953109 6.33 LIGHTIFY STARTER KIT 4052899929715 1.09 LF800S-G3-830-10 4052899953116 6.33 LIGHTIFY STARTER KIT 40528999948204 1.10 LF800S-G3-840-10 4052899953130 6.33 Linear LED 1200 14W/3000K 230V IP20 4058075000322 2.09 LF800S-G3-850-10 4052899953154 6.33 Linear LED 1200 14W/4000K 230V IP20 4058075000346 2.09 LFD400MS-G1-BL-06 4052899953669 6.51 Linear LED 1200 Power 20W/3000K IP20 4058075000407 2.10 LFD400MS-G1-GR-06 4052899953666 6.51 Linear LED 1500 Power 25W/4000K IP20 4058075000445 2.10 LFD400MS-G1-RE-06 4052899953667 6.51 Linear LED 300 4W/3000K 230V IP20 4058075000247 2.09 </td <td>LF400M-G3-BL-10</td> <td>4052899965225</td> <td>6.35</td> <td>LIGHTIFY GATEWAY HOME</td> <td>4052899926172</td> <td>1.09</td>	LF400M-G3-BL-10	4052899965225	6.35	LIGHTIFY GATEWAY HOME	4052899926172	1.09
LF400M-G3-RE-10 4052899965249 6.35 LIGHTIFY PAR16 50 TW 405289926103 1.07 LF400M-G3-YE-10 4052899965256 6.35 LIGHTIFY PIUg 4052899290877 1.11 LF800S-G3-82Z+10 4052899953110 6.33 LIGHTIFY STARTER KIT 4052899929715 1.04 LF800S-G3-82Z+10 4052899953116 6.33 LIGHTIFY STARTER KIT 4052899929715 1.09 LF800S-G3-840-10 4052899953130 6.33 LIGHTIFY SWITCH 40528999292715 1.09 LF800S-G3-840-10 4052899953130 6.33 LIGHTIFY SWITCH 40528999928020 4052899993222 2.09 LF800S-G3-865-10 4052899953147 6.33 Linear LED 1200 14W/4000K 230V IP20 4058075000346 2.09 LFD400MS-G1-BL-06 4052899953659 6.51 Linear LED 1200 Power 20W/3000K IP20 4058075000407 2.10 LFD400MS-G1-RE-06 4052899953666 6.51 Linear LED 1500 Power 25W/4000K IP20 4058075000445 2.10 LFD400MS-G1-RE-06 4052899953673 6.51 Linear LED 1500 Power 25W/4000K IP20 4058075000247 2.09 <	LF400M-G3-GR-10	4052899965232		LIGHTIFY GATEWAY HOME UK	4052899233706	1.09
LF400M-G3-YE-10 4052899965256 6.35 LIGHTIFY Plug 4052899290877 1.11 LF800S-G3-824-10 4052899953109 6.33 LIGHTIFY STARTER KIT 4052899929715 1.04 LF800S-G3-827-10 4052899953116 6.33 LIGHTIFY STARTER KIT 4052899929715 1.09 LF800S-G3-830-10 4052899953123 6.33 LIGHTIFY SWItch 4052899948204 1.10 LF800S-G3-840-10 4052899953130 6.33 LIGHTIFY SWItch 4052899954004 2.09 LF800S-G3-850-10 4052899953147 6.33 Linear LED 1200 14W/4000K 230V IP20 4058075000322 2.09 LFD400MS-G1-BL-06 4052899953659 6.51 Linear LED 1200 Power 20W/3000K IP20 4058075000407 2.10 LFD400MS-G1-OR-06 4052899953666 6.51 Linear LED 1500 Power 25W/3000K IP20 4058075000469 2.10 LFD400MS-G1-RE-06 4052899953673 6.51 Linear LED 1500 Power 25W/4000K IP20 4058075000469 2.10 LFD400MT-G1-RE-06 4052899953673 6.51 Linear LED 300 4W/4000K 230V IP20 4058075000247 2.09	LF400M-G3-OR-10	4052899965263	6.35		4052899947252	1.08
LF800S-G3-824-10 4052899953109 6.33 LIGHTIFY STARTER KIT 4052899929715 1.04 LF800S-G3-827-10 4052899953116 6.33 LIGHTIFY STARTER KIT 4052899929715 1.09 LF800S-G3-830-10 4052899953123 6.33 LIGHTIFY SWITCH 4052899929715 1.09 LF800S-G3-840-10 4052899953130 6.33 LIGHTIFY SWITCH 405289995200 2.09 LF800S-G3-850-10 4052899953147 6.33 Linear LED 1200 14W/4000K 230V IP20 4058075000322 2.09 LFD400MS-G1-BL-06 4052899953659 6.51 Linear LED 1200 14W/4000K 230V IP20 4058075000407 2.10 LFD400MS-G1-OR-06 4052899953666 6.51 Linear LED 1500 Power 20W/4000K IP20 4058075000421 2.10 LFD400MS-G1-RE-06 4052899953673 6.51 Linear LED 1500 Power 25W/3000K IP20 4058075000469 2.10 LFD400MT-G1-RE-06 4052899953680 6.51 Linear LED 300 4W/3000K 230V IP20 4058075000247 2.09 LFD400MT-G1-BL-06 4052899953580 6.51 Linear LED 600 8W/3000K 230V IP20 4058075000308 2.09	LF400M-G3-RE-10	4052899965249		LIGHTIFY PAR16 50 TW	4052899926103	1.07
LF800S-G3-827-10 4052899953116 6.33 LIGHTIFY STARTER KIT 4052899929715 1.09 LF800S-G3-830-10 4052899953123 6.33 LIGHTIFY Switch 4052899948204 1.10 LF800S-G3-840-10 4052899953130 6.33 Linear LED 1200 14W/3000K 230V IP20 4058075000322 2.09 LF800S-G3-850-10 4052899953154 6.33 Linear LED 1200 14W/4000K 230V IP20 4058075000346 2.09 LFD400MS-G1-BL-06 4052899953154 6.51 Linear LED 1200 Power 20W/4000K IP20 4058075000047 2.10 LFD400MS-G1-BL-06 4052899953659 6.51 Linear LED 1200 Power 20W/4000K IP20 4058075000047 2.10 LFD400MS-G1-GR-06 4052899953666 6.51 Linear LED 1500 Power 25W/3000K IP20 4058075000445 2.10 LFD400MS-G1-RE-06 405289995367 6.51 Linear LED 300 4W/3000K 230V IP20 4058075000247 2.09 LFD400MS-G1-RE-06 4052899953560 6.51 Linear LED 300 4W/4000K 230V IP20 4058075000247 2.09 LFD400MT-G1-BL-06 4052899953567 6.49 Linear LED 600 8W/3000K 230V IP20 40580750	LF400M-G3-YE-10	4052899965256		LIGHTIFY Plug	4052899290877	1.11
LF800S-G3-830-10 4052899953123 6.33 LIGHTIFY Switch 405289948204 1.10 LF800S-G3-840-10 4052899953130 6.33 Linear LED 1200 14W/3000K 230V IP20 4058075000322 2.09 LF800S-G3-850-10 4052899953147 6.33 Linear LED 1200 14W/4000K 230V IP20 4058075000346 2.09 LFD400MS-G1-BL-06 4052899953159 6.51 Linear LED 1200 Power 20W/3000K IP20 4058075000407 2.10 LFD400MS-G1-GR-06 4052899953669 6.51 Linear LED 1500 Power 25W/3000K IP20 4058075000445 2.10 LFD400MS-G1-GR-06 4052899953666 6.51 Linear LED 1500 Power 25W/3000K IP20 4058075000445 2.10 LFD400MS-G1-RE-06 4052899953673 6.51 Linear LED 1500 Power 25W/4000K IP20 4058075000445 2.10 LFD400MS-G1-RE-06 4052899953680 6.51 Linear LED 300 4W/3000K 230V IP20 4058075000247 2.09 LFD400MT-G1-BL-06 4052899953567 6.49 Linear LED 600 8W/3000K 230V IP20 4058075000382 2.09 LFD400MT-G1-GR-06 4052899953567 6.49 Linear LED 600 8W/3000K 230V IP20		4052899953109			4052899929715	
LF800S-G3-840-10 4052899953130 6.33 Linear LED 1200 14W/3000K 230V IP20 4058075000322 2.09 LF800S-G3-850-10 4052899953147 6.33 Linear LED 1200 14W/4000K 230V IP20 4058075000346 2.09 LF800S-G3-865-10 4052899953154 6.33 Linear LED 1200 Power 20W/3000K IP20 4058075000407 2.10 LFD400MS-G1-BL-06 4052899953659 6.51 Linear LED 1200 Power 20W/4000K IP20 4058075000421 2.10 LFD400MS-G1-GR-06 4052899953666 6.51 Linear LED 1500 Power 25W/3000K IP20 4058075000445 2.10 LFD400MS-G1-RE-06 4052899953673 6.51 Linear LED 1500 Power 25W/4000K IP20 4058075000445 2.10 LFD400MS-G1-RE-06 4052899953680 6.51 Linear LED 300 4W/3000K 230V IP20 4058075000247 2.09 LFD400MT-G1-BL-06 4052899953550 6.49 Linear LED 600 8W/3000K 230V IP20 4058075000285 2.09 LFD400MT-G1-G1-OR-06 4052899953586 6.49 Linear LED 600 8W/4000K 230V IP20 4058075000380 2.09 LFD400MT-G1-RE-06 4052899953587 6.49 Linear LED 600 8W/40						1.09
LF800S-G3-850-10 4052899953147 6.33 Linear LED 1200 14W/4000K 230V IP20 4058075000346 2.09 LF800S-G3-865-10 4052899953154 6.33 Linear LED 1200 Power 20W/3000K IP20 4058075000407 2.10 LFD400MS-G1-BL-06 4052899953665 6.51 Linear LED 1500 Power 20W/4000K IP20 4058075000421 2.10 LFD400MS-G1-GR-06 4052899953666 6.51 Linear LED 1500 Power 25W/4000K IP20 4058075000445 2.10 LFD400MS-G1-RE-06 4052899953667 6.51 Linear LED 1500 Power 25W/4000K IP20 4058075000469 2.10 LFD400MS-G1-YE-06 4052899953680 6.51 Linear LED 300 4W/3000K 230V IP20 4058075000247 2.09 LFD400MT-G1-BL-06 4052899953550 6.49 Linear LED 300 4W/4000K 230V IP20 4058075000285 2.09 LFD400MT-G1-OR-06 4052899953567 6.49 Linear LED 600 8W/3000K 230V IP20 4058075000385 2.09 LFD400MT-G1-OR-06 4052899953581 6.49 Linear LED 600 8W/4000K 230V IP20 4058075000380 2.09 LFD400MT-G1-PRE-06 4052899953581 6.49 Linear LED 600 Power 10		4052899953123			4052899948204	1.10
LF800S-G3-865-10 4052899953154 6.33 Linear LED 1200 Power 20W/3000K IP20 4058075000407 2.10 LFD400MS-G1-BL-06 4052899953659 6.51 Linear LED 1200 Power 20W/4000K IP20 4058075000421 2.10 LFD400MS-G1-GR-06 4052899953666 6.51 Linear LED 1500 Power 25W/3000K IP20 4058075000445 2.10 LFD400MS-G1-RE-06 4052899953673 6.51 Linear LED 1500 Power 25W/4000K IP20 4058075000469 2.10 LFD400MS-G1-RE-06 4052899953673 6.51 Linear LED 300 4W/3000K 230V IP20 4058075000247 2.09 LFD400MT-G1-BL-06 4052899953550 6.49 Linear LED 600 8W/3000K 230V IP20 4058075000285 2.09 LFD400MT-G1-GR-06 4052899953576 6.49 Linear LED 600 8W/3000K 230V IP20 4058075000308 2.09 LFD400MT-G1-OR-06 4052899953574 6.49 Linear LED 600 8W/4000K IP20 4058075000308 2.10 LFD400MT-G1-RE-06 4052899953574 6.49 Linear LED 600 Power 10W/3000K IP20 4058075000308 2.10 LFD400MT-G1-PE-06 4052899953581 6.49 Linear LED 600 Power 10W/400	LF800S-G3-840-10	4052899953130			4058075000322	
LFD400MS-G1-BL-06 4052899953659 6.51 Linear LED 1200 Power 20W/4000K IP20 4058075000421 2.10 LFD400MS-G1-GR-06 4052899953666 6.51 Linear LED 1500 Power 25W/3000K IP20 4058075000445 2.10 LFD400MS-G1-OR-06 4052899953697 6.51 Linear LED 1500 Power 25W/4000K IP20 4058075000469 2.10 LFD400MS-G1-WE-06 4052899953680 6.51 Linear LED 300 4W/3000K 230V IP20 4058075000247 2.09 LFD400MT-G1-BL-06 4052899953550 6.49 Linear LED 300 4W/4000K 230V IP20 4058075000261 2.09 LFD400MT-G1-GR-06 4052899953550 6.49 Linear LED 600 8W/3000K 230V IP20 4058075000285 2.09 LFD400MT-G1-OR-06 4052899953587 6.49 Linear LED 600 8W/4000K 230V IP20 4058075000308 2.09 LFD400MT-G1-RE-06 4052899953589 6.49 Linear LED 600 8W/4000K 230V IP20 4058075000308 2.09 LFD400MT-G1-RE-06 4052899953581 6.49 Linear LED 600 Power 10W/3000K IP20 4058075000388 2.10 LFD400MT-G1-RE-06 4052899953581 6.49 Linear LED 600 Power 10W/		4052899953147	6.33		4058075000346	
Linear LED 1500 Power 25W/3000K IP20 4058075000445 2.10						
LFD400MS-G1-OR-06 4052899953697 6.51 Linear LED 1500 Power 25W/4000K IP20 4058075000469 2.10 LFD400MS-G1-RE-06 4052899953673 6.51 Linear LED 300 4W/3000K 230V IP20 4058075000247 2.09 LFD400MS-G1-YE-06 4052899953680 6.51 Linear LED 300 4W/4000K 230V IP20 4058075000261 2.09 LFD400MT-G1-BL-06 4052899953567 6.49 Linear LED 600 8W/3000K 230V IP20 4058075000285 2.09 LFD400MT-G1-OR-06 4052899953567 6.49 Linear LED 600 8W/4000K 230V IP20 4058075000308 2.09 LFD400MT-G1-RE-06 4052899953567 6.49 Linear LED 600 8W/4000K 230V IP20 4058075000308 2.09 LFD400MT-G1-RE-06 4052899953574 6.49 Linear LED 600 Power 10W/3000K IP20 4058075000308 2.10 LFD400MT-G1-YE-06 4052899953574 6.49 Linear LED 600 Power 10W/4000K IP20 4058075000360 2.10 LFD400S-G1-824-06 405289995361 6.50 LMS CI BOX 400832198400 6.74 LFD400S-G1-827-06 4052899953611 6.50 LR-4C0NN-250 4008321994400						
LFD400MS-G1-RE-06 4052899953673 6.51 Linear LED 300 4W/3000K 230V IP20 4058075000247 2.09 LFD400MS-G1-YE-06 4052899953680 6.51 Linear LED 300 4W/4000K 230V IP20 4058075000261 2.09 LFD400MT-G1-BL-06 4052899953550 6.49 Linear LED 600 8W/3000K 230V IP20 4058075000285 2.09 LFD400MT-G1-GR-06 4052899953598 6.49 Linear LED 600 8W/4000K 230V IP20 4058075000308 2.09 LFD400MT-G1-RE-06 4052899953574 6.49 Linear LED 600 Power 10W/3000K IP20 4058075000360 2.10 LFD400MT-G1-YE-06 4052899953581 6.49 Linear LED 600 Power 10W/4000K IP20 4058075000360 2.10 LFD400MT-G1-YE-06 4052899953581 6.49 Linear LED 600 Power 10W/4000K IP20 4058075000360 2.10 LFD400S-G1-824-06 4052899953604 6.50 LR-4C0NN-250 4008321994400 6.74 LFD400S-G1-827-06 4052899953611 6.50 LR-4C0NN-250 4008321994400 6.74		4052899953666			4058075000445	2.10
LFD400MS-G1-YE-06 4052899953680 6.51 Linear LED 300 4W/4000K 230V IP20 4058075000261 2.09 LFD400MT-G1-BL-06 4052899953550 6.49 Linear LED 600 8W/3000K 230V IP20 4058075000285 2.09 LFD400MT-G1-GR-06 4052899953598 6.49 Linear LED 600 8W/4000K 230V IP20 4058075000308 2.09 LFD400MT-G1-RE-06 4052899953598 6.49 Linear LED 600 Power 10W/3000K IP20 4058075000360 2.10 LFD400MT-G1-RE-06 4052899953574 6.49 Linear LED 600 Power 10W/4000K IP20 4058075000368 2.10 LFD400MT-G1-YE-06 4052899953581 6.49 LIMS CI BOX 4008321934400 6.74 LFD400S-G1-824-06 4052899953611 6.50 LR-4C0NN-250 4008321994400 6.74 LFD400S-G1-827-06 4052899953611 6.50 LR-4C0NN-250 4008321994400 6.74		4052899953697			4058075000469	
LFD400MT-G1-BL-06 4052899953550 6.49 Linear LED 600 8W/3000K 230V IP20 4058075000285 2.09 LFD400MT-G1-GR-06 4052899953567 6.49 Linear LED 600 8W/4000K 230V IP20 4058075000308 2.09 LFD400MT-G1-OR-06 4052899953578 6.49 Linear LED 600 Power 10W/3000K IP20 4058075000360 2.10 LFD400MT-G1-PRE-06 4052899953574 6.49 Linear LED 600 Power 10W/4000K IP20 4058075000384 2.10 LFD400MT-G1-YE-06 4052899953581 6.49 LIMS CI BOX 4008321083692 8.103 LFD400S-G1-824-06 4052899953614 6.50 LR-4CONN-250 4008321994400 6.74 LFD400S-G1-827-06 4052899953611 6.50 LR-4CONN-250 4008321994400 6.74						
LFD400MT-G1-GR-06 4052899953567 6.49 Linear LED 600 8W/4000K 230V IP20 4058075000308 2.09 LFD400MT-G1-OR-06 4052899953598 6.49 Linear LED 600 Power 10W/3000K IP20 4058075000360 2.10 LFD400MT-G1-RE-06 4052899953574 6.49 Linear LED 600 Power 10W/4000K IP20 4058075000384 2.10 LFD400MT-G1-YE-06 4052899953581 6.49 LMS CI BOX 4008321083692 8.103 LFD400S-G1-824-06 4052899953604 6.50 LR-4C0NN-250 4008321994400 6.74 LFD400S-G1-827-06 4052899953611 6.50 LR-4C0NN-250 4008321994400 6.74						
LFD400MT-G1-0R-06 4052899953598 6.49 Linear LED 600 Power 10W/3000K IP20 4058075000360 2.10 LFD400MT-G1-RE-06 4052899953574 6.49 Linear LED 600 Power 10W/4000K IP20 4058075000384 2.10 LFD400MT-G1-YE-06 4052899953581 6.49 LMS CI BOX 4008321083692 8.103 LFD400S-G1-824-06 4052899953604 6.50 LR-4C0NN-250 4008321994400 6.74 LFD400S-G1-827-06 4052899953611 6.50 LR-4C0NN-250 4008321994400 6.74						
LFD400MT-G1-RE-06 4052899953574 6.49 Linear LED 600 Power 10W/4000K IP20 4058075000384 2.10 LFD400MT-G1-YE-06 4052899953581 6.49 LMS CI BOX 4008321083692 8.103 LFD400S-G1-824-06 4052899953604 6.50 LR-4C0NN-250 4008321994400 6.74 LFD400S-G1-827-06 4052899953611 6.50 LR-4C0NN-250 4008321994400 6.74						
LFD400MT-G1-YE-06 4052899953581 6.49 LMS CI BOX 4008321083692 8.103 LFD400S-G1-824-06 4052899953604 6.50 LR-4C0NN-250 4008321994400 6.74 LFD400S-G1-827-06 4052899953611 6.50 LR-4C0NN-250 4008321994400 6.74						
LFD400S-G1-824-06 4052899953604 6.50 LR-4C0NN-250 4008321994400 6.74 LFD400S-G1-827-06 4052899953611 6.50 LR-4C0NN-250 4008321994400 6.74 LF-4C0NN-250 4008321994400 6.74 4008321994400 6.74						
LFD400S-G1-827-06 4052899953611 6.50 LR-4C0NN-250 4008321994400 6.74						
<u>LFD400S-G1-830-06</u> 4052899953628 6.50 <u>LR-4CONN-250</u> 4008321994400 6.75						
	LFD400S-G1-830-06	4052899953628	6.50	LK-4CONN-250	4008321994400	6.75



Product name	GTIN (EAN)	Page	Product name	GTIN (EAN)	Page
LR-4C0NN-250	4008321994400	6.75	NAV-E 250 W SUPER 4Y	4050300024387	10.30
LR-4C0NN-250	4008321994400	6.75	NAV-E 250 W SUPER 6Y	4052899179325	10.29
LR-4CONN-45	4008321971814	6.74	NAV-E 400 W SUPER 4Y	4050300024394	10.30
LR-4CONN-45	4008321971814	6.74	NAV-E 400 W SUPER 6Y	4052899179349	10.29
LR-4CONN-45	4008321971814	6.75	NAV-E 50 W SUPER 4Y	4008321356024	10.30
LR-4C0NN-45	4008321971814	6.75	NAV-E 50 W SUPER 6Y	4052899925052	10.29
LR-4C0NN-45	4008321971814	6.75	NAV-E 50 W/E E27	4050300015750	10.31
LR-4PIN-500	4008321971852	6.74	NAV-E 50 W/I E27	4050300015583	10.32
LR-4PIN-500	4008321971852	6.74	NAV-E 68 W E27	4008321345462	10.33
LR-4PIN-500	4008321971852	6.75	NAV-E 70 W SUPER 4Y	4008321356048	10.30
LR-4PIN-500	4008321971852	6.75	NAV-E 70 W SUPER 6Y	4008321843128	10.29
LR-4PIN-500	4008321971852	6.75	NAV-E 70 W/E E27	4050300015767	10.31
LR14A-W2F-830	4008321978400	6.69	NAV-E 70 W/I E27	4050300015590	10.32
LR14A-W2F-830-L30	4008321971678	6.72	NAV-T 100 W SUPER 4Y	4050300015743	10.35
LR14A-W2F-830-L70	4008321978424	6.72	NAV-T 100 W SUPER 6Y	4008321843081	10.34
LR14A-W2F-840	4008321971531	6.69	NAV-T 1000 W E40	4050300251417	10.36
LR14A-W2F-840-L30	4008321971692	6.72	NAV-T 1000 W/I 400 V E40	4050300287171	10.37
LR14A-W2F-840-L70	4008321978448	6.72	NAV-T 150 W SUPER 4Y	4050300024400	10.35
LR18CP	4008321971593	6.70	NAV-T 150 W SUPER 6Y	4008321843104	10.34
LR18CP	4052899248984	6.70	NAV-T 250 W SUPER 4Y	4050300024417	10.35
LR18CP	4052899249028	6.70	NAV-T 250 W SUPER 6Y	4052899047129	10.34
LR18CP 560-L2050	4008321971753	6.73	NAV-T 400 W SUPER 4Y	4050300281179	10.35
LR21P-W2F-830	4008321971470	6.68	NAV-T 400 W SUPER 6Y	4052899047143	10.34
LR21P-W2F-830-L30	4008321971630	6.71	NAV-T 50 W SUPER 4Y	4052899415379	10.35
LR21P-W2F-830-L70	4008321978707	6.71	NAV-T 50 W SUPER 6Y	4052899415393	10.34
LR21P-W2F-840	4008321971494	6.68	NAV-T 600 W SUPER 4Y	4050300275772	10.35
LR21P-W2F-840-L30	4008321971654	6.71	NAV-T 600 W SUPER 6Y	4052899095878	10.34
LR21P-W2F-840-L70	4008321978721	6.71	NAV-T 70 W SUPER 4Y	4052899415416	10.35
LR28CA	4008321978547	6.70	NAV-T 70 W SUPER 6Y	4052899415430	10.34
LR28CA 560-L2050	4008321978561	6.73	NAV-TS 150 W SUPER 4Y	4050300281667	10.38
LS/PD AP KIT 10	4052899173385	8.101	NAV-TS 250 W FC2	4050300015705	10.39
LS/PD CI KIT 10	4052899920293	8.100	NAV-TS 400 W FC2	4050300015712	10.39
LS/PD MULTI 3	4050300802138	8.53	NAV-TS 70 W SUPER 4Y	4050300024301	10.38
LS/PD MULTI 3 A	4008321653581	8.57	0PLR1x1-20X50	4008321976048	6.74
LS/PD MULTI 3 A-W	4008321653604	8.57	0PLR1x1-20X50	4008321976048	6.74
LS/PD MULTI 3 B	4050300803081	8.55	0PLR1x1-20X50	4008321976048	6.75
LS/PD MULTI 3 CI	4008321916648	8.56	0PLR1x1-20X50	4008321976048	6.75
LS/PD MULTI 3 FL	4008321047342	8.54	0PLR1x1-30	4008321976000	6.74
LT-280	4008321975973	6.74	OPLR1x1-30	4008321976000	6.74
LT-280	4008321975973	6.74	0PLR1x1-30	4008321976000	6.75
LT-560	4008321975997	6.74	0PLR1x1-30	4008321976000	6.75
LT-560	4008321975997	6.74	0PLR1x1-70	4008321976024	6.74
LT-560	4008321975997	6.75	0PLR1x1-70	4008321976024	6.74
LT-560	4008321975997	6.75	0PLR1x1-70	4008321976024	6.75
LT-ENDCAP-G2	4052899076358	6.74	0PLR1x1-70	4008321976024	6.75
LT-ENDCAP-G2	4052899076358	6.74	OT 100/120277/700 P5	4052899259065	7.39
LT-ENDCAP-G2	4052899076358	6.75	OT 100/120277/800 2DIMLT2 P	4052899253414	7.38
LT-ENDCAP-G2	4052899076358	6.75	OT 110/120277/1A4 2DIMLT2 P	4052899253438	7.38
LT-ENDCAP-G2	4052899076358	6.75	OT 120/220240/12 P	4008321790835	7.33
LUXeye Sense 10A BT	4052899957428	8.16	OT 120/220240/24 DIM P	4008321981691	7.30
LUXeye Sense DALI BT	4052899957411	8.15	OT 120/220240/24 P	4008321981707	7.32
Mounting Adapter	4008321480798	8.100	OT 15/220240/12 P	4052899905559	7.33
MOUNTING BOXES-CONCRETE	4008321552556	8.63	OT 165/170240/1A0 4DIMLT2 E	4052899925212	7.37
MOUNTING BOXES-HOLLOW	4008321552532	8.63	OT 180/120277/700 P5	4052899259027	7.39
MULTIeco	4008321405302	8.52	OT 20/200240/24	4050300618111	7.32
NAV-E 100 W SUPER 4Y	4050300015774	10.30	OT 240/220240/24 DIM P	4008321981714	7.30
NAV-E 100 W SUPER 6Y	4008321843142	10.29	OT 240/220240/24 P	4008321981721	7.32
NAV-E 1000 W E40	4050300015644	10.31	OT 250/120277/700 P5	4052899259041	7.39
NAV-E 150 W SUPER 4Y	4052899418226	10.30	OT 30/220240/12 P	4052899905542	7.33
NAV-E 150 W SUPER 6Y	4055462154491	10.29	OT 30/220240/24 P	4052899043497	7.32

Product name	GTIN (EAN)	Page	Product name	GTIN (EAN)	Page
OT 40/120277/1A0 4DIMLT2 E	4052899925182	7.37	OTi DALI 25/220240/700 LT2	4052899919457	7.19
OT 50/120277/1A2 2DIMLT2 P	4052899173804	7.38	OTi DALI 35/220240/1A0 LT2	4052899919440	7.19
OT 50/120277/700 P5	4052899259003	7.39	OTi DALI 35/220240/350 D LT2 L	4052899957053	7.15
OT 50/120277/800 2DIMLT2 P	4052899173781	7.38	OTi DALI 35/220240/400 D LT2 UF L	4052899957022	7.14
OT 50/220240/24	4052899905566	7.32	OTi DALI 35/220240/700 LT2 L	4052899245389	7.15
OT 50/220240/24 P	4052899043510	7.32	OTI DALI 50/220240/1A4 LT2 FAN	4052899919433	7.19
OT 6/200240/24 CE	4008321113269	7.32	OTi DALI 50/220240/1A4 LT2 L	4052899028098	7.15
OT 60/170240/1A0 4DIMLT2 E	4052899925199	7.37	OTI DALI 60/220240/550 D LT2 L	4052899188662	7.15
OT 60/220240/12 P	4008321790811	7.33	OTI DALI 75/220240/24 14 CH	4008321371560	7.29
OT 60/220240/12 P DIM	4052899947054	7.31	OTI DALI 75/220240/700 D LT2 UF L	4052899957046	7.14
OT 75/220240/24 OT 8/200240/24	4050300817477 4008321040169	7.32	OTi DALI 80/220240/1A6 LT2 L OTi DALI 80/220240/2A1 LT2 L	4052899028074 4052899028050	7.15
OT 80/220240/24 DIM P		7.32	OTI DALI 90/220240/1A0 LT2 L	4008321867568	7.15
OT 80/220240/24 P	4008321981677 4008321981684	7.30	OTI DALI 90/220240/TAU LTZ L	4008321067306	7.13
OT 9/220240/350	4050300888262	7.27	OTR-280-LR14A/E/LR28CA	4008321061193	6.74
OT 90/170240/1A0 4DIMLT2 E	4052899925205	7.37	OTR-280-LR14A/E/LR28CA	4008321994448	6.75
OT CABLE CLAMP A-STYLE	4052899089570	7.25	OTR-280-LR18CE/CP	4008321976086	6.75
OT CABLE CLAMP A-STYLE TL	4052899325982	7.25	OTR-280-LR21P	4008321976062	6.74
OT CABLE CLAMP B-STYLE	4052899077881	7.25	OUT KIT 21 S	4008321159571	16.61
OT CABLE CLAMP B-STYLE TL	4052899948051	7.25	Panel LED 600 30W/3000K 230V	4058075000483	2.11
OT CABLE CLAMP D-STYLE OT CABLE CLAMP D-STYLE	4052899077904	7.25	Panel LED 600 30W/4000K 230V	4058075000506	2.11
OT CABLE CLAMP E-STYLE	4052899167896	7.25	Panel LED 600 30W/4500K 230V	4058075000520	2.11
OT CABLE CLAMP F-STYLE	4052899325555	7.25	Panel LED 600 33W/3000K 230V UGR<19	4058075000605	2.11
OT DIM	4050300943459	7.36	Panel LED 600 33W/4000K 230V UGR<19	4058075000629	2.11
OT DMX RGB DIM	4008321160829	7.35	Panel LED 600 40W/3000K 230V	4058075000544	2.11
OT EASY 80	4008321808363	8.24	Panel LED 600 40W/4000K 230V	4058075000568	2.11
OT FIT 15/220240/350 CS	4052899919426	7.21	Panel LED 600 40W/6500K 230V	4058075000582	2.11
OT FIT 15/220240/500 LT2 S	4052899956995	7.21	Panel LED 625 30W/3000K 230V	4058075000643	2.12
OT FIT 25/220240/500 CS	4052899919419	7.21	Panel LED 625 30W/4000K 230V	4058075000667	2.12
OT FIT 25/220240/700 LT2 S	4052899957008	7.21	Panel LED 625 33W/4000K 230V UGR<19	4058075000728	2.12
OT FIT 30/220240/125 D L	4052899222557	7.18	Panel LED 625 40W/3000K 230V	4058075000681	2.12
OT FIT 35/220240/700 CS	4052899919402	7.21	Panel LED 625 40W/4000K 230V	4058075000704	2.12
OT FIT 35/220240/700 CS L	4052899032828	7.18	Panel LED Suspension Kit	4058075800106	2.11
OT FIT 40/220240/1A0 LT2 S	4052899957015	7.21	Panel LED Suspension Kit	4058075800106	2.12
OT FIT 50/220240/1A0 CS	4052899166318	7.21	PARATHOM PAR38 100 15° 14W/827 E27	4052899955080	4.14
OT FIT 50/220240/1A0 CS L	4052899032804	7.18	PARATHOM PAR38 100 30° 14W/827 E27	4052899955028	4.14
OT FIT 50/220240/250 D L	4052899222571	7.18	PARATHOM ADV PAR20 50 15° 5W/827 E27	4052899955004	4.12
OT FIT 50/220240/350 D L	4052899222595	7.18	PARATHOM ADV PAR20 50 36° 5W/827 E27	4052899954939	4.12
OT FIT 80/220240/1A6 CS L	4052899032781	7.18	PARATHOM ADV CL A 100 14,5W/827 E27 FR	4052899960909	4.19
OT Programmer	4052899209640	7.41	PARATHOM ADV CL A 150 21W/827 E27 FR	4052899959217	4.19
OTe 10/220240/700 PC	4052899105300	7.28	PARATHOM ADV CL A 40 6W/827 E27 CL	4052899369085	4.19
OTe 120/110277/12 E	4008321821263	7.33	PARATHOM ADV CL A 40 6W/827 E27 FR	4052899369047	4.19
OTe 13/220240/350 PC	4052899105324	7.28	PARATHOM ADV CL A 60 9W/827 E27 CL	4052899369900	4.19
OTe 18/220240/350 PC	4052899105348	7.28	PARATHOM ADV CL A 60 9W/827 E27 FR	4052899369870	4.19
OTe 18/220240/500 PC	4052899105362	7.28	PARATHOM ADV CL A 60 9W/840 E27 FR	4052899369931	4.19
OTe 25/220240/420 CS	4052899917538	7.23	PARATHOM ADV CL A 75 10W/827 E27 FR	4052899369535	4.19
OTe 25/220240/700 CS	4052899917545	7.23	PARATHOM ADV CL B 40 6W/827 E14 CL	4052899961982	4.21
OTe 25/220240/700 PC	4052899105386	7.28	PARATHOM ADV CL B 40 6W/827 E14 FR	4052899961784	4.21
OTe 35/220240/1A0 CS	4052899917668	7.23	PARATHOM ADV CL P 25 3,2W/827 E14 FR	4052899961753	4.23
OTe 35/220240/1A0 CS S	4052899917651	7.23	PARATHOM ADV CL P 25 3,2W/827 E27 FR	4052899961760	4.23
OTe 35/220240/700 CS	4052899917569	7.23	PARATHOM ADV CL P 40 6W/827 E14 CL	4052899962040	4.23
OTe 35/220240/700 CS S	4052899917552	7.23	PARATHOM ADV CL P 40 6W/827 E14 FR	4052899961999	4.23
OTe 35/220240/700 PC OTe 50/220240/1A0 CS	4008321825520	7.28	PARATHOM ADV Doviget Songer CL A 40	4052899962019	4.23
	4052899917576	7.23	PARATHOM ADV Daylight Sensor CL A 40 5W/827 E27	4052899959392	4.47
OTE 50/220240/1A0 CS FAN OTE 50/220240/1A4 CS	4052899919396	7.23	PARATHOM ADV Daylight Sensor CL A 60	4052899959415	4.47
0Te 60/110277/12 E	4052899917583 4008321794338	7.23	9,5W/827 E27		
OTi 60/220240/550 D LT2 L	4052899188419	7.33	PARATHOM ADV GLOBE 75 12W/827 E27 FR	4052899961166	4.25
OTi 90/220240/1A0 D LT2 L	4052899188556	7.17	PARATHOM ADV GLOWdim CL A 60 10W/827		4.42
OTi DALI 15/220240/1A0 LT2	4052899324879	7.17	E27		
011 DALI 10/220270/ IAO LIZ	-10020000024019	1.15			



Product name	GTIN (EAN)	Page
PARATHOM ADV GLOWdim CL B 40 6,5W/827 E14	4052899960268	4.43
PARATHOM ADV GLOWdim CL P 40 6,5W/827 E14	4052899960275	4.44
PARATHOM ADV GLOWdim MR16 35 36° 5,5W/827 GU5.3	4052899960251	4.46
PARATHOM ADV GLOWdim PAR16 50 36° 5,5W/827 GU10	4052899960299	4.45
PARATHOM ADV MR11 20 36° 3,1W/827 GU4	4052899938687	4.11
PARATHOM ADV MR16 20 36° 3W/827 GU5.3	4052899957589	4.06
PARATHOM ADV MR16 20 36° 3W/830 GU5.3	4052899957596	4.06
PARATHOM ADV MR16 20 36° 3W/840 GU5.3	4052899957602	4.06
PARATHOM ADV MR16 35 36° 5W/827 GU5.3	4052899957633	4.06
PARATHOM ADV MR16 35 36° 5W/830 GU5.3		4.06
PARATHOM ADV MR16 35 36° 5W/840 GU5.3	4052899957657	4.06
PARATHOM ADV MR16 50 36° 7,8W/827 GU5.3	4052899957688	4.06
PARATHOM ADV MR16 50 36° 7,8W/830 GU5.3	4052899957695	4.06
PARATHOM ADV MR16 50 36° 7,8W/840 GU5.3	4052899957701	4.06
PARATHOM ADV PAR16 35 36° 3,1W/827 GU10	4052899957909	4.03
PARATHOM ADV PAR16 35 36° 3,1W/830 GU10	4052899957916	4.03
PARATHOM ADV PAR16 35 36° 3,1W/840 GU10	4052899957923	4.03
PARATHOM ADV PAR16 50 36° 4,6W/827 GU10	4052899957954	4.03
PARATHOM ADV PAR16 50 36° 4,6W/830 GU10	4052899957961	4.03
PARATHOM ADV PAR16 50 36° 4,6W/840 GU10	4052899957978	4.03
PARATHOM ADV PAR16 80 36° 7,2W/827 GU10	4052899958005	4.03
PARATHOM ADV PAR16 80 36° 7,2W/830 GU10	4052899958012	4.03
PARATHOM ADV PAR16 80 36° 7,2W/840 GU10	4052899958029	4.03
PARATHOM ADV PAR30 75 36° 10W/827 E27	4052899954892	4.13
PARATHOM ADV PAR38 100 30° 14W/827 E27	7 4052899954908	4.15
PARATHOM ADV R50 40 36° 3,5W/827 E14	4052899954953	4.17
PARATHOM ADV R63 60 36° 5,5W/827 E27	4052899956902	4.17
PARATHOM ADV R80 60 36° 5,5W/827 E27	4052899955042	4.17
PARATHOM AR111 50 24° 7,2W/830 G53	4052899938465	4.08
PARATHOM AR111 50 40° 7,2W/830 G53	4052899938472	4.08
PARATHOM AR111 75 24° 10,5W/830 G53	4052899938489	4.08
PARATHOM AR111 75 40° 10,5W/830 G53	4052899938496	4.08
PARATHOM CL A 150 20W/827 E27 FR	4052899959125	4.18
PARATHOM CL A 40 5W/827 E27 CL	4052899368965	4.18
PARATHOM CL A 40 5W/827 E27 FR	4052899924574	4.18
PARATHOM CL A 60 9W/927 F27 CL	4052899369009	4.18
PARATHOM CL A 60 8W/827 E27 CL	4052899369856	4.18
PARATHOM CL A 60 8W/827 E27 FR PARATHOM CL A 60 8W/840 E27 FR	4052899369757	4.18
PARATHOM CL A 75 9W/827 E27 FR	4052899369818 4052899369597	4.18
PARATHOM CL A 75 9W/827 E27 FR	4052899369634	4.18
PARATHOM CL B 25 3,3W/827 E14 CL	4052899962002	4.10
PARATHOM CL B 40 5,7W/827 E14 CL	4052899961975	4.20
PARATHOM CL B 40 5,7W/827 E14 CL	4052899961951	4.20
PARATHOM CL P 25 3,3W/827 E14 TK	4052899962026	4.22
PARATHOM CL P 40 5,7W/827 E14 FR	4052899961968	4.22
PARATHOM GLOBE 100 15,5W/827 E27 FR	4052899961142	4.24

G53 PARATHOM PRO AR111 50 24° 12,5W/930	Product name	GTIN (EAN)	Page
PARATHOM HQL LED 2000LM 18W/840 E27 4052899961555 4.54 PARATHOM HQL LED 2500LM 24W/840 E27 4052899961562 4.54 PARATHOM HQL LED 3000LM 27W/840 E27 4052899961579 4.54 PARATHOM HQL LED 4000LM 36W/840 E27 4052899961583 4.54 PARATHOM HQL LED 6000LM 54W/840 E27 4052899961583 4.54 PARATHOM LINE 60 6,5W/827 R7S CL 4052899961265 4.51 PARATHOM LINE 75 9W/827 R7S CL 4052899961265 4.51 PARATHOM MR11 20 36° 2,6W/827 GU4 4052899957779 4.05 PARATHOM MR16 20 36° 2,9W/827 GU5.3 4052899957779 4.05 PARATHOM MR16 20 36° 2,9W/827 GU5.3 4052899957779 4.05 PARATHOM MR16 35 36° 4,6W/827 GU5.3 4052899957770 4.05 PARATHOM MR16 35 36° 4,6W/827 GU5.3 4052899957787 4.05 PARATHOM MR16 50 36° 7,2W/827 GU5.3 4052899957877 4.05 PARATHOM MR16 50 36° 7,2W/840 GU5.3 4052899957877 4.05 PARATHOM MR16 50 36° 7,2W/840 GU5.3 4052899957877 4.05 PARATHOM MR16 50 36° 7,2W/840 GU5.3 405289995787 4.05 PARATHOM PAR16 35 36° 2,6W/827 GU10 4052899958050 4.02 PARATHOM PAR16 35 36° 2,6W/827 GU10 4052899958050 4.02 PARATHOM PAR16 50 120° 4,3W/827 GU10 4052899958111 4.02 PARATHOM PAR16 50 120° 4,3W/827 GU10 4052899958114 4.02 PARATHOM PAR16 50 36° 4,3W/840 GU10 4052899958114 4.02 PARATHOM PAR16 50 36° 4,3W/840 GU10 4052899958114 4.02 PARATHOM PAR16 50 36° 4,3W/840 GU10 4052899958180 4.02 PARATHOM PAR16 80 36° 6,9W/840 GU10 4052899958180 4.02 PARATHOM PAR16 80 36° 6,9W/840 GU10 405289996812 4.09 PARATHOM PAR16 80 36° 6,9W/840 GU10 4052899968180 4.02 PARATHOM PIN 20 1,7W/827 G4 FR 4052899964326 4.50 PARATHOM PIN 20 1,7W/827 G4 FR 4052899964326 4.50 PARATHOM PIN 20 1,7W/827 G4 FR 4052899964326 4.50 PARATHOM PIN 20 1,7W/827 G4 FR 4052899964426 4.50 PARATHOM PIN 20 1,7W/827 G4 FR 4052899964426 4.50 PARATHOM PIN 30 2,6W/827 G9 FR 405289996082 4.09 GS3 PARATHOM PRO AR111 50 40° 12,5W/927 405289996086 4.09 GS3 PARATHOM PRO AR111 75 40° 16,5W/927 405289996093 4.09 GS3 PARATHOM PRO AR111 75 40° 16,5W/927 405289996093 4.09 GS3 PARATHOM PRO MR16 43 36° 7,8W/930 405289995750 4.07 PARATHOM PRO MR16 43 36° 7,8W/930 405289995750 4.07 PARATHOM PRO MR16 43 36° 7,8W/930 40528999575	PARATHOM GLOBE 60 9W/827 E27 FR	4052899415126	4.24
PARATHOM HQL LED 2500LM 24W/840 E27	PARATHOM GLOBE 75 12W/827 E27 FR	4052899961227	4.24
PARATHOM HQL LED 3000LM 27W/840 E27 4052899961579 4.54 PARATHOM HQL LED 4000LM 36W/840 E27 4052899961586 4.54 PARATHOM HQL LED 6000LM 54W/840 E27 4052899961585 4.54 PARATHOM HQL LED 6000LM 54W/840 E27 4052899961585 4.54 PARATHOM LINE 60 6,5W/827 R7S CL 4052899961265 4.51 PARATHOM LINE 75 9W/827 R7S CL 4052899961241 4.51 PARATHOM MR11 20 36° 2,6W/827 GU4 4052899957749 4.05 PARATHOM MR16 20 36° 2,9W/827 GU5.3 4052899957749 4.05 PARATHOM MR16 20 36° 2,9W/827 GU5.3 4052899957770 4.05 PARATHOM MR16 35 36° 4,6W/840 GU5.3 4052899957770 4.05 PARATHOM MR16 35 36° 4,6W/840 GU5.3 4052899957770 4.05 PARATHOM MR16 50 36° 7,2W/827 GU5.3 4052899957787 4.05 PARATHOM MR16 50 36° 7,2W/827 GU5.3 4052899957817 4.05 PARATHOM PAR16 35 36° 2,6W/827 GU10 4052899958050 4.02 PARATHOM PAR16 35 36° 2,6W/827 GU10 4052899958050 4.02 PARATHOM PAR16 35 36° 2,6W/827 GU10 4052899958050 4.02 PARATHOM PAR16 50 120° 4,3W/827 GU10 4052899958071 4.02 PARATHOM PAR16 50 120° 4,3W/827 GU10 4052899958111 4.02 PARATHOM PAR16 50 120° 4,3W/840 GU10 4052899958110 4.02 PARATHOM PAR16 50 36° 4,3W/840 GU10 405289996817 4.09 PARATHOM PIN 30 1,7W/827 G4 FR 4052899964372 4.49 PARATHOM PIN 30 1,7W/827 G4 FR 405289996080 4.09 G53 PARATHOM PIN 30 2,6W/827 G9 FR 405289996080 4.09 G53 PARATHOM PIN 30 2,6W/827 G9 FR 405289996080 4.09 G53 PARATHOM PRO AR111 50 40° 12,5W/927 405289996080 4.09 G53 PARATHOM PRO AR111 50 40° 12,5W/927 405289996080 4.09 G53 PARATHOM PRO AR111 75 24° 16,5W/927 405289996093 4.09 G53 PARATHOM PRO AR111 75 40° 16,5W/927 405289996093 4.09 G53 PARATHOM PRO AR111 75 40° 16,5W/927 405289996093 4.09 G53 PARATHOM PRO MR16 20 36° 5W/927 GU5.3 4052899957501 4.07 PARATHOM PRO MR16 35 36° 6,1W/927 4052899957551 4.07 GU5.3 PARATHOM PRO MR16 43 36° 7,8W/930 4052899957551 4.07 GU5.3 PARAT	PARATHOM HQL LED 2000LM 18W/840 E27	4052899961555	4.54
PARATHOM HQL LED 4000LM 36W/840 E27 4052899961586 4.54 PARATHOM HQL LED 6000LM 54W/840 E27 4052899961593 4.54 PARATHOM LINE 60 6,5W/827 R7S CL 4052899961245 4.51 PARATHOM LINE 60 6,5W/827 R7S CL 4052899961241 4.51 PARATHOM MR16 20 36° 2,6W/827 GUJ 4052899957749 4.05 PARATHOM MR16 20 36° 2,9W/827 GU5.3 4052899957732 4.05 PARATHOM MR16 20 36° 2,9W/840 GU5.3 4052899957777 4.05 PARATHOM MR16 35 36° 4,6W/827 GU5.3 4052899957777 4.05 PARATHOM MR16 35 36° 4,6W/840 GU5.3 4052899957777 4.05 PARATHOM MR16 35 36° 4,6W/840 GU5.3 4052899957787 4.05 PARATHOM MR16 50 36° 7,2W/827 GU5.3 4052899957787 4.05 PARATHOM MR16 50 36° 7,2W/827 GU5.3 4052899957817 4.05 PARATHOM PAR16 50 36° 7,2W/827 GU1.0 405289995805 4.02 PARATHOM PAR16 35 36° 2,6W/827 GU1.0 4052899958112 4.02 PARATHOM PAR16 35 36° 2,6W/840 GU1.0 4052899958112 4.02 PARATHOM PAR16 50 120° 4,3W/827 GU1.0 4052899958114 4.02 PARATHOM PAR16 50 120° 4,3W/827 GU1.0 4052899958114 4.02 PARATHOM PAR16 50 36° 4,3W/827 GU1.0 4052899958118 4.02 PARATHOM PAR16 80 36° 6,9W/827 GU1.0 4052899958180 4.02 PARATHOM PAR16 80 36° 6,9W/827 GU1.0 4052899958180 4.02 PARATHOM PIN 20 1,7W/827 G4 FR 4052899964302 4.09 PARATHOM PIN 20 1,9W/827 G9 FR 405289996082 4.09 PARATHOM PIN 30 2,5W/827 G4 FR 405289996082 4.09 G53 PARATHOM PRO AR111 50 40° 12,5W/927 4052899960880 4.09 G53 PARATHOM PRO AR111 50 40° 12,5W/927 4052899960923 4.09 G53 PARATHOM PRO AR111 75 24° 16,5W/927 405289996093 4.09 G53 PARATHOM PRO AR111 75 40° 16,5W/927 405289996093 4.09 G53 PARATHOM PRO AR111 75 40° 16,5W/927 405289996093 4.09 G53 PARATHOM PRO AR111 75 40° 16,5W/927 405289996093 4.09 G53 PARATHOM PRO MR16 20 36° 5W/927 GU5.3 4052899957503 4.07 PARATHOM PRO MR16 35 36° 6,1W/930 4052899957551 4.07 PARATHOM PRO MR16 43 36° 7,8W/930 4052899957551 4.07 PARATHOM PRO MR16 43 36° 7,8W/930 4052899957581 4.07 GU5.3 PARATHOM PRO MR16 43 36° 7,8W/930 4052899957581 4.07	PARATHOM HQL LED 2500LM 24W/840 E27	4052899961562	4.54
PARATHOM HQL LED 6000LM 54W/840 E27 4052899961593 4.54 PARATHOM LINE 60 6,5W/827 R7S CL 4052899961265 4.51 PARATHOM LINE 75 9W/827 R7S CL 4052899961265 4.51 PARATHOM LINE 75 9W/827 R7S CL 4052899961265 4.51 PARATHOM MR11 20 36° 2,6W/827 GU4 4052899957777 4.10 PARATHOM MR16 20 36° 2,9W/840 GU5.3 4052899957732 4.05 PARATHOM MR16 35 36° 4,6W/827 GU5.3 4052899957777 4.05 PARATHOM MR16 35 36° 4,6W/827 GU5.3 4052899957787 4.05 PARATHOM MR16 35 36° 4,6W/827 GU5.3 4052899957787 4.05 PARATHOM MR16 50 36° 7,2W/827 GU5.3 4052899957877 4.05 PARATHOM MR16 50 36° 7,2W/827 GU5.3 4052899957877 4.05 PARATHOM MR16 50 36° 7,2W/827 GU5.3 4052899957877 4.05 PARATHOM PAR16 50 36° 7,2W/840 GU5.3 4052899957827 4.05 PARATHOM PAR16 50 36° 7,2W/840 GU5.3 4052899957824 4.05 PARATHOM PAR16 35 36° 2,6W/840 GU10 4052899958050 4.02 PARATHOM PAR16 35 36° 2,6W/840 GU10 4052899958067 4.02 PARATHOM PAR16 50 120° 4,3W/827 GU10 4052899958111 4.02 PARATHOM PAR16 50 36° 4,3W/827 GU10 4052899958112 4.02 PARATHOM PAR16 50 36° 4,3W/827 GU10 4052899958112 4.02 PARATHOM PAR16 80 36° 6,9W/827 GU10 4052899958180 4.02 PARATHOM PAR16 80 36° 6,9W/827 GU10 4052899958180 4.02 PARATHOM PIN 20 1,7W/827 G4 FR 4052899964392 4.09 PARATHOM PIN 20 1,9W/827 G9 FR 4052899964392 4.09 PARATHOM PIN 30 2,5W/827 G9 FR 4052899960862 4.09 GS3 PARATHOM PRO AR111 50 40° 12,5W/927 4052899960862 4.09 GS3 PARATHOM PRO AR111 50 40° 12,5W/927 4052899960893 4.09 GS3 PARATHOM PRO AR111 75 24° 16,5W/927 4052899960930 4.09 GS3 PARATHOM PRO AR111 75 40° 16,5W/927 4052899960930 4.09 GS3 PARATHOM PRO AR111 75 40° 16,5W/927 4052899960916 4.09 GS3 PARATHOM PRO MR16 35 36° 6,1W/930 4052899957501 4.07 PARATHOM PRO MR16 35 36° 6,1W/930 4052899957501 4.07 PARATHOM PRO MR16 43 36° 7,8W/927 4052899957503 4.07 PARATHOM PRO MR16 43 36° 7,8W/930 4052899957503 4.07 PARATHOM PRO MR16 43 36° 7,8W/930 4052899957501 4.07 PARATHOM PRO MR16 43 36° 7,8W/	PARATHOM HQL LED 3000LM 27W/840 E27	4052899961579	4.54
PARATHOM LINE 60 6,5W/827 R7S CL 4052899961265 4.51 PARATHOM LINE 75 9W/827 R7S CL 4052899961241 4.51 PARATHOM MR11 20 36° 2,6W/827 GU5.3 4052899957779 4.05 PARATHOM MR16 20 36° 2,9W/827 GU5.3 4052899957739 4.05 PARATHOM MR16 20 36° 2,9W/840 GU5.3 4052899957779 4.05 PARATHOM MR16 33 36° 4,6W/840 GU5.3 4052899957787 4.05 PARATHOM MR16 35 36° 4,6W/840 GU5.3 4052899957787 4.05 PARATHOM MR16 35 36° 4,6W/840 GU5.3 4052899957877 4.05 PARATHOM MR16 50 36° 7,2W/827 GU5.3 4052899957817 4.05 PARATHOM MR16 50 36° 7,2W/827 GU5.3 4052899957817 4.05 PARATHOM PAR16 50 36° 7,2W/840 GU5.3 4052899958050 4.02 PARATHOM PAR16 50 36° 2,6W/840 GU10 4052899958050 4.02 PARATHOM PAR16 35 36° 2,6W/840 GU10 4052899958050 4.02 PARATHOM PAR16 50 120° 4,3W/827 GU10 4052899958111 4.02 PARATHOM PAR16 50 120° 4,3W/827 GU10 4052899958124 4.02 PARATHOM PAR16 50 36° 4,3W/827 GU10 4052899958128 4.02 PARATHOM PAR16 50 36° 6,9W/827 GU10 4052899958128 4.02 PARATHOM PAR16 80 36° 6,9W/827 GU10 4052899958128 4.02 PARATHOM PAR16 80 36° 6,9W/827 GU10 4052899958128 4.02 PARATHOM PAR16 80 36° 6,9W/827 GU10 4052899958130 4.02 PARATHOM PIN 20 1,7W/827 G4 FR 4052899964358 4.99 PARATHOM PIN 20 1,9W/827 G9 FR 4052899964402 4.50 PARATHOM PIN 20 1,9W/827 G9 FR 4052899964402 4.50 PARATHOM PIN 30 2,6W/827 G9 FR 405289996862 4.09 GS3 PARATHOM PRO AR111 50 40° 12,5W/927 4052899960893 4.09 GS3 PARATHOM PRO AR111 50 40° 12,5W/927 4052899960987 4.09 GS3 PARATHOM PRO AR111 75 24° 16,5W/927 4052899960947 4.09 GS3 PARATHOM PRO AR111 75 40° 16,5W/927 4052899960916 4.09 GS3 PARATHOM PRO AR111 75 40° 16,5W/927 4052899957503 4.07 PARATHOM PRO MR16 35 36° 6,1W/927 4052899957503 4.07 PARATHOM PRO MR16 35 36° 6,1W/927 4052899957503 4.07 PARATHOM PRO MR16 43 36° 7,8W/920	PARATHOM HQL LED 4000LM 36W/840 E27	4052899961586	4.54
PARATHOM LINE 75 9W/827 R7S CL 4052899961241 4.51 PARATHOM MR11 20 36° 2,6W/827 GUA 4052899957749 4.05 PARATHOM MR16 20 36° 2,9W/827 GUS.3 4052899957732 4.05 PARATHOM MR16 20 36° 2,9W/840 GUS.3 4052899957732 4.05 PARATHOM MR16 35 36° 4,6W/827 GUS.3 4052899957737 4.05 PARATHOM MR16 35 36° 4,6W/827 GUS.3 4052899957787 4.05 PARATHOM MR16 50 36° 7,2W/827 GUS.3 405289995787 4.05 PARATHOM MR16 50 36° 7,2W/827 GUS.3 4052899957817 4.05 PARATHOM MR16 50 36° 7,2W/827 GUS.3 405289995782 4.05 PARATHOM PAR16 50 36° 7,2W/827 GUS.3 4052899958050 4.02 PARATHOM PAR16 35 36° 2,6W/840 GUI.0 4052899958060 4.02 PARATHOM PAR16 35 36° 2,6W/840 GUI.0 4052899958060 4.02 PARATHOM PAR16 50 120° 4,3W/827 GUI.0 4052899958111 4.02 PARATHOM PAR16 50 120° 4,3W/827 GUI.0 405289995812 4.02 PARATHOM PAR16 50 120° 4,3W/827 GUI.0 405289995812 4.02 PARATHOM PAR16 50 36° 6,9W/827 GUI.0 405289995812 4.02 PARATHOM PAR16 50 36° 6,9W/827 GUI.0 4052899958173 4.02 PARATHOM PAR16 80 36° 6,9W/827 GUI.0 4052899958173 4.02 PARATHOM PAR16 80 36° 6,9W/827 GUI.0 4052899958173 4.02 PARATHOM PAR16 80 36° 6,9W/827 GUI.0 4052899958173 4.02 PARATHOM PIN 20 1,7W/827 G4 FR 4052899964358 4.49 PARATHOM PIN 20 1,9W/827 G9 FR 4052899964402 4.50 PARATHOM PIN 30 2,5W/827 G4 FR 4052899964402 4.50 PARATHOM PIN 30 2,6W/827 G9 FR 4052899960862 4.09 GS3 PARATHOM PRO AR111 50 40° 12,5W/927 4052899960863 4.09 GS3 PARATHOM PRO AR111 50 40° 12,5W/927 4052899960864 4.09 GS3 PARATHOM PRO AR111 75 24° 16,5W/927 4052899960993 4.09 GS3 PARATHOM PRO AR111 75 40° 16,5W/927 4052899960916 4.09 GS3 PARATHOM PRO AR111 75 40° 16,5W/927 4052899960916 4.09 GS3 PARATHOM PRO MR16 20 36° 5W/930 GUS.3 4052899957503 4.07 PARATHOM PRO MR16 35 36° 6,1W/930 4052899957503 4.07 PARATHOM PRO MR16 43 36° 7,8W/930 4052899957531 4.07 GUS.3 PARATHOM PRO MR16 43 36° 7,8W/930 4052899957531 4.07 GUS.3 PARATHOM PRO MR16 43 36° 7,8W/930 4052899957531 4.07 GUS.3 PARATHOM PRO MR16 43 36° 7,8W/930 4052899957531 4.07 GUS.3 PARATHOM PRO MR16 43 36° 7,8W/930 4052899957531 4.07 GUS.3 PARATHOM PRO PAR16 35 36° 4,6W/927 40528	PARATHOM HQL LED 6000LM 54W/840 E27	4052899961593	4.54
PARATHOM MR11 20 36° 2,6W/827 GU4 4052899954977 4.00 PARATHOM MR16 20 36° 2,9W/827 GU5.3 4052899957732 4.05 PARATHOM MR16 20 36° 2,9W/840 GU5.3 4052899957732 4.05 PARATHOM MR16 35 36° 4,6W/827 GU5.3 4052899957770 4.05 PARATHOM MR16 35 36° 4,6W/827 GU5.3 4052899957777 4.05 PARATHOM MR16 50 36° 7,2W/827 GU5.3 4052899957787 4.05 PARATHOM MR16 50 36° 7,2W/840 GU5.3 4052899957824 4.05 PARATHOM PAR16 35 36° 2,6W/827 GU10 4052899958050 4.02 PARATHOM PAR16 35 36° 2,6W/827 GU10 4052899958050 4.02 PARATHOM PAR16 35 36° 2,6W/827 GU10 4052899958050 4.02 PARATHOM PAR16 50 120° 4,3W/827 GU10 4052899958111 4.02 PARATHOM PAR16 50 120° 4,3W/827 GU10 4052899958114 4.02 PARATHOM PAR16 50 120° 4,3W/840 GU10 4052899958114 4.02 PARATHOM PAR16 50 36° 6,9W/827 GU10 4052899958118 4.02 PARATHOM PAR16 80 36° 6,9W/827 GU10 4052899958118 4.02 PARATHOM PAR16 80 36° 6,9W/827 GU10 4052899958180 4.02 PARATHOM PAR16 80 36° 6,9W/827 GU10 4052899958180 4.02 PARATHOM PAR16 80 36° 6,9W/827 GU10 4052899958180 4.02 PARATHOM PIN 20 1,7W/827 G4 FR 4052899964358 4.49 PARATHOM PIN 30 2,5W/827 G4 FR 4052899964402 4.50 PARATHOM PIN 30 2,6W/827 G9 FR 4052899964402 4.50 PARATHOM PIN 30 2,6W/827 G9 FR 4052899960862 4.09 GS3 PARATHOM PRO AR111 50 24° 12,5W/927 4052899960893 4.09 GS3 PARATHOM PRO AR111 50 40° 12,5W/927 4052899960893 4.09 GS3 PARATHOM PRO AR111 75 24° 16,5W/927 4052899960993 4.09 GS3 PARATHOM PRO AR111 75 24° 16,5W/927 4052899960903 4.09 GS3 PARATHOM PRO AR111 75 40° 16,5W/927 4052899960903 4.09 GS3 PARATHOM PRO AR111 75 40° 16,5W/927 4052899957503 4.07 PARATHOM PRO MR16 20 36° 5W/930 GU5.3 4052899957501 4.07 PARATHOM PRO MR16 35 36° 6,1W/930 4052899957501 4.07 PARATHOM PRO MR16 43 36° 7,8W/930 4052899957531 4.07 GU5.3 PARATHOM PRO MR16 43 36° 7,8W/930 4052899957831 4.09 GU5.3 PARATHOM PRO MR16 43 36° 7,8W/930 4052899957831 4.09 GU5.3 PARATHOM PRO MR16 43 36° 7,8W/930 4052899957831 4.09 GU5.3 PARATHOM PRO MR16 43 36° 7,8W/930 4052899957831 4.09 GU5.3 PARATHOM PRO MR16 43 36° 7,8W/930 4052899957831 4.07 GU5.3	PARATHOM LINE 60 6,5W/827 R7S CL	4052899961265	4.51
PARATHOM MR16 20 36° 2,9W/827 GU5.3			4.51
PARATHOM MR16 20 36° 2,9W/840 GU5.3			
PARATHOM MR16 35 36° 4,6W/827 GU5.3			
PARATHOM MR16 35 36° 4,6W/840 GU5.3			
PARATHOM MR16 50 36° 7,2W/827 GU5.3 4052899957817 4.05 PARATHOM MR16 50 36° 7,2W/840 GU5.3 4052899957824 4.05 PARATHOM PAR16 50 36° 7,2W/840 GU5.3 4052899958050 4.02 PARATHOM PAR16 35 36° 2,6W/840 GU10 4052899958067 4.02 PARATHOM PAR16 35 36° 2,6W/840 GU10 4052899958067 4.02 PARATHOM PAR16 50 120° 4,3W/827 GU10 4052899958111 4.02 PARATHOM PAR16 50 120° 4,3W/827 GU10 4052899958142 4.02 PARATHOM PAR16 50 36° 4,3W/827 GU10 4052899958128 4.02 PARATHOM PAR16 50 36° 6,9W/827 GU10 4052899958128 4.02 PARATHOM PAR16 80 36° 6,9W/827 GU10 4052899958128 4.02 PARATHOM PAR16 80 36° 6,9W/827 GU10 4052899958130 4.02 PARATHOM PAR16 80 36° 6,9W/827 GU10 4052899958130 4.02 PARATHOM PIN 20 1,7W/827 G4 FR 4052899964358 4.49 PARATHOM PIN 20 1,7W/827 G4 FR 4052899964402 4.50 PARATHOM PIN 30 2,5W/827 G4 FR 4052899964402 4.50 PARATHOM PIN 30 2,6W/827 G9 FR 4052899960862 4.09 GS3 PARATHOM PRO AR111 50 24° 12,5W/927 4052899960862 4.09 GS3 PARATHOM PRO AR111 50 40° 12,5W/927 4052899960893 4.09 GS3 PARATHOM PRO AR111 50 40° 12,5W/927 4052899960893 4.09 GS3 PARATHOM PRO AR111 75 24° 16,5W/927 4052899960947 4.09 GS3 PARATHOM PRO AR111 75 24° 16,5W/927 4052899960947 4.09 GS3 PARATHOM PRO AR111 75 24° 16,5W/927 4052899960947 4.09 GS3 PARATHOM PRO AR111 75 40° 16,5W/927 4052899960930 4.09 GS3 PARATHOM PRO AR111 75 40° 16,5W/927 4052899960930 4.09 GS3 PARATHOM PRO AR111 75 40° 16,5W/927 4052899960916 4.09 GS3 PARATHOM PRO MR16 20 36° 5W/930 GU5.3 4052899957503 4.07 PARATHOM PRO MR16 35 36° 6,1W/930 4052899957503 4.07 PARATHOM PRO MR16 35 36° 6,1W/930 4052899957503 4.07 PARATHOM PRO MR16 43 36° 7,8W/930 4052899957554 4.07 GU5.3 PARATHOM PRO MR16 43 36° 7,8W/940 4052899957558 4.07 GU5.3 PARATHOM PRO MR16 43 36° 7,8W/940 4052899957581 4.07 GU5.3 PARATHOM PRO MR16 43 36° 7,8W/940 4052899957831 4.09 GU5.3 PARATHOM PRO MR16 43 36° 7,8W/940 4052899957831 4.07 GU5.3 PARATHOM PRO MR16 43 36° 7,8W/940 4052899957831 4.07 GU5.3			
PARATHOM MR16 50 36° 7,2W/840 GU5.3			
PARATHOM PAR16 35 36° 2,6W/827 GU10			
PARATHOM PAR16 35 36° 2,6W/840 GU10			
PARATHOM PAR16 50 120° 4,3W/827 GU10			
PARATHOM PAR16 50 120° 4,3W/840 GU10			
PARATHOM PAR16 50 36° 4,3W/827 GU10			
PARATHOM PAR16 50 36° 4,3W/840 GU10			
PARATHOM PAR16 80 36° 6,9W/827 GU10			
PARATHOM PAR16 80 36° 6,9W/840 GU10			
PARATHOM PIN 20 1,7W/827 G4 FR 4052899964358 4.49 PARATHOM PIN 20 1,9W/827 G9 FR 4052899964402 4.50 PARATHOM PIN 30 2,5W/827 G9 FR 4052899964372 4.49 PARATHOM PIN 30 2,6W/827 G9 FR 4052899964326 4.50 PARATHOM PRO AR111 50 24° 12,5W/927 4052899960862 4.09 G53 PARATHOM PRO AR111 50 40° 12,5W/927 4052899960889 4.09 G53 PARATHOM PRO AR111 50 40° 12,5W/927 4052899960883 4.09 G53 PARATHOM PRO AR111 50 40° 12,5W/930 4052899960886 4.09 G53 PARATHOM PRO AR111 75 24° 16,5W/840 4052899960947 4.09 G53 PARATHOM PRO AR111 75 24° 16,5W/927 4052899960947 4.09 G53 PARATHOM PRO AR111 75 24° 16,5W/927 4052899970656 4.09 G53 PARATHOM PRO AR111 75 40° 16,5W/930 4052899970656 4.09 G53 PARATHOM PRO AR111 75 40° 16,5W/937 4052899960930 4.09 G53 PARATHOM PRO AR111 75 40° 16,5W/937 4052899960930 4.09 G53 PARATHOM PRO MR16 20 36° 5W/930 GUS.3 4052899957597 <			
PARATHOM PIN 20 1,9W/827 G9 FR 4052899964402 4.50 PARATHOM PIN 30 2,5W/827 G4 FR 4052899964372 4.49 PARATHOM PIN 30 2,6W/827 G9 FR 4052899964426 4.50 PARATHOM PRO AR111 50 24° 12,5W/927 4052899960862 4.09 GS3 4052899960862 4.09 GS4 4052899960879 4.09 GS3 4052899960893 4.09 GS3 4052899960893 4.09 GS3 4052899960883 4.09 GS3 4052899960883 4.09 GS3 4052899960883 4.09 GS3 4052899960886 4.09 GS3 4052899960886 4.09 GS3 4052899960947 4.09 GS3 40528999970656 4.09 GS3 40528999970656 4.09 GS3 40528999970656			
PARATHOM PIN 30 2,5W/827 G4 FR 4052899964372 4.49 PARATHOM PIN 30 2,6W/827 G9 FR 4052899964426 4.50 PARATHOM PRO AR111 50 24° 12,5W/927 4052899960862 4.09 G53 PARATHOM PRO AR111 50 24° 12,5W/927 4052899960879 4.09 G53 PARATHOM PRO AR111 50 40° 12,5W/927 4052899960893 4.09 G53 PARATHOM PRO AR111 50 40° 12,5W/927 4052899960886 4.09 G53 PARATHOM PRO AR111 75 24° 16,5W/840 4052899960886 4.09 G53 PARATHOM PRO AR111 75 24° 16,5W/927 4052899960923 4.09 G53 PARATHOM PRO AR111 75 24° 16,5W/927 4052899960923 4.09 G53 PARATHOM PRO AR111 75 24° 16,5W/927 4052899960923 4.09 G53 PARATHOM PRO AR111 75 40° 16,5W/927 4052899960930 4.09 G53 PARATHOM PRO AR111 75 40° 16,5W/927 4052899960930 4.09 G53 PARATHOM PRO AR111 75 40° 16,5W/927 4052899960916 4.09 G53 PARATHOM PRO MR16 20 36° 5W/927 GU5.3 4052899957503 4.07 PARATHOM PRO MR16 35 36° 6,1W/927 4052899957503 4.07 PARATHOM PRO MR16 35 36° 6,1W/927 4052899957527 4.07 GU5.3 PARATHOM PRO MR16 43 36° 7,8W/927 4052899957541 4.07 GU5.3 PARATHOM PRO MR16 43 36° 7,8W/930 4052899957541 4.07 GU5.3 PARATHOM PRO MR16 43 36° 7,8W/930 4052899957558 4.07 GU5.3 PARATHOM PRO MR16 43 36° 7,8W/930 4052899957558 4.07 GU5.3 PARATHOM PRO MR16 43 36° 7,8W/940 4052899957558 4.07 GU5.3 PARATHOM PRO MR16 43 36° 7,8W/940 4052899957558 4.07 GU5.3 PARATHOM PRO MR16 43 36° 7,8W/940 4052899957558 4.07 GU5.3 PARATHOM PRO MR16 43 36° 7,8W/940 4052899957558 4.07 GU5.3 PARATHOM PRO MR16 43 36° 7,8W/940 4052899957558 4.07 GU5.3 PARATHOM PRO MR16 43 36° 7,8W/940 4052899957558 4.07 GU5.3 PARATHOM PRO MR16 43 36° 7,8W/940 4052899957558 4.07 GU5.3 PARATHOM PRO MR16 43 36° 7,8W/940 4052899957558 4.07 GU5.3 PARATHOM PRO MR16 43 36° 7,8W/940 4052899957558 4.07 GU5.3 PARATHOM PRO MR16 43 36° 7,8W/940 4052899957558 4.07 GU5.3			
PARATHOM PIN 30 2,6W/827 G9 FR 4052899964426 4.50 PARATHOM PRO AR111 50 24° 12,5W/927 4052899960862 4.09 G53 G53 PARATHOM PRO AR111 50 24° 12,5W/930 4052899960879 4.09 G53 PARATHOM PRO AR111 50 40° 12,5W/927 4052899960883 4.09 G53 PARATHOM PRO AR111 75 24° 16,5W/930 4052899960886 4.09 G53 PARATHOM PRO AR111 75 24° 16,5W/927 4052899960947 4.09 G53 PARATHOM PRO AR111 75 24° 16,5W/927 4052899960923 4.09 G53 PARATHOM PRO AR111 75 24° 16,5W/927 4052899960923 4.09 G53 PARATHOM PRO AR111 75 40° 16,5W/927 4052899960930 4.09 G53 PARATHOM PRO AR111 75 40° 16,5W/930 4052899960930 4.09 G53 PARATHOM PRO AR111 75 40° 16,5W/930 4052899960930 4.09 G53 PARATHOM PRO AR111 75 40° 16,5W/930 4052899960930 4.09 G53 PARATHOM PRO MR16 20 36° 5W/927 GU5.3 4052899960916 4.09 G53 PARATHOM PRO MR16 20 36° 5W/927 GU5.3 4052899957503 4.07 PARATHOM PRO MR16 35 36° 6,1W/930 4052899957503 4.07 PARATHOM PRO MR16 35 36° 6,1W/930 4052899957534 4.07 GU5.3 PARATHOM PRO MR16 43 36° 7,8W/930 4052899957541 4.07 GU5.3 PARATHOM PRO MR16 43 36° 7,8W/930 4052899957558 4.07 GU5.3 PARATHOM PRO MR16 43 36° 7,8W/930 4052899957558 4.07 GU5.3 PARATHOM PRO MR16 43 36° 7,8W/930 4052899957558 4.07 GU5.3 PARATHOM PRO MR16 43 36° 7,8W/930 4052899957558 4.07 GU5.3 PARATHOM PRO MR16 43 36° 7,8W/930 4052899957558 4.07 GU5.3 PARATHOM PRO MR16 43 36° 7,8W/930 4052899957558 4.07 GU5.3 PARATHOM PRO MR16 43 36° 7,8W/930 4052899957558 4.07 GU5.3 PARATHOM PRO MR16 43 36° 7,8W/930 4052899957558 4.07 GU5.3 PARATHOM PRO MR16 43 36° 7,8W/930 4052899957558 4.07 GU5.3 PARATHOM PRO MR16 43 36° 7,8W/930 4052899957558 4.07 GU5.3 PARATHOM PRO MR16 43 36° 7,8W/930 4052899957558 4.07 GU5.3 PARATHOM PRO MR16 43 36° 7,8W/930 4052899957558 4.07 GU5.3			
PARATHOM PRO AR111 50 24° 12,5W/927 4052899960862 4.09 653 PARATHOM PRO AR111 50 40° 12,5W/927 4052899960879 4.09 653 PARATHOM PRO AR111 50 40° 12,5W/927 4052899960886 4.09 653 PARATHOM PRO AR111 75 24° 16,5W/927 4052899960947 4.09 653 PARATHOM PRO AR111 75 24° 16,5W/927 4052899960947 4.09 653 PARATHOM PRO AR111 75 24° 16,5W/927 4052899960943 4.09 653 PARATHOM PRO AR111 75 24° 16,5W/927 4052899970656 4.09 653 PARATHOM PRO AR111 75 40° 16,5W/927 4052899960923 4.09 653 PARATHOM PRO AR111 75 40° 16,5W/927 4052899960930 4.09 653 PARATHOM PRO AR111 75 40° 16,5W/927 4052899960916 4.09 653 PARATHOM PRO AR111 75 40° 16,5W/930 4052899960916 4.09 653 PARATHOM PRO MR16 20 36° 5W/927 6U5.3 4052899957503 4.07 6U5.3 PARATHOM PRO MR16 35 36° 6,1W/927 4052899957510 4.07 6U5.3 PARATHOM PRO MR16 35 36° 6,1W/927 4052899957524 4.07 6U5.3 PARATHOM PRO MR16 43 36° 7,8W/927 4052899957541 4.07 6U5.3 PARATHOM PRO MR16 43 36° 7,8W/927 4052899957558 4.07 6U5.3 PARATHOM PRO MR16 43 36° 7,8W/927 4052899957558 4.07 6U5.3 PARATHOM PRO MR16 43 36° 7,8W/927 4052899957558 4.07 6U5.3 PARATHOM PRO MR16 43 36° 7,8W/927 4052899957558 4.07 6U5.3 PARATHOM PRO MR16 43 36° 7,8W/927 4052899957558 4.07 6U5.3 PARATHOM PRO MR16 43 36° 7,8W/927 4052899957558 4.07 6U5.3 PARATHOM PRO MR16 43 36° 7,8W/927 4052899957558 4.07 6U5.3 PARATHOM PRO MR16 43 36° 7,8W/927 405289957558 4.07 6U5.3 PARATHOM PRO MR16 43 36° 7,8W/927 405289957558 4.07 6U5.3 PARATHOM PRO MR16 43 36° 7,8W/927 405289957558 4.07 6U5.3 PARATHOM PRO MR16 43 36° 7,8W/927 405289957558 4.07 6U5.3			
PARATHOM PRO AR111 50 24° 12,5W/930 4052899960879 4.09 653 PARATHOM PRO AR111 50 40° 12,5W/927 4052899960886 4.09 653 PARATHOM PRO AR111 75 24° 16,5W/840 4052899960947 4.09 653 PARATHOM PRO AR111 75 24° 16,5W/927 4052899960923 4.09 653 PARATHOM PRO AR111 75 24° 16,5W/927 4052899960923 4.09 653 PARATHOM PRO AR111 75 24° 16,5W/930 4052899970656 4.09 653 PARATHOM PRO AR111 75 40° 16,5W/927 4052899960900 4.09 653 PARATHOM PRO AR111 75 40° 16,5W/930 4052899960916 4.09 653 PARATHOM PRO AR111 75 40° 16,5W/930 4052899960910 4.09 653 PARATHOM PRO MR16 20 36° 5W/930 GU5.3 4052899957503 4.07 PARATHOM PRO MR16 35 36° 6,1W/927 4052899957503 4.07 GU5.3 PARATHOM PRO MR16 35 36° 6,1W/930 4052899957504 4.07 GU5.3 PARATHOM PRO MR16 43 36° 7,8W/930 4052899957541 4.07 GU5.3 PARATHOM PRO MR16 43 36° 7,8W/930 4052899957558 4.07 GU5.3 PARATHOM PRO MR16 43 36° 7,8W/930 4052899957558 4.07 GU5.3 PARATHOM PRO MR16 43 36° 7,8W/940 4052899957558 4.07 GU5.3 PARATHOM PRO MR16 43 36° 7,8W/940 4052899957558 4.07 GU5.3 PARATHOM PRO MR16 43 36° 7,8W/940 4052899957558 4.07 GU5.3 PARATHOM PRO MR16 43 36° 7,8W/940 4052899957558 4.07 GU5.3 PARATHOM PRO MR16 43 36° 7,8W/940 4052899957558 4.07 GU5.3 PARATHOM PRO MR16 43 36° 7,8W/940 4052899957558 4.07 GU5.3 PARATHOM PRO MR16 43 36° 7,8W/940 4052899957558 4.07 GU5.3 PARATHOM PRO PRO PAR16 35 36° 4,6W/927 4052899957831 4.04 GU10	PARATHOM PRO AR111 50 24° 12,5W/927		4.09
PARATHOM PRO AR111 50 40° 12,5W/927 4052899960893 4.09 653 PARATHOM PRO AR111 75 24° 16,5W/840 4052899960947 4.09 653 PARATHOM PRO AR111 75 24° 16,5W/927 4052899970656 4.09 653 PARATHOM PRO AR111 75 24° 16,5W/927 4052899970656 4.09 653 PARATHOM PRO AR111 75 24° 16,5W/930 4052899970656 4.09 653 PARATHOM PRO AR111 75 40° 16,5W/927 4052899960930 4.09 653 PARATHOM PRO AR111 75 40° 16,5W/927 4052899960916 4.09 653 PARATHOM PRO AR111 75 40° 16,5W/930 4052899960916 4.09 653 PARATHOM PRO MR16 20 36° 5W/927 6U5.3 4052899957497 4.07 6U5.3 PARATHOM PRO MR16 35 36° 6,1W/927 4052899957510 4.07 6U5.3 PARATHOM PRO MR16 35 36° 6,1W/920 4052899957534 4.07 6U5.3 PARATHOM PRO MR16 43 36° 7,8W/927 4052899957541 4.07 6U5.3 PARATHOM PRO MR16 43 36° 7,8W/920 4052899957541 4.07 6U5.3 PARATHOM PRO MR16 43 36° 7,8W/920 4052899957541 4.07 6U5.3 PARATHOM PRO MR16 43 36° 7,8W/927 4052899957558 4.07 6U5.3 PARATHOM PRO MR16 43 36° 7,8W/940 4052899957558 4.07 6U5.3 PARATHOM PRO MR16 43 36° 7,8W/940 4052899957558 4.07 6U5.3 PARATHOM PRO MR16 43 36° 7,8W/940 4052899957558 4.07 6U5.3 PARATHOM PRO MR16 43 36° 7,8W/940 4052899957558 4.07 6U5.3 PARATHOM PRO MR16 43 36° 7,8W/940 4052899957558 4.07 6U5.3 PARATHOM PRO MR16 43 36° 7,8W/940 4052899957558 4.07 6U5.3 PARATHOM PRO MR16 43 36° 7,8W/940 4052899957558 4.07 6U5.3 PARATHOM PRO MR16 43 36° 7,8W/940 4052899957558 4.07 6U5.3 PARATHOM PRO MR16 43 36° 7,8W/940 4052899957558 4.07 6U5.3	PARATHOM PRO AR111 50 24° 12,5W/930	4052899960879	4.09
G53 PARATHOM PRO AR111 75 24° 16,5W/840 4052899960947 4.09 G53 PARATHOM PRO AR111 75 24° 16,5W/927 4052899960923 4.09 G53 PARATHOM PRO AR111 75 24° 16,5W/930 4052899970656 4.09 G53 PARATHOM PRO AR111 75 40° 16,5W/927 4052899960930 4.09 G53 PARATHOM PRO AR111 75 40° 16,5W/927 4052899960930 4.09 G53 PARATHOM PRO AR111 75 40° 16,5W/930 4052899960916 4.09 G53 PARATHOM PRO MR16 20 36° 5W/927 GU5.3 4052899957497 4.07 PARATHOM PRO MR16 20 36° 5W/930 GU5.3 4052899957503 4.07 PARATHOM PRO MR16 35 36° 6,1W/927 4052899957507 4.07 GU5.3 PARATHOM PRO MR16 35 36° 6,1W/930 4052899957534 4.07 GU5.3 PARATHOM PRO MR16 43 36° 7,8W/930 4052899957541 4.07 GU5.3 PARATHOM PRO MR16 43 36° 7,8W/930 4052899957558 4.07 GU5.3 PARATHOM PRO MR16 43 36° 7,8W/930 4052899957558 4.07 GU5.3 PARATHOM PRO MR16 43 36° 7,8W/940 4052899957558 4.07 GU5.3 PARATHOM PRO MR16 43 36° 7,8W/940 4052899957558 4.07 GU5.3 PARATHOM PRO MR16 43 36° 7,8W/940 4052899957558 4.07 GU5.3 PARATHOM PRO MR16 43 36° 7,8W/940 4052899957558 4.07 GU5.3 PARATHOM PRO PAR16 35 36° 4,6W/927 4052899957831 4.04 GU1.0	PARATHOM PRO AR111 50 40° 12,5W/927	4052899960893	4.09
G53 PARATHOM PRO AR111 75 24° 16,5W/927		4052899960886	4.09
G53 PARATHOM PRO AR111 75 24° 16,5W/930 4052899970656 4.09 G53 PARATHOM PRO AR111 75 40° 16,5W/927 4052899960930 4.09 G53 PARATHOM PRO AR111 75 40° 16,5W/930 4052899960916 4.09 G53 PARATHOM PRO MR16 20 36° 5W/927 GU5.3 4052899957497 4.07 PARATHOM PRO MR16 20 36° 5W/930 GU5.3 4052899957503 4.07 PARATHOM PRO MR16 35 36° 6,1W/927 4052899957507 4.07 GU5.3 PARATHOM PRO MR16 35 36° 6,1W/930 4052899957527 4.07 GU5.3 PARATHOM PRO MR16 43 36° 7,8W/927 4052899957534 4.07 GU5.3 PARATHOM PRO MR16 43 36° 7,8W/930 4052899957541 4.07 GU5.3 PARATHOM PRO MR16 43 36° 7,8W/930 4052899957541 4.07 GU5.3 PARATHOM PRO MR16 43 36° 7,8W/940 4052899957558 4.07 GU5.3 PARATHOM PRO MR16 43 36° 7,8W/940 4052899957558 4.07 GU5.3 PARATHOM PRO MR16 43 36° 7,8W/940 4052899957558 4.07 GU5.3 PARATHOM PRO MR16 43 36° 4,6W/927 4052899957831 4.04 GU10		4052899960947	4.09
G53 PARATHOM PRO AR111 75 40° 16,5W/927	G53	4052899960923	4.09
653 PARATHOM PRO AR111 75 40° 16,5W/930 4052899960916 4.09 653 PARATHOM PRO MR16 20 36° 5W/927 GU5.3 4052899957497 4.07 PARATHOM PRO MR16 20 36° 5W/930 GU5.3 4052899957503 4.07 PARATHOM PRO MR16 35 36° 6,1W/927 4052899957510 4.07 GU5.3 PARATHOM PRO MR16 35 36° 6,1W/930 4052899957527 4.07 GU5.3 PARATHOM PRO MR16 43 36° 7,8W/927 4052899957534 4.07 GU5.3 PARATHOM PRO MR16 43 36° 7,8W/930 4052899957541 4.07 GU5.3 PARATHOM PRO MR16 43 36° 7,8W/940 4052899957558 4.07 GU5.3 PARATHOM PRO MR16 43 36° 7,8W/940 4052899957558 4.07 GU5.3 PARATHOM PRO MR16 43 36° 7,8W/940 4052899957558 4.07 GU5.3 PARATHOM PRO MR16 43 36° 4,6W/927 4052899957831 4.04 GU10	G53	4052899970656	4.09
G53 PARATHOM PRO MR16 20 36° 5W/927 GU5.3 4052899957497 4.07 PARATHOM PRO MR16 20 36° 5W/930 GU5.3 4052899957503 4.07 PARATHOM PRO MR16 35 36° 6,1W/927 4052899957510 4.07 GU5.3 PARATHOM PRO MR16 35 36° 6,1W/930 4052899957527 4.07 GU5.3 PARATHOM PRO MR16 43 36° 7,8W/927 4052899957534 4.07 GU5.3 PARATHOM PRO MR16 43 36° 7,8W/930 4052899957541 4.07 GU5.3 PARATHOM PRO MR16 43 36° 7,8W/940 4052899957558 4.07 GU5.3 PARATHOM PRO MR16 43 36° 7,8W/940 4052899957558 4.07 GU5.3 PARATHOM PRO MR16 43 36° 7,8W/940 4052899957581 4.07 GU5.3 PARATHOM PRO PAR16 35 36° 4,6W/927 4052899957831 4.04 GU10	G53		4.09
PARATHOM PRO MR16 20 36° 5W/930 GU5.3 4052899957503 4.07 PARATHOM PRO MR16 35 36° 6,1W/927 4052899957510 4.07 GU5.3 4052899957527 4.07 GU5.3 PARATHOM PRO MR16 43 36° 7,8W/927 4052899957534 4.07 GU5.3 4052899957534 4.07 GU5.3 4052899957534 4.07 GU5.3 4052899957541 4.07 GU5.3 4052899957541 4.07 GU5.3 4052899957541 4.07 GU5.3 4052899957558 4.07	G53		
PARATHOM PRO MR16 35 36° 6,1W/927			
GU5.3 PARATHOM PRO MR16 35 36° 6,1W/930 GU5.3 PARATHOM PRO MR16 43 36° 7,8W/927 GU5.3 PARATHOM PRO MR16 43 36° 7,8W/930 GU5.3 PARATHOM PRO MR16 43 36° 7,8W/930 GU5.3 PARATHOM PRO MR16 43 36° 7,8W/940 GU5.3 PARATHOM PRO MR16 43 36° 7,8W/940 GU5.3 PARATHOM PRO PRO MR16 43 36° 7,8W/940 GU5.3 PARATHOM PRO PAR16 35 36° 4,6W/927 GU5.3 AU52899957558 4.07 GU5.3 AU52899957831 4.04 GU10			
GU5.3 PARATHOM PRO MR16 43 36° 7,8W/927 GU5.3 PARATHOM PRO MR16 43 36° 7,8W/930 GU5.3 PARATHOM PRO MR16 43 36° 7,8W/940 GU5.3 PARATHOM PRO MR16 43 36° 7,8W/940 GU5.3 PARATHOM PRO PAR16 35 36° 4,6W/927 GU5.8 4.04 GU10	GU5.3		
GU5.3 PARATHOM PRO MR16 43 36° 7,8W/930 4052899957541 4.07 GU5.3 PARATHOM PRO MR16 43 36° 7,8W/940 4052899957558 4.07 GU5.3 PARATHOM PRO PAR16 35 36° 4,6W/927 GU10 4052899957831 4.04	GU5.3		
GU5.3 PARATHOM PRO MR16 43 36° 7,8W/940 4052899957558 4.07 GU5.3 PARATHOM PRO PAR16 35 36° 4,6W/927 4052899957831 4.04 GU10	GU5.3		
GU5.3 PARATHOM PRO PAR16 35 36° 4,6W/927 4052899957831 4.04 GU10	GU5.3		
-	GU5.3		4.04
	GU10		4.04

Product name	GTIN (EAN)	Page
PARATHOM PRO PAR16 50 36° 6,1W/927 GU10	4052899957855	4.04
PARATHOM PRO PAR16 50 36° 6,1W/930 GU10	4052899957862	4.04
PARATHOM PRO PAR16 50 36° 6,1W/940 GU10	4052899957879	4.04
PARATHOM R50 40 36° 3,5W/827 E14	4052899963214	4.16
PARATHOM R50 40 36° 3,5W/827 E27	4052899954991	4.16
PARATHOM R63 60 36° 5,5W/827 E27	4052899963597	4.16
PARATHOM R80 60 36° 5,5W/827 E27	4052899963610	4.16
PARATHOM RETROFIT ADV CL A 40 4,5W/827 E27 FIL		4.27
PARATHOM Retrofit ADV CL A 40 5W/827 E27 GL FR	4052899959149	4.37
PARATHOM RETROFIT ADV CL A 60 7W/827 E27 FIL	4052899961876	4.27
PARATHOM Retrofit ADV CL A 60 7W/827 E27 GL FR	4052899959088	4.37
PARATHOM RETROFIT ADV CL B 40 4,5W/827 E14 FIL		4.29
PARATHOM Retrofit ADV CL B 40 5W/827 E14 GL FR	4052899959170	4.39
PARATHOM RETROFIT ADV CL P 40 4,5W/827 E14 FIL		4.33
PARATHOM Retrofit ADV CL P 40 5W/827 E14 GL FR	4052899959309	4.41
PARATHOM RETROFIT CL A 100 12W/827 E27 FIL	4052899961685	4.26
PARATHOM RETROFIT CL A 40 4W/827 E27 FIL	4052899961722	4.26
PARATHOM Retrofit CL A 40 5W/827 E27 GL FR	4052899941724	4.36
PARATHOM Retrofit CL A 60 6,5W/827 E27 GL FR	4052899941748	4.36
PARATHOM RETROFIT CL A 60 6W/827 E27 FIL	4052899961654	4.26
PARATHOM RETROFIT CL A 75 8W/827 E27 FIL	4052899961708	4.26
PARATHOM RETROFIT CL B 25 2,1W/827 E14 FIL	4052899961746	4.28
PARATHOM Retrofit CL B 25 2,1W/827 E14 GL FR	4052899941762	4.38
PARATHOM RETROFIT CL B 40 4W/827 E14 FIL	4052899961661	4.28
PARATHOM Retrofit CL B 40 4W/827 E14 GL FR	4052899959194	4.38
PARATHOM RETROFIT CL BA 40 4W/827 E14 FIL	4052899961890	4.30
PARATHOM RETROFIT CL BW 40 4W/827 E14 FIL	4052899961913	4.31
PARATHOM RETROFIT CL P 25 2,1W/827 E14 FIL	4052899961791	4.32
PARATHOM Retrofit CL P 25 2,1W/827 E14 GL FR	4052899959330	4.40
PARATHOM RETROFIT CL P 25 2W/827 E27 FIL	4052899961838	4.32
E14 FIL	4052899961777	
PARATHOM Retrofit CL P 40 4W/827 E14 GL FR		
PARATHOM Retrofit CL P 40 4W/827 E27 GL FR		
PARATHOM RETROFIT Globe125 25 2W/827 E27 FIL	4052899962101	4.35

Product name	GTIN (EAN)	Page
PARATHOM RETROFIT ST64 25 2W/827 E27 FIL	4052899962125	4.34
PARATHOM SPECIAL T26 20 2,3W/827 E14	FR 4052899961289	4.48
PARATHOM SPECIAL T26 20 2,3W/865 E14	FR 4052899961302	4.48
PFLZ1-LIN-1100-830-100x281x40	4052899938144	6.86
PFLZ1-LIN-1100-830-20x281x40	4052899938137	6.86
PFLZ1-LIN-1100-835-100x281x40	4052899938168	6.86
PFLZ1-LIN-1100-835-20x281x40	4052899938151	6.86
PFLZ1-LIN-1100-840-100x281x40	4052899938182	6.86
PFLZ1-LIN-1100-840-20x281x40	4052899938175	6.86
PFLZ1-LIN-1100-850-100x281x40	4052899318243	6.86
PFLZ1-LIN-1100-850-20x281x40	4052899318229	6.86
PL CORE TOUCH P	4052899933637	6.26
PL-CN 111AC-1200-830 24 G1	4052899165533	6.15
PL-CN 111AC-1200-830 40 G1	4052899165618	6.15
PL-CN 111AC-1200-840 24 G1	4052899165557	6.15
PL-CN 111AC-1200-840 40 G1	4052899165632	6.15
PL-CN 111AC-1800-830 24 G1	4052899165571	6.15
PL-CN 111AC-1800-830 40 G1	4052899165656	6.15
PL-CN 111AC-1800-840 24 G1	4052899165595	6.15
PL-CN 111AC-1800-840 40 G1	4052899165670	6.15
PL-CN 50AC-650-830-24-G1	4052899276727	6.14
PL-CN 50AC-650-830-40-G1	4052899276765	6.14
PL-CN 50AC-650-840-24-G1	4052899276741	6.14
PL-CN 50AC-650-840-40-G1	4052899276789	6.14
PL-CN 50AC-800-830-24-G1	4052899276604	6.14
PL-CN 50AC-800-830-40-G1	4052899276642	6.14
PL-CN 50AC-800-830-60-G1	4052899276680	6.14
PL-CN 50AC-800-840-24-G1	4052899276628	6.14
PL-CN 50AC-800-840-40-G1	4052899276666	6.14
PL-CN 50AC-800-840-60-G1	4052899276703	6.14
PL-CN111-1500-927-24D-G2	4052899323735	6.18
PL-CN111-1500-927-40D-G2	4052899323834	6.18
PL-CN111-1500-930-24D-G2	4052899323797	6.18
PL-CN111-1500-930-40D-G2	4052899323858	6.18
PL-CN111-1500-940-24D-G2	4052899323810	6.18
PL-CN111-1500-940-40D-G2	4052899323872	6.18
PL-CN111-2400-827-24D-G2	4052899323896	6.18
PL-CN111-2400-827-40D-G2	4052899323957	6.18
PL-CN111-2400-830-24D-G2	4052899323919	6.18
PL-CN111-2400-830-40D-G2	4052899323971	6.18
PL-CN111-2400-840-24D-G2 PL-CN111-2400-840-40D-G2	4052899323933 4052899323995	6.18
PL-CN111-3600-827-24D-G2	4052899324015	6.18
PL-CN111-3600-827-40D-G2	4052899324077	6.18
PL-CN111-3600-830-24D-G2	4052899324077	6.18
PL-CN111-3600-830-40D-G2	4052899324091	6.18
PL-CN111-3600-840-24D-G2	4052899324053	6.18
PL-CN111-3600-840-40D-G2	4052899324121	6.18
PL-CN50-1200-827-24D-G2	4052899324299	6.16
PL-CN50-1200-827-40D-G2	4052899324381	6.16
PL-CN50-1200-830-24D-G2	4052899324343	6.16
PL-CN50-1200-830-40D-G2	4052899324404	6.16
PL-CN50-1200-840-24D-G2	4052899324367	6.16
PL-CN50-1200-840-40D-G2	4052899324428	6.16
PL-CN50-1400-827-24D-G2	4052899324442	6.16
PL-CN50-1400-827-40D-G2	4052899324503	6.16
PL-CN50-1400-830-24D-G2	4052899324466	6.16
PL-CN50-1400-830-40D-G2	4052899324527	6.16
PL-CN50-1400-840-24D-G2	4052899324480	6.16



PL-CNBG-09-09-27-40B-02
PL-CNBG-900-927-400-62
PL-CN80-900-930-40D-62
PL-CN50-900-930-40D-G2
PL-CN50-900-940-40D-62
PL-CN50-900-940-H0D-G2 4052899324275 6.16 PL-CUBE-ADP 4052899055599 6.26 PL-CORE AC PRO-2000-830 4052899328203 6.06 PL-FLAT-AC-G11500-830 4052899197811 6.26 PL-CORE AC PRO-2000-830 4052899928527 6.06 PL-FLAT-AC-G11500-830 C-EM 4052899157801 6.22 PL-CORE AC PRO-3000-830 4052899928527 6.06 PL-FLAT-AC-G11500-840 4052899157001 6.22 PL-CORE AC-2000-830 40528999050723 6.08 PL-FLAT-AC-G11500-840 C-EM 4052899157827 6.22 PL-CORE AC-2000-840 40528999050747 6.08 PL-FLAT-AC-G11500-830 L-EM 4052899157822 6.22 PL-CORE AC-800-827 40528999050662 6.08 PL-FLAT-AC-G12300-830 4052899157828 6.22 PL-CORE AC-800-830 4052899952765 6.07 PL-FLAT-AC-G12500-840 4052899157835 6.22 PL-CORE AC-62-2000-830 4052899952782 6.07 PL-FLAT-AC-G12500-840 C-EM 4052899157836 6.22 PL-CORE AC-80-80-827 4052899952785 6.07 PL-FLT PLT OC-G12500-840 C-EM 4052899157836 6.22 </td
PL-CORE AC PRO-2000-830
PL-CORE AC PRO-2000-840
PL-CORE AC PRO-3000-830
PL-CORE AC PRO-3000-840
PL-CORE AC-2000-827
PL-CORE AC-2000-830
PL-CORE AC-2000-840 4052899050747 6.08 PL-FLAT-AC-G1 2300-830 4052899157828 6.20 PL-CORE AC-800-827 40528999050668 6.08 PL-FLAT-AC-G1 2300-830 C-EM 4052899938274 6.21 PL-CORE AC-800-840 4052899950686 6.08 PL-FLAT-AC-G1 2300-830 L-EM 405289915735 6.20 PL-CORE AC-60-2000-840 4052899952775 6.07 PL-FLAT-AC-G1 2500-840 C-EM 4052899167380 6.22 PL-CORE-AC-62-2000-840 4052899952751 6.07 PL-FLAT-AC-G1 2500-840 L-EM 4052899167380 6.22 PL-CORE-AC-62-800-827 4052899952751 6.07 PL-FLTP 170 4052899157636 6.27 PL-CORE-C2-62-800-830 4052899932768 6.07 PL-FLTP 170 4052899167380 6.27 PL-CORE-25-1100-835 4052899393042 6.09 PL-FLTP 170 L-EM 405289917842 6.27 PL-CORE-25-1100-835 4052899393004 6.09 PL-FLTP 240 405289914038 6.27 PL-CORE-25-1100-930 4052899393004 6.09 PL-FLTP 440 SL 405289914052 6.27 PL-CORE-25-2000-830
PL-CORE AC-800-827
PL-CORE AC-800-830
PL-CORE AC-800-840 4052899505686 6.08 PL-FLAT-AC-G1 2500-840 4052899157835 6.20 PL-CORE-AC-G2-2000-830 4052899952775 6.07 PL-FLAT-AC-G1 2500-840 C-EM 4052899938281 6.21 PL-CORE-AC-G2-2000-840 4052899952775 6.07 PL-FLAT-AC-G1 2500-840 L-EM 4052899167360 6.22 PL-CORE-AC-G2-800-827 4052899952768 6.07 PL-FLTP 170 4052899167380 6.27 PL-CORE-AC-G2-800-830 4052899937042 6.09 PL-FLTP 170 L-EM 4052899197384 6.27 PL-CORE-Z5-1100-835 4052899393004 6.09 PL-FLTP 170 SL 4052899157859 6.27 PL-CORE-Z5-1100-927 4052899393008 6.09 PL-FLTP 240 4052899157859 6.27 PL-CORE-Z5-1000-927 4052899322031 6.09 PL-FLTP 240 L-EM 4052899157859 6.27 PL-CORE-Z5-2000-830 4052899322593 6.09 PL-IIN AC E-G1-840 560x24 230 4052899952553 6.87 PL-CORE-Z5-2000-835 4052899322585 6.09 PL-LIN AC B-G1-840 840x24 230 4052899952560 6.87 PL-CORE-Z5-3
PL-CORE-AC-G2-2000-830 4052899952775 6.07 PL-FLAT-AC-G1 2500-840 C-EM 4052899932818 6.21 PL-CORE-AC-G2-2000-840 4052899952782 6.07 PL-FLAT-AC-G1 2500-840 L-EM 4052899167360 6.22 PL-CORE-AC-G2-800-827 405289952761 6.07 PL-FLTP 170 4052899157842 6.27 PL-CORE-AC-G2-800-830 4052899952768 6.07 PL-FLTP 170 L-EM 4052899157842 6.27 PL-CORE-Z5-1100-835 4052899393042 6.09 PL-FLTP 170 L-EM 4052899157859 6.27 PL-CORE-Z5-1100-840 4052899393028 6.09 PL-FLTP 240 4052899157859 6.27 PL-CORE-Z5-1100-927 4052899332028 6.09 PL-FLTP 240 L-EM 4052899157407 6.27 PL-CORE-Z5-2000-827 4052899322431 6.09 PL-IIN AC E-G1-840 560x24 230 4052899952556 6.87 PL-CORE-Z5-2000-830 4052899322547 6.09 PL-LIN AC B-G1-840 560x24 230 4052899952566 6.87 PL-CORE-Z5-2000-830 4052899322662 6.09 PL-LIN S-Z3 5100-840 140 4052899934987 6.82 PL-CORE-
PL-CORE-AC-62-2000-840 4052899952782 6.07 PL-FLAT-AC-G1 2500-840 L-EM 4052899167360 6.22 PL-CORE-AC-62-800-827 4052899952751 6.07 PL-FLTP 170 4052899157842 6.27 PL-CORE-AC-62-800-830 4052899952768 6.07 PL-FLTP 170 L-EM 4052899157884 6.27 PL-CORE-Z5-1100-835 4052899393042 6.09 PL-FLTP 170 SL 4052899194038 6.27 PL-CORE-Z5-1100-840 4052899393008 6.09 PL-FLTP 240 4052899157859 6.27 PL-CORE-Z5-1100-930 4052899393004 6.09 PL-FLTP 240 L-EM 4052899194038 6.27 PL-CORE-Z5-2000-827 4052899322509 6.09 PL-FLTP 240 L-EM 4052899194052 6.27 PL-CORE-Z5-2000-830 4052899322509 6.09 PL-LIN AC E-G1-840 560x24 230 4052899952553 6.87 PL-CORE-Z5-2000-835 4052899322547 6.09 PL-LIN AC M-G1-840 560x24 230 4052899952556 6.87 PL-CORE-Z5-2000-830 4052899322626 6.09 PL-LIN S-Z3 1100-840-280 4052899327515 6.82 PL-CORE-Z5-3000-840
PL-CORE-AC-G2-800-827 405289952751 6.07 PL-FLTP 170 4052899157842 6.27 PL-CORE-AC-G2-800-830 405289952768 6.07 PL-FLTP 170 L-EM 4052899167384 6.27 PL-CORE-Z5-1100-835 4052899393042 6.09 PL-FLTP 170 L-EM 4052899167384 6.27 PL-CORE-Z5-1100-840 4052899393066 6.09 PL-FLTP 170 SL 4052899157859 6.27 PL-CORE-Z5-1100-927 4052899393066 6.09 PL-FLTP 240 L-EM 4052899167407 6.27 PL-CORE-Z5-1100-930 4052899322343 6.09 PL-FLTP 240 SL 4052899194052 6.27 PL-CORE-Z5-2000-827 4052899322547 6.09 PL-LIN AC E-G1-840 560x24 230 4052899952553 6.87 PL-CORE-Z5-2000-835 4052899322547 6.09 PL-LIN AC E-G1-840 840x24 230 405289932566 6.87 PL-CORE-Z5-2000-930 4052899322565 6.09 PL-LIN S-Z3 5100-840 405289932766 6.82 PL-CORE-Z5-3000-835 4052899322666 6.09 PL-LIN S-Z3 550-840 140 405289937138 6.82 PL-CORE-Z5-3000-830 4052899322785
PL-CORE-AC-62-800-830 405289952768 6.07 PL-FLTP 170 L-EM 4052899167384 6.27 PL-CORE-Z5-1100-835 4052899393042 6.09 PL-FLTP 170 SL 4052899194038 6.27 PL-CORE-Z5-1100-840 40528993930066 6.09 PL-FLTP 240 4052899167407 6.27 PL-CORE-Z5-1100-927 4052899393004 6.09 PL-FLTP 240 LEM 4052899167407 6.27 PL-CORE-Z5-1100-930 4052899322431 6.09 PL-FLTP 240 SL 4052899194052 6.27 PL-CORE-Z5-2000-830 4052899322509 6.09 PL-LIN AC E-G1-840 560x24 230 4052899952553 6.87 PL-CORE-Z5-2000-835 4052899322547 6.09 PL-LIN AC E-G1-840 840x24 230 4052899952546 6.87 PL-CORE-Z5-2000-840 4052899322565 6.09 PL-LIN S-Z3 1100-840-280 4052899957152 6.82 PL-CORE-Z5-3000-827 4052899322666 6.09 PL-LIN S-Z3 550-840 140 4052899957152 6.82 PL-CORE-Z5-3000-835 4052899322786 6.09 PL-LIN S-Z3 500-840 140 4052899347007 6.82 PL-CORE-Z5-3000-830
PL-CORE-Z5-1100-835 4052899393042 6.09 PL-FLTP 170 SL 4052899194038 6.27 PL-CORE-Z5-1100-840 4052899393066 6.09 PL-FLTP 240 4052899157859 6.27 PL-CORE-Z5-1100-927 4052899393028 6.09 PL-FLTP 240 L-EM 4052899157859 6.27 PL-CORE-Z5-1100-930 4052899322431 6.09 PL-FLTP 240 SL 4052899194052 6.27 PL-CORE-Z5-2000-827 4052899322431 6.09 PL-IIN AC E-G1-840 560x24 230 4052899952553 6.87 PL-CORE-Z5-2000-830 4052899322597 6.09 PL-IIN AC E-G1-840 560x24 230 4052899952560 6.87 PL-CORE-Z5-2000-835 4052899322585 6.09 PL-LIN AC M-G1-840 560x24 230 405289932566 6.87 PL-CORE-Z5-2000-930 4052899322660 6.09 PL-LIN S-Z3 1100-840-280 4052899327152 6.82 PL-CORE-Z5-3000-830 4052899322664 6.09 PL-LIN S-Z3 550-830 140 4052899357138 6.82 PL-CORE-Z5-3000-830 4052899322707 6.09 PL-LIN S-Z3 -1100-860-280 4052899347007 6.82 PL-CORE-Z5
PL-CORE-Z5-1100-840 4052899393066 6.09 PL-FLTP 240 4052899157859 6.27 PL-CORE-Z5-1100-927 4052899393028 6.09 PL-FLTP 240 L-EM 4052899167407 6.27 PL-CORE-Z5-1100-930 4052899393004 6.09 PL-FLTP 240 SL 4052899167407 6.27 PL-CORE-Z5-2000-827 4052899322509 6.09 PL-LIN AC E-G1-840 560x24 230 4052899952553 6.87 PL-CORE-Z5-2000-830 4052899322509 6.09 PL-LIN AC E-G1-840 840x24 230 4052899952550 6.87 PL-CORE-Z5-2000-835 4052899322585 6.09 PL-LIN AC M-G1-840 560x24 230 4052899952560 6.87 PL-CORE-Z5-2000-840 4052899322585 6.09 PL-LIN S-Z3 1100-840-280 4052899324687 6.82 PL-CORE-Z5-3000-827 4052899322660 6.09 PL-LIN S-Z3 550-830 140 405289937138 6.82 PL-CORE-Z5-3000-835 4052899322707 6.09 PL-LIN S-Z3-1100-865-280 4052899347007 6.82 PL-CORE-Z5-3000-840 4052899322784 6.09 PL-LIN S-Z3-200-840-280 4052899347007 6.82 PL
PL-CORE-Z5-1100-927 4052899393028 6.09 PL-FLTP 240 L-EM 4052899167407 6.27 PL-CORE-Z5-1100-930 4052899393004 6.09 PL-FLTP 240 SL 4052899194052 6.27 PL-CORE-Z5-2000-827 4052899322431 6.09 PL-ILIN AC E-G1-840 560x24 230 4052899952553 6.87 PL-CORE-Z5-2000-830 4052899322597 6.09 PL-LIN AC M-G1-840 560x24 230 4052899952560 6.87 PL-CORE-Z5-2000-840 4052899322585 6.09 PL-LIN AC M-G1-840 560x24 230 4052899932566 6.87 PL-CORE-Z5-2000-930 4052899322565 6.09 PL-LIN AC M-G1-840 560x24 230 4052899325666 6.87 PL-CORE-Z5-2000-930 4052899322622 6.09 PL-LIN S-Z3 1100 840-280 4052899346987 6.82 PL-CORE-Z5-3000-830 40528993227684 6.09 PL-LIN S-Z3 550-840 140 4052899347007 6.82 PL-CORE-Z5-3000-835 40528993227767 6.09 PL-LIN S-Z3 -1100-830-280 4052899347007 6.82 PL-CORE-Z5-3000-840 4052899322785 6.09 PL-LIN S-Z3 -2000-840-280 4052899347007 6.82
PL-CORE-Z5-1100-930 4052899393004 6.09 PL-FLTP 240 SL 405289194052 6.27 PL-CORE-Z5-2000-827 4052899322431 6.09 PL-LIN AC E-G1-840 560x24 230 4052899952553 6.87 PL-CORE-Z5-2000-830 4052899322547 6.09 PL-LIN AC E-G1-840 840x24 230 4052899952566 6.87 PL-CORE-Z5-2000-840 4052899322585 6.09 PL-LIN AC M-G1-840 560x24 230 4052899325546 6.87 PL-CORE-Z5-2000-930 4052899322585 6.09 PL-LIN S-Z3 1100-840-280 4052899325546 6.82 PL-CORE-Z5-2000-930 4052899322626 6.09 PL-LIN S-Z3 550-830 140 405289937138 6.82 PL-CORE-Z5-3000-830 4052899322707 6.09 PL-LIN S-Z3 1100-830-280 4052899347007 6.82 PL-CORE-Z5-3000-840 4052899322745 6.09 PL-LIN S-Z3-2100-830-280 4052899347007 6.82 PL-CORE-Z5-3000-840 4052899322745 6.09 PL-LIN S-Z3-200-840-280 4052899347007 6.82 PL-CORE-Z5-4500-930 4052899322806 6.09 PL-LIN S-Z3-200-840-280 4052899347016 6.82
PL-CORE-Z5-2000-827 4052899322431 6.09 PL-LIN AC E-G1-840 560x24 230 405289952553 6.87 PL-CORE-Z5-2000-830 4052899322509 6.09 PL-LIN AC E-G1-840 840x24 230 4052899952560 6.87 PL-CORE-Z5-2000-835 4052899322547 6.09 PL-LIN AC E-G1-840 840x24 230 4052899952566 6.87 PL-CORE-Z5-2000-840 4052899322585 6.09 PL-LIN S-23 1100-840-280 4052899346987 6.82 PL-CORE-Z5-2000-930 4052899322626 6.09 PL-LIN S-Z3 550-830 140 4052899957152 6.82 PL-CORE-Z5-3000-827 4052899322684 6.09 PL-LIN S-Z3 550-840 140 4052899957153 6.82 PL-CORE-Z5-3000-830 4052899322684 6.09 PL-LIN S-Z3 550-840 140 4052899347007 6.82 PL-CORE-Z5-3000-835 4052899322784 6.09 PL-LIN S-Z3-1100-830-280 4052899347007 6.82 PL-CORE-Z5-3000-830 4052899322783 6.09 PL-LIN S-Z3-2000-840-280 4052899347021 6.82 PL-CORE-Z5-5000-827 4052899322866 6.09 PL-LIN S-Z3-2000-865-280 4052899347045 6.82
PL-CORE-Z5-2000-830 4052899322509 6.09 PL-LIN AC E-G1-840 840x24 230 405289952560 6.87 PL-CORE-Z5-2000-835 4052899322547 6.09 PL-LIN AC M-G1-840 560x24 230 405289952560 6.87 PL-CORE-Z5-2000-840 4052899322585 6.09 PL-LIN S-Z3 1100-840-280 4052899346987 6.82 PL-CORE-Z5-2000-930 4052899322622 6.09 PL-LIN S-Z3 550-830 140 4052899357152 6.82 PL-CORE-Z5-3000-827 4052899322684 6.09 PL-LIN S-Z3 550-840 140 4052899357138 6.82 PL-CORE-Z5-3000-830 4052899322707 6.09 PL-LIN S-Z3 550-840 140 4052899346963 6.82 PL-CORE-Z5-3000-830 4052899322707 6.09 PL-LIN S-Z3 1100-865-280 4052899347007 6.82 PL-CORE-Z5-3000-840 4052899322745 6.09 PL-LIN S-Z3 -2000-830-280 4052899347007 6.82 PL-CORE-Z5-3000-930 4052899322783 6.09 PL-LIN S-Z3 -2000-830-280 4052899347045 6.82 PL-CORE-Z5-5000-827 4052899322844 6.09 PL-LIN S-Z3 -2000-865-280 4052899347106 6.82 </td
PL-CORE-Z5-2000-835 4052899322547 6.09 PL-LIN AC M-G1-840 560x24 230 405289952546 6.87 PL-CORE-Z5-2000-840 4052899322585 6.09 PL-LIN S-Z3 1100-840-280 4052899346987 6.82 PL-CORE-Z5-2000-930 4052899322622 6.09 PL-LIN S-Z3 550-830 140 4052899957152 6.82 PL-CORE-Z5-3000-827 4052899322660 6.09 PL-LIN S-Z3 550-840 140 4052899957138 6.82 PL-CORE-Z5-3000-830 4052899322764 6.09 PL-LIN S-Z3 -1100-830-280 4052899346963 6.82 PL-CORE-Z5-3000-835 4052899322707 6.09 PL-LIN S-Z3 -1100-865-280 4052899347007 6.82 PL-CORE-Z5-3000-930 4052899322783 6.09 PL-LIN S-Z3 -2000-830-280 4052899347045 6.82 PL-CORE-Z5-4500-930 4052899322806 6.09 PL-LIN S-Z3 -2000-840-280 4052899347045 6.82 PL-CORE-Z5-5000-827 4052899322844 6.09 PL-LIN S-Z3 -2000-805-560 4052899347106 6.82 PL-CORE-Z5-5000-830 4052899322886 6.09 PL-LIN S-Z3 -2000-805-560 4052899347106 6.82 </td
PL-CORE-Z5-2000-840 4052899322585 6.09 PL-LIN S-Z3 1100-840-280 4052899346987 6.82 PL-CORE-Z5-2000-930 4052899322622 6.09 PL-LIN S-Z3 550-830 140 4052899957152 6.82 PL-CORE-Z5-3000-827 4052899322660 6.09 PL-LIN S-Z3 550-840 140 4052899357138 6.82 PL-CORE-Z5-3000-830 4052899322707 6.09 PL-LIN S-Z3-1100-830-280 4052899347007 6.82 PL-CORE-Z5-3000-840 4052899322707 6.09 PL-LIN S-Z3-100-830-280 4052899347007 6.82 PL-CORE-Z5-3000-930 4052899322783 6.09 PL-LIN S-Z3-2000-830-280 4052899347045 6.82 PL-CORE-Z5-5000-827 4052899322806 6.09 PL-LIN S-Z3-2000-840-280 4052899347045 6.82 PL-CORE-Z5-5000-827 4052899322806 6.09 PL-LIN S-Z3-2000-805-280 4052899347069 6.82 PL-CORE-Z5-5000-827 4052899322886 6.09 PL-LIN S-Z3-2200-830-560 4052899347106 6.82 PL-CORE-Z5-5000-830 4052899322886 6.09 PL-LIN S-Z3-2200-830-560 4052899347106 6.82 <tr< td=""></tr<>
PL-CORE-Z5-2000-930 4052899322622 6.09 PL-LIN S-Z3 550-830 140 405289957152 6.82 PL-CORE-Z5-3000-827 4052899322660 6.09 PL-LIN S-Z3 550-840 140 405289957138 6.82 PL-CORE-Z5-3000-830 4052899322684 6.09 PL-LIN S-Z3 5100-830-280 4052899347007 6.82 PL-CORE-Z5-3000-840 4052899322745 6.09 PL-LIN S-Z3-1100-865-280 4052899347007 6.82 PL-CORE-Z5-3000-930 4052899322745 6.09 PL-LIN S-Z3-2000-830-280 4052899347021 6.82 PL-CORE-Z5-3000-930 4052899322806 6.09 PL-LIN S-Z3-2000-840-280 4052899347045 6.82 PL-CORE-Z5-5000-827 4052899322806 6.09 PL-LIN S-Z3-2000-840-560 4052899347069 6.82 PL-CORE-Z5-5000-830 4052899322868 6.09 PL-LIN S-Z3-2200-830-560 4052899347106 6.82 PL-CORE-Z5-5000-835 4052899322905 6.09 PL-LIN S-Z3-2200-865-560 4052899347106 6.82 PL-CORE-Z5-5000-840 4052899329905 6.09 PL-LIN S-Z3-2400-865-560 4052899347140 6.82
PL-CORE-Z5-3000-827 4052899322660 6.09 PL-LIN S-Z3 550-840 140 405289957138 6.82 PL-CORE-Z5-3000-830 4052899322684 6.09 PL-LIN S-Z3 5100-830 4052899347007 6.82 PL-CORE-Z5-3000-840 4052899322776 6.09 PL-LIN S-Z3-1100-830-280 4052899347007 6.82 PL-CORE-Z5-3000-840 4052899322745 6.09 PL-LIN S-Z3-2000-830-280 4052899347021 6.82 PL-CORE-Z5-3000-930 4052899322783 6.09 PL-LIN S-Z3-2000-840-280 4052899347021 6.82 PL-CORE-Z5-4500-930 4052899322806 6.09 PL-LIN S-Z3-2000-840-280 4052899347069 6.82 PL-CORE-Z5-5000-827 4052899322844 6.09 PL-LIN S-Z3-2000-805-560 4052899347063 6.82 PL-CORE-Z5-5000-830 4052899322868 6.09 PL-LIN S-Z3-2200-805-560 4052899347106 6.82 PL-CORE-Z5-5000-840 4052899322905 6.09 PL-LIN S-Z3-2200-805-560 4052899347140 6.82 PL-CP-Z3-2500 740 405289929945 6.111 PL-LIN S-Z3-4000-805-560 4052899347142 6.82
PL-CORE-Z5-3000-830 4052899322684 6.09 PL-LIN S-Z3-1100-830-280 4052899346963 6.82 PL-CORE-Z5-3000-835 4052899322707 6.09 PL-LIN S-Z3-1100-865-280 4052899347007 6.82 PL-CORE-Z5-3000-840 4052899322745 6.09 PL-LIN S-Z3-2000-830-280 4052899347021 6.82 PL-CORE-Z5-3000-930 4052899322783 6.09 PL-LIN S-Z3-2000-840-280 4052899347045 6.82 PL-CORE-Z5-4500-930 4052899322806 6.09 PL-LIN S-Z3-2000-865-280 4052899347069 6.82 PL-CORE-Z5-5000-827 4052899322844 6.09 PL-LIN S-Z3-2200-805-560 4052899347083 6.82 PL-CORE-Z5-5000-830 4052899322886 6.09 PL-LIN S-Z3-2200-805-560 4052899347106 6.82 PL-CORE-Z5-5000-830 4052899322882 6.09 PL-LIN S-Z3-2200-805-560 4052899347106 6.82 PL-CORE-Z5-5000-835 4052899322882 6.09 PL-LIN S-Z3-2000-830-560 4052899347146 6.82 PL-CP-Z3-2500 740 405289932914 6.111 PL-LIN S-Z3-4000-805-560 4052899347168 6.82 <t< td=""></t<>
PL-CORE-Z5-3000-835 4052899322707 6.09 PL-LIN S-Z3-1100-865-280 4052899347007 6.82 PL-CORE-Z5-3000-840 4052899322745 6.09 PL-LIN S-Z3-2000-830-280 4052899347021 6.82 PL-CORE-Z5-3000-930 4052899322783 6.09 PL-LIN S-Z3-2000-840-280 4052899347045 6.82 PL-CORE-Z5-4500-930 4052899322806 6.09 PL-LIN S-Z3-2000-865-280 4052899347069 6.82 PL-CORE-Z5-5000-827 4052899322844 6.09 PL-LIN S-Z3-2200-830-560 4052899347083 6.82 PL-CORE-Z5-5000-830 4052899322884 6.09 PL-LIN S-Z3-2200-840-560 4052899347106 6.82 PL-CORE-Z5-5000-835 4052899322882 6.09 PL-LIN S-Z3-2200-865-560 4052899347106 6.82 PL-CORE-Z5-5000-840 4052899329916 6.09 PL-LIN S-Z3-4000-830-560 4052899347144 6.82 PL-CP-Z3-2500 740 4052899299412 6.111 PL-LIN S-Z3-4000-840-560 4052899347168 6.82 PL-CP-Z3-4000 730 4052899299450 6.111 PL-LIN S-Z3-4000-80-560 4052899347182 6.82 <tr< td=""></tr<>
PL-CORE-Z5-3000-840 4052899322745 6.09 PL-LIN S-Z3-2000-830-280 4052899347021 6.82 PL-CORE-Z5-3000-930 4052899322783 6.09 PL-LIN S-Z3-2000-840-280 4052899347045 6.82 PL-CORE-Z5-4500-930 4052899322806 6.09 PL-LIN S-Z3-2000-865-280 4052899347069 6.82 PL-CORE-Z5-5000-827 4052899322844 6.09 PL-LIN S-Z3-2200-830-560 4052899347083 6.82 PL-CORE-Z5-5000-830 4052899322882 6.09 PL-LIN S-Z3-2200-840-560 4052899347106 6.82 PL-CORE-Z5-5000-835 4052899322882 6.09 PL-LIN S-Z3-2200-865-560 4052899347120 6.82 PL-CORE-Z5-5000-840 4052899329345 6.11 PL-LIN S-Z3-4000-830-560 4052899347144 6.82 PL-CP-Z3-2600 740 4052899299412 6.111 PL-LIN S-Z3-4000-840-560 4052899347168 6.82 PL-CP-Z3-4000 730 4052899299436 6.111 PL-LIN S-Z3-4000-865-560 4052899347182 6.82 PL-CP-Z3-4000 740 4052899299450 6.111 PL-LIN S-Z3-3000-830-1400 405289932515 6.82
PL-CORE-Z5-3000-930 4052899322783 6.09 PL-LIN S-Z3-2000-840-280 4052899347045 6.82 PL-CORE-Z5-4500-930 4052899322806 6.09 PL-LIN S-Z3-2000-865-280 4052899347069 6.82 PL-CORE-Z5-5000-827 4052899322844 6.09 PL-LIN S-Z3-2200-830-560 4052899347083 6.82 PL-CORE-Z5-5000-830 4052899322882 6.09 PL-LIN S-Z3-2200-840-560 4052899347106 6.82 PL-CORE-Z5-5000-835 4052899322882 6.09 PL-LIN S-Z3-2200-840-560 4052899347120 6.82 PL-CORE-Z5-5000-840 40528993292905 6.09 PL-LIN S-Z3-4000-830-560 4052899347140 6.82 PL-CP-Z3-2500 740 40528993299412 6.111 PL-LIN S-Z3-4000-840-560 4052899347148 6.82 PL-CP-Z3-4000 730 4052899299436 6.111 PL-LIN S-Z3-4000-865-560 4052899347182 6.82 PL-CP-Z3-4000 740 4052899299450 6.111 PL-LIN S-Z3-8000-830-1400 4052899952515 6.82
PL-CORE-Z5-4500-930 4052899322806 6.09 PL-LIN S-Z3-2000-865-280 4052899347069 6.82 PL-CORE-Z5-5000-827 4052899322844 6.09 PL-LIN S-Z3-2200-830-560 4052899347083 6.82 PL-CORE-Z5-5000-830 4052899322868 6.09 PL-LIN S-Z3-2200-840-560 4052899347106 6.82 PL-CORE-Z5-5000-835 4052899322805 6.09 PL-LIN S-Z3-2200-865-560 4052899347120 6.82 PL-COP-Z3-5000-840 4052899322905 6.09 PL-LIN S-Z3-2400-830-560 4052899347144 6.82 PL-CP-Z3-2500 740 4052899299412 6.111 PL-LIN S-Z3-4000-840-560 4052899347168 6.82 PL-CP-Z3-4000 730 405289929945 6.111 PL-LIN S-Z3-4000-865-560 4052899347182 6.82 PL-CP-Z3-4000 740 405289929945 6.111 PL-LIN S-Z3-8000-830-1400 4052899952515 6.82
PL-CORE-Z5-5000-827 4052899322844 6.09 PL-LIN S-Z3-2200-830-560 4052899347083 6.82 PL-CORE-Z5-5000-830 4052899322868 6.09 PL-LIN S-Z3-2200-840-560 4052899347106 6.82 PL-CORE-Z5-5000-835 4052899322882 6.09 PL-LIN S-Z3-2200-865-560 4052899347120 6.82 PL-CP-25-000-840 4052899322905 6.09 PL-LIN S-Z3-4000-830-560 4052899347144 6.82 PL-CP-Z3-2500 740 4052899299412 6.111 PL-LIN S-Z3-4000-840-560 4052899347148 6.82 PL-CP-Z3-4000 730 4052899299456 6.111 PL-LIN S-Z3-4000-865-560 4052899347182 6.82 PL-CP-Z3-4000 740 4052899299450 6.111 PL-LIN S-Z3-8000-830-1400 405289952515 6.82
PL-C0RE-Z5-5000-830 4052899322868 6.09 PL-LIN S-Z3-2200-840-560 4052899347106 6.82 PL-C0RE-Z5-5000-835 4052899322882 6.09 PL-LIN S-Z3-2200-865-560 4052899347120 6.82 PL-C0RE-Z5-5000-840 4052899322905 6.09 PL-LIN S-Z3-4000-830-560 4052899347144 6.82 PL-CP-Z3-2500 740 4052899299412 6.111 PL-LIN S-Z3-4000-840-560 4052899347168 6.82 PL-CP-Z3-4000 730 4052899299436 6.111 PL-LIN S-Z3-4000-865-560 4052899347182 6.82 PL-CP-Z3-4000 740 4052899299450 6.111 PL-LIN S-Z3-8000-830-1400 4052899952515 6.82
PL-CORE-Z5-5000-835 4052899322882 6.09 PL-LIN S-Z3-2200-865-560 4052899347120 6.82 PL-CORE-Z5-5000-840 4052899322905 6.09 PL-LIN S-Z3-2400-830-560 4052899347144 6.82 PL-CP-Z3-2500 740 4052899299412 6.111 PL-LIN S-Z3-4000-840-560 4052899347168 6.82 PL-CP-Z3-4000 730 4052899299436 6.111 PL-LIN S-Z3-4000-865-560 4052899347182 6.82 PL-CP-Z3-4000 740 4052899299450 6.111 PL-LIN S-Z3-8000-830-1400 4052899952515 6.82
PL-C0RE-Z5-5000-840 4052899322905 6.09 PL-LIN S-Z3-4000-830-560 4052899347144 6.82 PL-CP-Z3-2500 740 4052899299412 6.111 PL-LIN S-Z3-4000-840-560 4052899347168 6.82 PL-CP-Z3-4000 730 4052899299436 6.111 PL-LIN S-Z3-4000-865-560 4052899347182 6.82 PL-CP-Z3-4000 740 4052899299450 6.111 PL-LIN S-Z3-8000-830-1400 4052899952515 6.82
PL-CP-Z3-2500 740 4052899299412 6.111 PL-LIN S-Z3-4000-840-560 4052899347168 6.82 PL-CP-Z3-4000 730 4052899299436 6.111 PL-LIN S-Z3-4000-865-560 4052899347182 6.82 PL-CP-Z3-4000 740 4052899299450 6.111 PL-LIN S-Z3-8000-830-1400 4052899952515 6.82
PL-CP-Z3-4000 730 4052899299436 6.111 PL-LIN S-Z3-4000-865-560 4052899347182 6.82 PL-CP-Z3-4000 740 4052899299450 6.111 PL-LIN S-Z3-8000-830-1400 4052899952515 6.82
PL-CP-Z3-4000 740 4052899299450 6.111 PL-LIN S-Z3-8000-830-1400 4052899952515 6.82
PL-CP-Z3-6000 730 4052899299474 6.111 PL-LIN S-Z3-8000-840-1400 4052899952522 6.82
PL-CP-Z3-6000 740 4052899299498 6.111 PL-LIN V-Z3 1100-830-280 4052899952607 6.78
PL-CP-Z3-8000 730 4052899299535 6.111 PL-LINV-Z3 1100-840-280 4052899952614 6.78
PL-CP-Z3-8000 740 4052899299559 6.111 PL-LINV-Z3 1100-865-280 4052899952621 6.78
PL-CP-Z3-8000 840 4052899299573 6.111 PL-LINV-Z3 1300-830-560 4052899952638 6.78
PL-CUBE-1100-830-G3 4052899338562 6.13 PL-LIN V-Z3 1300-840-560 4052899952645 6.78
PL-CUBE-1100-840-G3 4052899338586 6.13 PL-LIN V-Z3 1300-865-560 4052899952652 6.78
PL-CUBE-2000-830-G3 4052899338609 6.13 PL-LIN V-Z3 2200-830-560 4052899952669 6.78
PL-CUBE-2000-840-G3 4052899338623 6.13 PL-LIN V-Z3 2200-840-560 4052899952676 6.78
PL-CUBE-3000-830-G3 4052899338647 6.13 PL-LIN V-Z3 2200-865-560 4052899952683 6.78
PL-CUBE-3000-840-G3 4052899338661 6.13 PL-LIN V-Z3 650-830-280 4052899952577 6.78
PL-CUBE-AC-1100-830-G3 DALI 4052899318106 6.11 PL-LIN V-Z3 650-840-280 4052899952584 6.78
PL-CUBE-AC-1100-840-G3 DALI 4052899318199 6.11 PL-LIN V-Z3 650-865-280 4052899952591 6.78
PL-CUBE-AC-2000-830-G3 DALI 4052899318069 6.11 PL-SKY-HP 740 L 100x100 4052899328174 6.112
PL-CUBE-AC-2000-840-G3 DALI 4052899318083 6.11 PL-SKY-HP 740 L 100x60 4052899328198 6.112
PL-CUBE-AC-3000-830-G3 DALI 4052899318120 6.11 PL-SKY-HP 740 L 150x80 T40C 4052899328112 6.112
PL-CUBE-AC-3000-840-G3 DALI 4052899318151 6.11 PL-SKY-HP 740 L 150x80 T40S 4052899328136 6.112

Product name	GTIN (EAN)	Page	Product name	GTIN (EAN)	Page
PL-SKY-HP 740 L 60x60	4052899328150	6.112	PTi 35/220240 S MINI	4008321955906	16.49
PL-SKY-HP 840 L 150x80 T40S	4052899328419	6.112	PTi 50/220240 I	4008321955869	16.50
PL-SKY-LP 740 L 100x100	4052899328372	6.112	PTi 50/220240 S	4008321955852	16.49
PL-SKY-LP 740 L 100x60	4052899328396	6.112	PTi 70/220240 I	4008321099501	16.50
PL-SKY-LP 740 L 150x80 T40C	4052899328310	6.112	PTi 70/220240 S	4008321049629	16.49
PL-SKY-LP 740 L 150x80 T40S	4052899328334	6.112	PTo 100/220240 3DIM	4008321956361	16.48
PL-SKY-LP 740 L 60x60	4052899328358	6.112	PTo 150/220240 3DIM	4008321956385	16.48
PLANTASTAR 1000 W	4008321530356	10.41	PTo 250/220240 3DIM	4008321863669	16.48
PLANTASTAR 1000 W PLUS	4052899351998	10.41	PTo 35/220240	4008321956323	16.48
PLANTASTAR 250 W E40	4008321240620	10.40	PTo 50/220240 3DIM	4008321956347	16.48
PLANTASTAR 400 W E40	4050300620084	10.40	PTo 70/220240 3DIM	4008321959355	16.48
PLANTASTAR 600 W 230 V E40	4050300620107	10.40	QT 1X18 DIM	4008321645647	16.22
PLANTASTAR 600 W 400 V E40	4008321284303	10.40	QT 1X36 DIM	4008321645623	16.22
PLFZ1-LIN-2200-840-2FT-DC	4052899946002	6.85	QT 1X58 DIM	4008321645609	16.22
PLFZ1-LIN-3300-840-3FT-DC	4052899946019	6.85	QT 2X18 DIM	4008321645852	16.22
PLFZ1-LIN-4400-840-4FT-DC	4052899946026	6.85	QT 2X36 DIM	4008321645838	16.22
PLFZ1-LIN-5500-840-5FT-DC	4052899952539	6.85	QT 2X58 DIM	4008321645814	16.22
PLG2-AR-2250-830-495x245-DC	4052899304055	6.90	QT-EC0 1X1821 S	4050300794907	16.44
PLG2-AR-2250-840-495x245-DC	4052899304086	6.90	QT-EC0 1X1824 L	4050300660417	16.44
PLG2-BAR-1100-830-280x55-DC	4052899303935	6.91	QT-EC0 1X1824 S	4050300638560	16.44
PLG2-BAR-1100-840-280x55-DC	4052899303959	6.91	QT-ECO 1X26 S	4008321065971	16.45
PLG2-BAR-1100-865-280x55-DC	4052899303973	6.91	QT-ECO 1X416 L	4050300660370	16.44
PLG2-BAR-2200-830-560x55-DC	4052899303997	6.91	QT-EC0 1X416 S	4050300638584	16.44
PLG2-BAR-2200-840-560x55-DC	4052899304017	6.91	QT-EC0 2X511 S	4050300821504	16.45
PLG2-BAR-2200-865-560x55-DC	4052899304031	6.91	QT-FIT 5/8 1X1839	4008321873927	16.34
PLSZ2-LIN-1100-930-280	4052899951198	6.84	QT-FIT 5/8 1X5458	4008321873828	16.34
PLSZ2-LIN-1100-940-280	4052899951204	6.84	QT-FIT 5/8 2X1839	4008321873903	16.34
PLSZ2-LIN-1100-950-280	4052899951211	6.84	QT-FIT 5/8 2X5458	4008321873842	16.34
PLVZ2-LIN 1100-830-280	4052899935624	6.80	QT-FIT5 1X1435	4008321971234	16.32
PLVZ2-LIN 1100-840-280	4052899935631	6.80	QT-FIT5 1X49	4008321832139	16.32
PLVZ2-LIN 1100-865-280	4052899935648	6.80	QT-FIT5 2X1435	4008321971258	16.32
PLVZ2-LIN 1300-830-560	4052899935655	6.80	QT-FIT5 2X49	4008321832153	16.32
PLVZ2-LIN 1300-840-560	4052899935662	6.80	QT-FIT5 3X14,4X14	4008321971210	16.32
PLVZ2-LIN 1300-865-560	4052899935679	6.80	QT-FIT8 1X18	4008321294180	16.36
PLVZ2-LIN 2200-830-560	4052899935686	6.80	QT-FIT8 1X36	4008321294203	16.36
PLVZ2-LIN 2200-840-560	4052899935693	6.80	QT-FIT8 1X5870	4008321294227	16.36
PLVZ2-LIN 2200-865-560	4052899935709	6.80	QT-FIT8 2X18	4008321294241	16.36
PLVZ2-LIN 650-830-280	4052899935594	6.80	QT-FIT8 2X36	4008321294265	16.36
PLVZ2-LIN 650-840-280	4052899935600	6.80	QT-FIT8 2X58	4008321294289	16.36
PLVZ2-LIN 650-865-280	4052899935617	6.80	QT-FIT8 2X5870	4052899151932	16.36
Power Supply PS 30	4008321555311	8.96	QT-FIT8 3X18,4X18	4008321294302	16.36
PREVALED LY DIFFUSER 1150	4052899130357	6.88	QT-FIT8 3X36	4008321512055	16.36
PREVALED LY DIFFUSER 1450	4052899130371	6.88	QT-FQ 2X80	4050300825564	16.29
PREVALED LY DIFFUSER 560	4052899130319	6.88	QT-M 2X2642 S QTi 1X14/24 DIM	4008321110022 4050300870922	16.42
PREVALED LV DIFFUSER 600	4052899130333	6.88			16.16
PT-FIT 35/220240 I	4008321377661	16.52	QTi 1X14/24/21/39 GII	4008321383334	16.23
PT-FIT 35/220240 S PT-FIT 50/220240 I	4008321386625 4008321648679	16.51 16.52	QTi 1X21/39 DIM QTi 1X28/54 DIM	4050300870564 4050300870588	16.16
PT-FIT 50/220240 I	4008321648693	16.51	QTi 1X28/54/35/49 GII	4008321383358	16.23
PT-FIT 70/220240 I	4008321377685	16.52	QTi 1X35/49/80 DIM	4050300870540	16.16
PT-FIT 70/220240 S	4008321377083	16.51	QTi 1X35/49/80 GII	4008321383372	16.24
PTg 1000/400	4052899070912	16.53	QTi 2X14/24 DIM	4050300870946	16.17
PTi 100/220240 I	4008321926654	16.50	QTi 2X14/24/21/39 GII	4008321383396	16.17
PTi 100/220240 S	4008321926630	16.49	QTi 2X21/39	4050300870694	16.17
PTi 150/220240 I	4008321920030	16.50	QTi 2X28/54 DIM	4050300870717	16.17
PTi 150/220240 S	4008321913333	16.49	QTi 2X28/54/35/49 GII	4008321383419	16.25
PTi 20/220240 I	4008321404763	16.50	QTi 2X35/49 DIM	4050300870670	16.17
PTi 20/220240 S	4008321353290	16.49	QTi 2X35/49/80 DIM	4050300870984	16.17
PTi 35/220240 I	4008321099488	16.50	QTi 2X35/49/80 GII	4008321658951	16.25
PTi 35/220240 S	4008321073112	16.49	QTi 3X14/24 DIM	4008321069719	16.17



Product name	GTIN (EAN)	Page	Product name	GTIN (EAN)	Page
QTi 3X18 DIM	4008321069931	16.19	SIG 1230	4050300832203	14.12
QTi 4X18 DIM	4008321070012	16.19	SIG 1238	4008321904003	14.05
QTi DALI 1X14/24 DIM	4050300870380	16.08	SIG 1238 LL	4008321037701	14.06
QTi DALI 1X18 DIM	4050300870403	16.12	SIG 1260	4050300832036	14.11
QTi DALI 1X21/39 DIM	4050300870366	16.08	SIG 1462	4050300832326	14.07
QTi DALI 1X28/54 DIM	4050300870809	16.08	SIG 1463	4050300832302	14.08
QTi DALI 1X35/49/80 DIM	4050300870342	16.08	SIG 1470	4050300832289	14.07
QTi DALI 1X36 DIM	4050300870427	16.12	SIG 1534	4050300984339	14.10
QTi DALI 1X58 DIM	4050300870823	16.12	SIG 1534 LL	4008321044396	14.11
QTi DALI 2X14/24 DIM	4050300870861	16.09	SIG 1541 LL	4008321044327	14.10
QTi DALI 2X18 DIM	4050300870526	16.12	SIG 1543	4008321044365	14.09
QTi DALI 2X21/39 DIM	4050300870489	16.09	SIG 1543 LL	4008321044389	14.10
QTi DALI 2X28/54 DIM	4050300870502	16.09	SIG 1546 LL	4008321044358	14.10
QTi DALI 2X35/49 DIM	4050300870465	16.09	SIG 1810	4050300832142	14.12
QTi DALI 2X35/49/80 DIM	4050300870441	16.09	SIG 1820	4050300832234	14.12
QTi DALI 2X36 DIM	4050300870885	16.12	SIG 2460	4050300831756	14.12
QTi DALI 2X58 DIM	4050300870847	16.12	SIG 3015	4050300832111	14.12
QTi DALI 3X14/24 DIM	4008321069955	16.09	SIG 62165	4008321037718	14.03
QTi DALI 3X14/24 DIM	4008321069979	16.12	SIG 64002	4050300246505	14.04
QTi DALI 4X14/24 DIM	4008321070036	16.09	SIG 64002/B	4050300240503	14.04
QTi DALI 4X18 DIM	4008321070050	16.12	SIG 64004	4050300324502	14.04
QTi DALI-T/E 1x1857 DIM	4008321070030	16.14	SIG 64005	4050300243223	14.04
QTi DALI-T/E 2X1842 DIM	4008321060822	16.14	SIG 64012/1	4008321033260	14.04
QTI-T/E 1x18-57 DIM	4008321060822	16.14	SIG 64014	4050300222509	14.03
QTi-T/E 1X18-57 DIM QTi-T/E 2X18-42 DIM	4008321060860	16.20	SIG 64015	4050300222509	14.03
QTP-D/E 1X1013	4008321060846	16.20	SIG 64016	4050300217543	14.03
QTP-D/E 2X1013	4008321181572	16.46	SIG 64032	4008321037725	14.03
QTP-D/E 2X1013 QTP-DL 1X1824	4008321181596	16.46	SIG 64032 SIG 64033	4008321037725	14.02
	4008321117861				
QTP-DL 1X3640		16.39	SLC Gateway FOSM	4052899072305	8.80
QTP-DL 1X55 GII QTP-DL 2X1824	4008321390158 4008321117885	16.39	SLC Gateway FOSM	4052899072299 4052899072282	8.80
QTP-DL 2X1824 QTP-DL 2X3640	4008321117885	16.39	SLC Gateway GPRS SLC Gateway LAN		8.80
QTP-DL 2X3640 QTP-DL 2X55 GII				4052899072275	
QTP-DL 2X55 GII QTP-FC 1X55	4008321390172 4008321537041	16.39 16.41	SLC Luminaire Controller SLC Pole Controller	4052899906907 4052899930315	8.78 8.79
QTP-FG 1X55 QTP-M 1X2642		16.41	SPC.P OVEN FR 40 W 240 V E14	4052899930315	15.03
	4008321329134				15.03
QTP-M 2X2632	4008321329158	16.43	SPC.T CL 15 W 230 V E14	4050300066639	
QTP-OPTIMAL 1x1840	4008321873743	16.30	SPC.T CL 15 W 230 V E14	4050300310282	15.04
QTP-OPTIMAL 1X5458	4008321873729	16.30	SPC.T FR 15 W 230 V E14	4050300003085	15.04
QTP-OPTIMAL 2X1840	4008321873767	16.30	SPC.T FR 25 W 230 V E14	4050300323596	15.04
QTP-0PTIMAL 2X5458	4008321880253	16.31	SPC.T OVEN CL 15 W 230 V E14	4050300003108	15.03
QTP-T/E 1x18,2x18	4008321537065	16.46	Spot LED adjust 4.5W/3000K 230V IP20	4058075000124	2.05
QTP-T/E 1X2642,2X26	4008321537089	16.46	Spot LED adjust 6.5W/3000K 230V IP20	4058075000148	2.05
QTP5 1X1435	4008321329035	16.27	Spot LED adjust 8W/3000K 230V IP20	4058075000162	2.06
QTP5 1X49	4008321329370	16.27	Spot LED adjust 8W/4000K 230V IP20	4058075000186	2.06
QTP5 1X80	4008321329059	16.27	Spot-DK LED fix 7W/3000K 230V IP44	4058075000223	2.08
QTP5 2X1435	4008321329073	16.27	Spot-FP LED fix 7W/3000K 230V IP65	4058075000209	2.07
QTP5 2X49	4008321329431	16.27	ST 111 HT LONGLIFE	4050300854021	9.36
QTP5 3X14,4X14	4008321484598	16.27	ST 111 LONGLIFE	4050300270166	9.36
QTz8 1X18	4008321863263	16.38	ST 111 LONGLIFE	4050300854045	9.36
QTz8 1X36	4008321863287	16.38	ST 151 LONGLIFE	4050300012803	9.37
QTz8 2X18	4008321863300	16.38	ST 151 LONGLIFE	4050300854083	9.37
QTz8 2X36	4008321863324	16.38	ST 171 SAFETY DEOS	4050300422855	9.36
QTz8 3X18	4008321863348	16.38	ST 171 SAFETY DEOS	4050300854106	9.36
QTz8 4X18	4008321863362	16.38	ST 172 SAFETY DEOS	4050300854069	9.37
SENSOR KIT	4008321916662	8.102	ST 173 SAFETY DEOS	4050300854120	9.36
SIG 1206	4050300832869	14.11	ST5A-1.5m-25W-840-HF	4052899956674	5.08
SIG 1210	4050300832173	14.12	ST5A-1.5m-25W-865-HF	4052899956681	5.08
SIG 1220	4050300831596	14.11	ST5AU-1.5m-37W-840-HF	4052899956636	5.08
SIG 1227	4008321903990	14.05	ST5AU-1.5m-37W-865-HF	4052899956643	5.08
SIG 1227 LL	4008321037695	14.06	ST8A-0.6m-7.3W-830-EM	4052899956070	5.04

Product name	GTIN (EAN)	Page
ST8A-0.6m-7.3W-840-EM	4052899956087	5.04
ST8A-0.6m-7.3W-865-EM	4052899956094	5.04
ST8A-0.6m-8.7W-830-HF	4052899956254	5.05
ST8A-0.6m-8.7W-840-HF	4052899956261	5.05
ST8A-0.6m-8.7W-865-HF	4052899956278	5.05
ST8A-1.2m-14.5W-830-HF	4052899956315	5.05
ST8A-1.2m-14.5W-840-HF	4052899956322	5.05
ST8A-1.2m-14.5W-865-HF	4052899956339	5.05
ST8A-1.2m-14W-830-EM	4052899956131	5.04
ST8A-1.2m-14W-840-EM	4052899956148	5.04
ST8A-1.2m-14W-865-EM	4052899956155	5.04
ST8A-1.5m-20W-830-EM	4052899956193	5.04
ST8A-1.5m-20W-830-HF	4052899956377	5.05
ST8A-1.5m-20W-840-EM	4052899956209	5.04
ST8A-1.5m-20W-840-HF	4052899956384	5.05
ST8A-1.5m-20W-865-EM	4052899956216	5.04
ST8A-1.5m-20W-865-HF	4052899956391	5.05
ST8AU-1.2m-16W-840-C0N	4052899970557	5.09
ST8AU-1.2m-16W-840-EM	4052899956438	5.06
ST8AU-1.2m-16W-840-UN	4052899956513	5.07
ST8AU-1.2m-16W-865-C0N	4052899970564	5.09
ST8AU-1.2m-16W-865-EM	4052899956445	5.06
ST8AU-1.2m-16W-865-UN	4052899956520	5.07
ST8AU-1.5m-24W-840-C0N	4052899970571	5.09
ST8AU-1.5m-24W-840-EM	4052899956476	5.06
ST8AU-1.5m-24W-840-UN	4052899956551	5.07
ST8AU-1.5m-24W-865-C0N	4052899970588	5.09
ST8AU-1.5m-24W-865-EM	4052899956483	5.06
ST8AU-1.5m-24W-865-UN	4052899956568	5.07
ST8V-0.6m-8W-830-EM	4052899955677	5.02
ST8V-0.6m-8W-830-HF	4052899955899	5.03
ST8V-0.6m-8W-840-EM	4052899955691	5.02
ST8V-0.6m-8W-840-HF	4052899955905	5.03
ST8V-0.6m-8W-865-EM	4052899955714	5.02
ST8V-0.6m-8W-865-HF	4052899955912	5.03
ST8V-1.2m-17W-830-EM	4052899955738	5.02
ST8V-1.2m-17W-830-HF	4052899955950	5.03
ST8V-1.2m-17W-840-EM	4052899955752	5.02
ST8V-1.2m-17W-840-HF	4052899955967	5.03
ST8V-1.2m-17W-865-EM	4052899955776	5.02
ST8V-1.2m-17W-865-HF	4052899955974	5.03
ST8V-1.5m-20W-830-EM	4052899955790	5.02
ST8V-1.5m-20W-830-HF	4052899956018	5.03
ST8V-1.5m-20W-840-EM	4052899955806	5.02
ST8V-1.5m-20W-840-HF	4052899956025	5.03
ST8V-1.5m-20W-865-EM	4052899955813	5.02
ST8V-1.5m-20W-865-HF Surface-C LED 350 18W/3000K IP44	4052899956032 4058075000742	5.03 2.13
Surface-C LED 350 18W/4000K IP44	4058075000742	
Surface-C LED 400 24W/3000K IP44		2.13
	4058075000780	2.13
Surface-C LED 400 24W/3000K Sensor IP44 Surface-C LED 400 24W/4000K IP44	4058075000827 4058075000803	2.13
Surface-C LED 400 24W/4000K IP44 Surface-C LED 400 24W/4000K Sensor IP44	4058075000803	2.13
TOUCH DIM LS LI	4008321023087	8.21
TOUCH DIM LS/PD LI	4008321023067	8.22
TOUCH DIM RC	4008321023023	8.20
TOUCH DIM RMC	4008321031938	8.19
TOUCH DIM WCU	4008321183033	8.18
User Remote	4008321032737	8.48
VF-TR1000	4008321867636	6.62
	. 30002 . 007 000	0.02

Product name	GTIN (EAN)	Page
VF1500-G1-827-05	4052899316546	6.52
VF1500-G1-830-05	4052899316560	6.52
VF1500-G1-840-05	4052899316584	6.52
VF1500-G1-865-05	4052899316607	6.52
VF600-G2-827-06	4052899316706	6.54
VF600-G2-830-06	4052899316720	6.54
VF600-G2-840-06	4052899316744	6.54
VF600-G2-865-06	4052899316768	6.54
VF900-G2-827-05	4052899316379	6.53
VF900-G2-830-05	4052899316409	6.53
VF900-G2-840-05	4052899316423	6.53
VF900-G2-865-05	4052899316447	6.53
VFEG1-FLX-300-827	4052899085176	6.55
VFEG1-FLX-300-830	4052899085275	6.55
VFEG1-FLX-300-865	4052899085350	6.55
VFEPG1-FLX-300-830	4052899084971	6.59
VFEPG1-FLX-300-860	4052899085077	6.59
VFP1300-G1-827-05	4052899316621	6.56
VFP1300-G1-830-05	4052899316645	6.56
VFP1300-G1-840-05	4052899316669	6.56
VFP1300-G1-865-05	4052899316683	6.56
VFP600-G2-827-06	4052899316782	6.58
VFP600-G2-830-06	4052899316829	6.58
VFP600-G2-840-06	4052899316805	6.58
VFP600-G2-865-06	4052899316843	6.58
VFP900-G2-827-05	4052899316461	6.57
VFP900-G2-830-05	4052899316485	6.57
VFP900-G2-840-05	4052899316508	6.57
VFP900-G2-865-05	4052899316522	6.57
VI-TR1000	4008321893789	6.62
Vintage 1906 Halogen Globe	4052899971332	3.03
Vintage 1906 Halogen Oval	4052899971370	3.03
Vintage 1906 Halogen Tubular	4052899971356	3.03
Vintage 1906 LED DIM Edison 54 FIL Gold	4052899972360	3.04
Vintage 1906 LED DIM Globe 54 FIL Gold	4052899972698	3.04
Vintage 1906 LED Edison 35 FIL Gold	4052899962095	3.04
Vintage 1906 LED Globe 35 FIL Gold	4052899962071	3.04
Vintage 1906 PenduLum PRO Black	4058075800649	3.05
Vintage 1906 PenduLum PRO Gold	4058075800663	3.05
VISION	4008321957047	8.09
Y-CONNECTOR	4050300803135	8.97
Y-CONNECTOR SCREW	4008321916686	8.98

ILCOS	Product name	Page
DR-14/830-G13-26/1200	ST8A-1.2m-14W-830-EM	5.04
DR-14/840-G13-26/1200	ST8A-1.2m-14W-840-EM	5.04
DR-14/865-G13-26/1200	ST8A-1.2m-14W-865-EM	5.04
DR-16/840-G13-26/1200	ST8AU-1.2m-16W-840-EM	5.06
DR-16/865-G13-26/1200	ST8AU-1.2m-16W-865-EM	5.06
DR-17/830-G13-26/1200	ST8V-1.2m-17W-830-EM	5.02
DR-17/840-G13-26/1200	ST8V-1.2m-17W-840-EM	5.02
DR-17/865-G13-26/1200	ST8V-1.2m-17W-865-EM	5.02
DR-20/830-G13-26/1500	ST8V-1.5m-20W-830-EM	5.02
DR-20/830-G13-26/1500	ST8A-1.5m-20W-830-EM	5.04
DR-20/840-G13-26/1500	ST8V-1.5m-20W-840-EM	5.02
DR-20/840-G13-26/1500	ST8A-1.5m-20W-840-EM	5.04
DR-20/865-G13-26/1500	ST8V-1.5m-20W-865-EM	5.02
DR-20/865-G13-26/1500 DR-24/840-G13-26/1500	ST8A-1.5m-20W-865-EM ST8AU-1.5m-24W-840-EM	5.04
DR-24/865-G13-26/1500	ST8AU-1.5m-24W-865-EM	5.06
DR-7,3/830-G13-26/600	ST8A-0.6m-7.3W-830-EM	5.04
DR-7,3/840-G13-26/600	ST8A-0.6m-7.3W-840-EM	5.04
DR-7,3/865-G13-26/600	ST8A-0.6m-7.3W-865-EM	5.04
DR-8/830-G13-26/600	ST8V-0.6m-8W-830-EM	5.02
DR-8/840-G13-26/600	ST8V-0.6m-8W-840-EM	5.02
DR-8/865-G13-26/600	ST8V-0.6m-8W-865-EM	5.02
DRAA/C-12/827-230-E27-67	PARATHOM RETROFIT CL A 100 12W/827 E27 FIL	4.26
DRAA/C-14,5/827-230-E27-60	PARATHOM ADV CL A 100 14,5W/827 E27 FR	4.19
DRAA/C-17/827-230-E27-66	PARATHOM ADV CL A 150 21W/827 E27 FR	4.19
DRAA/C-2/827-230-E27-64	PARATHOM RETROFIT ST64 25 2W/827 E27 FIL	4.34
DRAA/C-20/827-230-E27-67	PARATHOM CL A 150 20W/827 E27 FR	4.18
DRAA/C-4,5/827-230-E27-60	PARATHOM RETROFIT ADV CL A 40 4,5W/827 E27 FIL	4.27
DRAA/C-4/827-230-E27-60	PARATHOM RETROFIT CL A 40 4W/827 E27 FIL	4.26
DRAA/C-5/827-230-E27-60	PARATHOM CL A 40 5W/827 E27 CL	4.18
DRAA/C-6/827-230-E27-60	PARATHOM ADV CL A 40 6W/827 E27 CL	4.19
DRAA/C-6/827-230-E27-60	PARATHOM RETROFIT CL A 60 6W/827 E27 FIL	4.26
DRAA/C-7/827-230-E27-60	PARATHOM RETROFIT ADV CL A 60 7W/827 E27 FIL	4.27
DRAA/C-8/827-230-E27-60	PARATHOM CL A 60 8W/827 E27 FR	4.18
DRAA/C-8/827-230-E27-60	PARATHOM CL A 60 8W/827 E27 CL	4.18
DRAA/C-8/827-230-E27-60	PARATHOM RETROFIT CL A 75 8W/827 E27 FIL	4.26
DRAA/C-9/827-230-E27-60	PARATHOM ADV CL A 60 9W/827 E27 CL	4.19
DRAA/F-10/827-230-E27-60	PARATHOM ADV CL A 75 10W/827 E27 FR	4.19
DRAA/F-5/827-230-E27-60	PARATHOM CL A 40 5W/827 E27 FR	4.18
DRAA/F-5/827-230-E27-60	PARATHOM Retrofit CL A 40 5W/827 E27 GL FR	4.36
DRAA/F-5/827-230-E27-60	PARATHOM Retrofit ADV CL A 40 5W/827 E27 GL FR	4.37
DRAA/F-5/840-230-E27-60	PARATHOM CL A 40 5W/840 E27 FR	4.18
DRAA/F-6,5/827-230-E27-60	PARATHOM Retrofit CL A 60 6,5W/827 E27 GL FR	4.36

ILCOS	Product name	Page
DRAA/F-6,5/827-230-E27-60	PARATHOM Retrofit ADV CL A 60 7W/827 E27 GL FR	4.37
DRAA/F-6,6/827-230-E27-60	PARATHOM ADV Daylight Sen- sor CL A 40 5W/827 E27	4.47
DRAA/F-6/827-230-E27-60	PARATHOM ADV CL A 40 6W/827 E27 FR	4.19
DRAA/F-8/827-230-E27-60	PARATHOM ADV GLOWdim CL A 60 10W/827 E27	4.42
DRAA/F-8/840-230-E27-60	PARATHOM CL A 60 8W/840 E27 FR	4.18
DRAA/F-9,3/827-230-E27-60	PARATHOM ADV Daylight Sensor CL A 60 9,5W/827 E27	4.47
DRAA/F-9/827-230-E27-60	PARATHOM CL A 75 9W/827 E27 FR	4.18
DRAA/F-9/827-230-E27-60	PARATHOM ADV CL A 60 9W/827 E27 FR	4.19
DRAA/F-9/840-230-E27-60	PARATHOM CL A 75 9W/840 E27 FR	4.18
DRAA/F-9/840-230-E27-60	PARATHOM ADV CL A 60 9W/840 E27 FR	4.19
DRAG/F-9/827-230-E27-124	PARATHOM GLOBE 60 9W/827 E27 FR	4.24
DRAP/C-2,1/827-230-E14-45	PARATHOM RETROFIT CL P 25 2,1W/827 E14 FIL	4.32
DRAP/C-2/827-230-E27-45	PARATHOM RETROFIT CL P 25 2W/827 E27 FIL	4.32
DRAP/C-3,3/827-230-E14-45	PARATHOM CL P 25 3,3W/827 E14 CL	4.22
DRAP/C-4,5/827-230-E14-45	PARATHOM RETROFIT ADV CL P 40 4,5W/827 E14 FIL	4.33
DRAP/C-4/827-230-E14-45	PARATHOM RETROFIT CL P 40 4W/827 E14 FIL	4.32
DRAP/C-6/827-230-E14-45	PARATHOM ADV CL P 40 6W/827 E14 CL	4.23
DRAP/F-3,2/827-230-E14-45	PARATHOM ADV CL P 25 3,2W/827 E14 FR	4.23
DRAP/F-3,2/827-230-E27-45	PARATHOM ADV CL P 25 3,2W/827 E27 FR	4.23
DRAP/F-3/827-230-E14-45	PARATHOM Retrofit CL P 25 2,1W/827 E14 GL FR	4.40
DRAP/F-5,7/827-230-E14-45	PARATHOM CL P 40 5,7W/827 E14 FR	4.22
DRAP/F-5/827-230-E14-45	PARATHOM Retrofit CL P 40 4W/827 E14 GL FR	4.40
DRAP/F-5/827-230-E14-45	PARATHOM Retrofit ADV CL P 40 5W/827 E14 GL FR	4.41
DRAP/F-5/827-230-E27-45	PARATHOM Retrofit CL P 40 4W/827 E27 GL FR	4.40
DRAP/F-6/827-230-E14-43	PARATHOM ADV GLOWdim CL P 40 6,5W/827 E14	4.44
DRAP/F-6/827-230-E14-45	PARATHOM ADV CL P 40 6W/827 E14 FR	4.23
DRAP/F-6/827-230-E27-45	PARATHOM ADV CL P 40 6W/827 E27 FR	4.23
DRAT-18/840-230-E27-70	PARATHOM HQL LED 2000LM 18W/840 E27	4.54
DRAT-24/840-230-E27-70	PARATHOM HQL LED 2500LM 24W/840 E27	4.54
DRAT-27/840-230-E27-93	PARATHOM HQL LED 3000LM 27W/840 E27	4.54
DRAT-36/840-230-E27-93	PARATHOM HQL LED 4000LM 36W/840 E27	4.54
DRAT-54/840-230-E27-93	PARATHOM HQL LED 6000LM 54W/840 E27	4.54
DRBB/C-2,1/827-230-E14-35	PARATHOM RETROFIT CL B 25 2,1W/827 E14 FIL	4.28

ILCOS	Product name	Page	ILCOS
DRBB/C-3,3/827-230-E14-35	PARATHOM CL B 25 3,3W/827 E14 CL	4.20	DRPAR-4,3-220-240- GU10-55/120
DRBB/C-4,5/827-230-E14-36	PARATHOM RETROFIT ADV CL B 40 4,5W/827 E14 FIL	4.29	DRPAR-4,3-220-240- GU10-55/120
DRBB/C-4/827-230-E14-35	PARATHOM RETROFIT CL B 40 4W/827 E14 FIL	4.28	DRPAR-4,3-220-240-GU10-55/
DRBB/C-4/827-230-E14-35	PARATHOM RETROFIT CL BA 40 4W/827 E14 FIL	4.30	DRPAR-4,3-220-240-GU10-55/
DRBB/C-4/827-230-E14-35	PARATHOM RETROFIT CL BW 40 4W/827 E14 FIL	4.31	DRPAR-4,6-220-240-GU10-55/
DRBB/C-5,7/827-230-E14-35	PARATHOM CL B 40 5,7W/827 E14 CL	4.20	DRPAR-4,6-220-240-GU10-55/
DRBB/C-6/827-230-E14-35	PARATHOM ADV CL B 40 6W/827 E14 CL	4.21	DRPAR-4,6-220-240-GU10-55/
DRBB/F-3/827-230-E14-35	PARATHOM Retrofit CL B 25 2,1W/827 E14 GL FR	4.38	DRPAR-4,6-220-240-GU10-55/
DRBB/F-5,7/827-230-E14-35	PARATHOM CL B 40 5,7W/827 E14 FR	4.20	DRPAR-4,6-220-240-GU10-55/
DRBB/F-4/827-230-E14-35	PARATHOM Retrofit CL B 40 4W/827 E14 GL FR	4.38	DRPAR-5-220-240-GU10-58/36
DRBB/F-5/827-230-E14-35	PARATHOM Retrofit ADV CL B 40 5W/827 E14 GL FR	4.39	DRPAR-6,1-220-240-GU10-55/
DRBB/F-6/827-230-E14-35	PARATHOM ADV CL B 40 6W/827 E14 FR	4.21	DRPAR-6,1-220-240-GU10-55/
DRBB/F-6/827-230-E14-38	PARATHOM ADV GLOWdim CL B 40 6,5W/827 E14	4.43	DRPAR-6,1-220-240-GU10-55/
DRDG-6,5-220-240-R7S-118	PARATHOM LINE 60 6,5W/827 R7S CL	4.51	DRPAR-6,7-220-240-E27-140/3
DRDG-9-220-240-R7S-118	PARATHOM LINE 75 9W/827 R7S CL	4.51	DRPAR-6,9-220-240-GU10-55/
DRG-13/827-220-240-E27	PARATHOM GLOBE 75 12W/827 E27 FR	4.24	DRPAR-6,9-220-240-GU10-55/
DRG-13/827-220-240-E27	PARATHOM ADV GLOBE 75 12W/827 E27 FR	4.25	DRPAR-7,2-220-240-GU10-55/
DRG-16/827-220-240-E27	PARATHOM GLOBE 100 15,5W/827 E27 FR	4.24	DRPAR-7,2-220-240-GU10-55/
DRG-2/827-220-240-E27	PARATHOM RETROFIT Globe125 25 2W/827 E27 FIL	4.35	DRPAR-7,2-220-240-GU10-55/
DRGST/F-1,9-12-G4-14/38	PARATHOM PIN 20 1,7W/827 G4 FR	4.49	DRPAR-9,7-220-240-E27-140/
DRGST/F-1,9-220-240-G9-16/47		4.50	DRPAR-9,7-220-240-E27-140/3
DRGST/F-2,8-12-G4-14/44	PARATHOM PIN 30 2,5W/827 G4 FR	4.49	DRR-10,5-12-G53-111/24
DRGST/F-2,8-220-240-G9-16/52		4.50	DRR-10,5-12-G53-111/40
DRNT/F-2,2-827-220- 240-E14-25	PARATHOM SPECIAL T26 20 2,3W/827 E14 FR	4.48	DRR-11-12-G53-60/24
DRNT/F-2,2-865-220- 240-E14-25	PARATHOM SPECIAL T26 20 2,3W/865 E14 FR	4.48	DRR-11-12-G53-60/24
DRPAR-14-220-240-E27-132/30		4.15	DRR-11-12-G53-60/40
DRPAR-2,6-220-240-GU10-55/30		4.02	DRR-11-12-G53-60/40
DRPAR-2,6-220-240-GU10-55/30	·	4.02	DRR-15-12-G53-60/24
DRPAR-3,1-220-240-GU10-55/30		4.03	DRR-15-12-G53-60/24
DRPAR-3,1-220-240-GU10-55/30		4.03	DRR-15-12-G53-60/24
DRPAR-3,1-220-240-GU10-55/30		4.03	DRR-15-12-G53-60/40
DRPAR-4,2-220-240-E27-87/15		4.12	DRR-15-12-G53-60/40
DRPAR-4,2-220-240-E27-87/36		4.12	DRR-2,3-12-GU4-39/36
	CO CITIOLI LLI		

DRPAR-4,3-220-240- GUI0-55/120 PARATHOM PARI6 50 120° 4,3W/827 GUI0 4.02 BPRAR-4,3-220-240- GUI0-55/120 PARATHOM PARI6 50 120° 4,3W/840 GUI0 4.02 DRPAR-4,3-220-240-GUI0-55/36PARATHOM PARI6 50 36° 4,3W/827 GUI0 4.02 DRPAR-4,3-220-240-GUI0-55/36PARATHOM PARI6 50 36° 4,3W/840 GUI0 4.02 DRPAR-4,6-220-240-GUI0-55/36PARATHOM ADV PARI6 50 36° 4,6W/830 GUI0 4.03 DRPAR-4,6-220-240-GUI0-55/36PARATHOM ADV PARI6 50 36° 4,6W/840 GUI0 4.03 DRPAR-4,6-220-240-GUI0-55/36PARATHOM PARI 650 36° 4,6W/840 GUI0 4.04 DRPAR-4,6-220-240-GUI0-55/36PARATHOM PRO PARI6 35 36° 4,6W/930 GUI0 4.04 DRPAR-4,6-220-240-GUI0-55/36PARATHOM PRO PARI6 50 36° 4,6W/930 GUI0 4.04 DRPAR-5-220-240-GUI0-55/36PARATHOM PRO PARI6 50 36° 6,1W/927 GUI0 4.04 DRPAR-6,1-220-240-GUI0-55/36PARATHOM PRO PARI6 50 36° 6,1W/930 GUI0 4.04 DRPAR-6,1-220-240-GUI0-55/36PARATHOM PRO PARI6 50 36° 6,1W/937 GUI0 4.04 DRPAR-6,1-220-240-GUI0-55/36PARATHOM PRO PARI6 50 36° 6,1W/937 GUI0 4.04 DRPAR-6,1-220-240-GUI0-55/36PARATHOM PRO PARI6 80 36° 6,1W/937 GUI0 4.02 DRPAR-6,9-220-240-GUI0-55/36PARATHOM PARI6 80 36° 6,9W/827 GUI0 4.03 DRPAR-7,2-220-240-GUI0-55/36PARATHOM PARI8 80 36° 6,9W/827 GUI0 4.03	ILCOS	Product name	Page
GU10-55/120 4,3W/840 GU10 DRPAR-4,3-220-240-GU10-55/36PARATHOM PAR16 50 36° 4.02 4,3W/827 GU10 DRPAR-4,3-220-240-GU10-55/36PARATHOM PAR16 50 36° 4.03 4,3W/840 GU10 DRPAR-4,6-220-240-GU10-55/36PARATHOM ADV PAR16 50 36° 4.03 4,6W/830 GU10 DRPAR-4,6-220-240-GU10-55/36PARATHOM ADV PAR16 50 36° 4.03 4,6W/830 GU10 DRPAR-4,6-220-240-GU10-55/36PARATHOM ADV PAR16 50 36° 4.03 4,6W/840 GU10 DRPAR-4,6-220-240-GU10-55/36PARATHOM PRO PAR16 35 36° 4.04 4,6W/927 GU10 DRPAR-4,6-220-240-GU10-55/36PARATHOM PRO PAR16 35 36° 4.04 4,6W/927 GU10 DRPAR-4,6-220-240-GU10-58/36PARATHOM PRO PAR16 35 36° 4.04 4,6W/930 GU10 DRPAR-5,220-240-GU10-58/36PARATHOM PRO PAR16 50 36° 5.5W/827 GU10 4.05 DRPAR-6,1-220-240-GU10-55/36PARATHOM PRO PAR16 50 36° 4.04 6,1W/930 GU10 DRPAR-6,1-220-240-GU10-55/36PARATHOM PRO PAR16 50 36° 4.04 6,1W/930 GU10 DRPAR-6,7-220-240-GU10-55/36PARATHOM PRO PAR16 50 36° 4.04 6,1W/930 GU10 DRPAR-6,7-220-240-GU10-55/36PARATHOM PRO PAR16 80 36° 4.02 6,9W/827 GU10 DRPAR-6,9-220-240-GU10-55/36PARATHOM PRO PAR16 80 36° 4.03 7,2W/827 GU10 DRPAR-7,2-220-240-GU10-55/36PARATHOM PRO PAR16 80 36° 4.03 7,2W/827 GU10 DRPAR-7,2-220-240-GU10-55/36PARATHOM PRO PAR16 80 36° 4.03			4.02
A,3W/827 GU10			4.02
### 4,3W/840 GU10 DRPAR-4,6-220-240-GU10-55/36PARATHOM ADV PAR16 50 36° 4.03 4,6W/827 GU10 DRPAR-4,6-220-240-GU10-55/36PARATHOM ADV PAR16 50 36° 4.03 4,6W/830 GU10 DRPAR-4,6-220-240-GU10-55/36PARATHOM PADV PAR16 50 36° 4.04 4,6W/840 GU10 DRPAR-4,6-220-240-GU10-55/36PARATHOM PRO PAR16 35 36° 4.04 4,6W/927 GU10 DRPAR-4,6-220-240-GU10-55/36PARATHOM PRO PAR16 35 36° 4.04 4,6W/927 GU10 DRPAR-4,6-220-240-GU10-55/36PARATHOM PRO PAR16 35 36° 4.04 4,6W/930 GU10 DRPAR-5-220-240-GU10-58/36 PARATHOM PRO PAR16 35 36° 4.04 4,6W/930 GU10 DRPAR-6,1-220-240-GU10-55/36PARATHOM PRO PAR16 50 36° 5,5W/827 GU10 DRPAR-6,1-220-240-GU10-55/36PARATHOM PRO PAR16 50 36° 6,1W/930 GU10 DRPAR-6,1-220-240-GU10-55/36PARATHOM PRO PAR16 50 36° 6,1W/930 GU10 DRPAR-6,1-220-240-GU10-55/36PARATHOM PRO PAR16 50 36° 4.04 6,1W/930 GU10 DRPAR-6,1-220-240-GU10-55/36PARATHOM ADV PAR30 75 36° 4.03 10W/827 E27 DRPAR-6,9-220-240-GU10-55/36PARATHOM PAR16 80 36° 4.02 6,9W/827 GU10 DRPAR-6,9-220-240-GU10-55/36PARATHOM PAR16 80 36° 4.02 6,9W/827 GU10 DRPAR-7,2-220-240-GU10-55/36PARATHOM PAR16 80 36° 4.03 7,2W/827 GU10 DRPAR-7,2-220-240-GU10-55/36PARATHOM ADV PAR16 80 36° 4.03 7,2W/820 GU10 DRPAR-9,7-220-240-GU10-55/36PARATHOM PAR38 100 15° 4.14 14W/827 E27 DRPAR-9,7-220-240-GU10-55/36PARATHOM PAR R111 75 24° 4.08 10,5W/830 G53 DRR-11-12-G53-60/24 PARATHOM PAR AR111 75 24° 4.08 10,5W/830 G53 DRR-15-12-G53-60/24 PARATHOM PRO AR111 50 24° 4.09 12,5W/930 G53 DRR-15-12-G53-60/24 PARATHOM PRO AR111 50 40° 4.09 12,5W/930 G53 DRR-15-12-G53-60/24 PARATHOM PRO AR111 75 24° 4.09 12,5W/930 G53 DRR-15-12-G53-60/24 PARATHOM PRO AR111 75 24° 4.09 16,5W/930 G53 DRR-15-12-G53-60/40 PARATHOM PRO AR111 75 40° 4.09 16,5W/930 G53 DRR-15-12-G53-60/40 PARATHOM PRO AR111	DRPAR-4,3-220-240-GU10-55/3		4.02
DRPAR-4,6-220-240-GU10-55/36PARATHOM ADV PAR16 50 36°	DRPAR-4,3-220-240-GU10-55/3		4.02
DRPAR-4,6-220-240-GU10-55/36PARATHOM ADV PAR16 50 36° 4.03 4,6W/830 GU10 4.03 4,6W/830 GU10 DRPAR-4,6-220-240-GU10-55/36PARATHOM ADV PAR16 50 36° 4.04 4,6W/927 GU10 4.03 4,6W/927 GU10 DRPAR-4,6-220-240-GU10-55/36PARATHOM PRO PAR16 35 36° 4.04 4,6W/927 GU10 4.04 4,6W/927 GU10 DRPAR-4,6-220-240-GU10-58/36 PARATHOM PRO PAR16 35 36° 4.04 4,6W/927 GU10 4.04 4,6W/927 GU10 DRPAR-5-220-240-GU10-58/36 PARATHOM PRO PAR16 50 36° 5,5W/827 GU10 4.04 6,1W/927 GU10 DRPAR-6,1-220-240-GU10-55/36PARATHOM PRO PAR16 50 36° 6,1W/927 GU10 4.04 6,1W/927 GU10 DRPAR-6,1-220-240-GU10-55/36PARATHOM PRO PAR16 50 36° 6,1W/930 GU10 4.04 6,1W/930 GU10 DRPAR-6,1-220-240-GU10-55/36PARATHOM PRO PAR16 50 36° 6,1W/930 GU10 4.02 6,9W/827 GU10 DRPAR-6,2-220-240-GU10-55/36PARATHOM PAR16 80 36° 6,9W/827 GU10 4.02 6,9W/827 GU10 DRPAR-6,9-220-240-GU10-55/36PARATHOM ADV PAR16 80 36° 7,2W/827 GU10 4.03 7,2W/827 GU10 DRPAR-7,2-220-240-GU10-55/36PARATHOM ADV PAR16 80 36° 4.03 7,2W/827 GU10 4.03 7,2W/827 GU10 DRPAR-7,2-220-240-GU10-55/36PARATHOM ADV PAR16 80 36° 4.03 7,2W/830 GU10 4.03 7,2W/830 GU10 DRPAR-7,2-220-240-GU10-55/36PARATHOM ADV PAR16 80 36° 4.03 7,2W/830 GU10 4.03 7,2W/830 GU10 DRPAR-7,2-220-240-GU10-55/36PARATHOM ADV PAR16 80 36° 4.03 7,2W/830 GU10 4.03 7,2W/830 GU10 DRPAR-7,2-220-240-GU10-55/	DRPAR-4,6-220-240-GU10-55/3	6PARATHOM ADV PAR16 50 36°	4.03
A,6W/840 GU10	DRPAR-4,6-220-240-GU10-55/3	6PARATHOM ADV PAR16 50 36°	4.03
DRPAR-4,6-220-240-GU10-55/36PARATHOM PRO PAR16 35 36° 4.04 4,6W/927 GU10 4.0W DRPAR-4,6-220-240-GU10-55/36PARATHOM PRO PAR16 35 36° 4.04 4,6W/930 GU10 4.0W DRPAR-5-220-240-GU10-58/36 PARATHOM ADV GLOWdim AR16 50 36° 5,5W/827 GU10 4.45 PAR16 50 36° 5,5W/827 GU10 DRPAR-6,1-220-240-GU10-55/36PARATHOM PRO PAR16 50 36° 6,1W/930 GU10 4.04 6,1W/932 GU10 DRPAR-6,1-220-240-GU10-55/36PARATHOM PRO PAR16 50 36° 6,1W/930 GU10 4.04 6,1W/930 GU10 DRPAR-6,1-220-240-GU10-55/36PARATHOM PRO PAR16 50 36° 6,1W/930 GU10 4.02 6,9W/827 GU10 DRPAR-6,7-220-240-GU10-55/36PARATHOM PRO PAR16 50 36° 6,1W/930 GU10 4.02 6,9W/827 GU10 DRPAR-6,9-220-240-GU10-55/36PARATHOM PAR16 80 36° 6,9W/827 GU10 4.02 6,9W/827 GU10 DRPAR-6,9-220-240-GU10-55/36PARATHOM ADV PAR16 80 36° 7,2W/827 GU10 4.03 7,2W/827 GU10 DRPAR-7,2-220-240-GU10-55/36PARATHOM ADV PAR16 80 36° 7,2W/827 GU10 4.03 7,2W/830 GU10 DRPAR-7,2-220-240-GU10-55/36PARATHOM ADV PAR16 80 36° 4.03 7,2W/830 GU10 4.03 7,2W/830 GU10 DRPAR-9,7-220-240-E27-140/15 PARATHOM PAR18 100 15° 14/14 W/827 E27 4.14 14W/827 E27 DRPAR-9,7-220-240-E27-140/30 PARATHOM PAR111 75 24° 4.08 10,5W/830 G53 4.08 10,5W/830 G53 DRR-10,5-12-G53-111/24 PARATHOM PRO AR111 75 24° 4.08 10,5W/830 G53 4.08 10,5W/830 G53 DRR-11-12-G53-60/24 PARATHOM PRO AR111 50 40° 4.09 12,5W/93	DRPAR-4,6-220-240-GU10-55/3		4.03
DRPAR-4,6-220-240-GU10-55/36PARATHOM PRO PAR16 35 36° 4.04 4,6W/930 GU10 4.04 4,6W/930 GU10 DRPAR-5-220-240-GU10-58/36 PARATHOM ADV GLOWdim PAR16 50 36° 5,5W/827 GU10 4.45 PARATHOM ADV GLOWdim PAR16 50 36° 4.04 6,1W/927 GU10 DRPAR-6,1-220-240-GU10-55/36PARATHOM PRO PAR16 50 36° 6,1W/927 GU10 4.04 6,1W/927 GU10 DRPAR-6,1-220-240-GU10-55/36PARATHOM PRO PAR16 50 36° 6,1W/940 GU10 4.04 6,1W/940 GU10 DRPAR-6,7-220-240-E27-140/36 PARATHOM ADV PAR30 75 36° 10W/827 E27 4.13 10W/827 E27 DRPAR-6,9-220-240-GU10-55/36PARATHOM PAR16 80 36° 6,9W/840 GU10 4.02 6,9W/840 GU10 DRPAR-6,9-220-240-GU10-55/36PARATHOM PAR16 80 36° 6,9W/840 GU10 4.03 7,2W/827 GU10 DRPAR-7,2-220-240-GU10-55/36PARATHOM ADV PAR16 80 36° 7,2W/827 GU10 4.03 7,2W/827 GU10 DRPAR-7,2-220-240-GU10-55/36PARATHOM ADV PAR16 80 36° 7,2W/830 GU10 4.03 7,2W/830 GU10 DRPAR-7,2-220-240-E27-140/30 PARATHOM PAR38 100 15° 14W/827 E27 4.14 14W/827 E27 DRPAR-9,7-220-240-E27-140/30 PARATHOM PAR38 100 30° 10,5W/830 GS3 4.08 10,5W/830 GS3 DRR-10,5-12-G53-111/24 PARATHOM ART11 75 24° 4.08 10,5W/830 GS3 4.08 10,5W/830 GS3 DRR-11-12-G53-60/24 PARATHOM PRO ART11 50 40° 4.09 12,5W/927 GS3 4.09 12,5W/927 GS3 DRR-15-12-G53-60/24 PARATHOM PRO ART11 75 24° 4.09 16,5W/930 GS3 4.09 12,5W/927 GS3 DRR-15-12-G53-60/24 PARATHOM PRO ART11 7	DRPAR-4,6-220-240-GU10-55/3	6PARATHOM PRO PAR16 35 36°	4.04
DRPAR-5-220-240-GU10-58/36 PARATHOM ADV GLOWdim PAR16 50 36° 5,5W/827 GU10 4.45 PAR16 50 36° 5,5W/827 GU10 DRPAR-6,1-220-240-GU10-55/36PARATHOM PRO PAR16 50 36° 6,1W/930 GU10 4.04 6,1W/927 GU10 DRPAR-6,1-220-240-GU10-55/36PARATHOM PRO PAR16 50 36° 6,1W/930 GU10 4.04 6,1W/930 GU10 DRPAR-6,1-220-240-GU10-55/36PARATHOM PRO PAR16 50 36° 6,1W/930 GU10 4.04 6,1W/940 GU10 DRPAR-6,7-220-240-GU10-55/36PARATHOM ADV PAR30 75 36° 10W/827 E27 4.13 10W/827 E27 DRPAR-6,9-220-240-GU10-55/36PARATHOM ADV PAR16 80 36° 6,9W/827 GU10 4.02 6,9W/827 GU10 DRPAR-7,2-220-240-GU10-55/36PARATHOM ADV PAR16 80 36° 7,2W/827 GU10 4.03 7,2W/827 GU10 DRPAR-7,2-220-240-GU10-55/36PARATHOM ADV PAR16 80 36° 7,2W/827 GU10 4.03 7,2W/827 GU10 DRPAR-7,2-220-240-GU10-55/36PARATHOM ADV PAR16 80 36° 4.03 7,2W/840 GU10 4.03 7,2W/840 GU10 DRPAR-9,7-220-240-E27-140/15 PARATHOM ADV PAR16 80 36° 4.03 7,2W/840 GU10 4.04 14W/827 E27 DRPAR-9,7-220-240-E27-140/15 PARATHOM PAR38 100 15° 14W/827 E27 4.14 14W/827 E27 DRPAR-9,7-220-240-E27-140/15 PARATHOM PAR111 75 24° 4.08 10,5W/830 G53 4.08 10,5W/830 G53 DRR-10,5-12-G53-111/24 PARATHOM PAR111 75 24° 4.09 12,5W/927 G53 DRR-10,5-12-G53-60/24 PARATHOM PRO AR111 50 40° 4.09 12,5W/927 G53 DRR-11-12-G53-60/40 PARATHOM PRO AR111 75 24° 4.	DRPAR-4,6-220-240-GU10-55/3	6PARATHOM PRO PAR16 35 36°	4.04
DRPAR-6,1-220-240-GU10-55/36PARATHOM PRO PAR16 50 36° 6,1W/927 GU10 4.04 6,1W/927 GU10 DRPAR-6,1-220-240-GU10-55/36PARATHOM PRO PAR16 50 36° 6,1W/930 GU10 4.04 6,1W/930 GU10 DRPAR-6,1-220-240-GU10-55/36PARATHOM PRO PAR16 50 36° 6,1W/940 GU10 4.04 6,1W/940 GU10 DRPAR-6,7-220-240-E27-140/36 PARATHOM ADV PAR30 75 36° 10W/827 E27 4.13 10W/827 E27 DRPAR-6,9-220-240-GU10-55/36PARATHOM PAR16 80 36° 6,9W/827 GU10 4.02 6,9W/840 GU10 DRPAR-6,9-220-240-GU10-55/36PARATHOM ADV PAR16 80 36° 6,9W/840 GU10 4.03 7,2W/827 GU10 DRPAR-7,2-220-240-GU10-55/36PARATHOM ADV PAR16 80 36° 7,2W/827 GU10 4.03 7,2W/827 GU10 DRPAR-7,2-220-240-GU10-55/36PARATHOM ADV PAR16 80 36° 7,2W/830 GU10 4.03 7,2W/840 GU10 DRPAR-7,2-220-240-E27-140/15 PARATHOM PAR38 100 15° 14W/827 E27 4.14 14W/827 E27 DRPAR-9,7-220-240-E27-140/30 PARATHOM PAR38 100 30° 10,5W/830 GS3 4.08 10,5W/830 GS3 DRR-10,5-12-G53-111/24 PARATHOM AR111 75 24° 4.08 10,5W/830 GS3 DRR-11-12-G53-60/24 PARATHOM PRO AR111 50 24° 4.09 12,5W/927 GS3 DRR-11-12-G53-60/24 PARATHOM PRO AR111 50 40° 4.09 12,5W/927 GS3 DRR-15-12-G53-60/24 PARATHOM PRO AR111 75 24° 4.09 16,5W/920 GS3 DRR-15-12-G53-60/24 PARATHOM PRO AR111 75 24° 4.09 16,5W/930 GS3 DRR-15-12-G53-60/24 PARATHOM PR	DRPAR-5-220-240-GU10-58/36	PARATHOM ADV GLOWdim	4.45
DRPAR-6,1-220-240-GU10-55/36PARATHOM PRO PAR16 50 36° 6,1W/930 GU10 4.04 6,1W/930 GU10 DRPAR-6,1-220-240-GU10-55/36PARATHOM PRO PAR16 50 36° 6,1W/930 GU10 4.04 6,1W/940 GU10 DRPAR-6,1-220-240-E27-140/36 PARATHOM ADV PAR30 75 36° 10W/827 E27 4.13 10W/827 E27 DRPAR-6,9-220-240-GU10-55/36PARATHOM PAR16 80 36° 6,9W/827 GU10 4.02 6,9W/827 GU10 DRPAR-6,9-220-240-GU10-55/36PARATHOM PAR16 80 36° 6,9W/840 GU10 4.03 7,2W/827 GU10 DRPAR-7,2-220-240-GU10-55/36PARATHOM ADV PAR16 80 36° 7,2W/827 GU10 4.03 7,2W/827 GU10 DRPAR-7,2-220-240-GU10-55/36PARATHOM ADV PAR16 80 36° 7,2W/820 GU10 4.03 7,2W/830 GU10 DRPAR-7,2-220-240-GU10-55/36PARATHOM ADV PAR16 80 36° 7,2W/830 GU10 4.03 7,2W/830 GU10 DRPAR-9,7-220-240-E27-140/15 PARATHOM PAR38 100 15° 4.14 14W/827 E27 4.14 14W/827 E27 DRPAR-9,7-220-240-E27-140/30 PARATHOM PAR38 100 30° 4.14 14W/827 E27 4.08 10,5W/830 G53 DRR-10,5-12-G53-111/24 PARATHOM PRIO ART11 75 24° 4.08 10,5W/830 G53 4.08 10,5W/830 G53 DRR-10,5-12-G53-60/24 PARATHOM PRO ART11 50 24° 4.09 12,5W/937 G53 4.09 12,5W/937 G53 DRR-11-12-G53-60/40 PARATHOM PRO ART11 50 40° 4.09 12,5W/937 G53 4.09 12,5W/937 G53 DRR-15-12-G53-60/24 PARATHOM PRO ART11 75 24° 4.09 16,5W/930 G53 4.09 12,5W/930 G53 DRR-15-12-G53-60/24 PARATHOM PRO ART11 75 24° 4.09 16,5W/930 G53 <	DRPAR-6,1-220-240-GU10-55/3	6PARATHOM PRO PAR16 50 36°	4.04
DRPAR-6,1-220-240-GU10-55/36PARATHOM PRO PAR16 50 36° 6,1W/940 GU10 4.04 6,1W/940 GU10 DRPAR-6,7-220-240-E27-140/36 PARATHOM ADV PAR30 75 36° 10W/827 E27 4.13 10W/827 E27 DRPAR-6,9-220-240-GU10-55/36PARATHOM PAR16 80 36° 6,9W/827 GU10 4.02 6,9W/827 GU10 DRPAR-6,9-220-240-GU10-55/36PARATHOM PAR16 80 36° 6,9W/840 GU10 4.03 7,2W/827 GU10 DRPAR-7,2-220-240-GU10-55/36PARATHOM ADV PAR16 80 36° 7,2W/827 GU10 4.03 7,2W/827 GU10 DRPAR-7,2-220-240-GU10-55/36PARATHOM ADV PAR16 80 36° 7,2W/830 GU10 4.03 7,2W/840 GU10 DRPAR-9,7-220-240-E27-140/15 PARATHOM PAR38 100 15° 14W/827 E27 4.14 14W/827 E27 DRPAR-9,7-220-240-E27-140/30 PARATHOM PAR38 100 30° 10,5W/830 GS3 4.08 10,5W/830 GS3 DRR-10,5-12-G53-111/20 PARATHOM AR111 75 24° 4.08 10,5W/830 GS3 DRR-11-12-G53-60/24 PARATHOM PRO AR111 50 24° 4.09 12,5W/927 GS3 DRR-11-12-G53-60/24 PARATHOM PRO AR111 50 40° 4.09 12,5W/920 GS3 DRR-11-12-G53-60/40 PARATHOM PRO AR111 50 40° 4.09 12,5W/920 GS3 DRR-15-12-G53-60/24 PARATHOM PRO AR111 75 24° 4.09 16,5W/930 GS3 DRR-15-12-G53-60/24 PARATHOM PRO AR111 75 24° 4.09 16,5W/930 GS3 DRR-15-12-G53-60/24 PARATHOM PRO AR111 75 24° 4.09 16,5W/930 GS3 DRR-15-12-G53-60/24 PARATHOM PRO AR111 75 24° 4.09 16,5W/930 GS3	DRPAR-6,1-220-240-GU10-55/3	6PARATHOM PRO PAR16 50 36°	4.04
DRPAR-6,7-220-240-E27-140/36 PARATHOM ADV PAR30 75 36° 10W/827 E27 4.13 10W/827 E27 DRPAR-6,9-220-240-GU10-55/36PARATHOM PAR16 80 36° 6,9W/827 GU10 4.02 6,9W/827 GU10 DRPAR-6,9-220-240-GU10-55/36PARATHOM PAR16 80 36° 6,9W/840 GU10 4.02 6,9W/827 GU10 DRPAR-7,2-220-240-GU10-55/36PARATHOM ADV PAR16 80 36° 7,2W/827 GU10 4.03 7,2W/827 GU10 DRPAR-7,2-220-240-GU10-55/36PARATHOM ADV PAR16 80 36° 7,2W/830 GU10 4.03 7,2W/830 GU10 DRPAR-7,2-220-240-GU10-55/36PARATHOM ADV PAR16 80 36° 7,2W/840 GU10 4.03 7,2W/840 GU10 DRPAR-9,7-220-240-E27-140/15 PARATHOM PAR38 100 15° 14/4W/827 E27 4.14 14W/827 E27 DRPAR-9,7-220-240-E27-140/30 PARATHOM PAR38 100 30° 4.14 14W/827 E27 4.08 10,5W/830 G53 DRR-10,5-12-G53-111/24 PARATHOM AR111 75 24° 4.08 10,5W/830 G53 4.08 10,5W/830 G53 DRR-10,5-12-G53-111/40 PARATHOM PRO AR111 75 40° 4.09 12,5W/937 G53 4.09 12,5W/937 G53 DRR-11-12-G53-G0/24 PARATHOM PRO AR111 50 24° 4.09 12,5W/937 G53 4.09 12,5W/930 G53 DRR-11-12-G53-60/40 PARATHOM PRO AR111 50 40° 4.09 12,5W/937 G53 4.09 12,5W/930 G53 DRR-15-12-G53-60/24 PARATHOM PRO AR111 75 24° 4.09 16,5W/937 G53 4.09 12,5W/930 G53 DRR-15-12-G53-60/24 PARATHOM PRO AR111 75 24° 4.09 16,5W/930 G53 4.09 16,5W/930 G53 DRR-15-12-G53-60/24 PARATHOM PRO AR111 75 24° 4.09 16,5W/930 G53 4.09 16,5W	DRPAR-6,1-220-240-GU10-55/3	6PARATHOM PRO PAR16 50 36°	4.04
DRPAR-6,9-220-240-GU10-55/36PARATHOM PAR16 80 36° 6,9W/827 GU10 4.02 6,9W/827 GU10 DRPAR-6,9-220-240-GU10-55/36PARATHOM PAR16 80 36° 6,9W/840 GU10 4.02 6,9W/840 GU10 DRPAR-7,2-220-240-GU10-55/36PARATHOM ADV PAR16 80 36° 7,2W/827 GU10 4.03 7,2W/827 GU10 DRPAR-7,2-220-240-GU10-55/36PARATHOM ADV PAR16 80 36° 7,2W/830 GU10 4.03 7,2W/830 GU10 DRPAR-7,2-220-240-GU10-55/36PARATHOM ADV PAR16 80 36° 7,2W/840 GU10 4.03 7,2W/840 GU10 DRPAR-9,7-220-240-E27-140/15 PARATHOM PAR38 100 15° 14W/827 E27 4.14 14W/827 E27 DRPAR-9,7-220-240-E27-140/30 PARATHOM PAR38 100 30° 10,5W/830 GS3 4.08 10,5W/830 GS3 DRR-10,5-12-G53-111/20 PARATHOM AR111 75 24° 4.08 10,5W/830 GS3 DRR-10,5-12-G53-111/40 PARATHOM PRO AR111 50 24° 4.09 12,5W/927 GS3 DRR-11-12-G53-60/24 PARATHOM PRO AR111 50 24° 4.09 12,5W/927 GS3 DRR-11-12-G53-60/24 PARATHOM PRO AR111 50 40° 4.09 12,5W/927 GS3 DRR-15-12-G53-60/40 PARATHOM PRO AR111 50 40° 4.09 12,5W/927 GS3 DRR-15-12-G53-60/24 PARATHOM PRO AR111 75 24° 4.09 16,5W/930 GS3 DRR-15-12-G53-60/24 PARATHOM PRO AR111 75 24° 4.09 16,5W/930 GS3 DRR-15-12-G53-60/24 PARATHOM PRO AR111 75 24° 4.09 16,5W/930 GS3 DRR-15-12-G53-60/24 PARATHOM PRO AR111 75 24° 4.09 16,5W/930 GS3	DRPAR-6,7-220-240-E27-140/36	6 PARATHOM ADV PAR30 75 36°	4.13
DRPAR-6,9-220-240-GU10-55/36PARATHOM PAR16 80 36° 6,9W/840 GU10 4.02 6,9W/840 GU10 DRPAR-7,2-220-240-GU10-55/36PARATHOM ADV PAR16 80 36° 7,2W/827 GU10 4.03 7,2W/827 GU10 DRPAR-7,2-220-240-GU10-55/36PARATHOM ADV PAR16 80 36° 7,2W/830 GU10 4.03 7,2W/830 GU10 DRPAR-7,2-220-240-GU10-55/36PARATHOM ADV PAR16 80 36° 7,2W/830 GU10 4.03 7,2W/840 GU10 DRPAR-9,7-220-240-E27-140/15 PARATHOM PAR38 100 15° 14.14 14W/827 E27 4.14 14W/827 E27 DRPAR-9,7-220-240-E27-140/30 PARATHOM PAR38 100 30° 14.W/827 E27 4.08 10,5W/830 G53 DRR-10,5-12-G53-111/24 PARATHOM AR111 75 24° 4.08 10,5W/830 G53 4.08 10,5W/830 G53 DRR-10,5-12-G53-111/40 PARATHOM PR0 AR111 75 40° 4.09 12,5W/927 G53 4.09 12,5W/930 G53 DRR-11-12-G53-G0/24 PARATHOM PR0 AR111 50 24° 4.09 12,5W/930 G53 4.09 12,5W/930 G53 DRR-11-12-G53-G0/40 PARATHOM PR0 AR111 50 40° 4.09 12,5W/937 G53 4.09 4.09 12,5W/930 G53 DRR-15-12-G53-G0/24 PARATHOM PR0 AR111 75 24° 4.09 16,5W/930 G53 4.09 16,5W/930 G53 DRR-15-12-G53-G0/24 PARATHOM PR0 AR111 75 24° 4.09 16,5W/930 G53 4.09 16,5W/930 G53 DRR-15-12-G53-60/24 PARATHOM PR0 AR111 75 24° 4.09 16,5W/930 G53 4.09 16,5W/930 G53 DRR-15-12-G53-60/40 PARATHOM PR0 AR111 75 40° 4.09 16,5W/930 G53 4.09 16,5W/930 G53 DRR-15-12-G53-60/40 PARATHOM PR0 AR111 75 40° 4.09 16,5W/930 G53 4.09	DRPAR-6,9-220-240-GU10-55/3	6PARATHOM PAR16 80 36°	4.02
DRPAR-7,2-220-240-GU10-55/36PARATHOM ADV PAR16 80 36° 7,2W/827 GU10 4.03 7,2W/827 GU10 DRPAR-7,2-220-240-GU10-55/36PARATHOM ADV PAR16 80 36° 7,2W/830 GU10 4.03 7,2W/830 GU10 DRPAR-7,2-220-240-GU10-55/36PARATHOM ADV PAR16 80 36° 7,2W/840 GU10 4.03 7,2W/840 GU10 DRPAR-9,7-220-240-E27-140/10/15 PARATHOM PAR38 100 15° 14W/827 E27 4.14 14W/827 E27 DRPAR-9,7-220-240-E27-140/30 PARATHOM PAR38 100 30° 10,5W/830 GS3 4.08 10,5W/830 GS3 DRR-10,5-12-G53-111/24 PARATHOM AR111 75 24° 10,5W/830 GS3 4.08 10,5W/830 GS3 DRR-10,5-12-G53-111/40 PARATHOM PRO AR111 50 24° 4.09 12,5W/927 GS3 4.09 12,5W/927 GS3 DRR-11-12-G53-60/24 PARATHOM PRO AR111 50 24° 4.09 12,5W/927 GS3 4.09 12,5W/927 GS3 DRR-11-12-G53-60/40 PARATHOM PRO AR111 50 40° 4.09 12,5W/927 GS3 4.09 12,5W/927 GS3 DRR-15-12-G53-60/24 PARATHOM PRO AR111 50 40° 4.09 12,5W/927 GS3 4.09 16,5W/920 GS3 DRR-15-12-G53-60/24 PARATHOM PRO AR111 75 24° 4.09 16,5W/920 GS3 4.09 16,5W/920 GS3 DRR-15-12-G53-60/24 PARATHOM PRO AR111 75 24° 4.09 16,5W/930 GS3 4.09 16,5W/930 GS3 DRR-15-12-G53-60/24 PARATHOM PRO AR111 75 24° 4.09 16,5W/930 GS3 4.09 16,5W/930 GS3 DRR-15-12-G53-60/24 PARATHOM PRO AR111 75 24° 4.09 16,5W/930 GS3 4.09 16,5W/930 GS3 DRR-15-12-G53-60/40 PARATHOM PRO AR111 75 40° 4.09 16,5W/930 GS3 4.09 16,5W/930	DRPAR-6,9-220-240-GU10-55/3	6PARATHOM PAR16 80 36°	4.02
DRPAR-7,2-220-240-GU10-55/36PARATHOM ADV PAR16 80 36° 7,2W/830 GU10 4.03 7,2W/830 GU10 DRPAR-7,2-220-240-GU10-55/36PARATHOM ADV PAR16 80 36° 7,2W/830 GU10 4.03 7,2W/840 GU10 DRPAR-9,7-220-240-E27-140/15 PARATHOM PAR38 100 15° 14.14 4.14 14W/827 E27 4.14 DRPAR-9,7-220-240-E27-140/30 PARATHOM PAR38 100 30° 14.14 4.14 14W/827 E27 4.08 DRR-10,5-12-G53-111/24 PARATHOM AR111 75 24° 4.08 10,5W/830 G53 10,5W/830 G53 DRR-10,5-12-G53-111/40 PARATHOM RP111 75 40° 4.08 10,5W/830 G53 12,5W/927 G53 DRR-11-12-G53-60/24 PARATHOM PR0 AR111 50 24° 4.09 12,5W/930 G53 12,5W/930 G53 DRR-11-12-G53-60/40 PARATHOM PR0 AR111 50 40° 4.09 12,5W/930 G53 4.09 DRR-15-12-G53-60/40 PARATHOM PR0 AR111 75 40° 4.09 16,5W/930 G53 16,5W/930 G53 DRR-15-12-G53-60/24 PARATHOM PR0 AR111 75 24° 4.09 16,5W/930 G53 16,5W/930 G53 DRR-15-12-G53-60/24 PARATHOM PR0 AR111 75 24° 4.09 16,5W/930 G53 16,5W/930 G53 DRR-15-12-G53-60/40 PARATHOM PR0 AR111 75 40° 4.09	DRPAR-7,2-220-240-GU10-55/3	6PARATHOM ADV PAR16 80 36°	4.03
DRPAR-7,2-220-240-GU10-55/36PARATHOM ADV PAR16 80 36° 7,2W/840 GU10 4.03 7,2W/840 GU10 DRPAR-9,7-220-240-E27-140/15 PARATHOM PAR38 100 15° 14W/827 E27 4.14 14W/827 E27 DRPAR-9,7-220-240-E27-140/30 PARATHOM PAR38 100 30° 10,5W/820 G53 4.14 14W/827 E27 DRR-10,5-12-G53-111/24 PARATHOM AR111 75 24° 10,5W/830 G53 4.08 10,5W/830 G53 DRR-10,5-12-G53-111/40 PARATHOM AR111 75 40° 4.09 12,5W/927 G53 4.09 12,5W/927 G53 DRR-11-12-G53-60/24 PARATHOM PRO AR111 50 24° 4.09 12,5W/927 G53 4.09 12,5W/927 G53 DRR-11-12-G53-60/40 PARATHOM PRO AR111 50 40° 4.09 12,5W/927 G53 4.09 12,5W/927 G53 DRR-15-12-G53-60/24 PARATHOM PRO AR111 50 40° 4.09 12,5W/927 G53 4.09 16,5W/927 G53 DRR-15-12-G53-60/24 PARATHOM PRO AR111 75 24° 4.09 16,5W/930 G53 4.09 16,5W/930 G53 DRR-15-12-G53-60/24 PARATHOM PRO AR111 75 24° 4.09 16,5W/930 G53 4.09 16,5W/930 G53 DRR-15-12-G53-60/24 PARATHOM PRO AR111 75 24° 4.09 16,5W/930 G53 4.09 16,5W/930 G53 DRR-15-12-G53-60/40 PARATHOM PRO AR111 75 40° 4.09 16,5W/930 G53 4.09 16,5W/930 G53 DRR-15-12-G53-60/40 PARATHOM PRO AR111 75 40° 4.09 16,5W/930 G53 4.09 16,5W/930 G53 DRR-15-12-G53-60/40 PARATHOM PRO AR111 75 40° 4.09 16,5W/930 G53 4.09 16,5W/930 G53 DRR-15-12-G53-60/40 PARATHOM PRO AR111 75 40° 4.09 16,5W/930 G53 4.09 16,5W/930 G53 </td <td>DRPAR-7,2-220-240-GU10-55/3</td> <td>6PARATHOM ADV PAR16 80 36°</td> <td>4.03</td>	DRPAR-7,2-220-240-GU10-55/3	6PARATHOM ADV PAR16 80 36°	4.03
DRPAR-9,7-220-240-E27-140/15 PARATHOM PAR38 100 15° 14W/827 E27 4.14 DRPAR-9,7-220-240-E27-140/30 PARATHOM PAR38 100 30° 14W/827 E27 4.14 DRR-10,5-12-G53-111/24 PARATHOM AR111 75 24° 4.08 10,5W/830 G53 4.08 DRR-10,5-12-G53-111/40 PARATHOM AR111 75 40° 4.08 10,5W/830 G53 4.08 DRR-10,5-12-G53-60/24 PARATHOM PRO AR111 50 24° 4.09 12,5W/927 G53 4.09 DRR-11-12-G53-60/24 PARATHOM PRO AR111 50 24° 4.09 12,5W/930 G53 4.09 DRR-11-12-G53-60/40 PARATHOM PRO AR111 50 40° 4.09 12,5W/927 G53 4.09 DRR-11-12-G53-60/40 PARATHOM PRO AR111 50 40° 4.09 12,5W/930 G53 4.09 DRR-15-12-G53-60/24 PARATHOM PRO AR111 75 24° 4.09 16,5W/930 G53 4.09 DRR-15-12-G53-60/24 PARATHOM PRO AR111 75 24° 4.09 16,5W/930 G53 4.09 DRR-15-12-G53-60/24 PARATHOM PRO AR111 75 24° 4.09 16,5W/930 G53 4.09 DRR-15-12-G53-60/40 PARATHOM PRO AR111 75 40° 4.09 16,5W/930 G53 4.09 DRR-15-12-G53-60/40 PARATHOM PRO AR111 75 40° 4.09 16,5W/930 G53 4.09 DRR-15-12-G53-60/40 PARATHOM PRO AR111 75 40° 4.09 16,5W/930 G53 4.09 DRR-15-12-G53-60/40 PARATHOM PRO AR111 75 40° 4.09 16,5W/930 G53	DRPAR-7,2-220-240-GU10-55/3	6PARATHOM ADV PAR16 80 36°	4.03
DRPAR-9,7-220-240-E27-140/30 PARATHOM PAR38 100 30° 14.14 L4W/827 E27 DRR-10,5-12-G53-111/24 PARATHOM AR111 75 24° 10.5W830 G53 DRR-10,5-12-G53-111/40 PARATHOM AR111 75 40° 4.08 10.5W830 G53 DRR-11-12-G53-60/24 PARATHOM PRO AR111 50 24° 4.09 12.5W927 G53 DRR-11-12-G53-60/24 PARATHOM PRO AR111 50 24° 4.09 12.5W927 G53 DRR-11-12-G53-60/40 PARATHOM PRO AR111 50 40° 4.09 12.5W927 G53 DRR-11-12-G53-60/40 PARATHOM PRO AR111 50 40° 4.09 12.5W927 G53 DRR-15-12-G53-60/24 PARATHOM PRO AR111 75 24° 4.09 16.5W927 G53 DRR-15-12-G53-60/24 PARATHOM PRO AR111 75 24° 4.09 16.5W930 G53 DRR-15-12-G53-60/24 PARATHOM PRO AR111 75 24° 4.09 16.5W930 G53 DRR-15-12-G53-60/24 PARATHOM PRO AR111 75 24° 4.09 16.5W930 G53 DRR-15-12-G53-60/40 PARATHOM PRO AR111 75 40° 4.09 16.5W930 G53 DRR-15-12-G53-60/40 PARATHOM PRO AR111 75 40° 4.09 16.5W930 G53 DRR-15-12-G53-60/40 PARATHOM PRO AR111 75 40° 4.09 16.5W930 G53 DRR-15-12-G53-60/40 PARATHOM PRO AR111 75 40° 4.09 16.5W930 G53 DRR-2,3-12-GU4-39/36 PARATHOM MR11 20 36° 4.10	DRPAR-9,7-220-240-E27-140/1	5 PARATHOM PAR38 100 15°	4.14
DRR-10,5-12-653-111/24 PARATHOM AR111 75 24° 1.0,5W830 653 4.08 10,5W830 653 DRR-10,5-12-653-111/40 PARATHOM AR111 75 40° 1.0,5W830 653 4.08 10,5W830 653 DRR-11-12-653-60/24 PARATHOM PRO AR111 50 24° 4.09 12,5W927 653 4.09 12,5W927 653 DRR-11-12-653-60/24 PARATHOM PRO AR111 50 24° 4.09 12,5W930 653 4.09 12,5W927 653 DRR-11-12-653-60/40 PARATHOM PRO AR111 50 40° 4.09 12,5W930 653 4.09 12,5W927 653 DRR-15-12-653-60/24 PARATHOM PRO AR111 75 24° 4.09 16,5W927 653 4.09 16,5W927 653 DRR-15-12-653-60/24 PARATHOM PRO AR111 75 24° 4.09 16,5W930 653 4.09 16,5W940 653 DRR-15-12-653-60/40 PARATHOM PRO AR111 75 40° 4.09 16,5W927 653 4.09 16,5W927 653 DRR-15-12-653-60/40 PARATHOM PRO AR111 75 40° 4.09 16,5W927 653 4.09 4.09 4.09 4.09 4.09 4.09 4.09 4.09	DRPAR-9,7-220-240-E27-140/30	O PARATHOM PAR38 100 30°	4.14
DRR-10,5-12-G53-111/40 PARATHOM AR111 75 40° 10,5W830 G53 4.08 10,5W830 G53 DRR-11-12-G53-60/24 PARATHOM PRO AR111 50 24° 4.09 12,5W927 G53 4.09 12,5W927 G53 DRR-11-12-G53-60/24 PARATHOM PRO AR111 50 24° 4.09 12,5W927 G53 DRR-11-12-G53-60/40 PARATHOM PRO AR111 50 40° 4.09 12,5W927 G53 DRR-11-12-G53-60/40 PARATHOM PRO AR111 50 40° 4.09 12,5W927 G53 DRR-15-12-G53-60/24 PARATHOM PRO AR111 75 24° 4.09 16,5W927 G53 DRR-15-12-G53-60/24 PARATHOM PRO AR111 75 24° 4.09 16,5W930 G53 DRR-15-12-G53-60/24 PARATHOM PRO AR111 75 24° 4.09 16,5W930 G53 DRR-15-12-G53-60/40 PARATHOM PRO AR111 75 40° 4.09 16,5W927 G53 DRR-15-12-G53-60/40 PARATHOM PRO AR111 75 40° 4.09 16,5W927 G53 DRR-15-12-G53-60/40 PARATHOM PRO AR111 75 40° 4.09 16,5W930 G53 DRR-2,3-12-GU4-39/36 PARATHOM MR11 20 36° 4.10	DRR-10,5-12-G53-111/24	PARATHOM AR111 75 24°	4.08
DRR-11-12-G53-60/24 PARATHOM PRO AR111 50 24° 12,5W927 G53 DRR-11-12-G53-60/24 PARATHOM PRO AR111 50 24° 4.09 12,5W930 G53 DRR-11-12-G53-60/40 PARATHOM PRO AR111 50 40° 4.09 12,5W927 G53 DRR-11-12-G53-60/40 PARATHOM PRO AR111 50 40° 4.09 12,5W930 G53 DRR-15-12-G53-60/24 PARATHOM PRO AR111 75 24° 4.09 16,5W927 G53 DRR-15-12-G53-60/24 PARATHOM PRO AR111 75 24° 4.09 16,5W/930 G53 DRR-15-12-G53-60/24 PARATHOM PRO AR111 75 24° 4.09 16,5W/940 G53 DRR-15-12-G53-60/40 PARATHOM PRO AR111 75 40° 4.09 16,5W/927 G53 DRR-15-12-G53-60/40 PARATHOM PRO AR111 75 40° 4.09 16,5W/930 G53 DRR-15-12-G53-60/40 PARATHOM PRO AR111 75 40° 4.09 16,5W/930 G53 DRR-15-12-G53-60/40 PARATHOM PRO AR111 75 40° 4.09 16,5W/930 G53 DRR-15-12-G53-60/40 PARATHOM PRO AR111 75 40° 4.09 16,5W/930 G53 DRR-2,3-12-GU4-39/36 PARATHOM MR11 20 36° 4.10	DRR-10,5-12-G53-111/40	PARATHOM AR111 75 40°	4.08
DRR-11-12-G53-60/24 PARATHOM PRO AR111 50 24° 1.09 4.09 DRR-11-12-G53-60/40 PARATHOM PRO AR111 50 40° 2.09 4.09 DRR-11-12-G53-60/40 PARATHOM PRO AR111 50 40° 4.09 4.09 12,5W927 653 PARATHOM PRO AR111 75 24° 4.09 4.09 DRR-15-12-G53-60/24 PARATHOM PRO AR111 75 24° 4.09 4.09 16,5W927 653 PARATHOM PRO AR111 75 24° 4.09 4.09 DRR-15-12-G53-60/24 PARATHOM PRO AR111 75 24° 4.09 4.09 16,5W940 653 PARATHOM PRO AR111 75 40° 4.09 4.09 16,5W927 653 PARATHOM PRO AR111 75 40° 4.09 4.09 16,5W930 653 PARATHOM PRO AR111 75 40° 4.09 4.09 16,5W930 653 PARATHOM PRO AR111 75 40° 4.09 4.09 16,5W930 653 PARATHOM PRO AR111 75 40° 4.09 4.09 16,5W930 653 PARATHOM PRO AR111 75 40° 4.09 4.09	DRR-11-12-G53-60/24	PARATHOM PRO AR111 50 24°	4.09
DRR-11-12-G53-60/40 PARATHOM PRO AR111 50 40° 12,5W927 G53 4.09 DRR-11-12-G53-60/40 PARATHOM PRO AR111 50 40° 12,5W930 G53 4.09 DRR-15-12-G53-60/24 PARATHOM PRO AR111 75 24° 4.09 16,5W927 G53 4.09 DRR-15-12-G53-60/24 PARATHOM PRO AR111 75 24° 4.09 16,5W930 G53 4.09 DRR-15-12-G53-60/24 PARATHOM PRO AR111 75 24° 4.09 16,5W940 G53 4.09 DRR-15-12-G53-60/40 PARATHOM PRO AR111 75 40° 4.09 16,5W927 G53 DRR-15-12-G53-60/40 PARATHOM PRO AR111 75 40° 4.09 16,5W930 G53 DRR-2,3-12-GU4-39/36 PARATHOM MR11 20 36° 4.10	DRR-11-12-G53-60/24	PARATHOM PRO AR111 50 24°	4.09
DRR-11-12-G53-60/40 PARATHOM PRO AR111 50 40° 1.2,5W/930 G53 4.09 12,5W/930 G53 DRR-15-12-G53-60/24 PARATHOM PRO AR111 75 24° 4.09 16,5W/927 G53 4.09 16,5W/927 G53 DRR-15-12-G53-60/24 PARATHOM PRO AR111 75 24° 4.09 16,5W/930 G53 4.09 16,5W/940 G53 DRR-15-12-G53-60/24 PARATHOM PRO AR111 75 24° 4.09 16,5W/940 G53 4.09 16,5W/940 G53 DRR-15-12-G53-60/40 PARATHOM PRO AR111 75 40° 4.09 16,5W/927 G53 4.09 16,5W/930 G53 DRR-15-12-G53-60/40 PARATHOM PRO AR111 75 40° 4.09 16,5W/930 G53 4.09 16,5W/930 G53 DRR-2,3-12-GU4-39/36 PARATHOM MR11 20 36° 4.10	DRR-11-12-G53-60/40	PARATHOM PRO AR111 50 40°	4.09
DRR-15-12-G53-60/24 PARATHOM PRO AR111 75 24° 16,5W927 G53 4.09 DRR-15-12-G53-60/24 PARATHOM PRO AR111 75 24° 16,5W930 G53 4.09 DRR-15-12-G53-60/24 PARATHOM PRO AR111 75 24° 4.09 16,5W/940 G53 4.09 DRR-15-12-G53-60/40 PARATHOM PRO AR111 75 40° 4.09 16,5W/927 G53 DRR-15-12-G53-60/40 PARATHOM PRO AR111 75 40° 4.09 16,5W/930 G53 DRR-2,3-12-GU4-39/36 PARATHOM MR11 20 36° 4.10	DRR-11-12-G53-60/40	PARATHOM PRO AR111 50 40°	4.09
DRR-15-12-G53-60/24 PARATHOM PRO AR111 75 24° 1.05 4.09 DRR-15-12-G53-60/24 PARATHOM PRO AR111 75 24° 4.09 4.09 16,5W9940 G53 PARATHOM PRO AR111 75 40° 4.09 4.09 DRR-15-12-G53-60/40 PARATHOM PRO AR111 75 40° 4.09 4.09 DRR-15-12-G53-60/40 PARATHOM PRO AR111 75 40° 4.09 4.09 16,5W9930 G53 DRR-2,3-12-GU4-39/36 PARATHOM MR11 20 36° 4.10	DRR-15-12-G53-60/24	PARATHOM PRO AR111 75 24°	4.09
DRR-15-12-G53-60/24 PARATHOM PRO AR111 75 24° 16,5W/940 G53 4.09 DRR-15-12-G53-60/40 PARATHOM PRO AR111 75 40° 16,5W/927 G53 4.09 DRR-15-12-G53-60/40 PARATHOM PRO AR111 75 40° 4.09 16,5W/930 G53 4.09 DRR-2,3-12-GU4-39/36 PARATHOM MR11 20 36° 4.10	DRR-15-12-G53-60/24	PARATHOM PRO AR111 75 24°	4.09
DRR-15-12-G53-60/40 PARATHOM PRO AR111 75 40° 1.05 4.09 DRR-15-12-G53-60/40 PARATHOM PRO AR111 75 40° 4.09 4.09 16,5W930 G53 DRR-2,3-12-GU4-39/36 PARATHOM MR11 20 36° 4.10	DRR-15-12-G53-60/24	PARATHOM PRO AR111 75 24°	4.09
DRR-15-12-G53-60/40 PARATHOM PRO AR111 75 40° 4.09 16,5W/930 G53 DRR-2,3-12-GU4-39/36 PARATHOM MR11 20 36° 4.10	DRR-15-12-G53-60/40	PARATHOM PRO AR111 75 40°	4.09
DRR-2,3-12-GU4-39/36 PARATHOM MR11 20 36° 4.10	DRR-15-12-G53-60/40	PARATHOM PRO AR111 75 40°	4.09
	DRR-2,3-12-GU4-39/36	PARATHOM MR11 20 36°	4.10



DRR-2,9-12-GU5.3-46/36 PARATHOM MR16 20 36° 2,9W/827 GU5.3 4.05 DRR-2,9-12-GU5.3-46/36 PARATHOM MR16 20 36° 2,9W/840 GU5.3 4.05 DRR-3-12-GU5.3-46/36 PARATHOM ADV MR16 20 36° 3W/827 GU5.3 4.06 DRR-3-12-GU5.3-46/36 PARATHOM ADV MR16 20 36° 3W/830 GU5.3 4.06 DRR-3-1-12-GU4-39/30 PARATHOM ADV MR11 20 36° 4.05 4.05 ALW/827 GU3.3 PARATHOM MDV MR11 20 36° 4.05 4.05 ALW/827 GU5.3 PARATHOM MDV MR11 20 36° 4.05 4.05 ALW/827 GU5.3 PARATHOM MDV MR16 35 36° 4.05 4.05 ALW/827 GU5.3 PARATHOM ADV MR16 35 36° 4.06 4.06 MW827 GU5.3 PARATHOM ADV MR16 35 36° 4.06 4.06 ALW/840 GU5.3 PARATHOM ADV MR16 35 36° 4.06 4.06 ALW/840 GU5.3 PARATHOM ADV MR16 35 36° 4.06 4.06 MW827 GU5.3 PARATHOM ADV MR16 35 36° 4.06 4.06 MW827 GU5.3 PARATHOM ADV MR16 20 36° 4.06 4.06 MW827 GU5.3 PARATHOM ADV MR16 20 36° 4.06 4.07 MW827 GU5.3 PARATHOM ADV MR16 20 36° 4.07 4.08 MW827 GU5.3 PARATHOM ADV MR16 20 36° 4.07 <th>ILCOS</th> <th>Product name</th> <th>Page</th>	ILCOS	Product name	Page
DRR-2,9-12-GU5.3-46/36 PARATHOM MR16 20 36° 2,9W/840 GU5.3 4.05 DRR-3-12-GU5.3-46/36 PARATHOM ADV MR16 20 36° 3W/827 GU5.3 4.06 DRR-3-12-GU5.3-46/36 PARATHOM ADV MR16 20 36° 3W/830 GU5.3 4.06 DRR-3-12-GU5.3-46/36 PARATHOM ADV MR16 20 36° 3W/840 GU5.3 4.06 DRR-3,1-12-GU4-39/30 PARATHOM MOV MR11 20 36° 4.11 4.05 A,6W/827 GU5.3 ALOS 4,6W/827 GU5.3 4.05 DRR-4,6-12-GU5.3-46/36 PARATHOM MR16 35 36° 4.05 4.05 A,6W/827 GU5.3 ALOS 4,6W/840 GU5.3 4.06 DRR-5-12-GU5.3-46/36 PARATHOM ADV MR16 35 36° 4.06 5W/827 GU5.3 DRR-5-12-GU5.3-46/36 PARATHOM ADV MR16 35 36° 4.06 4.06 SW/830 GU5.3 DRR-5-12-GU5.3-46/36 PARATHOM ADV MR16 35 36° 4.06 SW/830 GU5.3 PARATHOM ADV MR16 35 36° 4.06 4.06 SW/830 GU5.3 PARATHOM ADV MR16 35 36° 4.06 4.07 SW/830 GU5.3 PARATHOM ADV MR16 35 36° 4.07 4.07 SW/840 GU5.3 PARATHOM PRO MR16 20 36° 5/SW/830 GU5.3 4.07 DRR-5-12-GU5.3-46/36 PARATHOM ADV GLOWdim MR16 20 36° 5/SW/830 GU5.3 4.06 <	DRR-2,9-12-GU5.3-46/36		4.05
DRR-3-12-GU5.3-46/36 PARATHOM ADV MR16 20 36° 3W/827 GU5.3 4.06 DRR-3-12-GU5.3-46/36 PARATHOM ADV MR16 20 36° 3W/823 GU5.3 4.06 DRR-3-12-GU5.3-46/36 PARATHOM ADV MR16 20 36° 3W/840 GU5.3 4.06 DRR-3,1-12-GU4-39/30 PARATHOM ADV MR11 20 36° 4.05 4.11 3,1W/827 GU4 PARATHOM MR16 35 36° 4.05 4.05 4,6W/827 GU5.3 PARATHOM MR16 35 36° 4.05 4.05 4,6W/827 GU5.3 PARATHOM ADV MR16 35 36° 4.06 4.05 5W/827 GU5.3 PARATHOM ADV MR16 35 36° 4.06 4.06 5W/830 GU5.3 PARATHOM ADV MR16 35 36° 4.06 4.06 5W/827 GU5.3 PARATHOM ADV MR16 35 36° 4.06 4.06 5W/827 GU5.3 PARATHOM ADV MR16 35 36° 4.06 4.06 5W/827 GU5.3 PARATHOM ADV MR16 35 36° 4.06 4.07 5W/8280 GU5.3 PARATHOM ADV MR16 35 36° 4.07 4.07 5W/827 GU5.3 PARATHOM PRO MR16 20 36° 4.07 4.07 5W/827 GU5.3 PARATHOM PRO MR16 20 36° 4.07 4.07 5W/827 GU5.3 PARATHOM PRO MR16 20 36° 4.07 4.08 5W/827 GU5.3 PARATHOM PRO MR16 35 36° 4.07 4.07<	DRR-2,9-12-GU5.3-46/36	PARATHOM MR16 20 36°	4.05
DRR-3-12-GU5.3-46/36	DRR-3-12-GU5.3-46/36	PARATHOM ADV MR16 20 36°	4.06
DRR-3,1-12-GU4-39/30	DRR-3-12-GU5.3-46/36		4.06
3,1W/827 GU4	DRR-3-12-GU5.3-46/36		4.06
A,6W/827 GU5.3	DRR-3,1-12-GU4-39/30		4.11
A,6W/840 GU5.3	DRR-4,6-12-GU5.3-46/36		4.05
5W/827 GU5.3 DRR-5-12-GU5.3-46/36 PARATHOM ADV MR16 35 36° 4.06 5W/830 GU5.3 4.06 5W/830 GU5.3 DRR-5-12-GU5.3-46/36 PARATHOM ADV MR16 35 36° 5W/840 GU5.3 4.06 5W/840 GU5.3 DRR-5-12-GU5.3-46/36 PARATHOM PR0 MR16 20 36° 5W/927 GU5.3 4.07 5W/927 GU5.3 DRR-5-12-GU5.3-46/36 PARATHOM PR0 MR16 20 36° 5W/930 GU5.3 4.07 5W/930 GU5.3 DRR-5-12-GU5.3-50/36 PARATHOM PR0 MR16 35 36° 4.07 6,1W/927 GU5.3 4.07 6,1W/927 GU5.3 DRR-6,1-12-GU5.3-46/36 PARATHOM PR0 MR16 35 36° 4.07 6,1W/930 GU5.3 4.07 6,1W/930 GU5.3 DRR-6,1-12-GU5.3-46/36 PARATHOM PR0 MR16 35 36° 4.07 6,1W/930 GU5.3 4.08 7,2W/830 GG3 DRR-7,2-12-GS3-111/24 PARATHOM AR111 50 40° 4.08 7,2W/830 GG3 4.08 7,2W/830 GG3 DRR-7,2-12-GS3-111/40 PARATHOM MR16 50 36° 4.05 7,2W/827 GU5.3 4.05 7,2W/827 GU5.3 DRR-7,2-12-GU5.3-46/36 PARATHOM MR16 50 36° 4.05 7,2W/827 GU5.3 4.05 7,2W/827 GU5.3 DRR-7,8-12-GU5.3-46/36 PARATHOM ADV MR16 50 36° 4.06 7,8W/827 GU5.3 4.06 7,8W/827 GU5.3 DRR-7,8-12-GU5.3-46/36 PARATHOM ADV MR16 50 36° 4.06 7,8W/827 GU5.3 4.06 7,8W/827 GU5.3 DRR-7,8-12-GU5.3-46/36 PARATHOM ADV MR16 50 36° 4.06 7,8W/827 GU5.3 4.06 7,8W/827 GU5.3	DRR-4,6-12-GU5.3-46/36		4.05
SW/830 GU5.3	DRR-5-12-GU5.3-46/36		4.06
SW/840 GU5.3	DRR-5-12-GU5.3-46/36		4.06
5W/927 GU5.3 DRR-5-12-GU5.3-46/36 PARATHOM PRO MR16 20 36° 5W/930 GU5.3 4.07 DRR-5-12-GU5.3-50/36 PARATHOM PRO MR16 35 36° 5.5W/827 GU5.3 4.07 DRR-6,1-12-GU5.3-46/36 PARATHOM PRO MR16 35 36° 4.07 6,1W/927 GU5.3 DRR-6,1-12-GU5.3-46/36 PARATHOM PRO MR16 35 36° 4.07 6,1W/930 GU5.3 DRR-7,2-12-G53-111/24 PARATHOM AR111 50 24° 7.2W/830 G53 4.08 DRR-7,2-12-G53-111/40 PARATHOM AR111 50 40° 7.2W/830 G53 4.05 DRR-7,2-12-GU5.3-46/36 PARATHOM MR16 50 36° 7.2W/827 GU5.3 4.05 DRR-7,2-12-GU5.3-46/36 PARATHOM MR16 50 36° 4.05 4.05 T,2W/827 GU5.3 PARATHOM ADV MR16 50 36° 4.05 4.05 T,2W/827 GU5.3 PARATHOM ADV MR16 50 36° 4.06 4.06 T,8W/827 GU5.3 PARATHOM ADV MR16 50 36° 4.06 4.06 T,8W/827 GU5.3 PARATHOM ADV MR16 50 36° 4.06 4.06 T,8W/827 GU5.3 PARATHOM ADV MR16 50 36° 4.06 4.06 T,8W/820 GU5.3 PARATHOM ADV MR16 50 36° 4.06 4.06 T,8W/820 GU5.3 PARATHOM ADV MR16 50 36° 4.06 4.06 T,8W/820 GU5.3 PARATHOM ADV MR16 50 36° 4.06	DRR-5-12-GU5.3-46/36		4.06
DRR-5-12-GU5.3-50/36	DRR-5-12-GU5.3-46/36		4.07
MR16 35 36° 5,5W/827 GU5.3	DRR-5-12-GU5.3-46/36		4.07
DRR-6,1-12-GU5.3-46/36 PARATHOM PRO MR16 35 36° 6,1W/927 GU5.3 4.07 6,1W/927 GU5.3 DRR-6,1-12-GU5.3-46/36 PARATHOM PRO MR16 35 36° 4.07 6,1W/930 GU5.3 4.07 6,1W/930 GU5.3 DRR-7,2-12-G53-111/24 PARATHOM AR111 50 24° 7,2W/930 G53 4.08 7,2W/930 G53 DRR-7,2-12-G53-111/40 PARATHOM AR111 50 40° 7,2W/930 G53 4.05 7,2W/930 G53 DRR-7,2-12-GU5.3-46/36 PARATHOM MR16 50 36° 7,2W/927 GU5.3 4.05 7,2W/927 GU5.3 DRR-7,2-12-GU5.3-46/36 PARATHOM MR16 50 36° 7,2W/927 GU5.3 4.05 7,2W/927 GU5.3 DRR-7,8-12-GU5.3-46/36 PARATHOM ADV MR16 50 36° 4.06 7,8W/927 GU5.3 4.06 7,8W/927 GU5.3 DRR-7,8-12-GU5.3-46/36 PARATHOM ADV MR16 50 36° 4.06 7,8W/930 GU5.3 4.06 7,8W/930 GU5.3 DRR-7,8-12-GU5.3-46/36 PARATHOM ADV MR16 50 36° 4.06 7,8W/927 GU5.3 4.07 7,8W/930 GU5.3 DRR-7,8-12-GU5.3-46/36 PARATHOM PRO MR16 43 36° 4.07 7,8W/930 GU5.3 4.07 7,8W/930 GU5.3 DRR-7,8-12-GU5.3-46/36 PARATHOM PRO MR16 43 36° 4.07 7,8W/930 GU5.3 4.07 7,8W/930 GU5.3 DRR-7,8-12-GU5.3-46/36 PARATHOM PRO MR16 43 36° 4.07 7,8W/930 GU5.3 4.07 7,8W/930 GU5.3 DRR-7,8-12-GU5.3-46/36 PARATHOM PRO MR16 43 36° 4.07 7,8W/930 GU5.3 4.07 7,8W/930 GU5.3 DRRR-7,8-12-GU5.3-	DRR-5-12-GU5.3-50/36		4.46
DRR-6,1-12-GU5.3-46/36 PARATHOM PRO MR16 35 36° (1W/930 GU5.3) 4.07 (6,1W/930 GU5.3) DRR-7,2-12-G53-111/24 PARATHOM AR111 50 24° 7,2W/930 GS3 4.08 7,2W/930 GS3 DRR-7,2-12-G53-111/40 PARATHOM AR111 50 40° 4.08 7,2W/930 GS3 4.05 7,2W/930 GS3 DRR-7,2-12-GU5.3-46/36 PARATHOM MR16 50 36° 7,2W/9827 GU5.3 4.05 7,2W/9827 GU5.3 DRR-7,2-12-GU5.3-46/36 PARATHOM ADV MR16 50 36° 7,2W/9840 GU5.3 4.06 7,8W/927 GU5.3 DRR-7,8-12-GU5.3-46/36 PARATHOM ADV MR16 50 36° 4.06 7,8W/927 GU5.3 4.06 7,8W/930 GU5.3 DRR-7,8-12-GU5.3-46/36 PARATHOM ADV MR16 50 36° 4.06 7,8W/930 GU5.3 4.06 7,8W/930 GU5.3 DRR-7,8-12-GU5.3-46/36 PARATHOM ADV MR16 50 36° 4.07 7,8W/930 GU5.3 4.07 7,8W/930 GU5.3 DRR-7,8-12-GU5.3-46/36 PARATHOM PRO MR16 43 36° 4.07 7,8W/930 GU5.3 4.07 7,8W/930 GU5.3 DRR-7,8-12-GU5.3-46/36 PARATHOM PRO MR16 43 36° 4.07 7,8W/930 GU5.3 4.07 7,8W/930 GU5.3 DRR-7,8-12-GU5.3-46/36 PARATHOM PRO MR16 43 36° 4.07 7,8W/930 GU5.3 4.07 7,8W/930 GU5.3 DRR-7,8-12-GU5.3-46/36 PARATHOM PRO MR16 43 36° 4.07 7,8W/930 GU5.3 4.07 7,8W/930 GU5.3 DRR-7,8-12-GU5.3-46/36 PARATHOM PRO MR16 43 36° 4.07 7,8W/930 GU5.3 4.07 7,8W/930 GU5.3 DRR-	DRR-6,1-12-GU5.3-46/36	PARATHOM PRO MR16 35 36°	4.07
DRR-7,2-12-G53-111/24 PARATHOM AR111 50 24° 7,2W/830 G53 4.08 7,2W/830 G53 DRR-7,2-12-G53-111/40 PARATHOM AR111 50 40° 7,2W/830 G53 4.08 7,2W/830 G53 DRR-7,2-12-GU5.3-46/36 PARATHOM MR16 50 36° 7,2W/827 GU5.3 4.05 7,2W/827 GU5.3 DRR-7,2-12-GU5.3-46/36 PARATHOM MR16 50 36° 7,2W/827 GU5.3 4.05 7,2W/820 GU5.3 DRR-7,8-12-GU5.3-46/36 PARATHOM ADV MR16 50 36° 7,8W/827 GU5.3 4.06 7,8W/827 GU5.3 DRR-7,8-12-GU5.3-46/36 PARATHOM ADV MR16 50 36° 4.06 7,8W/830 GU5.3 4.06 7,8W/830 GU5.3 DRR-7,8-12-GU5.3-46/36 PARATHOM ADV MR16 50 36° 4.06 7,8W/827 GU5.3 4.07 7,8W/927 GU5.3 DRR-7,8-12-GU5.3-46/36 PARATHOM PRO MR16 43 36° 4.07 7,8W/930 GU5.3 4.07 7,8W/930 GU5.3 DRR-7,8-12-GU5.3-46/36 PARATHOM PRO MR16 43 36° 4.07 7,8W/930 GU5.3 4.07 7,8W/930 GU5.3 DRR-7,8-12-GU5.3-46/36 PARATHOM PRO MR16 43 36° 4.07 7,8W/930 GU5.3 4.07 7,8W/930 GU5.3 DRR-7,8-12-GU5.3-46/36 PARATHOM PRO MR16 43 36° 4.07 7,8W/930 GU5.3 4.07 7,8W/930 GU5.3 DRR-7,8-12-GU5.3-46/36 PARATHOM BRO MR16 43 36° 4.07 7,8W/930 GU5.3 4.07 7,8W/930 GU5.3 DRR-7,8-12-GU5.3-46/36 PARATHOM BRO MR16 43 36° 4.07 7,8W/930 GU5.3 4.07 7,8W/930 GU5.3 DRRR-7,8-12-GU5.3-	DRR-6,1-12-GU5.3-46/36	PARATHOM PRO MR16 35 36°	4.07
DRR-7,2-12-G53-111/40 PARATHOM AR111 50 40° 7,2W/830 G53 4.08 7,2W/830 G53 DRR-7,2-12-GU5.3-46/36 PARATHOM MR16 50 36° 7,2W/827 GU5.3 4.05 7,2W/827 GU5.3 DRR-7,2-12-GU5.3-46/36 PARATHOM MR16 50 36° 7,2W/840 GU5.3 4.05 7,2W/840 GU5.3 DRR-7,8-12-GU5.3-46/36 PARATHOM ADV MR16 50 36° 7,8W/827 GU5.3 4.06 7,8W/827 GU5.3 DRR-7,8-12-GU5.3-46/36 PARATHOM ADV MR16 50 36° 7,8W/830 GU5.3 4.06 7,8W/840 GU5.3 DRR-7,8-12-GU5.3-46/36 PARATHOM ADV MR16 50 36° 7,8W/840 GU5.3 4.06 7,8W/840 GU5.3 DRR-7,8-12-GU5.3-46/36 PARATHOM PRO MR16 43 36° 4.07 7,8W/930 GU5.3 4.07 7,8W/930 GU5.3 DRR-7,8-12-GU5.3-46/36 PARATHOM PRO MR16 43 36° 4.07 7,8W/930 GU5.3 4.07 7,8W/930 GU5.3 DRR-7,8-12-GU5.3-46/36 PARATHOM PRO MR16 43 36° 4.07 7,8W/930 GU5.3 4.07 7,8W/930 GU5.3 DRR-7,8-12-GU5.3-46/36 PARATHOM PRO MR16 43 36° 4.07 7,8W/930 GU5.3 4.07 7,8W/930 GU5.3 DRR-7,8-12-GU5.3-46/36 PARATHOM PRO MR16 43 36° 4.07 7,8W/930 GU5.3 4.07 7,8W/930 GU5.3 DRR-7,8-12-GU5.3-46/36 PARATHOM PRO MR16 43 36° 4.07 7,8W/930 GU5.3 4.07 7,8W/930 GU5.3 DRR-7,8-12-GU5.3-46/36 PARATHOM PRO MR16 43 36° 4.07 7,8W/930 GU5.3 4.07 7,8W/930 GU5.3 DRR-7,8-12-GU5.	DRR-7,2-12-G53-111/24	PARATHOM AR111 50 24°	4.08
DRR-7,2-12-GU5.3-46/36 PARATHOM MR16 50 36° 7,2W/827 GU5.3 4.05 7,2W/827 GU5.3 DRR-7,2-12-GU5.3-46/36 PARATHOM MR16 50 36° 7,2W/827 GU5.3 4.05 7,2W/840 GU5.3 DRR-7,8-12-GU5.3-46/36 PARATHOM ADV MR16 50 36° 4.06 7,8W/827 GU5.3 4.06 7,8W/827 GU5.3 DRR-7,8-12-GU5.3-46/36 PARATHOM ADV MR16 50 36° 4.06 7,8W/830 GU5.3 4.06 7,8W/830 GU5.3 DRR-7,8-12-GU5.3-46/36 PARATHOM ADV MR16 50 36° 4.07 7,8W/927 GU5.3 4.07 7,8W/927 GU5.3 DRR-7,8-12-GU5.3-46/36 PARATHOM PRO MR16 43 36° 4.07 7,8W/930 GU5.3 4.07 7,8W/930 GU5.3 DRR-7,8-12-GU5.3-46/36 PARATHOM PRO MR16 43 36° 4.07 7,8W/930 GU5.3 4.07 7,8W/940 GU5.3 DRR-7,8-12-GU5.3-46/36 PARATHOM PRO MR16 43 36° 4.07 7,8W/927 EU5.3 4.07 7,8W/927 GU5.3 DRR-7,8-12-GU5.3-46/36 PARATHOM PRO MR16 43 36° 4.07 7,8W/927 EU7 4.16 3,5W/827 E14 DRRR-3,2-220-240-E14-84/36 PARATHOM RD 40 36° 4.16 3,5W/827 E14 4.16 3,5W/827 E27 DRRR-3,5-220-240-E27-110/36 PARATHOM ADV RD 60 36° 4.16 5,5W/827 E27 4.16 3,5W/827 E27 DRRR-5,5-220-240-E27-110/36 PARATHOM RD 80 60 36° 4.16 5,5W/827 E27 4.16 3,5W/827 E27 DRRR-5,5-220-240-E27-110/36 PARATHOM RD RD 80 60 36° 4.16 5,5W/827 E27 4.16 3,5W/827 E27 <td< td=""><td>DRR-7,2-12-G53-111/40</td><td>PARATHOM AR111 50 40°</td><td>4.08</td></td<>	DRR-7,2-12-G53-111/40	PARATHOM AR111 50 40°	4.08
DRR-7,2-12-GU5.3-46/36 PARATHOM MR16 50 36° 7,2W/840 GU5.3 4.05 7,2W/840 GU5.3 DRR-7,8-12-GU5.3-46/36 PARATHOM ADV MR16 50 36° 4.06 7,8W/827 GU5.3 DRR-7,8-12-GU5.3-46/36 PARATHOM ADV MR16 50 36° 4.06 7,8W/830 GU5.3 DRR-7,8-12-GU5.3-46/36 PARATHOM ADV MR16 50 36° 4.06 7,8W/840 GU5.3 DRR-7,8-12-GU5.3-46/36 PARATHOM PRO MR16 43 36° 4.07 7,8W/927 GU5.3 DRR-7,8-12-GU5.3-46/36 PARATHOM PRO MR16 43 36° 4.07 7,8W/930 GU5.3 DRR-7,8-12-GU5.3-46/36 PARATHOM PRO MR16 43 36° 4.07 7,8W/930 GU5.3 DRR-7,8-12-GU5.3-46/36 PARATHOM PRO MR16 43 36° 4.07 7,8W/930 GU5.3 DRRR-3,2-220-240-E14-84/36 PARATHOM RD 0 M16 43 36° 4.07 7,8W/930 GU5.3 DRRR-3,2-220-240-E27-85/36 PARATHOM RD 0 40 36° 3,5W/827 E14 DRRR-3,5-220-240-E27-85/36 PARATHOM ADV R50 40 36° 4.16 3,5W/827 E14 DRRR-5,5-220-240-E27-110/36 PARATHOM R0 60 36° 4.16 5,5W/827 E27 DRRR-5,5-220-240-E27-95/36 PARATHOM R63 60 36° 4.16 5,5W/827 E27 DRRR-5,5-220-240-E27-110/36 PARATHOM R0 R0 80 60 36° 5,5W/827 E27 DRRR-5,5-220-240-E27-110/36 PARATHOM R0 R0 80 60 36° 4.16 5,5W/827 E27 DRRR-5,5-220-240-E27-95/36 PARATHOM R0 R0 80 60 36° 5,5W/827 E27 DRRR-5,5-220-240-E27-95/36 PARATHOM R0 R0 80 60 36°	DRR-7,2-12-GU5.3-46/36	PARATHOM MR16 50 36°	4.05
DRR-7,8-12-GU5.3-46/36 PARATHOM ADV MR16 50 36° 7,8W/827 GU5.3 4.06 7,8W/827 GU5.3 DRR-7,8-12-GU5.3-46/36 PARATHOM ADV MR16 50 36° 4.06 7,8W/830 GU5.3 4.06 7,8W/830 GU5.3 DRR-7,8-12-GU5.3-46/36 PARATHOM ADV MR16 50 36° 4.06 7,8W/840 GU5.3 4.07 7,8W/827 GU5.3 DRR-7,8-12-GU5.3-46/36 PARATHOM PRO MR16 43 36° 4.07 7,8W/927 GU5.3 4.07 7,8W/927 GU5.3 DRR-7,8-12-GU5.3-46/36 PARATHOM PRO MR16 43 36° 4.07 7,8W/930 GU5.3 4.07 7,8W/940 GU5.3 DRR-7,8-12-GU5.3-46/36 PARATHOM PRO MR16 43 36° 4.07 7,8W/927 E14 4.16 3,5W/827 E14 DRRR-3,2-220-240-E14-84/36 PARATHOM R50 40 36° 4.16 3,5W/827 E27 4.16 3,5W/827 E27 DRRR-3,5-220-240-E27-110/36 PARATHOM ADV R50 40 36° 4.16 5,5W/827 E27 4.16 3,5W/827 E27 DRRR-5,5-220-240-E27-110/36 PARATHOM R63 60 36° 4.16 5,5W/827 E27 4.16 3,5W/827 E27 DRRR-5,5-220-240-E27-110/36 PARATHOM R63 60 36° 4.16 5,5W/827 E27 4.16 3,5W/827 E27 DRRR-5,5-220-240-E27-110/36 PARATHOM R63 60 36° 4.16 5,5W/827 E27 4.16 3,5W/827 E27 DRRR-5,5-220-240-E27-110/36 PARATHOM R63 60 36° 4.17 5,5W/827 E27 4.16 3,5W/827 E27 DRRR-5,5-220-240-E27-110/36 PARATHOM ADV R63 60 36° 4.17 5,5W/827 E27 4.17 3,5W/827 E27 <td< td=""><td>DRR-7,2-12-GU5.3-46/36</td><td>PARATHOM MR16 50 36°</td><td>4.05</td></td<>	DRR-7,2-12-GU5.3-46/36	PARATHOM MR16 50 36°	4.05
DRR-7,8-12-GU5.3-46/36 PARATHOM ADV MR16 50 36° 7,8W/390 GU5.3 4.06 7,8W/390 GU5.3 DRR-7,8-12-GU5.3-46/36 PARATHOM ADV MR16 50 36° 7,8W/390 GU5.3 4.06 7,8W/340 GU5.3 DRR-7,8-12-GU5.3-46/36 PARATHOM PRO MR16 43 36° 7,8W/3927 GU5.3 4.07 7,8W/3927 GU5.3 DRR-7,8-12-GU5.3-46/36 PARATHOM PRO MR16 43 36° 7,8W/393 GU5.3 4.07 7,8W/393 GU5.3 DRR-7,8-12-GU5.3-46/36 PARATHOM PRO MR16 43 36° 7,8W/394 GU5.3 4.07 7,8W/394 GU5.3 DRRR-3,2-220-240-E14-84/36 PARATHOM RS0 40 36° 3,5W/827 E14 4.16 3,5W/827 E14 DRRR-3,2-220-240-E27-85/36 PARATHOM RDV RS0 40 36° 4.16 3,5W/827 E14 4.16 3,5W/827 E14 DRRR-5-220-240-E27-110/36 PARATHOM R80 60 36° 5,5W/827 E27 4.16 3,5W/827 E27 DRRR-5-220-240-E27-95/36 PARATHOM R80 60 36° 4.16 5,5W/827 E27 4.16 3,5W/827 E27 DRRR-5,5-220-240-E27-110/36 PARATHOM R80 60 36° 4.17 5,5W/827 E27 4.17 3,5W/827 E27 DRRR-5,5-220-240-E27-19/36 PARATHOM ADV R80 60 36° 4.17 5,5W/827 E27 4.17 3,5W/827 E27 DRRR-5,5-220-240-E27-95/36 PARATHOM ADV R80 60 36° 4.17 6,5W/827 E27 4.17 3,5W/827 E27 DRRR-5,5-220-240-E27-95/36 PARATHOM ADV R80 60 36° 4.17 6,5W/827 E27 DRRR-5,5-220-240-E27-95/36 PARATHOM ADV R80 60	DRR-7,8-12-GU5.3-46/36	PARATHOM ADV MR16 50 36°	4.06
DRR-7,8-12-GU5.3-46/36 PARATHOM ADV MR16 50 36° 7,8W/940 GU5.3 4.06 7,8W/940 GU5.3 DRR-7,8-12-GU5.3-46/36 PARATHOM PRO MR16 43 36° 4.07 7,8W/927 GU5.3 4.07 7,8W/927 GU5.3 DRR-7,8-12-GU5.3-46/36 PARATHOM PRO MR16 43 36° 4.07 7,8W/930 GU5.3 4.07 7,8W/940 GU5.3 DRR-7,8-12-GU5.3-46/36 PARATHOM PRO MR16 43 36° 7,8W/940 GU5.3 4.07 7,8W/940 GU5.3 DRRR-3,2-220-240-E14-84/36 PARATHOM R50 40 36° 3,5W/827 E14 4.16 3,5W/827 E27 DRRR-3,5-220-240-E27-85/36 PARATHOM ADV R50 40 36° 4.16 3,5W/827 E27 4.16 3,5W/827 E27 DRRR-5-220-240-E27-110/36 PARATHOM R80 60 36° 4.16 5,5W/827 E27 4.16 3,5W/827 E27 DRRR-5-220-240-E27-110/36 PARATHOM R63 60 36° 4.16 5,5W/827 E27 4.16 3,5W/827 E27 DRRR-5,5-220-240-E27-110/36 PARATHOM R63 60 36° 4.16 5,5W/827 E27 4.16 3,5W/827 E27 DRRR-5,5-220-240-E27-110/36 PARATHOM R63 60 36° 4.17 5,5W/827 E27 4.16 3,5W/827 E27 DRRR-5,5-220-240-E27-110/36 PARATHOM R63 60 36° 4.17 5,5W/827 E27 4.16 3,5W/827 E27 DRRR-5,5-220-240-E27-110/36 PARATHOM ADV R63 60 36° 4.17 6,5W/827 E27 4.16 3,5W/827 E27 DRRR-5,5-220-240-E27-10/36 PARATHOM ADV R63 60 36° 4.17 6,5W/827 E27	DRR-7,8-12-GU5.3-46/36	PARATHOM ADV MR16 50 36°	4.06
DRR-7,8-12-GU5.3-46/36 PARATHOM PRO MR16 43 36° 7,8W/927 GU5.3 4.07 7,8W/927 GU5.3 DRR-7,8-12-GU5.3-46/36 PARATHOM PRO MR16 43 36° 7,8W/930 GU5.3 4.07 7,8W/930 GU5.3 DRR-7,8-12-GU5.3-46/36 PARATHOM PRO MR16 43 36° 7,8W/940 GU5.3 4.07 7,8W/940 GU5.3 DRRR-3,2-220-240-E14-84/36 PARATHOM R50 40 36° 3,5W/827 E14 4.16 3,5W/827 E17 DRRR-3,2-220-240-E27-85/36 PARATHOM R50 40 36° 3,5W/827 E17 4.16 3,5W/827 E14 DRRR-3,5-220-240-E27-110/36 PARATHOM R80 60 36° 4.16 5,5W/827 E27 4.16 3,5W/827 E27 DRRR-5-220-240-E27-110/36 PARATHOM R83 60 36° 4.16 5,5W/827 E27 4.16 3,5W/827 E27 DRRR-5,5-220-240-E27-110/36 PARATHOM R83 60 36° 4.17 5,5W/827 E27 4.17 3,5W/827 E27 DRRR-5,5-220-240-E27-19/36 PARATHOM ADV R80 60 36° 4.17 5,5W/827 E27 4.17 3,5W/827 E27 DRRR-5,5-220-240-E27-19/36 PARATHOM ADV R80 60 36° 4.17 4.17 5,5W/827 E27 4.17 3,5W/827 E27 DRRR-5,5-220-240-E27-19/36 PARATHOM ADV R80 60 36° 4.17 4.17 6.17 6.17 6.17 6.17 6.17 6.17 6.17 6	DRR-7,8-12-GU5.3-46/36	PARATHOM ADV MR16 50 36°	4.06
DRR-7,8-12-GU5.3-46/36 PARATHOM PRO MR16 43 36° 7,8W/390 GU5.3 4.07 7,8W/390 GU5.3 DRR-7,8-12-GU5.3-46/36 PARATHOM PRO MR16 43 36° 7,8W/940 GU5.3 4.07 7,8W/940 GU5.3 DRRR-3,2-220-240-E14-84/36 PARATHOM R50 40 36° 3,5W/827 E14 4.16 3,5W/827 E17 DRRR-3,2-220-240-E27-85/36 PARATHOM R50 40 36° 3,5W/827 E27 4.16 3,5W/827 E14 DRRR-3,5-220-240-E27-110/36 PARATHOM ADV R50 40 36° 4.17 5,5W/827 E27 4.16 3,5W/827 E27 DRRR-5-220-240-E27-110/36 PARATHOM R63 60 36° 4.16 5,5W/827 E27 DRRR-5,5-220-240-E27-110/36 PARATHOM R04 N0 R0 60 36° 4.17 5,5W/827 E27 DRRR-5,5-220-240-E27-110/36 PARATHOM ADV R06 60 36° 4.17 5,5W/827 E27 DRRR-5,5-220-240-E27-19/36 PARATHOM ADV R06 60 36° 4.17 6,5W/827 E27 DRRR-5,5-220-240-E27-95/36 PARATHOM ADV R06 60 36° 4.17 6,5W/827 E27	DRR-7,8-12-GU5.3-46/36	PARATHOM PRO MR16 43 36°	4.07
DRRR-7,8-12-GU5.3-46/36	DRR-7,8-12-GU5.3-46/36	PARATHOM PRO MR16 43 36°	4.07
DRRR-3,2-220-240-E14-84/36	DRR-7,8-12-GU5.3-46/36	PARATHOM PRO MR16 43 36°	4.07
DRRR-3,2-220-240-E27-85/36 PARATHOM R50 40 36° 3,5W/827 E27 4.16 DRRR-3,5-220-240-E14-85/36 PARATHOM ADV R50 40 36° 4.17 3,5W/827 E14 DRRR-5-220-240-E27-110/36 PARATHOM R80 60 36° 4.16 5,5W/827 E27 DRRR-5-220-240-E27-95/36 PARATHOM R63 60 36° 5,5W/827 E27 4.16 DRRR-5,5-220-240-E27-110/36 PARATHOM ADV R80 60 36° 5,5W/827 E27 4.17 DRRR-5,5-220-240-E27-195/36 PARATHOM ADV R80 60 36° 5,5W/827 E27 4.17 DRRR-5,5-220-240-E27-95/36 PARATHOM ADV R80 60 36° 4.17 4.17	DRRR-3,2-220-240-E14-84/36	PARATHOM R50 40 36°	4.16
DRRR-3,5-220-240-E14-85/36	DRRR-3,2-220-240-E27-85/36	PARATHOM R50 40 36°	4.16
DRRR-5-220-240-E27-110/36 PARATHOM R80 60 36° 5,5W/827 E27 4.16 DRRR-5-220-240-E27-95/36 PARATHOM R83 60 36° 5,5W/827 E27 4.16 DRRR-5,5-220-240-E27-110/36 PARATHOM ADV R80 60 36° 5,5W/827 E27 4.17 DRRR-5,5-220-240-E27-95/36 PARATHOM ADV R63 60 36° 4.17 4.17 DRRR-5,5-220-240-E27-95/36 PARATHOM ADV R63 60 36° 4.17 4.17	DRRR-3,5-220-240-E14-85/36	PARATHOM ADV R50 40 36°	4.17
DRRR-5-220-240-E27-95/36 PARATHOM R63 60 36° 5,5WW8Z7 E27 4.16 DRRR-5,5-220-240-E27-110/36 PARATHOM ADV R80 60 36° 5,5WW8Z7 E27 4.17 DRRR-5,5-220-240-E27-95/36 PARATHOM ADV R63 60 36° 4.17 4.17	DRRR-5-220-240-E27-110/36	PARATHOM R80 60 36°	4.16
DRRR-5,5-220-240-E27-110/36 PARATHOM ADV R80 60 36° 4.17 5,5W/827 E27 DRRR-5,5-220-240-E27-95/36 PARATHOM ADV R63 60 36° 4.17	DRRR-5-220-240-E27-95/36	PARATHOM R63 60 36°	4.16
DRRR-5,5-220-240-E27-95/36 PARATHOM ADV R63 60 36° 4.17	DRRR-5,5-220-240-E27-110/36	PARATHOM ADV R80 60 36°	4.17
	DRRR-5,5-220-240-E27-95/36	PARATHOM ADV R63 60 36°	4.17

ILCOS	Product name	Page
DRT-16,5-230-S14s-1000	LEDinestra ADV 75 16,5W/827 S14s FR	4.53
DRT-5-230-S14d-300	LEDinestra 25 5W/827 S14d FR	4.52
DRT-5-230-S14s-300	LEDinestra 25 5W/827 S14s FR	4.52
DRT-6-230-S14d-300	LEDinestra ADV 25 6W/827 S14d FR	4.53
DRT-6-230-S14s-300	LEDinestra ADV 25 6W/827 S14s FR	4.53
DRT-8,5-230-S14d-500	LEDinestra 40 8,5W/827 S14d FR	4.52
DRT-8,5-230-S14s-500	LEDinestra 40 8,5W/827 S14s FR	4.52
DRT-9-230-S14d-500	LEDinestra ADV 38 9W/827 S14d FR	4.53
DRT-9-230-S14s-500	LEDinestra ADV 38 9W/827 S14s FR	4.53
FD-10/827-E-G13-26/470	L 10 W/827	9.16
FD-13/640-E-G5-16/517	L 13 W/640	9.12
FD-13/765-E-G5-16/517	L 13 W/765	9.12
FD-13/827-E-G5-16/517	L 13 W/827	9.11
FD-13/830-E-G5-16/517	L 13 W/830	9.11
FD-13/840-E-G5-16/517	L 13 W/840	9.11
FD-13/930-E-G5-16/517	L 13 W/930	9.10
FD-15/827-E-G13-26/438	L 15 W/827	9.16
FD-15/830-E-G13-26/438	L 15 W/830	9.16
FD-15/840-E-G13-26/438	L 15 W/840	9.16
FD-15/865-E-G13-26/438	L 15 W/865	9.16
FD-15/954-E-G13-26/438	L 15 W/954	9.21
FD-16/827-E-G13-26/720	L 16 W/827	9.16
FD-16/830-E-G13-26/600	L 16 W/830 ES	9.18
FD-16/830-E-G13-26/720	L 16 W/830	9.16
FD-16/840-E-G13-26/600	L 16 W/840 ES	9.18
FD-16/840-E-G13-26/720	L 16 W/840	9.16
FD-16/930-E-G13-26/720	L 16 W/930	9.21
FD-18/827-E-G13-26/600	L 18 W/827	9.16
FD-18/830-E-G13-26/600	L 18 W/830	9.16
FD-18/830-E-G13-26/600	L 18 W/830 XT	9.19
FD-18/830-E-G13-26/600	L 18 W/830 XXT	9.20
FD-18/835-E-G13-26/600	L 18 W/835	9.16
FD-18/840-E-G13-26/600	L 18 W/840	9.16
FD-18/840-E-G13-26/600	L 18 W/840 XT	9.19
FD-18/840-E-G13-26/600	L 18 W/840 XXT	9.20
FD-18/865-E-G13-26/600	L 18 W/865	9.16
FD-18/865-E-G13-26/600	L 18 W/865 XT	9.19
FD-18/865-E-G13-26/600	L 18 W/865 XXT	9.20
FD-18/880-E-G13-26/600	L 18 W/880	9.16
FD-18/930-E-G13-26/600	L 18 W/930	9.21
FD-18/940-E-G13-26/600	L 18 W/940	9.21
FD-18/950-E-G13-26/600	L 18 W/950	9.22
FD-18/954-E-G13-26/600	L 18 W/954 L 18 W/965	9.21
FD-18/965-E-G13-26/600		
FD-18/965-E-G13-26/600 FD-18/B-G13-26/600	L 18 W/965 L 18 W/67	9.23
		9.25
FD-18/G-G13-26/600 FD-18/R-G13-26/600	L 18 W/66 L 18 W/60	9.25
FD-20/640-LC/-/N-Fa6-38/600	L XL 20 W/640	9.25
FD-20/640-LC/-/P/-G13-38/600	L SA 20 W/640	9.35
FD-23/830-E-G13-26/970	L 23 W/830	9.34
	L 23 W/840	
FD-23/840-E-G13-26/970 FD-30/827-E-G13-26/895	L 23 W/840 L 30 W/827	9.16
FD-30/830-E-G13-26/895	L 30 W/830	9.16
FD-30/830-E-G13-26/895	L 30 W/840	
D-30/040-E-013-20/093	L 30 W/040	9.16



ILCOS	Product name	Page	ILCOS	Product name
FD-30/865-E-G13-26/895	L 30 W/865	9.16	FD-58/B-G13-26/1500	L 58 W/67
FD-30/880-E-G13-26/895	L 30 W/880	9.16	FD-58/G-G13-26/1500	L 58 W/66
FD-30/930-E-G13-26/895	L 30 W/930	9.21	FD-58/R-G13-26/1500	L 58 W/60
FD-30/965-E-G13-26/895	L 30 W/965	9.23	FD-6/640-E-G5-16/212	L 6 W/640
FD-30/B-G13-26/895	L 30 W/67	9.25	FD-6/640-E-G5-16/212	Emergency Lighting 6 W/640
FD-32/830-E-G13-26/1200	L 32 W/830 ES	9.18	FD-6/830-E-G5-16/212	L 6 W/830
FD-32/840-E-G13-26/1200	L 32 W/840 ES	9.18	FD-6/840-E-G5-16/212	Emergency Lighting 6 W/840
FD-36/40/1B-E-G13-26/1200	L 36 W/840 SPS	9.28	FD-6/930-E-G5-16/212	L 6 W/930
FD-36/76-E-G13-26/1200	L 36 W/76	9.26	FD-65/640-LC/-/N-Fa6-38/1500	L XL 65 W/640
FD-36/76-E-G13-26/970	L 36 W/76-1	9.26	FD-65/640-LC/-/P/-G13-38/150	0 L SA 65 W/640
FD-36/827-E-G13-26/1200	L 36 W/827	9.16	FD-70/835-E-G13-26/1800	L 70 W/835
FD-36/827-E-G13-26/970	L 36 W/827-1	9.27	FD-70/840-E-G13-26/1800	L 70 W/840
FD-36/830-E-G13-26/1200	L 36 W/830	9.16	FD-8/640-E-G5-16/288	L 8 W/640
FD-36/830-E-G13-26/1200	L 36 W/830 XT	9.19	FD-8/640-E-G5-16/288	Emergency Lighting 8 W/640
FD-36/830-E-G13-26/1200	L 36 W/830 XXT	9.20	FD-8/765-E-G5-16/288	L 8 W/765
FD-36/830-E-G13-26/970	L 36 W/830-1	9.27	FD-8/827-E-G5-16/288	L 8 W/827
FD-36/835-E-G13-26/1200	L 36 W/835	9.16	FD-8/830-E-G5-16/288	L 8 W/830
FD-36/840-E-G13-26/1200	L 36 W/840	9.16	FD-8/840-E-G5-16/288	L 8 W/840
FD-36/840-E-G13-26/1200	L 36 W/840 XT	9.19	FD-8/840-E-G5-16/288	Emergency Lighting 8 W/840
FD-36/840-E-G13-26/1200	L 36 W/840 XXT	9.20	FD-8/930-E-G5-16/288	L 8 W/930
FD-36/840-E-G13-26/970	L 36 W/840-1	9.27	FD/V-30-E-G13-26/895	L 30 W/77
FD-36/865-E-G13-26/1200	L 36 W/865	9.16	FD/V-36-E-G13-26/1200	L 36 W/77
FD-36/865-E-G13-26/1200	L 36 W/865 XT	9.19	FD/V-58-E-G13-26/1500	L 58 W/77
FD-36/865-E-G13-26/1200	L 36 W/865 XXT	9.20	FDH-11/730-/P/-	FM 11 W/730
FD-36/880-E-G13-26/1200	L 36 W/880	9.16	W4,3x8,5d-7/422	
FD-36/930-E-G13-26/1200	L 36 W/930	9.21	FDH-11/740-/P/-	FM 11 W/740
FD-36/940-E-G13-26/1200	L 36 W/940	9.21	W4,3x8,5d-7/422	FM 44 W/700
FD-36/950-E-G13-26/1200	L 36 W/950	9.22	FDH-11/760-/P/- W4 3v8 5d-7/422	FM 11 W/760
FD-36/954-E-G13-26/1200	L 36 W/954	9.21	W4,3x8,5d-7/422 FDH-13/730-/P/-	FM 13 W/730
FD-36/954-E-G13-26/970	L 36 W/954-1	9.21	W4,3x8,5d-7/523	1 W 13 W//30
FD-36/965-E-G13-26/1200	L 36 W/965	9.21	FDH-13/740-/P/-	FM 13 W/740
FD-36/965-E-G13-26/1200	L 36 W/965	9.23	W4,3x8,5d-7/523	
FD-36/B-G13-26/1200	L 36 W/67	9.25	FDH-13/760-/P/-	FM 13 W/760
FD-36/G-G13-26/1200	L 36 W/66	9.25	W4,3x8,5d-7/523	
FD-36/R-G13-26/1200	L 36 W/60	9.25	FDH-13/830-L/P/-G5-16/549	HE ES 13 W/830
FD-38/830-E-G13-26/1047	L 38 W/830	9.16	FDH-13/840-L/P/-G5-16/549	HE ES 13 W/840
FD-38/840-E-G13-26/1047	L 38 W/840	9.16	FDH-13/865-L/P/-G5-16/549	HE ES 13 W/865
FD-4/640-E-G5-16/136	L 4 W/640	9.12	FDH-14/827-L/P/-G5-16/549	HE 14 W/827
FD-40/640-LC/-/N-Fa6-38/120		9.35	FDH-14/830-L/P/-G5-16/549	HE 14 W/830
FD-40/640-LC/-/P/-G13-38/120		9.34	FDH-14/835-L/P/-G5-16/549	HE 14 W/835
FD-51/830-E-G13-26/1500	L 51 W/830 ES	9.18	FDH-14/840-L/P/-G5-16/549	HE 14 W/840
FD-51/840-E-G13-26/1500	L 51 W/840 ES	9.18	FDH-14/865-L/P/-G5-16/549	HE 14 W/865
FD-58/40/1B-E-G13-26/1500	L 58 W/840 SPS	9.28	FDH-14/880-L/P/-G5-16/549	HE 14 W/880
FD-58/827-E-G13-26/1500	L 58 W/827	9.16	FDH-19/830-L/P/-G5-16/849	HE ES 19 W/830
FD-58/830-E-G13-26/1500	L 58 W/830	9.16	FDH-19/840-L/P/-G5-16/849	HE ES 19 W/840
FD-58/830-E-G13-26/1500	L 58 W/830 XT	9.19	FDH-19/865-L/P/-G5-16/849	HE ES 19 W/865
FD-58/830-E-G13-26/1500	L 58 W/830 XXT	9.20	FDH-20/840-L/P/-G5-16/549	H0 ES 20 W/840
FD-58/835-E-G13-26/1500	L 58 W/835	9.16	FDH-20/865-L/P/-G5-16/549	H0 ES 20 W/865
FD-58/840-E-G13-26/1500	L 58 W/840	9.16	FDH-21/827-L/P/-G5-16/849	HE 21 W/827
FD-58/840-E-G13-26/1500	L 58 W/840 XT	9.19	FDH-21/830-L/P/-G5-16/849	HE 21 W/830
FD-58/840-E-G13-26/1500	L 58 W/840 XXT	9.20	FDH-21/840-L/P/-G5-16/849	HE 21 W/840
FD-58/865-E-G13-26/1500	L 58 W/865	9.16	FDH-21/865-L/P/-G5-16/849	HE 21 W/865
FD-58/865-E-G13-26/1500	L 58 W/865 XT	9.19	FDH-21/880-L/P/-G5-16/849	HE 21 W/880
FD-58/865-E-G13-26/1500	L 58 W/865 XXT	9.20	FDH-24/827-L/P/-G5-16/549	H0 24 W/827
FD-58/880-E-G13-26/1500	L 58 W/880	9.16	FDH-24/830-L/P/-G5-16/549	H0 24 W/830
FD-58/930-E-G13-26/1500	L 58 W/930	9.21	FDH-24/840-L/P/-G5-16/549	H0 24 W/840
FD-58/940-E-G13-26/1500	L 58 W/940	9.21	FDH-24/865-L/P/-G5-16/549	H0 24 W/865
FD-58/950-E-G13-26/1500	L 58 W/950	9.22	FDH-24/880-L/P/-G5-16/549	H0 24 W/880
FD-58/954-E-G13-26/1500	L 58 W/954	9.21	FDH-24/940-L/P/-G5-16/549	H0 24 W/940
FD-58/965-E-G13-26/1500	L 58 W/965	9.21	FDH-24/965-L/P/-G5-16/549	H0 24 W/965
FD-58/965-E-G13-26/1500	L 58 W/965	9.23	FDH-25/827-L/P/-G5-16/1149	HE ES 25 W/827

9.25 9.25 9.25 9.12 9.13

9.11

9.14 9.10 9.35 9.34 9.16 9.16 9.12

9.13 9.12 9.11 9.11 9.11

9.14 9.10 9.24 9.24 9.24 9.33 9.33 9.33 9.33 9.33 9.33 9.04 9.04 9.04 9.02 9.02 9.02 9.02 9.02 9.02 9.04 9.04 9.04 9.05 9.05 9.02 9.02 9.02 9.02 9.02 9.03 9.03 9.03 9.03 9.03 9.08 9.08

ILCOS	Product name	Page	ILCOS	Product name	Page
FDH-25/830-L/P/-G5-16/1149	HE ES 25 W/830	9.04	FDH-8/760-/P/-W4,3x8,5d-7/320	FM 8 W/760	9.33
FDH-25/840-L/P/-G5-16/1149	HE ES 25 W/840	9.04	FDH-80/827-L/P/-G5-16/1449	HO 80 W/827	9.03
FDH-25/865-L/P/-G5-16/1149	HE ES 25 W/865	9.04	FDH-80/830-L/P/-G5-16/1449	H0 80 W/830	9.03
FDH-28/827-L/P/-G5-16/1149	HE 28 W/827	9.02	FDH-80/830-L/P/-G5-16/1449	H0 XT 80 W/830	9.07
FDH-28/830-L/P/-G5-16/1149	HE 28 W/830	9.02	FDH-80/840-L/P/-G5-16/1449	H0 80 W/840	9.03
FDH-28/835-L/P/-G5-16/1149	HE 28 W/835	9.02	FDH-80/840-L/P/-G5-16/1449	H0 XT 80 W/840	9.07
FDH-28/835-L/P/-G5-16/1149	H0 24 W/835	9.03	FDH-80/865-L/P/-G5-16/1449	HO 80 W/865	9.03
FDH-28/840-L/P/-G5-16/1149	HE 28 W/840	9.02	FDH-80/865-L/P/-G5-16/1449	H0 XT 80 W/865	9.07
FDH-28/865-L/P/-G5-16/1149 FDH-28/880-L/P/-G5-16/1149	HE 28 W/865 HE 28 W/880	9.02	FDU-18/830-E-2G13-26/310 FDU-18/840-E-2G13-26/310	L U 18 W/830 L U 18 W/840	9.31
FDH-32/827-L/P/-G5-16/1449	HE ES 32 W/827	9.04	FDU-36/830-E-2G13-26/570	L UK 36 W/830	9.30
FDH-32/830-L/P/-G5-16/1449	HE ES 32 W/830	9.04	FDU-36/830-E-2G13-26/607	L U 36 W/830	9.31
FDH-32/840-L/P/-G5-16/1449	HE ES 32 W/840	9.04	FDU-36/840-E-2G13-26/570	L UK 36 W/840	9.30
FDH-32/865-L/P/-G5-16/1449	HE ES 32 W/865	9.04	FDU-36/840-E-2G13-26/570	L UK 36 W/840	9.31
FDH-34/840-L/P/-G5-16/849	H0 ES 34 W/840	9.05	FDU-36/840-E-2G13-26/607	L U 36 W/840	9.31
FDH-34/865-L/P/-G5-16/849	HO ES 34 W/865	9.05	FDU-58/830-E-2G13-26/765	L U 58 W/830	9.31
FDH-35/827-L/P/-G5-16/1449	HE 35 W/827	9.02	FDU-58/840-E-2G13-26/765	L U 58 W/840	9.31
FDH-35/830-L/P/-G5-16/1449	HE 35 W/830	9.02	FSC-22/827-E-G10q-29/216	L 22 W/827	9.32
FDH-35/840-L/P/-G5-16/1449	HE 35 W/840	9.02	FSC-22/840-E-G10q-29/216	L 22 W/840	9.32
FDH-35/840-L/P/-G5-16/1449	HE XT 35 W/840	9.06	FSC-22/865-E-G10q-29/216	L 22 W/865	9.32
FDH-35/865-L/P/-G5-16/1449	HE 35 W/865	9.02	FSC-32/827-E-G10q-29/305	L 32 W/827	9.32
FDH-35/865-L/P/-G5-16/1449	HE XT 35 W/865	9.06	FSC-32/840-E-G10q-29/305	L 32 W/840	9.32
FDH-39/827-L/P/-G5-16/849	HO 39 W/827	9.03	FSC-32/865-E-G10q-29/305	L 32 W/865	9.32
FDH-39/830-L/P/-G5-16/849	HO 39 W/830	9.03	FSC-40/840-E-G10q-29/406	L 40 W/840	9.32
FDH-39/840-L/P/-G5-16/849	HO 39 W/840	9.03	FSC-40/865-E-G10q-29/406	L 40 W/865	9.32
FDH-39/865-L/P/-G5-16/849	HO 39 W/865	9.03	FSCH-22/827-L/P-2Gx13-16/22		9.15
FDH-45/830-L/P/-G5-16/1449	H0 ES 45 W/830	9.05	FSCH-22/830-L/P-2Gx13-16/225		9.15
FDH-45/840-L/P/-G5-16/1449	H0 ES 45 W/840	9.05	FSCH-22/840-L/P-2Gx13-16/22		9.15
FDH-45/865-L/P/-G5-16/1449	H0 ES 45 W/865	9.05	FSCH-22/865-L/P-2Gx13-16/225		9.15
FDH-49/827-L/P/-G5-16/1449 FDH-49/830-L/P/-G5-16/1449	HO 49 W/827	9.03	FSCH-40/827-L/P-2Gx13-16/300		9.15
FDH-49/830-L/P/-G5-16/1449	HO 49 W/830 HO XT 49 W/830	9.03	FSCH-40/830-L/P-2Gx13-16/300 FSCH-40/840-L/P-2Gx13-16/300		9.15
FDH-49/840-L/P/-G5-16/1449	HO 49 W/840	9.03	FSCH-40/865-L/P-2Gx13-16/300		9.15
FDH-49/840-L/P/-G5-16/1449	H0 XT 49 W/840	9.07	FSCH-55/827-L/P-2Gx13-16/300		9.15
FDH-49/865-L/P/-G5-16/1149	HO XT 49 W/865	9.07	FSCH-55/830-L/P-2Gx13-16/300		9.15
FDH-49/865-L/P/-G5-16/1449	HO 49 W/865	9.03	FSCH-55/840-L/P-2Gx13-16/300		9.15
FDH-49/880-L/P/-G5-16/1449	HO 49 W/880	9.03	FSCH-55/865-L/P-2Gx13-16/300		9.15
FDH-49/940-L/P/-G5-16/1449	HO 49 W/940	9.08	FSD-11/827-I-G23	DULUX S 11 W/827	12.10
FDH-49/965-L/P/-G5-16/1449	HO 49 W/965	9.08	FSD-11/830-I-G23	DULUX S 11 W/830	12.10
FDH-50/827-L/P/-G5-16/1149	H0 ES 50 W/827	9.05	FSD-11/840-I-G23	DULUX S 11 W/840	12.10
FDH-50/830-L/P/-G5-16/1149	H0 ES 50 W/830	9.05	FSD-18/827-E-2G11-43,9/217	DULUX L 18 W/827 2G11	12.13
FDH-50/840-L/P/-G5-16/1149	H0 ES 50 W/840	9.05	FSD-18/830-E-2G10-90/122	DULUX F 18 W/830 2G10	12.19
FDH-50/865-L/P/-G5-16/1149	HO ES 50 W/865	9.05	FSD-18/830-E-2G11-43,9/217	DULUX L 18 W/830 2G11	12.13
FDH-54/827-L/P/-G5-16/1149	HO 54 W/827	9.03	FSD-18/840-E-2G10-90/122	DULUX F 18 W/840 2G10	12.19
FDH-54/830-L/P/-G5-16/1149	H0 54 W/830	9.03	FSD-18/840-E-2G11-43,9/217	DULUX L 18 W/840 2G11	12.13
FDH-54/830-L/P/-G5-16/1149	H0 XT 54 W/830	9.07	FSD-18/840-E-2G11-43,9/217	DULUX L XT 18 W/840 2G11	12.18
FDH-54/840-L/P/-G5-16/1149	H0 54 W/840	9.03	FSD-18/930-E-2G11-43,9/217	DULUX L 18 W/930 2G11	12.17
FDH-54/840-L/P/-G5-16/1149	H0 XT 54 W/840	9.07	FSD-18/940-E-2G11-43,9/217	DULUX L 18 W/940 2G11	12.17
FDH-54/865-L/P/-G5-16/1149 FDH-54/865-L/P/-G5-16/1149	HO 54 W/865 HO XT 54 W/865	9.03	FSD-18/954-E-2G11-43,9/217 FSD-24/827-E-2G11-43,9/317	DULUX L 18 W/954 2G11 DULUX L 24 W/827 2G11	12.17
FDH-54/880-L/P/-G5-16/1149	HO 54 W/880	9.03	FSD-24/830-E-2G10-90/165	DULUX F 24 W/830 2G10	12.13
FDH-54/940-L/P/-G5-16/1449	HO 54 W/940	9.08	FSD-24/830-E-2G11-43,9/317	DULUX L 24 W/830 2G11	12.13
FDH-54/965-L/P/-G5-16/1449	H0 54 W/965	9.08	FSD-24/840-E-2G10-90/165	DULUX F 24 W/840 2G10	12.19
FDH-6/730-/P/-W4,3x8,5d-7/21		9.33	FSD-24/840-E-2G11-43,9/317	DULUX L 24 W/840 2G11	12.13
FDH-6/740-/P/-W4,3x8,5d-7/21		9.33	FSD-24/840-E-2G11-43,9/317	DULUX L XT 24 W/840 2G11	12.18
FDH-73/827-L/P/-G5-16/1449	H0 ES 73 W/827	9.05	FSD-24/930-E-2G11-43,9/317	DULUX L 24 W/930 2G11	12.17
FDH-73/830-L/P/-G5-16/1449	H0 ES 73 W/830	9.05	FSD-24/954-E-2G11-43,9/317	DULUX L 24 W/954 2G11	12.17
FDH-73/840-L/P/-G5-16/1449	H0 ES 73 W/840	9.05	FSD-36/827-E-2G11-43,9/411	DULUX L 36 W/827 2G11	12.13
FDH-73/865-L/P/-G5-16/1449	H0 ES 73 W/865	9.05	FSD-36/830-E-2G10-90/217	DULUX F 36 W/830 2G10	12.19
FDH-8/730-/P/-W4,3x8,5d-7/32		9.33	FSD-36/830-E-2G11-43,9/411	DULUX L 36 W/830 2G11	12.13
FDH-8/740-/P/-W4,3x8,5d-7/32	0 FM 8 W/740	9.33	FSD-36/835-E-2G11-43,9/411	DULUX L 36 W/835 2G11	12.13



ILCOS	Product name	Page
FSD-36/840-E-2G10-90/217	DULUX F 36 W/840 2G10	12.19
FSD-36/840-E-2G11-43,9/411	DULUX L 36 W/840 2G11	12.13
FSD-36/840-E-2G11-43,9/411	DULUX L XT 36 W/840 2G11	12.18
FSD-36/865-E-2G11-43,9/411	DULUX L 36 W/865 2G11	12.13
FSD-36/930-E-2G11-43,9/411	DULUX L 36 W/930 2G11	12.15
FSD-36/954-E-2G11-43,9/411	DULUX L 36 W/954 2G11	12.15
FSD-5/827-I-G23	DULUX S 5 W/827	12.10
FSD-5/840-I-G23	DULUX S 5 W/840	12.10
FSD-7/827-I-G23	DULUX S 7 W/827	12.10
FSD-7/827-I-G23	DULUX S 7 W/827	12.10
FSD-7/830-I-G23	DULUX S 7 W/830	12.10
FSD-7/840-I-G23	DULUX S 7 W/840	12.10
FSD-9/827-I-G23	DULUX S 9 W/827	12.10
FSD-9/830-I-G23	DULUX S 9 W/830 DULUX S 9 W/840	12.10
FSD-9/840-I-G23		12.10
FSD//L-18/830-E-2G11-43,9/209		12.16
FSD//L-18/840-E-2G11-43,9/209		12.16
FSD//L-24/830-E-2G11-43,9/309		12.16
FSD//L-24/840-E-2G11-43,9/309 FSDH-11/827-/P/-2G7	DULUX S/E 11 W/827	12.16
FSDH-11/830-/P/-2G7	DULUX S/E 11 W/830	
FSDH-11/840-/P/-2G7	DULUX S/E 11 W/840	12.12
FSDH-26/840-/P/-2G11-43,9/53		12.09
FSDH-26/840-/P/-2G11-43,9/53		12.17
FSDH-28/840-/P/-2G11-43,9/56		12.17
FSDH-40/830-/P/-2G11-43,9/53		12.17
FSDH-40/840-/P/-2G11-43.9/53		12.13
FSDH-40/865-/P/-2G11-43,9/53		12.13
FSDH-40/954-/P/-2G11-43,9/53		12.17
FSDH-55/827-/P/-2G11-43,9/53		12.13
FSDH-55/830-/P/-2G11-43,9/53		12.13
FSDH-55/835-/P/-2G11-43,9/53		12.13
FSDH-55/840-/P/-2G11-43,9/53		12.13
FSDH-55/865-/P/-2G11-43,9/53		12.13
FSDH-55/930-/P/-2G11-43,9/53		12.15
FSDH-55/954-/P/-2G11-43,9/53	3 DULUX L 55 W/954 2G11	12.15
FSDH-7/827-/P/-2G7	DULUX S/E 7 W/827	12.12
FSDH-7/830-/P/-2G7	DULUX S/E 7 W/830	12.12
FSDH-7/840-/P/-2G7	DULUX S/E 7 W/840	12.12
FSDH-80/830-/P/-2G11-43,9/56	5 DULUX L 80 W/830 2G11	12.13
FSDH-80/840-/P/-2G11-43,9/56	5 DULUX L 80 W/840 2G11	12.13
FSDH-9/827-/P/-2G7	DULUX S/E 9 W/827	12.12
FSDH-9/830-/P/-2G7	DULUX S/E 9 W/830	12.12
FSDH-9/840-/P/-2G7	DULUX S/E 9 W/840	12.12
FSDH//L//H-40/840-/P/-	DULUX L 40 W/840 2G11	12.16
2G11-43,9/533 FSDH//L//H-55/840-/P/-	DULUX L 55 W/840 2G11	12.16
2G11-43,9/533 FSDH//L//H-80/840-/P/- 2G11-43,9/565	DULUX L 80 W/840 2G11	12.16
FSM-13/830-I-GX24d-1	DULUX T PLUS 13 W/830	12.02
FSM-13/840-I-GX24d-1	DULUX T PLUS 13 W/840	12.02
FSM-18/827-I-GX24d-2	DULUX T PLUS 18 W/827	12.02
FSM-18/830-I-GX24d-2	DULUX T PLUS 18 W/830	12.02
FSM-18/840-I-GX24d-2	DULUX T PLUS 18 W/840	12.02
FSM-26/827-I-GX24d-3	DULUX T PLUS 26 W/827	12.02
FSM-26/830-I-GX24d-3	DULUX T PLUS 26 W/830	12.02
FSM-26/840-I-G2X4d-3	DULUX T PLUS 26 W/840	12.02
FSMH-13/827-/P/-GX24q-1	DULUX T/E PLUS 13 W/827	12.03
FSMH-13/830-/P/-GX24q-1	DULUX T/E PLUS 13 W/830	12.03
FSMH-13/840-/P/-GX24q-1	DULUX T/E PLUS 13 W/840	12.03

ILCOS	Product name	Page
FCMII 10/007 /D/ CV04~ 0	DULLIV T/F DLUC 10 W/007	10.00
FSMH-18/827-/P/-GX24q-2 FSMH-18/830-/P/-GX24q-2	DULUX T/E PLUS 18 W/827 DULUX T/E PLUS 18 W/830	12.03
FSMH-18/840-/P/-GX24q-2	DULUX T/E PLUS 18 W/840	12.03
FSMH-26/827-/P/-GX24q-3	DULUX T/E PLUS 26 W/827	12.03
FSMH-26/830-/P/-GX24q-3	DULUX T/E PLUS 26 W/830	12.03
FSMH-26/840-/P/-GX24q-3	DULUX T/E PLUS 26 W/840	12.03
FSMH-32/827-/P/-GX24q-3	DULUX T/E PLUS 32 W/827	12.03
FSMH-32/830-/P/-GX24q-3	DULUX T/E PLUS 32 W/830	12.03
FSMH-32/840-/P/-GX24q-3	DULUX T/E PLUS 32 W/840	12.03
FSMH-42/827-/P/-GX24q-4	DULUX T/E PLUS 42 W/827	12.03
FSMH-42/830-/P/-GX24q-4	DULUX T/E PLUS 42 W/830	12.03
FSMH-42/840-/P/-GX24q-4	DULUX T/E PLUS 42 W/840	12.03
FSMH//L//H-26/830-/P/-GX24q-3		12.05
FSMH//L//H-26/840-/P/-GX24q-3		12.05
FSMH//L//H-32/830-/P/-GX24q-3		12.05
FSMH//L//H-32/840-/P/-GX24q-3		12.05
FSMH//L//H-42/830-/P/-GX24q-4		12.05
FSMH//L//H-42/840-/P/-GX24q-4	DULUX T/E CONSTANT 42 W/ 840	12.05
FSQ-10/827-I-G24d-1	DULUX D 10 W/827	12.06
FSQ-10/830-I-G24d-1	DULUX D 10 W/830	12.06
FSQ-10/840-I-G24d-1	DULUX D 10 W/840	12.06
FSQ-13/827-I-G24d-1	DULUX D 13 W/827	12.06
FSQ-13/830-I-G24d-1	DULUX D 13 W/830	12.06
FSQ-13/840-I-G24d-1	DULUX D 13 W/840	12.06
FSQ-13/865-I-G24d-1	DULUX D 13 W/865	12.06
FSQ-18/827-I-G24d-2	DULUX D 18 W/827	12.06
FSQ-18/830-I-G24d-2	DULUX D 18 W/830	12.06
FSQ-18/840-I-G24d-2	DULUX D 18 W/840	12.06
FSQ-18/865-I-G24d-2	DULUX D 18 W/865	12.06
FSQ-26/827-I-G24d-3	DULUX D 26 W/827	12.06
FSQ-26/830-I-G24d-3	DULUX D 26 W/830	12.06
FSQ-26/840-I-G24d-3	DULUX D 26 W/840	12.07
FSQ-26/865-I-G24d-3	DULUX D 26 W/865	12.07
FSQH-10/827-/P/-G24q-1	DULUX D/E 10 W/827	12.08
FSQH-10/830-/P/-G24q-1	DULUX D/E 10 W/830	12.08
FSQH-10/840-/P/-G24q-1	DULUX D/E 10 W/840	12.08
FSQH-13/827-/P/-G24q-1	DULUX D/E 13 W/827	12.08
FSQH-13/830-/P/-G24q-1	DULUX D/E 13 W/830	12.08
FSQH-13/840-/P/-G24q-1	DULUX D/E 13 W/840	12.08
FSQH-18/827-/P/-G24q-2	DULUX D/E 18 W/827	12.08
FSQH-18/830-/P/-G24q-2	DULUX D/E 18 W/830	12.08
FSQH-18/840-/P/-G24q-2	DULUX D/E 18 W/840	12.08
FSQH-18/865-/P/-G24q-2	DULUX D/E 18 W/865	12.08
FSQH-26/827-/P/-G24q-3	DULUX D/E 26 W/827	12.08
FSQH-26/830-/P/-G24q-3	DULUX D/E 26 W/830	12.08
FSQH-26/840-/P/-G24q-3	DULUX D/E 26 W/840	12.08
FSQH-26/865-/P/-G24q-3	DULUX D/E 26 W/865	12.08
FSS-16/827-E-GR10q	CFL SQUARE 16 W/827 GR10Q	12.21
FSS-16/827-I-GR8 FSS-16/835-E-GR10q	CFL SQUARE 16 W/827 GR8	12.20
FSS-16/835-E-GR10q FSS-16/835-I-GR8	CFL SQUARE 16 W/835 GR10Q CFL SQUARE 16 W/835 GR8	12.21
		12.20
FSS-24/827-E-2G10-90/165	DULUX F 24 W/827 2G10 CFL SQUARE 28 W/827 GR10Q	12.19
FSS-28/827-E-GR10q	CFL SQUARE 28 W/827 GR10Q	12.21
FSS-28/827-I-GR8 FSS-28/835-E-GR10q	CFL SQUARE 28 W/827 GR8	12.20
FSS-28/835-I-GR8	CFL SQUARE 28 W/835 GR8	12.20
. 33 20/000 i aliu	5. 2 340/112 23 W/003 GH0	12.20

ILCOS	Product name	Page
FSS-36/827-E-2G10-90/217	DULUX F 36 W/827 2G10	12.19
FSS-38/827-E-GR10q	CFL SQUARE 38 W/827 GR10Q	12.21
FSS-38/835-E-GR10q	CFL SQUARE 38 W/835 GR10Q	12.21
HAGS//UB-20-12-GU5,3-51/36	DECOSTAR 51 ALU 20 W 12 V 36° GU5.3	13.34
HAGS//UB-35-12-GU5,3-51/36	DECOSTAR 51 ALU 35 W 12 V 36° GU5.3	13.34
HAGS//UB-50-12-GU5,3-51/36	DECOSTAR 51 ALU 50 W 12 V 36° GU5.3	13.34
HAGS/UB-100-240-E27-123/30	HALOPAR 38 100 W 240 V 30° E27	13.19
HAGS/UB-20-230-GU10-51/35	HALOPAR 16 20 W 230 V 35° GU10	13.14
HAGS/UB-30-230-GU10-51/30	HALOPAR PRO 30 W 230 V 30° GU10	13.13
HAGS/UB-35-230-GU10-51/35	HALOPAR 16 35 W 230 V 35° GU10	13.14
HAGS/UB-40-230-E14-51/35	HALOPAR 16 40 W 230 V 35° E14	13.15
HAGS/UB-40-230-GU10-51/30	HALOPAR PRO 40 W 230 V 30° GU10	13.13
HAGS/UB-50-230-E27-64,5/10	HALOPAR 20 50 W 230 V 10° E27	13.17
HAGS/UB-50-230-E27-64,5/10	HALOPAR 20 50 W 230 V 10° E27	13.17
HAGS/UB-50-230-E27-64,5/30	HALOPAR 20 50 W 230 V 30° E27	13.17
HAGS/UB-50-230-E27-64,5/30	HALOPAR 20 50 W 230 V 30° E27	13.17
HAGS/UB-50-230-GU10-51/35	HALOPAR 16 50 W 230 V 35° GU10	13.14
HAGS/UB-50-230-GU10-51/35	HALOPAR 16 50 W 230 V 35° GZ10	13.14
HAGS/UB-50-240-E27-123/30	HALOPAR 38 50 W 240 V 30° E27	13.19
HAGS/UB-75-230-E27-97/10	HALOPAR 30 75 W 230 V 10° E27	13.18
HAGS/UB-75-230-E27-97/30	HALOPAR 30 75 W 230 V 30° E27	13.18
HAGS/UB-75-230-E27-97/30	HALOPAR 30 75 W 230 V 30° E27	13.18
HAGS/UB-75-230-GU10-64/30	HALOPAR 20 75 W 230 V 30° GU10	13.16
HAGS/UB-75-240-E27-123/12	HALOPAR 38 75 W 240 V 12° E27	13.19
HAGS/UB-75-240-E27-123/30	HALOPAR 38 75 W 240 V 30° E27	13.19
HDG-1000-230-R7s-191,1	HALOLINE 1000 W 230 V R7S	13.21
HDG-120-230-R7s-114,2	HALOLINE PRO 120 W 230 V R7S	13.20
HDG-120-230-R7s-74,9	HALOLINE PRO 120 W 230 V R7S	13.20
HDG-1500-230-R7s-256,1	HALOLINE 1500 W 230 V R7S	13.21
HDG-160-230-R7s-114,2	HALOLINE PRO 160 W 230 V R7S	13.20
HDG-2000-230-Fa4-334,4	HALOLINE 2000 W 230 V FA4	13.21
HDG-2000-230-R7s-333	HALOLINE 2000 W 230 V R7S	13.21
HDG-230-230-R7s-114,2	HALOLINE PRO 230 W 230 V R7S	13.20
HDG-400-230-R7s-114,2	HALOLINE PRO 400 W 230 V R7S	13.20
HDG-48-230-R7s-74,9		13.20
HDG-750-230-R7s-191,1	HALOLINE 750 W 230 V R7S	13.21
HDG-80-230-R7s-74,9	HALOLINE PRO 80 W 230 V R7S	13.20

Product name	Page
HALOSPOT 111 100 W 12 V 24° G53	13.28
HALOSPOT 111 100 W 12 V 45° G53	13.28
HALOSPOT 111 100 W 12 V 6° G53	13.28
HALOSPOT 70 20 W 12 V 24° BA15D	13.29
HALOSPOT 70 20 W 12 V 8° BA15D	13.29
HALOSPOT 48 20 W 12 V 8° GY4	13.30
HALOSPOT 48 20 W 24 V 8° GY4	13.30
HALOSPOT 111 35 W 12 V 24° G53	13.28
HALOSPOT 111 35 W 12 V 4° G53	13.28
HALOSPOT 111 35 W 6 V 4° G53	13.28
HALOSPOT 111 75 W 12 V 45° G53	13.28
DECOPIN 40 W 220240 V 40° G9	13.12
HALOSPOT 70 50 W 12 V 24° BA15D	13.29
HALOSPOT 70 50 W 12 V 8° BA15D	13.29
HALOSPOT 111 50 W 12 V 24° G53	13.28
HALOSPOT 111 50 W 12 V 4° G53	13.28
HALOSPOT 111 50 W 12 V 45° G53	13.28
HALOSPOT 111 50 W 12 V 6° G53	13.28
HALOSPOT 111 75 W 12 V 24° G53	13.28
HALOSPOT 111 75 W 12 V 6° G53	13.28
HALOSPOT 111 PRO 35 W 12 V 24° G53	13.27
HALOSPOT 111 PRO 35 W 12 V 6° G53	13.27
HALOSPOT 111 PRO 50 W 12 V 24° G53	13.27
HALOSPOT 111 PRO 50 W 12 V 40° G53	13.27
HALOSPOT 111 PRO 50 W 12 V 6° G53	13.27
HALOSPOT 111 PRO 60 W 12 V 24° G53	13.27
HALOSPOT 111 PRO 60 W 12 V 40° G53	13.27
HALOSPOT 111 PRO 60 W 12 V 6° G53	13.27
DECOSTAR 35 10 W 12 V 36° GU4	13.37
DECOSTAR 51 PRO 14 W 12 V 36° GU5.3	13.31
DECOSTAR 35 TITAN 20 W 12 V 10° GU4	13.33
DECOSTAR 35 TITAN 20 W 12 V 36° GU4	13.33
DECOSTAR 35 20 W 12 V 36° GU4	13.37
	HALOSPOT 111 100 W 12 V 24° G53 HALOSPOT 111 100 W 12 V 45° G53 HALOSPOT 111 100 W 12 V 6° C53 HALOSPOT 70 20 W 12 V 24° BA15D HALOSPOT 70 20 W 12 V 28° BA15D HALOSPOT 48 20 W 12 V 8° G44 HALOSPOT 111 35 W 12 V 24° G53 HALOSPOT 111 50 W 12 V 24° G53 HALOSPOT 111 75 W 12 V 24° G53 HALOSPOT 111 PRO 35 W 12 V 24° G53 HALOSPOT 111 PRO 50 W 12 V 24° G53 HALOSPOT 111 PRO 50 W 12 V 24° G53 HALOSPOT 111 PRO 50 W 12 V 24° G53 HALOSPOT 111 PRO 50 W 12 V 24° G53 HALOSPOT 111 PRO 50 W 12 V 24° G53 HALOSPOT 111 PRO 50 W 12 V 24° G53 HALOSPOT 111 PRO 60 W 12 V 24° G53 HALOSPOT 111 PRO 60 W 12 V 24° G53 HALOSPOT 111 PRO 60 W 12 V 24° G53 HALOSPOT 111 PRO 60 W 12 V 24° G53 HALOSPOT 111 PRO 60 W 12 V 24° G53 HALOSPOT 111 PRO 60 W 12 V 24° G53 HALOSPOT 111 PRO 60 W 12 V 24° G53 HALOSPOT 111 PRO 60 W 12 V 24° G53 HALOSPOT 111 PRO 60 W 12 V 24° G53 HALOSPOT 111 PRO 60 W 12 V 24° G53 HALOSPOT 111 PRO 60 W 12 V 24° G53 HALOSPOT 111 PRO 60 W 12 V 24° G53 HALOSPOT 111 PRO 60 W 12 V 24° G53 HALOSPOT 111 PRO 60 W 12 V 24° G53 HALOSPOT 111 PRO 60 W 12 V 24° G53 HALOSPOT 111 PRO 60 W 12 V 24° G53 HALOSPOT 111 PRO 60 W 12 V 24° G53



ILCOS	Product name	Page
HRGS//UB-20-12-GU5,3-51/10	DECOSTAR 51 TITAN 20 W 12 V 10° GU5.3	13.32
HRGS//UB-20-12-GU5,3-51/36	DECOSTAR 51 TITAN 20 W 12 V 36° GU5.3	13.32
HRGS//UB-20-12-GU5,3-51/60	DECOSTAR 51 TITAN 20 W 12 V 60° GU5.3	13.32
HRGS//UB-20-12-GU5.3-51/36	DECOSTAR 51S 20 W 12 V 36° GU5.3	13.36
HRGS//UB-35-12-GU4-35/10	DECOSTAR 35 TITAN 35 W 12 V 10° GU4	13.33
HRGS//UB-35-12-GU4-35/36	DECOSTAR 35 TITAN 35 W 12 V 36° GU4	13.33
HRGS//UB-35-12-GU4-35/36	DECOSTAR 35 35 W 12 V 36° GU4	13.37
HRGS//UB-35-12-GU5,3-51/10	DECOSTAR 51 TITAN 35 W 12 V 10° GU5.3	13.32
HRGS//UB-35-12-GU5,3-51/24	DECOSTAR 51 TITAN 35 W 12 V 24° GU5.3	13.32
HRGS//UB-35-12-GU5,3-51/36	DECOSTAR 51 TITAN 35 W 12 V 36° GU5.3	13.32
HRGS//UB-35-12-GU5,3-51/36	DECOSTAR 51S 35 W 12 V 36° GU5.3	13.36
HRGS//UB-35-12-GU5,3-51/60	DECOSTAR 51 TITAN 35 W 12 V 60° GU5.3	13.32
HRGS//UB-50-12-GU5,3-51/10	DECOSTAR 51 TITAN 50 W 12 V 10° GU5.3	13.32
HRGS//UB-50-12-GU5,3-51/24	DECOSTAR 51 TITAN 50 W 12 V 24° GU5.3	13.32
HRGS//UB-50-12-GU5,3-51/36	DECOSTAR 51 TITAN 50 W 12 V 36° GU5.3	13.32
HRGS//UB-50-12-GU5,3-51/36	DECOSTAR CB 50 W 12 V 36° GU5.3	13.35
HRGS//UB-50-12-GU5,3-51/36	DECOSTAR 51S 50 W 12 V 36° GU5.3	13.36
HRGS//UB-50-12-GU5,3-51/60	DECOSTAR 51 TITAN 50 W 12 V 60° GU5.3	13.32
HRGS//UBIB-14-12-GU5,3-51/10	DECOSTAR 51 PRO 14 W 12 V 10° GU5.3	13.31
HRGS//UBIB-20-12-GU5,3-51/10		13.31
HRGS//UBIB-20-12-GU5,3-51/24	DECOSTAR 51 PRO 20 W 12 V 24° GU5.3	13.31
HRGS//UBIB-20-12-GU5,3-51/36		13.31
HRGS//UBIB-20-12-GU5,3-51/60	DECOSTAR 51 PRO 20 W 12 V 60° GU5.3	13.31
HRGS//UBIB-35-12-GU5,3-51/10	DECOSTAR 51 PRO 35 W 12 V 10° GU5.3	13.31
HRGS//UBIB-35-12-GU5,3-51/24	DECOSTAR 51 PRO 35 W 12 V 24° GU5.3	13.31
HRGS//UBIB-35-12-GU5,3-51/36	DECOSTAR 51 PRO 35 W 12 V 36° GU5.3	13.31
HRGS//UBIB-35-12-GU5,3-51/60		13.31
HRGS//UBIB-50-12-GU5,3-51/10		13.31
HRGS//UBIB-50-12-GU5,3-51/24	DECOSTAR 51 PRO 50 W 12 V 24° GU5.3	13.31
HRGS//UBIB-50-12-GU5,3-51/36		13.31
HRGS//UBIB-50-12-GU5,3-51/60		13.31
HSG/C/UB-20-24-G4-10/22	HALOSTAR 24 V 20 W 24 V G4	13.25
HSGS/C/AXUB-10-6-G4-10/22	HALOSTAR STARLITE 10 W 6 V G4	13.23

ILCOS	Product name	Page
HSGS/C/AXUBIB- 35-12-GY6,35-12/30	HALOSTAR PRO 35 W 12 V GY6.35	13.22
HSGS/C/AXUBIB- 50-12-GY6,35-12/30	HALOSTAR PRO 50 W 12 V GY6.35	13.22
HSGSA/C/UB-116-230-E27-73	HAL CL A 116 W 230 V E27	13.02
HSGSA/C/UB-20-230-E27-73	HAL CL A 20 W 230 V E27	13.02
HSGSA/C/UB-30-230-E27-73	HAL CL A 30 W 230 V E27	13.02
HSGSA/C/UB-46-230-E27-73	HAL CL A 46 W 230 V E27	13.02
HSGSA/C/UB-57-230-E27-73	HAL CL A 57 W 230 V E27	13.02
HSGSA/C/UB-77-230-E27-73	HAL CL A 77 W 230 V E27	13.02
HSGSB/C/UB-20-230-E14-67	HAL CL B 20 W 230 V E14	13.03
HSGSB/C/UB-30-230-E14-67	HAL CL B 30 W 230 V E14	13.03
HSGSB/C/UB-46-230-E14-67	HAL CL B 46 W 230 V E14	13.03
HSGSBW/C/UB-30-230-E14-67	HAL CL BW 30 W 230 V E14	13.04
HSGSBW/C/UB-46-230-E14-67	HAL CL BW 46 W 230 V E14	13.04
HSGSP/C/UB-20-230-E14-60	HAL CL P 20 W 230 V E14	13.05
HSGSP/C/UB-20-230-E27-60	HAL CL P 20 W 230 V E27	13.05
HSGSP/C/UB-30-230-E14-60	HAL CL P 30 W 230 V E14	13.05
HSGSP/C/UB-30-230-E27-60	HAL CL P 30 W 230 V E27	13.05
HSGSP/C/UB-46-230-E14-60	HAL CL P 46 W 230 V E14	13.05
HSGSP/C/UB-46-230-E27-60	HAL CL P 46 W 230 V E27	13.05
HSGSR/UB-20-230-E14-50/30	HAL CL R50 20 W 230 V E14	13.06
HSGSR/UB-30-230-E14-50/30	HAL CL R50 30 W 230 V E14	13.06
HSGSR/UB-30-230-E27-63/30	HAL CL R63 30 W 230 V E27	13.07
HSGSR/UB-46-230-E14-50/30	HAL CL R50 46 W 230 V E14	13.06
HSGSR/UB-46-230-E27-63/30	HAL CL R63 46 W 230 V E27	13.07
HSGST/C/UB-10-12-G4-10/22	HALOSTAR STARLITE 10 W 12 V G4	13.23
HSGST/C/UB-10-12-G4-10/22	HALOSTAR 10 W 12 V G4	13.24
HSGST/C/UB-100-230-B15D-55	HALOLUX CERAM 100 W 230 V B15D	13.09
HSGST/C/UB-100-230-E27-75	HALOLUX CERAM 100 W 230 V E27	13.09
HSGST/C/UB-150-230-B15D-55	HALOLUX CERAM 150 W 230 V B15D	13.09
HSGST/C/UB-150-230-E27-75	HALOLUX CERAM 150 W 230 V E27	13.09
HSGST/C/UB-20-12-G4-10/22	HALOSTAR STARLITE 20 W 12 V G4	13.23
HSGST/C/UB-20-12-G4-10/22	HALOSTAR 20 W 12 V G4	13.24
HSGST/C/UB-20-12-G4-10/22	HALOSTAR OVEN 20 W 12 V G4	13.26
HSGST/C/UB-20-12- GY6,35-12/30	HALOSTAR STARLITE 20 W 12 V GY6.35	13.23
HSGST/C/UB-20-230-G9-22	HALOPIN PRO 20 W 230 V G9	13.10
HSGST/C/UB-205-230-B15D-67	HALOLUX CERAM 205 W 230 V B15D	13.09
HSGST/C/UB-205-230-E27-75	HALOLUX CERAM 205 W 230 V E27	13.09
HSGST/C/UB-25-230-E14-55	HALOLUX T 25 W 230 V E14	13.08
HSGST/C/UB-25-230-G9-22	HALOPIN OVEN 25 W 230 V G9	13.11
HSGST/C/UB-33-230-G9-22	HALOPIN PRO 33 W 230 V G9	13.10
HSGST/C/UB-35-12- GY6,35-12/30	HALOSTAR STARLITE 35 W 12 V GY6.35	13.23
HSGST/C/UB-35-12- GY6,35-12/30	HALOSTAR 35 W 12 V GY6.35	13.24
HSGST/C/UB-40-230-B15D-39	HALOLUX CERAM 40 W 230 V B15D	13.09
HSGST/C/UB-40-230-E14-55	HALOLUX T 40 W 230 V E14	13.08
HSGST/C/UB-40-230-G9-22	HALOPIN OVEN 40 W 230 V G9	13.11
HSGST/C/UB-48-230-G9-22 HSGST/C/UB-5-12-G4-10/22	HALOPIN PRO 48 W 230 V G9 HALOSTAR STARLITE 5 W 12 V G4	13.10



ILCOS	Product name	Page
HSGST/C/UB-50-12- GY6,35-12/30	HALOSTAR STARLITE 50 W 12 V GY6.35	13.23
HSGST/C/UB-50-12- GY6,35-12/30	HALOSTAR 50 W 12 V GY6.35	13.24
HSGST/C/UB-60-230-B15D-39	HALOLUX CERAM 60 W 230 V B15D	13.09
HSGST/C/UB-60-230-B15D-55	HALOLUX CERAM 60 W 230 V B15D	13.09
HSGST/C/UB-60-230-E14-55	HALOLUX T 60 W 230 V E14	13.08
HSGST/C/UB-60-230-G9-22	HALOPIN PRO 60 W 230 V G9	13.10
HSGST/C/UB-70-230-B15D-55	HALOLUX CERAM 70 W 230 V B15D	13.09
HSGST/C/UB-70-230-E27-75	HALOLUX CERAM 70 W 230 V E27	13.09
HSGST/C/UB-75-12- GY6,35-12/30	HALOSTAR STARLITE 75 W 12 V GY6.35	13.23
HSGST/C/UB-90-12- GY6,35-12/30	HALOSTAR STARLITE 90 W 12 V GY6.35	13.23
HSGST/C/UBIB-25-12- GY6,35-12/30	HALOSTAR PRO 25 W 12 V GY6.35	13.22
HSGST/UB-7-12-G4-10/22	HALOSTAR PRO 7 W 12 V G4	13.22
HSGST/UB/UI-60-12- GY6,35-12/30	HALOSTAR PRO 60 W 12 V GY6.35	13.22
HSGT/C/UB-10-12-G4-10/21,5	HALOSTAR OVEN 10 W 12 V G4	13.26
HSGT/C/UB-100-24- GY6,35-12/30	HALOSTAR 24 V 100 W 24 V GY6.35	13.25
HSGT/C/UB-150-24- GY6,35-12/30	HALOSTAR 24 V 150 W 24 V GY6.35	13.25
HSGT/C/UB-5-12-G4-10/21,5	HALOSTAR OVEN 5 W 12 V G4	13.26
HSGT/C/UB-50-24-GY6,35-12/30	HALOSTAR 24 V 50 W 24 V GY6.35	13.25
HSGT/C/UBIB-14-12-G4-10/22	HALOSTAR PRO 14 W 12 V G4	13.22
IAA/B-11-240-E27-55	DECOR A BLUE 11 W 240 V E27	15.02
IAA/G-11-240-E27-55	DECOR A GREEN 11 W 240 V E27	15.02
IAA/0-11-240-E27-55	DECOR A ORANGE 11 W 240 V E27	15.02
IAA/R-11-240-E27-55	DECOR A RED 11 W 240 V E27	15.02
IAA/Y-11-240-E27-55	DECOR A YELLOW 11 W 240 V E27	15.02
IBP/F-40-240-E14-45	SPC.P OVEN FR 40 W 240 V E14	15.03
IBT/C-15-230-E14-17	SPC.T CL 15 W 230 V E14	15.04
IBT/C-15-230-E14-22	SPC.T OVEN CL 15 W 230 V E14	15.03
IBT/C-15-230-E14-26	SPC.T CL 15 W 230 V E14	15.04
IBT/F-15-230-E14-26	SPC.T FR 15 W 230 V E14	15.04
IBT/F-25-230-E14-26 MC/UB-400/637-H/E/SL-E40-	SPC.T FR 25 W 230 V E14 HQI-E 400 W/N CL	15.04
120/290 MCS/UB-100/730-H/E/SL-E27-	HQI-E 100 W/WDL CL	10.25
56/141 MCS/UB-100/842-H/E/SL-E27-	HQI-E 100 W/NDL CL	10.25
56/141 MCS/UB-150/730-H/E/SL-E27-	HQI-E 70 W/WDL CL	10.25
56/141 MCS/UB-150/730-H/E/SL-E27- 56/141	HQI-E 150 W/WDL CL	10.25
MCS/UB-150/842-H/E/SL-E27- 56/141	HQI-E 150 W/NDL CL	10.25
MCS/UB-70/842-H/E/SL-E27- 56/141	HQI-E 70 W/NDL CL	10.25
MD/UB-150/730-H/E/SL- RX7s=24-23/135/H	HQI-TS 150 W/WDL	10.18

ILCOS	Product name	Page
MD/UB-150/830-H/SL-RX7s=24- 25/132/H	HCI-TS 150 W/830 WDL PB	10.08
MD/UB-150/842-H/E/SL- RX7s=24-23/135/H	HQI-TS 150 W/NDL	10.18
MD/UB-150/856-H/E/SL- RX7s=24-23/135/H	HQI-TS 150 W/D	10.18
MD/UB-150/865-H/E/SL- RX7s=24-23/135/H	HQI-TS 150 W/CD	10.18
MD/UB-150/942-H/SL-RX7s=24- 25/132/H	HCI-TS 150 W/942 NDL PB	10.08
MD/UB-250/832-H/E/SL-Fc2- 25/162/H	HQI-TS 250 W/WDL	10.19
MD/UB-250/842-H/E/SL-Fc2- 25/162/H	HQI-TS 250 W/NDL UVS	10.19
MD/UB-250/951-H/E/SL-Fc2- 25/162/H	HQI-TS 250 W/D UVS	10.19
MD/UB-400/842-H/E/SL-Fc2- 25/162/H	HQI-TS 400 W/NDL	10.19
MD/UB-400/856-H/E/SL-Fc2- 25/162/H	HQI-TS 400 W/D	10.19
MD/UB-70/730-H/E/SL-RX7s- 19/117/H	HQI-TS 70 W/WDL	10.18
MD/UB-70/830-H/SL-RX7s- 22/114,2/H	HCI-TS 70 W/830 WDL PB	10.08
MD/UB-70/842-H/E/SL-RX7s- 19/117/H	HQI-TS 70 W/NDL	10.18
MD/UB-70/856-H/E/SL-RX7s- 19/117/H	HQI-TS 70 W/D	10.18
MD/UB-70/865-H/E/SL-RX7s- 19/117/H	HQI-TS 70 W/CD	10.18
MD/UB-70/930-H/E/SL-RX7s- 19/117/H	HCI-TS 70 W/930 WDL PB Excellence	10.09
MD/UB-70/930-H/E/L-RX7s- 19/117/H	HCI-TS 70 W/942 NDL PB Excellence	10.09
MD/UB-70/942-H/SL-RX7s- 22/114,2/H	HCI-TS 70 W/942 NDL PB	10.08
ME/UB-1000/638-H/E/SL-E40- 165/380/V	HQI-E 1000 W/N	10.28
ME/UB-250/637-H/S/SL-E40- 88,9/216	HQI-E 250 W/N/SI CO	10.28
ME/UB-250/952-H/E/SL-E40- 120/290	HQI-E 400 W/D PRO	10.28
ME/UB-250/952-H/E/SL-E40- 91/226	HQI-E 250 W/D PRO	10.28
ME/UB-35/830-H/E/SL-E27- 71/156	HCI-ET 35 W/830 SUPER 4Y	10.14
ME/UB-400/637-H/E/SL-E40- 120/290	HQI-E 400 W/N CO	10.28
ME/UB-400/637-H/S/SL-E40- 117,5/297	HQI-E 400 W/N/SI CO	10.28
ME/UB-50/830-H/E/SL-E27- 71/156	HCI-ET 50 W/830 SUPER 4Y	10.14
ME/UB-70/830-H/E/SL-E27- 71/156	HCI-ET 70 W/830 SUPER 4Y	10.14
MES/UB-100/730-H/E/SL-E27- 56/141	HQI-E 100 W/WDL CO	10.26
MES/UB-100/830-H/SL-E27- 57/144	HCI-E/P 100 W/830 WDL PB coated	10.11
MES/UB-100/842-H/E/SL-E27- 56/141	HQI-E 100 W/NDL CO	10.26
MES/UB-150/730-H/E/SL-E27- 56/141	HQI-E 70 W/WDL CO	10.26
MES/UB-150/730-H/E/SL-E27- 56/141	HQI-E 150 W/WDL CO	10.26
MES/UB-150/830-H/SL-E27- 57/144	HCI-E/P 150 W/830 WDL PB coated	10.11



ILCOS	Product name	Page
MES/UB-150/842-H/E/SL-E27- 56/141	HQI-E 150 W/NDL CO	10.26
MES/UB-250/952-H/E/SL-E40- 120/290	HQI-E/P 400 W/D CO	10.24
MES/UB-250/952-H/E/SL-E40- 90/226	HQI-E/P 250 W/D CO	10.24
MES/UB-35/830-H/SL-E27- 57/144	HCI-E/P 35 W/830 WDL PB coated	10.11
MES/UB-50/830-H/SL-E27- 57/144	HCI-E/P 50 W/830 WDL PB coated	10.11
MES/UB-70/830-H/SL-E27- 57/144	HCI-E/P 70 W/830 WDL PB coated	10.11
MES/UB-70/842-H/E/SL-E27- 56/141	HQI-E 70 W/NDL CO	10.26
MN-1000/844-H/E/SL-K12s=36- 41/187/H	HQI-TS 1000 W/NDL/S UVS	10.20
MN-1000/961-H/E/SL-K12s=36- 41/187/H	HQI-TS 1000 W/D/S PRO	10.20
MN-2000/61/1A-E-CABLE LUG- 41/365/p15	HQI-BT 400 W/N PLUS	10.23
MN-2000/61/1A-E-CABLE LUG- 41/365/p15	HQI-E 400W/N PLUS	10.28
MN-2000/842-E/E/SL-K12s=36- 40/274/H	HQI-TS 2000 W/N/L	10.21
MN-2000/844-E/E/SL-K12s=36- 41/187/H	HQI-TS 2000 W/NDL/S	10.20
MN-2000/861-E/E/SL-KI25s=36- 41/187/H	HQI-TS 2000 W/D/S ECG	10.20
MN-2000/960-E/E/SL-K12s=36- 41/187/H	HQI-TS 2000 W/D/S/HF	10.20
MN-2000/961-E/E/SL-K12s=36- 41/187/H	HQI-TS 2000 W/D/S	10.20
MR-150/42/1B-H-STECK- ER-95/93/P15	HQI-R 150 W/NDL/F0	10.16
MRS/UB-35/830-H/SL-E27- 95/125/10	HCI-PAR30 35 W/830 WDL PB SP	10.15
MRS/UB-35/830-H/SL-E27- 95/125/30	HCI-PAR30 35 W/830 WDL PB FL	10.15
MRS/UB-70/930-H/SL-E27- 95/125/10	HCI-PAR30 70 W/930 WDL PB SP	10.15
MRS/UB-70/930-H/SL-E27- 95/125/30	HCI-PAR30 70 W/930 WDL PB FL	10.15
MT-2000/42/2B-E/I- E40-100/430/P30	HQI-T 2000 W/N/I	10.22
MT-250/37/2B-H 133/S-E40- 57,2/248	HQI-T 250 W/N/SI	10.23
MT/UB-100/830-H/E/SL-E40- 47/210	HCI-TT 100 W/830 SUPER 4Y	10.12
MT/UB-100/830-H/SL-G12- 20/100	HCI-T 100 W/830 WDL PB	10.02
MT/UB-100/942-H/E/SL-E40- 47/210	HCI-TT 100 W/842 NDL PB	10.13
MT/UB-100/942-H/E/SL-E40- 47/210	HQI-T 250 W/N PLUS	10.23
MT/UB-100/942-H/E/SL-E40- 47/210	HQI-E 250W/N PLUS	10.28
MT/UB-100/942-H/SL-G12- 20/100	HCI-T 100 W/942 NDL PB	10.02
MT/UB-1000/635-H/E/SL-E40- 76/345/H	HQI-T 1000 W/N	10.22
10/11	HQI-T 1000 W/D	10.22
MT/UB-1000/972-H/E/SL-E40- 76/345/H		
MT/UB-1000/972-H/E/SL-E40- 76/345/H MT/UB-150/730-H/E/SL-G12- 25/84	HQI-T 150 W/WDL UVS	10.17

ILCOS	Product name	Page
MT/UB-150/830-H/SL-G12- 26/100	HCI-T 150 W/830 WDL PB	10.02
MT/UB-150/842-H/E/SL-G12- 25/84	HQI-T 150 W/NDL UVS	10.17
MT/UB-150/942-H/E/SL-E40- 47/210	HCI-TT 150 W/942 NDL PB	10.13
MT/UB-150/942-H/SL-G12- 26/100	HCI-T 150 W/942 NDL PB	10.02
MT/UB-20/830-H/L-G8,5-17/85	HCI-TC 20 W/830 WDL PB	10.05
MT/UB-20/830-H/L- GU6,5-13,3/30	HCI-TF 20 W/830 WDL PB	10.10
MT/UB-2000/642-E/E/SL-E40- 100/430/H	HQI-T 2000 W/N/E SUPER	10.22
MT/UB-2000/642-E/S/SL-E40- 100/430/H	HQI-T 2000 W/N/SN SUPER	10.22
MT/UB-2000/644-H/S/SL-E40- 100/430/H	HQI-T 2000 W/N 230 V	10.22
MT/UB-2000/972-E/E/SL-E40- 100/430/H	HQI-T 2000 W/D	10.22
MT/UB-2000/972-E/I/SL-E40- 100/430/H	HQI-T 2000 W/D/I	10.22
MT/UB-250/830-H/E/SL-E40- 47/226	HCI-TT 250 W/830 SUPER 4Y	10.12
MT/UB-250/942-H/E/SL-E40- 47/226	HCI-TT 250 W/942 NDL PB	10.13
MT/UB-250/952-H/E/SL-E40- 46/226	HQI-T 250 W/D PRO	10.23
MT/UB-35/30/1A-H- GU6,5-13,3/30	HCI-TF 35 W/930 WDL PB	10.10
MT/UB-35/830-H/E/SL-E27- 32/155	HCI-TT 35 W/830 SUPER 4Y	10.12
MT/UB-35/830-H/E/SL-G12- 20/90	HCI-T 35 W/830 WDL PB	10.02
MT/UB-35/830-H/SL-G8,5-17/85	HCI-TC 35 W/830 WDI PB	10.05
MT/UB-35/930-H/E/SL-G12-	HCI-T 35 W/930 WDL PB	10.03
20/90	Excellence	
MT/UB-35/930-H/E/SL-G8,5- 17/85	HCI-TC 35 W/930 WDL PB Excellence	10.06
MT/UB-35/930-H/SL-G12-20/9	HCI-T 35 W/930 WDL PB Shoplight	10.04
MT/UB-35/930-H/SL-G8,5-17/85	HCI-TC 35 W/930 WDL PB Shoplight	10.07
MT/UB-35/942-H/E/L-G12-20/90	HCI-T 35 W/942 NDL PB Excellence	10.03
MT/UB-35/942-H/E/L-G8,5-17/85	HCI-TC 35 W/942 NDL PB Excellence	10.06
MT/UB-35/942-H/E/L-G8,5-17/85	HQI-TS 1000W/D/S ECG	10.20
MT/UB-35/942-H/SL-G12-20/90	HCI-T 35 W/942 NDL PB	10.02
MT/UB-35/942-H/SL-G8,5-17/85		10.05
MT/UB-400/637-H/S/SL-E40- 57,2/248	HQI-T 400 W/N/SI	10.23
MT/UB-400/742-H/E/SL-E40- 46/273/H	HQI-T 400 W/N	10.23
MT/UB-400/960-H/E/SL-E40- 62/285	HQI-BT 400 W/D PRO	10.23
MT/UB-50/830-H/E/SL-E27- 32/155	HCI-TT 50 W/830 SUPER 4Y	10.12
MT/UB-50/930-H/E/SL-G12- 20/90	HCI-T 50 W/930 WDL PB Excellence	10.03
MT/UB-50/930-H/E/SL-G8,5- 17/85	HCI-TC 50 W/930 WDL PB Excellence	10.06
MT/UB-70/730-H/E/SL-G12- 25/84	HQI-T 70 W/WDL	10.17
MT/UB-70/830-H/E/SL-E27- 32/155	HCI-TT 70 W/830 SUPER 4Y	10.12
MT/UB-70/830-H/SL-G12-20/90	HCI-T 70 W/830 WDL PB	10.02

ILCOS	Product name	Page
MT///D 70/000 I//01 00 5 47/05		
MT/UB-70/830-H/SL-G8,5-17/85	HQI-T 70 W/830 WDL PB	10.05
MT/UB-70/842-H/E/SL-G12- 25/84	HQI-1 70 W/NDL 0V5	10.17
MT/UB-70/930-H/E/SL-G12-	HCI-T 70 W/930 WDL PB	10.03
20/90	Excellence	
MT/UB-70/930-H/E/SL-G8,5-	HCI-TC 70 W/930 WDL PB	10.06
17/85	Excellence	10.04
MT/UB-70/930-H/SL-G12-20/90	HCI-T 70 W/930 WDL PB Shoplight	10.04
MT/UB-70/930-H/SL-G8,5-17/85		10.07
	Shoplight	
MT/UB-70/942-H/E/L-G12-20/90		10.03
	Excellence	
MT/UB-70/942-H/E/L-G8,5-17/85	Excellence	10.06
MT/UB-70/942-H/E/SL-E27-	HCI-TT 70 W/942 NDL PB	10.13
32/155	HOLLI TO WYOTE HOELD	10.10
MT/UB-70/942-H/SL-G12-20/90	HCI-T 70 W/942 NDL PB	10.02
MT/UB-70/942-H/SL-G8,5-17/85	HCI-TC 70 W/942 NDL PB	10.05
SD-1000-E/E/H-	PLANTASTAR 1000 W	10.41
K12=30s-37,5/394		
SD-1000-E/E/H- K12=30s-37,5/394	PLANTASTAR 1000 W PLUS	10.41
SD-150-H/E/SL-RX7s24-	NAV-TS 150 W SUPER 4Y	10.38
23/138/H	10.10 10 100 11 001 211 11	10.00
SD-250-H/E/SL-Fc2-23/206/H	NAV-TS 250 W FC2	10.39
SD-400-H/E/SL-Fc2-23/206/H	NAV-TS 400 W FC2	10.39
SD-70-H/E/SL-RX7s-20/120/H	NAV-TS 70 W SUPER 4Y	10.38
SE-100-H/E/SL-E40-76/183	NAV-E 100 W SUPER 6Y	10.29
SE-100-H/E/SL-E40-76/183	NAV-E 100 W SUPER 4Y	10.30
SE-1000-H/E/SL-E40-165/355	NAV-E 1000 W E40	10.31
SE-150-H/E/SL-E40-91/226	NAV-E 150 W SUPER 6Y	10.29
SE-150-H/E/SL-E40-91/226	NAV-E 150 W SUPER 4Y	10.30
SE-250-H/E/SL-E40-91/226	NAV-E 250 W SUPER 6Y	10.29
SE-250-H/E/SL-E40-91/226	NAV-E 250 W SUPER 4Y	10.30
SE-400-H/E/SL-E40-122/290	NAV-E 400 W SUPER 6Y	10.29
SE-400-H/E/SL-E40-122/290	NAV-E 400 W SUPER 4Y	10.30
SE-50-H/E/SL-E27-71/156	NAV-E 50 W SUPER 6Y	10.29
SE-50-H/E/SL-E27-71/156	NAV-E 50 W SUPER 4Y	10.30
SE-50-H/E/SL-E27-71/156	NAV-E 50 W/E E27	10.31
SE-50-H/I/S-E27-71/156 SE-70-H/E/SL-E27-71/156	NAV-E 50 W/I E27 NAV-E 70 W SUPER 6Y	10.32
SE-70-H/E/SL-E27-71/156	NAV-E 70 W SUPER 4Y	10.29
SE-70-H/E/SL-E27-71/156	NAV-E 70 W/E E27	10.31
SE-70-H/I/S-E27-71/156	NAV-E 70 W/L E27	10.32
SEQ-68-H/I/S-E27-71/152	NAV-E 68 W E27	10.33
ST-100-H/E/SL-E40-47/210	NAV-T 100 W SUPER 6Y	10.34
ST-100-H/E/SL-E40-47/210	NAV-T 100 W SUPER 4Y	10.35
ST-1000-H/E/SL-E40-66/360	NAV-T 1000 W E40	10.36
ST-1000-H/I/S-E40-66/390	NAV-T 1000 W/I 400 V E40	10.37
ST-150-H/E/SL-E40-47/210	NAV-T 150 W SUPER 6Y	10.34
ST-150-H/E/SL-E40-47/210	NAV-T 150 W SUPER 4Y	10.35
ST-250-H-E40-47/257	PLANTASTAR 250 W E40	10.40
ST-250-H/E/SL-E40-47/257	NAV-T 250 W SUPER 6Y	10.34
ST-250-H/E/SL-E40-47/257	NAV-T 250 W SUPER 4Y	10.35
ST-400-H/E-E40-47/285	PLANTASTAR 400 W E40	10.40
ST-400-H/E/SL-E40-47/285	NAV-T 400 W SUPER 6Y	10.34
ST-400-H/E/SL-E40-47/285	NAV-T 400 W SUPER 4Y	10.35
ST-50-H/E/SL-E27-39/156	NAV-T 50 W SUPER 6Y	10.34
ST-50-H/E/SL-E27-39/156	NAV-T 50 W SUPER 4Y	10.35
ST-600-E/E-E40-47/285	PLANTASTAR 600 W 400 V E40	10.40
ST-600-H/E-E40-47/285	PLANTASTAR 600 W 230 V E40	10.40
ST-600-H/E/SL-E40-47/285	NAV-T 600 W SUPER 6Y	10.34

ILCOS	Product name	Page
ST-600-H/E/SL-E40-47/285	NAV-T 600 W SUPER 4Y	10.35
ST-70-H/E/SL-E27-39/156	NAV-T 70 W SUPER 6Y	10.34
ST-70-H/E/SL-E27-39/156	NAV-T 70 W SUPER 4Y	10.35



Product	Page	Product	Page
4p4c connection cables	8.99	DECOR COLOR A	15.02
Accessories for flexible LED modules	6.62	DECOSTAR® 35	13.37
Accessories for LINEARlight – Constant Voltage 24 V	6.74	DECOSTAR® 35 TITAN	13.33
BackLED – Accessories for LED modules for light advertising	6.106	DECOSTAR® 51 ALU	13.34
and backlighting		DECOSTAR® 51 COOL BLUE®	13.35
BackLED DS Plus G15	6.100	DECOSTAR® 51 PRO	13.31
BackLED DS Plus G15 – Mounting brackets	6.109	DECOSTAR® 51 TITAN	13.32
BackLED DS Plus G15 – Mounting profile	6.108	DECOSTAR® 51S Standard	13.36
BackLED L Basic G15	6.105	DIM MCU	8.06
BackLED L Plus G15	6.98	DIM MICO	8.13
BackLED M Basic G15	6.104	DIM MULTI	8.11
BackLED M Plus G15	6.97	DIM MULTIeco	8.51
BackLED RGBW Plus G15	6.101	DIM PICO	8.12
BackLED S Plus G15	6.96	DIM SA	8.95
BackLED TW Plus G15	6.102	DRAGONeye® G2	6.25
BackLED XL Plus G15	6.99	DRAGONpuck®	6.23
BackLED XS Basic G15	6.103	DUO	8.10
BACnet DONGLE	8.71	E-BUS DALI Gateway	8.62
Basic T5 Short	9.12	EASY DMX 16x4 SO	8.25
Basic T5 Short EL	9.13	EASY Hybrid Remote	8.28
BIOLUX® T8	9.23	EASY IR CI	8.30
BoxLED® – Accessories for LED modules for light advertising and backlighting	6.107	EASY PB Coupler	8.35
BoxLED® L Plus G15	6.95	EASY PC KIT	8.34
BoxLED® M Plus G15	6.94	EASY RC	8.32
BoxLED® XS Plus G15	6.93	EASY SYS CP	8.36
COINlight® Pro	6.24	EASY Touch Panel	8.33
COLOR proof T8	9.22	EBN-OS – Inrush current limiter for OPTOTRONIC® LED drivers	7.42
Colored T8	9.25	EBN-0S – Inrush current limiter for POWERTRONIC® ECG	16.54
DALI CON 110 LI	8.91	ECG mountings – cable clamps	16.62
DALI CON 110 SO	8.92	ECG mountings – protection housings	16.61
DALI EASY III	8.26	ECO CI KIT	8.102
DALI EASY IR	8.31	ECU DALI	8.68
DALI EASY RMC	8.29	ELEMENT – Compact constant current LED drivers – Non- dimmable	7.26
DALI EASY SO	8.27	EN-SCPPH-0450-ZB	8.74
DALI HIGHBAY ADAPTER	8.88	EN-WCM-ZB-EU	8.75
DALI LS/PD BASIC	8.39	EN-WM-ZB-P3D	8.72
DALI LS/PD CI	8.84	EN-WS-SC3-ZB-WH	8.73
DALI LS/PD LI	8.83	ET-PARROT® – Electronic transformers for low-voltage halogen	16.59
DALI magic – USB to DALI programming interface	7.40	lamps	10.55
DALI MCU	8.05	FLUORA® T8	9.24
DALI MULTIeco	8.50	Glass Touch 12	8.65
DALI PCU	8.04	Glass Touch 6	8.64
DALI PRO CONT-4	8.61	Glass Touch T6R	8.66
DALI PRO PB Coupler	8.82	HALOGEN CLASSIC A	13.02
DALI PRO Sensor Coupler	8.85	HALOGEN CLASSIC B	13.03
DALI PRO Touch Panel	8.63	HALOGEN CLASSIC BW	13.04
DALI RC BASIC SO	8.38	HALOGEN CLASSIC P	13.05
DALI REP LI	8.89	HALOGEN CLASSIC R50	13.06
DALI REP SO	8.90	HALOGEN CLASSIC R63	13.07
DALI Sensor Coupler E	8.87	HALOLINE® PRO	13.20
DALI Sensor Coupler HF LS LI	8.86	HALOLINE® Standard	13.21
DALI Switch SO	8.93	HALOLUX CERAM®	13.09
DALI WCU 5 BASIC W	8.40	HALOLUX® T	13.08
DALIeco Control	8.42	HALOPIN® OVEN	13.11
DALIeco LS/PD LI	8.44	HALOPIN® PRO	13.10
DALIeco LS/PD LI NP	8.45	HALOSPOT® 111	13.28
DALIeco Remote PC KIT	8.47	HALOSPOT® 111 PRO	13.27
DALleco Swarm Adapter	8.43	HALOSPOT® 48	13.30
DECOPIN®	13.12	HALOSPOT® 70	13.29



Index of product names

Product	Page
HALOSTAR STARLITE®	13.23
HALOSTAR® 24 V	13.25
HALOSTAR® OVEN	13.26
HALOSTAR® PRO	13.22
HALOSTAR® Standard	13.24
HALOTRONIC® – Dimmer modules	16.60
HALOTRONIC® COMPACT – HTM, HTN – Electronic transformers for low-voltage halogen lamps	16.58
HALOTRONIC® HTi – Dimmable electronic transformers for low-voltage halogen lamps	16.56
HALOTRONIC® PROFESSIONAL HTL – Electronic transformers for low-voltage halogen lamps	16.57
HF LS LI	8.46
HIGH BAY	8.08
High-voltage krypton lamps, road traffic	14.09
High-voltage krypton longlife lamps, road traffic	14.10
LEDinestra®	4.52
LEDinestra® Advanced	4.53
LEDVANCE® Damp Proof	2.14
LEDVANCE® Damp Proof Housing	2.15
LEDVANCE® Downlight for 150 mm cut-outs	2.03
LEDVANCE® Downlight for 200 mm cut-outs	2.04
LEDVANCE® Floodlight Large	2.18
LEDVANCE® Floodlight Small	2.17
LEDVANCE® High Bay	2.16
LEDVANCE® Linear	2.09
LEDVANCE® Linear Power	2.10
LEDVANCE® Panel 600	2.11
LEDVANCE® Panel 625	2.12
LEDVANCE® Spot Dark-Light for 63 mm cut-outs	2.08
LEDVANCE® Spot Fire-Proof for 68 mm cut-outs	2.07
LEDVANCE® Spot for 68 mm cut-outs	2.05
LEDVANCE® Spot for 83 mm cut-outs	2.06
LEDVANCE® Surface Circular	2.13
LIGHTIFY® CLASSIC A RGBW	1.04
LIGHTIFY® CLASSIC A Tunable White	1.03
LIGHTIFY® CLASSIC A White	1.05
LIGHTIFY® CLASSIC B Tunable White	1.06
LIGHTIFY® Gateway Home	1.09
LIGHTIFY® PAR16 RGBW	1.08
LIGHTIFY® PAR16 Tunable White	1.07
LIGHTIFY® Plug	1.11
LIGHTIFY® Switch	1.10
LINEARlight ADVANCED	6.69
LINEARlight ADVANCED Overall Module	6.72
LINEARlight Colormix	6.70
LINEARlight Colormix Overall Module	6.73
LINEARlight FLEX® 200/400 Colormix G3	6.38
LINEARlight FLEX® ADVANCED 400 G3	6.34
LINEARlight FLEX® ADVANCED 400 Monochrome G3	6.35
LINEARlight FLEX® ADVANCED 800 ShortPitch G3	6.33
LINEARlight FLEX® Diffused ADVANCED 400 Monochrome SIDE G3	6.51
LINEARlight FLEX® Diffused ADVANCED 400 Monochrome TOP G3	6.49
LINEARlight FLEX® Diffused ADVANCED 400 SIDE G3	6.50
LINEARlight FLEX® Diffused ADVANCED 400 TOP G3	6.48
LINEARlight FLEX® ECO 200 G3	6.36
LINEARlight FLEX® ECO 200 Monochrome G3	6.37
LINEARlight FLEX® POWER 1200 G3	6.32
LINEARlight FLEX® POWER 2000 G3	6.31

Product	Page
LINEARlight FLEX® POWER 3000 G3	6.30
LINEARlight FLEX® POWER Tunable White G3	6.39
LINEARlight FLEX® Protect 200/400 Colormix G3	6.47
LINEARlight FLEX® Protect ADVANCED 400 G3	6.43
LINEARlight FLEX® Protect ADVANCED 400 Monochrome G3	6.44
LINEARlight FLEX® Protect ADVANCED 400/800 X G3	6.41
LINEARlight FLEX® Protect ADVANCED 800 ShortPitch G3	6.42
LINEARlight FLEX® Protect ECO 200 G3	6.45
LINEARlight FLEX® Protect ECO 200 Monochrome G3	6.46
LINEARlight FLEX® Protect POWER 1400 G3	6.40
LINEARlight POWER	6.68
LINEARlight POWER Overall Module	6.71
LMS CI BOX	8.103
Low-voltage halogen lamps, road traffic	14.03
Low-voltage halogen longlife lamps for 10 V systems, road traffic	14.02
Low-voltage over-pressure dual-coil lamps for 40 V systems, road traffic	14.08
Low-voltage over-pressure dual-coil lamps, railway	14.12
Low-voltage over-pressure lamps for 10 V systems, road traffic	14.05
Low-voltage over-pressure longlife lamps for 10 V systems, road traffic	14.06
Low-voltage over-pressure single-coil lamps for 40 V systems, road traffic	14.07
Low-voltage over-pressure single-coil lamps, railway	14.11
LS/PD AP KIT	8.101
LS/PD CI KIT	8.100
LS/PD MULTI 3	8.53
LS/PD MULTI 3 A	8.57
LS/PD MULTI 3 B	8.55
LS/PD MULTI 3 CI	8.56
LS/PD MULTI 3 FL	8.54
LUMILUX SPLIT® control T8	9.28
LUMILUX® CHIP control® T5	9.09
LUMILUX® CHIP control® T8	9.29
LUMILUX® DE LUXE T5 H0	9.08
LUMILUX® DE LUXE T5 Short	9.10
LUMILUX® DE LUXE T8	9.21
LUMILUX® T2 FM®	9.33
LUMILUX® T5 FC®	9.15
LUMILUX® T5 HE®	9.02
LUMILUX® T5 HE® ES	9.04
LUMILUX® T5 HE® XT	9.06
LUMILUX® T5 H0	9.03
LUMILUX® T5 H0 ES	9.05
LUMILUX® T5 H0 XT	9.07
LUMILUX® T5 Short	9.11
LUMILUX® T5 Short EL	9.14
LUMILUX® T8	9.16
LUMILUX® T8 1 m	9.27
	9.18
LUMILUX® T9 C LUMILUX® XT T8	9.32
	9.19
LUMILUX® XXT T8	9.20
LUXeye TM Sense 10A BT	8.16
LUXeye™ Sense DALI BT	8.15
Multilige	8.100
MULTIeco OPTOTRONIC® – Constant current LED drivers – Non-dimmable	7.27
OPTOTRONIC® – Constant current LED drivers – Non-dimmable OPTOTRONIC® – Constant current LED drivers with phase-cut	
or romonio — constant current LED unvers with phase-cut	7.28



OPTOTRONIC® – Constant voltage dimmers with 110 V OPTOTRONIC® – Constant voltage dimmers with DALI OPTOTRONIC® – Constant voltage dimmers with DMX OPTOTRONIC® – Constant voltage LED drivers 12 V OPTOTRONIC® – Constant voltage LED drivers 12 V with 110 V OPTOTRONIC® – Constant voltage LED drivers 24 V	7.36 7.34 7.35
OPTOTRONIC® – Constant voltage dimmers with DALI OPTOTRONIC® – Constant voltage dimmers with DMX OPTOTRONIC® – Constant voltage LED drivers 12 V OPTOTRONIC® – Constant voltage LED drivers 12 V with 110 V	
OPTOTRONIC® – Constant voltage LED drivers 12 V OPTOTRONIC® – Constant voltage LED drivers 12 V with 110 V	7.35
OPTOTRONIC® – Constant voltage LED drivers 12 V with 110 V	
110 V	7.33
OPTOTRONIC® – Constant voltage LED drivers 24 V	7.31
	7.32
OPTOTRONIC® – Constant voltage LED drivers 24 V with 110 V	7.30
OPTOTRONIC® - Constant voltage LED drivers 24 V with DALI	7.29
OPTOTRONIC® Cable Clamp – Driver accessories kit	7.25
OPTOTRONIC® ECO – Compact constant current LED drivers – Non-dimmable	7.23
OPTOTRONIC® FIT – Compact constant current LED drivers – Non-dimmable	7.21
OPTOTRONIC® FIT – Linear / Area constant current LED drivers – Non-dimmable	7.18
OPTOTRONIC® Intelligent – Compact constant current LED drivers – Dimmable DALI	7.19
OPTOTRONIC® Intelligent – Linear / Area constant current LED drivers – Dimmable DALI	7.15
OPTOTRONIC® Intelligent – Linear / Area constant current LED drivers – Non-dimmable	7.17
OPTOTRONIC® Intelligent Ultraflat – Linear / Area constant current LED drivers – Dimmable DALI	7.14
OPTOTRONIC® OT EASY 80	8.24
OPTOTRONIC® Outdoor – Constant current LED drivers – Non- dimmable	7.39
OPTOTRONIC® Outdoor – Constant current LED drivers with 2DIM/010 V	7.38
OPTOTRONIC® Outdoor – Constant current LED drivers with 4DIM/DALI	7.37
OSRAM CFL SQUARE® 2 pins	12.20
OSRAM CFL SQUARE® 4 pins	12.21
OSRAM DULUX® CIRCOLUX	11.07
OSRAM DULUX® CLASSIC A	11.08
OSRAM DULUX® CLASSIC B	11.09
OSRAM DULUX® CLASSIC P	11.10
OSRAM DULUX® D	12.06
OSRAM DULUX® D/E	12.08
OSRAM DULUX® F	12.19
OSRAM DULUX® GLOBE	11.11
OSRAM DULUX® INTELLIGENT FACILITY	11.02
OSRAM DULUX® INTELLIGENT LONGLIFE	11.03
OSRAM DULUX® INTELLIGENT SENSOR	11.04
OSRAM DULUX® L HE®	12.17
OSRAM DULUX® L LUMILUX®	12.13
OSRAM DULUX® L LUMILUX® DE LUXE	12.15
OSRAM DULUX® L SP	12.16
OSRAM DULUX® L XT	12.18
OSRAM DULUX® S	12.10
OSRAM DULUX® S/E	12.12
OSRAM DULUX® STICK	11.05
OSRAM DULUX® T PLUS	12.02
OSRAM DULUX® T/E CONSTANT	12.02
OSRAM DULUX® T/E PLUS	
	12.03
OSRAM DULUX® TWIST	11.06
OSRAM HALOPAR® 16 E14	13.15
OSRAM HALOPAR® 16 GU10/GZ10	13.14
OSRAM HALOPAR® 20 E27	13.17
OSRAM HALOPAR® 20 GU10	13.16
OSRAM HALOPAR® 30	13.18

Product	Page
OSRAM HALOPAR® 38	13.19
OSRAM HALOPAR® PRO	13.13
OSRAM NATURA® T8	9.26
OT Programmer – USB programming interface	7.41
PARATHOM® Advanced CLASSIC A	4.19
PARATHOM® Advanced CLASSIC B	4.21
PARATHOM® Advanced CLASSIC Globe	4.25
PARATHOM® Advanced CLASSIC P	4.23
PARATHOM® Advanced GLOWdim CLASSIC A	4.42
PARATHOM® Advanced GLOWdim CLASSIC B	4.43
PARATHOM® Advanced GLOWdim CLASSIC P	4.44
PARATHOM® Advanced GLOWdim MR16	4.46
PARATHOM® Advanced GLOWdim PAR16	4.45
PARATHOM® Advanced MR11 12 V	4.11
PARATHOM® Advanced MR16	4.06
PARATHOM® Advanced PAR16	4.03
PARATHOM® Advanced PAR20	4.12
PARATHOM® Advanced PAR30	4.13
PARATHOM® Advanced PAR38	4.15
PARATHOM® Advanced R50 63 80	4.17
PARATHOM® Advanced Retrofit CLASSIC A FILAMENT	4.27
PARATHOM® Advanced Retrofit CLASSIC A Full Glass	4.37
PARATHOM® Advanced Retrofit CLASSIC B FILAMENT	4.29
PARATHOM® Advanced Retrofit CLASSIC B Full Glass	4.39
PARATHOM® Advanced Retrofit CLASSIC P FILAMENT	4.33
PARATHOM® Advanced Retrofit CLASSIC P Full Glass	4.41
PARATHOM® CLASSIC A	4.18
PARATHOM® CLASSIC B	4.20
PARATHOM® CLASSIC Globe	4.24
PARATHOM® CLASSIC P	4.22
PARATHOM® Daylight Sensor	4.47
PARATHOM® HQL LED	4.54
PARATHOM® LEDspot111	4.08
PARATHOM® LINE R7s	4.51
PARATHOM® MR11 12 V	4.10
PARATHOM® MR16	4.05
PARATHOM® PAR16	4.02
PARATHOM® PAR38	4.14
PARATHOM® PIN G4	4.49
PARATHOM® PIN G9	4.50
PARATHOM® PRO LEDspot111	4.09
PARATHOM® PRO MR16	4.07
PARATHOM® PRO PAR16	4.04
PARATHOM® R50 63 80	4.16
PARATHOM® Retrofit CLASSIC A FILAMENT	4.26
PARATHOM® Retrofit CLASSIC A Full Glass	4.36
PARATHOM® Retrofit CLASSIC B FILAMENT	4.28
PARATHOM® Retrofit CLASSIC B Full Glass	4.38
PARATHOM® Retrofit CLASSIC BA FILAMENT	4.30
PARATHOM® Retrofit CLASSIC BW FILAMENT	4.31
PARATHOM® Retrofit CLASSIC P FILAMENT	4.32
PARATHOM® Retrofit CLASSIC P Full Glass	4.40
PARATHOM® Retrofit Classic ST FILAMENT	4.34
PARATHOM® Retrofit Globe FILAMENT	4.35
PARATHOM® SPECIAL T26	4.48
PLANTASTAR®-T	10.40
PLANTASTAR®-TS	10.41
Power Supply PS 30	8.96
POWERBALL HCI®-E/P	10.11
POWERBALL HCI®-ET SUPER 4Y	10.14

Index of product names

Product	Page	Product
POWERBALL HCI®-PAR30	10.15	PrevaLED® Linear FIT
POWERBALL HCI®-T	10.02	PrevaLED® Linear Slin
POWERBALL HCI®-T Excellence	10.03	PrevaLED® Linear Slin
POWERBALL HCI®-T Shoplight	10.04	PrevaLED® Linear Valu
POWERBALL HCI®-TC	10.05	PrevaLED® Linear Valu
POWERBALL HCI®-TC Excellence	10.06	PrevaLED® Linear Valu
POWERBALL HCI®-TC Shoplight	10.07	PrevaLED® SKY
POWERBALL HCI®-TF	10.10	QUICKTRONIC® DIM -
POWERBALL HCI®-TS	10.08	lamps
POWERBALL HCI®-TS Excellence	10.09	QUICKTRONIC® ECON
POWERBALL HCI®-TT	10.13	QUICKTRONIC® FIT 5 -
POWERBALL HCI®-TT SUPER 4Y	10.12	QUICKTRONIC® FIT 5/3
POWERSTAR HQI®-E clear	10.25	lamps QUICKTRONIC® FIT 8 -
POWERSTAR HQI®-E clear	10.27	QUICKTRONIC® FQ® -
POWERSTAR HQI®-E coated	10.26	QUICKTRONIC® INTEL
POWERSTAR HQI®-E coated	10.28	QUICKTRONIC® INTEL
POWERSTAR HQI®-E/P coated	10.24	QUICKTRONIC® INTEL
POWERSTAR HQI®-R	10.16	T5/16 mm lamps
POWERSTAR HQI®-T 10002000 W	10.22	QUICKTRONIC® INTEL
POWERSTAR HQI®-T 250400 W	10.23	T8/26 mm lamps
POWERSTAR HQI®-T G12	10.17	QUICKTRONIC® INTEL
POWERSTAR HQI®-TS – Long arc, no outer bulb for enclosed	10.21	for CFL
luminaires POWERSTAR HQI®-TS – Metal halide lamps with quartz technol-	10.10	QUICKTRONIC® INTEL
ogy for enclosed luminaires	10.19	T5/16 mm lamps
POWERSTAR HQI®-TS – Short arc, no outer bulb for enclosed	10.20	QUICKTRONIC® INTEL T8/26 mm lamps
luminaires	10.20	QUICKTRONIC® MULTI
POWERSTAR HQI®-TS Excellence	10.18	QUICKTRONIC® PROFE
POWERTRONIC® GREENHOUSE PTg – ECG for horticultural	16.53	QUICKTRONIC® PROFE
lighting		DULUX® F lamps
POWERTRONIC® INTELLIGENT PTi I - ECG for HID lamps, with	16.50	QUICKTRONIC® PROFE
cable clamp		lamps
POWERTRONIC® INTELLIGENT PTi S – ECG for HID lamps, for installation in luminaires	16.49	QUICKTRONIC® PROFE
POWERTRONIC® OUTDOOR PTo – ECG for HID lamps, for	16.48	QUICKTRONIC® PROFE
outdoor lighting	10.40	T5/16 mm and T8/26
POWERTRONIC® PT-FIT I – ECG for HID lamps, with cable clamp	16.52	QUICKTRONIC® QTz8
POWERTRONIC® PT-FIT S – ECG for HID lamps, for installation	16.51	SA-Type T12
in luminaires		SENSOR KIT
PrevaLED® Area Gen2	6.90	Shortened U-shaped 1
PrevaLED® Bar Gen2	6.91	SIRIUS® – Low-voltag
PrevaLED® COIN 111 AC G1	6.15	road traffic
PrevaLED® COIN 111 G2	6.18	SLC Gateway SLC Luminaire Contro
PrevaLED® COIN 50 AC G1	6.14	SLC Pole Controller
PrevaLED® COIN 50 G2	6.16	SPECIAL OVEN P
PrevaLED® Compact Z3	6.111	SPECIAL OVEN T
PrevaLED® Core – Accessories	6.26	SPECIAL T/FRIDGE
PrevaLED® Core AC – VDE	6.08	SSU Server
PrevaLED® Core AC G2	6.07	SSU with BACnet
PrevaLED® Core AC PRO	6.06	
PrevaLED® Core Z5	6.09	Standard high-voltage
PrevaLED® Cube + Cube AC – Accessories	6.26	Standard high-voltage
PrevaLED® Cube AC DALI	6.11	Starters
PrevaLED® Cube AC G3	6.12	Starters for series of
PrevaLED® Cube G3	6.13	Starters for single of
PrevaLED® Flat AC	6.20	SubstiTUBE® T5 Adv
PrevaLED® Flat AC – Accessories	6.27	SubstiTUBE® T8 Adv
PrevaLED® Flat AC C-EM	6.21	SubstiTUBE® T8 Adv
PrevaLED® Flat AC L-EM	6.22	SubstiTUBE® T8 Adv
PrevaLED® Flex Linear	6.86	SubstiTUBE® T8 Adv
PrevaLED® Linear AC	6.87	SubstiTUBE® T8 Adv

Product	Page
PrevaLED® Linear FIT D	6.85
PrevaLED® Linear Slim 2 CRI90	6.84
PrevaLED® Linear Slim 3	6.82
PrevaLED® Linear Value – Accessories for Linear Light Engines	6.88
PrevaLED® Linear Value 2	6.80
PrevaLED® Linear Value 3	6.78
PrevaLED® SKY	6.112
QUICKTRONIC® DIM – ECG dimmable 110 V for T8/26mm lamps	16.22
QUICKTRONIC® ECONOMIC – ECG for CFL	16.44
QUICKTRONIC® FIT 5 – ECG for T5/16 mm lamps	16.32
QUICKTRONIC® FIT 5/8 – ECG for T5/16 mm and T8/26 mm lamps	16.34
QUICKTRONIC® FIT 8 – ECG for T8/26 mm lamps	16.36
QUICKTRONIC® FQ® – ECG for T5/16 mm lamps	16.29
QUICKTRONIC® INTELLIGENT – ECG for T5/16 mm lamps	16.23
QUICKTRONIC® INTELLIGENT DALI DIM – ECG dimmable for CFL	16.14
QUICKTRONIC® INTELLIGENT DALI DIM – ECG dimmable for T5/16 mm lamps	16.08
QUICKTRONIC® INTELLIGENT DALI DIM – ECG dimmable for T8/26 mm lamps	16.12
QUICKTRONIC® INTELLIGENT DIM – ECG dimmable 110 V for CFL	16.20
QUICKTRONIC® INTELLIGENT DIM – ECG dimmable 110 V for T5/16 mm lamps	16.16
QUICKTRONIC® INTELLIGENT DIM – ECG dimmable 110 V for T8/26 mm lamps	16.19
QUICKTRONIC® MULTIWATT – ECG for CFL	16.42
QUICKTRONIC® PROFESSIONAL – ECG for CFL	16.46
QUICKTRONIC® PROFESSIONAL – ECG for DULUX® L and DULUX® F lamps	16.39
QUICKTRONIC® PROFESSIONAL – ECG for T5/16 mm – circular lamps	16.41
QUICKTRONIC® PROFESSIONAL – ECG for T5/16 mm lamps	16.27
QUICKTRONIC® PROFESSIONAL OPTIMAL – ECG for CFL, T5/16 mm and T8/26 mm lamps	16.30
QUICKTRONIC® QTz8 – ECG for T8/26 mm lamps	16.38
SA-Type T12	9.34
SENSOR KIT	8.102
Shortened U-shaped T8	9.30
SIRIUS® – Low-voltage halogen lamps with dichroic reflector, road traffic	14.04
SLC Gateway	8.80
SLC Luminaire Controller	8.78
SLC Pole Controller	8.79
SPECIAL OVEN P	15.03
SPECIAL OVEN T	15.03
SPECIAL T/FRIDGE	15.04
SSU Server	8.69
SSU with BACnet	8.70
Standard high-voltage lamps, road traffic	14.10
Standard high-voltage longlife lamps, road traffic	14.11
Starters Starters for parise energtion at 220 V AC	9.38
Starters for series operation at 230 V AC	9.37
Starters for single operation at 230 V AC	9.36
SubstiTUBE® T5 Advanced HF/Advanced U0 HF	5.08
SubstiTUBE® T8 Advanced Connected	5.09
SubstiTUBE® T8 Advanced EM	5.04
SubstiTUBE® T8 Advanced HF	5.05
SubstiTUBE® T8 Advanced Universal	5.07
SubstiTUBE® T8 Advanced U0 EM	5.06



Index of product names

Product	Page
SubstiTUBE® T8 Value EM	5.02
SubstiTUBE® T8 VALUE HF	5.03
Touch DIM® LS LI	8.21
Touch DIM® LS/PD LI	8.22
Touch DIM® RC	8.20
Touch DIM® RMC	8.19
Touch DIM® WCU	8.18
U-shaped T8	9.31
User Remote	8.48
VALUE Flex 1500	6.52
VALUE Flex 600	6.54
VALUE Flex 900	6.53
VALUE Flex Eco	6.55
VALUE Flex IP Eco	6.59
VALUE Flex Protect 1300	6.56
VALUE Flex Protect 600	6.58
VALUE Flex Protect 900	6.57
VIALOX® NAV®-E	10.31
VIALOX® NAV®-E Plug-in	10.33
VIALOX® NAV®-E SUPER 4Y®	10.30
VIALOX® NAV®-E SUPER 6Y	10.29
VIALOX® NAV®-E/I	10.32
VIALOX® NAV®-T	10.36
VIALOX® NAV®-T SUPER 4Y®	10.35
VIALOX® NAV®-T SUPER 6Y	10.34
VIALOX® NAV®-T/I	10.37
VIALOX® NAV®-TS	10.39
VIALOX® NAV®-TS SUPER 4Y®	10.38
Vintage 1906 Halogen	3.03
Vintage 1906 LED	3.04
Vintage 1906 PenduLum PRO	3.05
VISION	8.09
XL-Type T12	9.35
Y-CONNECTOR	8.97
Y-CONNECTOR SCREW	8.98

Simple and correct disposal of lamps and luminaires

EU directive 2012/19/EU on waste electrical and electronic equipment (WEEE) relates, among other things, to luminaires (including luminaires in households as of 1 February, 2016), fluorescent lamps, compact fluorescent lamps, LED lamps, discharge lamps including high-pressure sodium lamps, metal halide lamps and low-pressure sodium lamps ¹⁾. Starters, control gears and light-emitting diodes are classed as luminaire components and as such are part of the luminaire disposal process.

All LEDVANCE and OSRAM products that need to be disposed of under the WEEE directive are labeled with the symbol shown here.



Incandescent lamps and tungsten-halogen lamps do not contain any substances that are harmful to the environment and can be thrown away with household waste.

All manufacturers must register with their relevant national authority. Products from non-registered manufacturers may no longer be marketed.

In Germany, LEDVANCE and OSRAM are registered as manufacturers in the "Elektro-Altgeräte Register" [Old Electrical Equipment Register] (EAR). The numbers can be found at www.ledvance.com/sustainability.

In addition, there are individual regulations governing the disposal of lamps and luminaires in the other member states of the EU and also in Norway and Switzerland. For more information, please contact the local LEDVANCE or OSRAM company.

The primary objectives of the WEEE Directive are to reduce the load on the environment, safeguard valuable

resources and protect the environment and public health. All consumers (commercial and domestic) are obliged to return old lamps for separate disposal. Collection points have been set up for this. Consumers in Germany do not have to sort the old lamps by manufacturer or by product age. Lamps can be disposed of in household quantities via communal recycling centers or via many dealers. When disposing of larger commercial quantities of old lamps, a network of over 400 large-quantity collection points is available at specialized waste management companies or sustainably operating electrical wholesalers. Collection points near you can be located by simply entering your city or zip code at www.lighttcycle.de.

Lightcycle is a take-back system for obsolete lamps and luminaires in Germany founded by OSRAM in 2005 with other companies to enable environmentally and consumer-friendly recycling. There now exist over 9,500 collection points for old lamps across Germany.

For the correct and legislatively compliant return of old luminaires, Lightcycle provides a network of collection points and also a fetching service with container provision, available from one tonne of old luminaires. Please address requests to info@lightcycle.de.

The latest information for Germany can be found on the Internet at: www.ledvance.com/sustainability Lightcycle: www.lightcycle.de

German Ministry for the Environment, Nature and Reactor Safety: www.bmu.de

German Central Association of Electrical Engineering and the Electronics Industry: www.zvei.org

Elektro-Altgeräte Register foundation: www.stiftung-ear.de German Environment Office: www.uba.de Lighting Europe: www.lightingeurope.org



General notes Standard packs

Genera

All articles are GTIN (EAN) coded in their various packaging formats. The GTIN (EAN) numbers listed in this catalog normally relate to the smallest packaging unit unless otherwise indicated.

Technical data is in accordance with DIN (German Industrial Standards) and IEC (International Electrotechnical Commission).

Unless otherwise indicated, all lamps are designed for a mains voltage of 230 $\rm V.$

For CE labeling, see notes on the following page.

Sales and shipments are based on the LEDVANCE Conditions of Supply and Payment valid on the contract date

Technical data and dimensions are subject to the customary small tolerances.

Subject to technical modification and availability of supplies. The information in this catalog supersedes information in previous catalogs.

® = Registered trademark

Standard packs

There is a surcharge on order quantities different from the standard pack quantities listed in this catalog because standard packs have to be broken open.

There are considerable advantages in ordering original cartons/standard packs:

- Prompt delivery
- No surcharges
- Simple cost-saving handling on receipt
- No time-consuming checks when the goods arrive
- Exact contents description on each stacked carton
- No danger of mistaking one type of lamp for another
- Reduced risk of losses in transit
- Reduced risk of breakage

Types not listed

Available on request. Surcharge for different bases and voltages.

Registered trademarks

BIOLUX BoxLED **CENTRA** CHIP control CIRCOLUX COINlight CONCENTRA DECOPIN **DECOSTAR DFOS** DRAGONchain **DRAGONeve DRAGONpuck** Edition 1906 **ENCELIUM FNDURA**

FT-PARROT

FC
FLUORA
FM
FQ
HALOLINE
HALOLUX
HALOLUX CERAM
HALOSPOT
HALOSTAR
HALOSTAR STARLITE
HALOTRONIC
HALOTRONIC MOUSE
HCI

HQI

HQI

HTM

LINEARIIGHT FLEX
LUMILUX
LUMILUX INTERNA
LUMILUX SKYWHITE
LUMILUX SPLIT
NAV
OPTOTRONIC
OSRAM DULUX
OSRAM HALOPAR
OSRAM NATURA
OUT KIT
PARATHOM
PI ANTASTAR

HWI

LEDinestra

LEDVANCE

LIGHTIFY

POWERBALL
POWERBALL HCI
POWERSTAR
POWERSTAR HCI
POWERSTAR HQI
POWERTRONIC
PrevaLED
QUICKTRONIC
SIG
SIRIUS
SQUARE
SUBSTITUBE
Touch DIM
VIAI OX

C ∈ labeling for luminaires, lamps and accessories

Products that fall under the scope of the European directives on low voltage (LVD), electromagnetic compatibility (EMC) and the eco-design of energy-related products (ErP and its applicable implementation measures) must carry the CE label in order to be sold in the EU. The CE label indicates compliance with the principal requirements of these regulations and ordinances. Of course, all our products meet the requirements of the relevant European directives and therefore carry the CE label.

Notes on CE labeling:

1. CE labeling as a requirement for marketing products in Europe

The CE label is applied to the product itself or to its type plate (minimum height of the label: 5 mm). If this is not possible in certain circumstances, the label may be applied to the packaging, if any, and also to the accompanying paperwork.

The CE label is a requirement for sales within the EU and must therefore be applied before a product can be marketed. By applying the CE label to their products, manufacturers and importers are confirming that their products comply with the "basic requirements" of special European directives and that they meet the stated objectives of these directives (electromagnetic compatibility, for example). As a rule, these "basic requirements" are met if the products were manufactured in compliance with the relevant directives and harmonized European standards.

2. The CE label is an administrative mark

The CE label is an administrative mark addressed to the national inspection agencies. The CE label indicates to these agencies that at the time of its marketing the labeled product complies with the European directives that apply to the product and require a CE label.

3. Neither retailers nor consumers have the right to inspect the conformity certificates of the manufacturers

The right to request and inspect conformity certificates is reserved exclusively for those market inspection agencies responsible for checking that electrical and electronic products comply with statutory requirements. In Germany, these are the Bundesnetzagentur (Federal Network Agency, responsible in connection with the EMC directive), the Gewerbeaufsichtsämter (Trade Supervision Offices, responsible in connection with the low-voltage directive), the relevant authorities and the Bundesanstalt für Materialforschung und -prüfung (Federal Agency for Material Research and Testing) as the commissioned agency (in connection with the ErP directive).

4. The CE label is not a seal of quality or an approval mark

CE labeling relates solely to compliance with the statutory "basic requirements" contained in certain directives and ordinances. It is therefore not an indicator of the quality of the product.

The product features required in the ordinances for implementing the ErP directive are verified by the manufacturers by means of type testing and confirmed with the CF label.

As an administrative label required by law, the CE label should not be confused with the approval marks (such as ENEC and VDE marks) issued by independent inspectorates. These inspectorates do not even check whether or not a product carries the CE label legitimately.

Symbols on our packaging

We have always focused not only on high product quality but also on the health and safety of the consumers of our products. The European regulations on product safety create the same conditions in all EU member states and standardize the safety requirements relating to products. The regulations promise greater safety and transparency for the consumer. To meet our obligations arising from these regulations and to inform our customers as well as to visualize product features in a way that can be quickly grasped, we provide information about our products on the products themselves, on the packaging and on the leaflets enclosed with the products. Because there are so many different languages in the EU, we use pictograms.

The following symbols are used:







Wear suitable goggles when fitting or removing



Protect against splashes



Dichroic reflector lamp ("Cool Beam") – use only in fixtures designed for these lamps



Cap reflector lamp

– use only in special installations



Restriction on burning position: p = horizontal,

p = horizontal,h = hanging,

 $s = standing, 15 = \pm 15^{\circ}$



Must be installed and maintained only by qualified electricians



IR radiation



High levels of UV radiation



UVA-A radiation



Germicidal lamp



Radiation hazard: Do not look into the light source



Operate only with control gear



Ignition procedure for lamps with built-in ignition



Ignition procedure for lamps with external igniter



Dangerous voltage



Special lamps, not suitable for general lighting in households



Caution! Hot surface



See further information on the inside



Suitable indoor ambient temperature



Suitable outdoor ambient temperature



Not suitable for accent lighting



Do not use tools



Do not open product



Intended application: entertainment



Intended application: medical devices




Intended application: industry



Symbols in the tables

W Power in W	KHZ ECG Operating frequency in kHz	d2 max. [mm] Max. diameter d₂ in mm
W System wattage in W	Color temperature in K	d ₃ max. [mm] Max. diameter d ₃ in mm
W _K Construction wattage	Light color	TUBE d [mm] Tube diameter d in mm
Wattage of chain in W	COLOR	EC Diameter to IEC in mm
Module wattage in W	Ra Color rendering index	Diameter light-emitting surface
Nominal wattage per meter in W	Luminous flux in Im	I Length I in mm
W≘W Substitution for wattage	Luminous flux in Im at 25 °C	I max. [mm] Length I max. in mm
Dimmable	Luminous flux in Im at 35 °C	IEC Imax. [mm] Length I max. to IEC in mm
W Dimming range	Im KETTE Luminous flux of chain	Länge I ₁ in mm
V	lm	I1 max.
Voltage in V	Im	IEC Length 1; max. in min
Input voltage in V	Luminous flux per meter	Length I ₁ max. to IEC in mm
Output voltage in V	Aperture luminous flux b in Im	[mm] Length I ₂ in mm
TEST Test voltage in V	lm/W Luminous efficacy	Length I ₂ max. in mm
DC voltage in V	cd Luminous intensity in cd	Length I ₃ in mm
START Ignition voltage in kV	Light distribution	Overall length in mm
A Current in A	Nower factor/wavelength	Cable length
I[mA]	d [mm] Diameter d in mm	b [mm] Width b in mm
Imax Maximum switchable current	Otameter d ₁ in mm	b1 [mm] Hole spacing b ₁ in mm
Hz Operating frequency in Hz	d1 max. [mm] Max. diameter d₁ in mm	h [mm] Height h in mm
	•	•





Maximum installation height in m









g







Average period of use/life



Average period of use/life battery



Burning position



Protection class



Type of protection



Overload protection



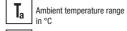
Overheating protection

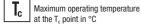


Control



Number of control outputs







Energy efficiency class



Energy efficiency class of supplied lamps



Energy efficiency class of permanently integrated, non-exchangeable LED modules



Initial standard deviation of color matching



No. of LEDs per module



Number of LEDs per meter



Number of LED modules per chain



Fuse, quick-acting, in A



Rated number of switching cycles



Capacitor for power factor correction



Photon flux efficacy



For lamp / LED module



Maximum cable length system in m



Detection area



Working range of light sensor in Lx



Maximum load contact in A



Type of installation



Wireless programming



Transmitter range in m



Circuit diagram



Galvanic isolation



Design / version



Battery



Standard pack in pcs.



Fia. no.



HPS

PWM

RI

S

SD

AM Amplitude Modulation CCG Conventional Control Gear CFL Compact Fluorescent

CLO Constant Lumen Output CS Current Setting

DΑ DALI DALL Digital Addressable

Lighting Interface DT6 DALI Device Type 6 **FCG** Electronic Control Gear FFI Energy Efficiency Index FAN 12V auxiliary output for active cooling (fan)

High Pressure Sodium

lamp Linear LH Lamp High 11 Lamp Low LT2 LFDset2

> Pulse Width Modulation Radio Interference Luminaire integration

StepDIM



Product licensee of trademark OSRAM in general lighting



